Standardization methodologies: a dosimetry exercise for the NIAID-RERF project

TM Seed Tech Micro Services

NIST Sponsored Workshop Gaithersburg, Maryland September 15-16 2011

Introduction

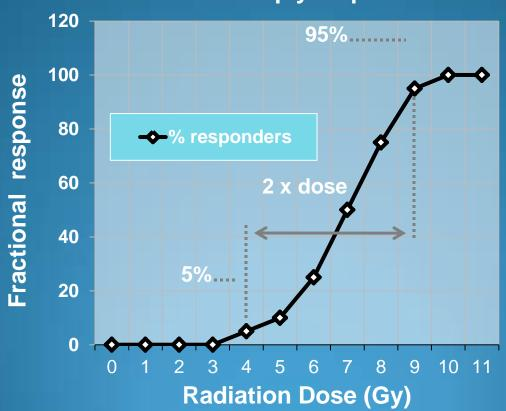
- ✓ Multi-institutional NIAID-sponsored research project entitled "Studies of immunosenescence and other late effects of acute ionizing radiation exposures in atomic bomb survivors" initiated October 2009 and continues to date.
- ✓ Supplemental, supporting experimental radiation studies using small animal (mice) models are being conducted by a number of the collaborating researchers.
- ✓ Need to verify the accuracy of the radiation doses being delivered to experimental animals under test.
- ✓ Accuracy and reproducibility of such exposures are fundamental to the proper performance of radiobiologic investigations.

Goals

- ✓ *Elevate awareness* of the project's investigators of the *dosimetric requirement* for quality radiobiologic investigation.
- ✓ Assuring radiation doses being delivered to experimental animals are consistent, with a minimal accuracy of 95% or better (or conversely, a maximum error of 5% or less)

Why the need of a dosimetry exercise?

At ~ED50 doses dose-response curves are steeply sloped



Basic approach

- ✓ Use of *realistic phantoms* (freshly sacrificed mouse carcass) w. *midline embedded* mini optical stimulated luminescence (OSL) *nanodot dosimeters*
- ✓ Phantoms w. embedded dosimeters irradiated to set number of specific doses under simulated experimental conditions.
- Exposed dosimeters removed and shipped to Landauer Inc (Glenwood, IL) for 'reading' of doses.
- Exposure data sent back to investigators for review and analyses, and for possible adjustments to the exposure protocol.

Approach

Implant dosimeters midline

Position "phantom" as per std exposure

Irradiate "phantom" to standard 'target' dose

OSL "nanodot" dosimeters



Shipping dosimeters w. instructions

Testing cycle

Processing/analyses of dosimeters

Results forwarded

to investigators

6

Removal exposed dosimeters & shipping back to Landauer Inc



Basic approach (con't)

- ✓ Two guidance documents developed to assist investigators in this dosimetry exercise:
- i) Basic Instructions for using the 'Inlight nanoDot' radiation dosimeters
- ii) Standard Operating Procedures (generic) for Experimental Radiation Exposures
- ✓ Survey of IR exposure devices, exposure protocols, and laboratory-specific capabilities

Specification data sheet-OSL nanoDot dosimeters



- ✓ In light nanoDot dosimetersnewest innovation for single point radiation measurements.
- ✓ nanoDot dosimeters (Al₂O₃) optically stimulated luminescence technology (OSL).
- ✓OSL nanodots are currently being used for a variety of diagnostic radiological, therapeutic, and experimental purposes.
- ✓OSL nanoDots can be used for a broad range of ionizing radiation exposure intensities and qualities.
- ✓OSL nanoDots are cost effective, providing accurate, sensitive, and reliable dose estimates. (Landauer Inc is AALA accredited facility)

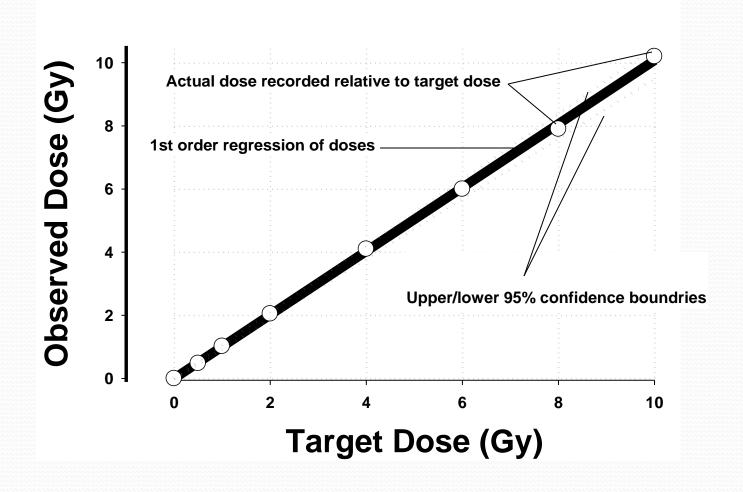
Landauer's In light-nanoDot dosimeters



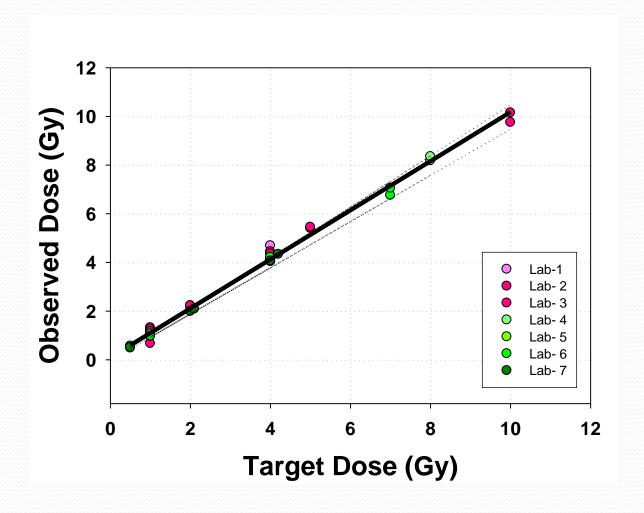
Exposure reader- OSL nanoDots



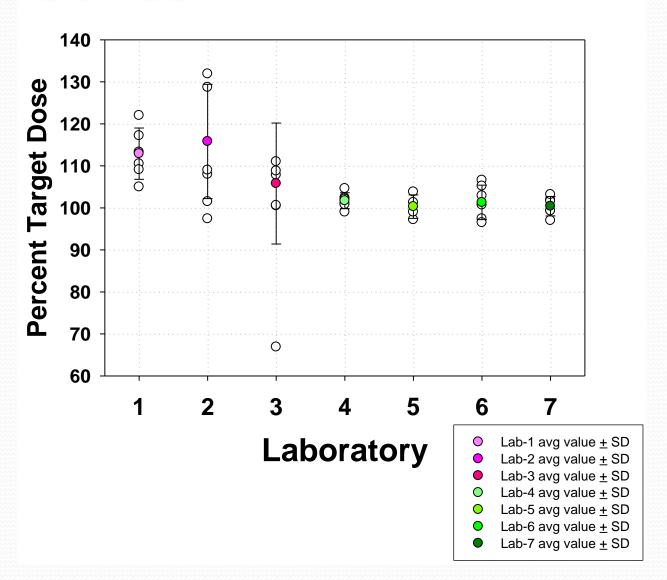
Goal: Maximum error of ≤ 5% for specific doses over a given range of exposures



Results



Results



Results

Lab #	Rad type	Survey	Testing- initiated	Testing- completed	Est dose <5% error	Comment
1	X-ray	Yes	Yes	No	No	Retesting required
2	X-ray	Yes	Yes	No	No	Retesting required
3	X-ray	Yes	Yes	No	No	Retesting required
4	137Cs	Yes	Yes	Yes	Yes	Passed test
5	137Cs	Yes	Yes	Yes	Yes	Passed test
6	137Cs	Yes	Yes	Yes	Yes	Passed to t
7	60Co	Yes	yes	Yes	Yes	Pass est

~57% (4/7) labs passed

Summary

- ✓A review of exposure protocols has been initiated, along with a 'dosimetry exercise' that employs the use of OSL dosimetry technology.
- ✓ All seven labs doing animal-based studies are participating; 7/7 labs have completed an initial survey of planned exposures; All labs have begun the 'dosimeter exercise; and 4 of 7 labs have successfully completed the exercise.
- ✓ It is anticipated that all participating labs will have completed the 'dosimetry exercise' and will be compliant by this calendar year, 2011.

Acknowledgment

The Radiation Effects Research Foundation (RERF), Hiroshima and Nagasaki, Japan is a private, non-profit foundation funded by the Japanese Ministry of Health, Labour and Welfare (MHLW) and the U.S. Department of Energy (DOE), the latter in part through the National Academy of Sciences. This work was supported by NIAID through a contract to RERF (HHSN272200900059C).