# 3D Intelligent Technical Data in DOD

Jeff Windham

#### **US Army ARDEC**

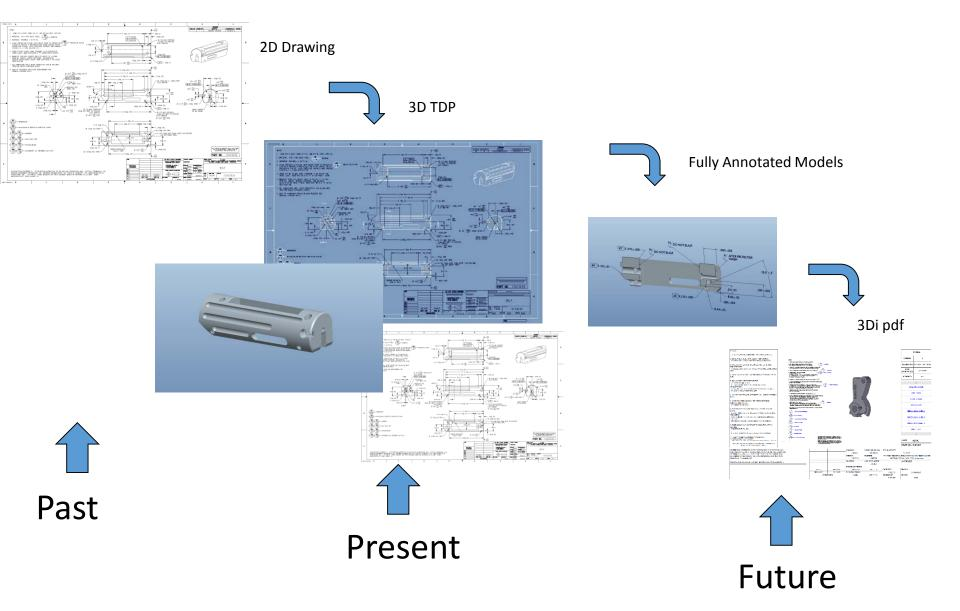
James.j.Windham.civ@mail.mil

Model Based Enterprise Consist of several sub-elements (MBx)


- <u>MBSE</u>: System Engineering.
- <u>MBT&E</u>: Testing & Evaluation.
- <u>MBI</u>: Inspection/QA.
- <u>MBM</u>: Manufacturing.
- <u>MBS</u>: Sustainment. (Operation, Maintenance & Logistics)
- <u>MBDes /EA</u>: Design, Engineering Analysis.
- <u>MBDef</u>: Model Based Definition.





## Tech Data Evolution



## **3Di PDF Examples**







• Our goal to transform DOD to a modern technical data infrastructure based on 3Di (3D Intelligent) .pdf models.

## Why 3Di based TDPs?

- 3Di based TDPs are better than 2D, black line art, third angle projection, "front-top-side".
- 3Di based TDPs are a subset of the overall Model Based Enterprise (MBE) effort.
- The technology is here today, all we need are the standards, business processes, and training to implement it.

#### 3Di: Not your Grandfather's TDP.

# PAST/PRESENT: TDPs based on 2D, black line art, third angle projection, "front-top-side", paper based.

- Didn't matter how you got there, as long as you delivered the 2D drawing.
- □ 2D drawing was universally understood.
- □ Form and format didn't matter because everything could be rendered to paper.

#### **<u>FUTURE:</u>** Much more complex.

- Data form and pedigree matters.
- □ Multiple formats being used likely.
- □ Programs will vary in how they operate.
- □ Need to understand possible use cases.
- □ We need a common language.

### 3Di TDP Implementation: What do we need to do?

- Standardize processes across DOD where it makes sense.
- Implement the processes in real world programs.
- Grow the capability such that is standard business.
- Update of MIL-STD-31000 to allow for and encourage 3Di based TDPs.

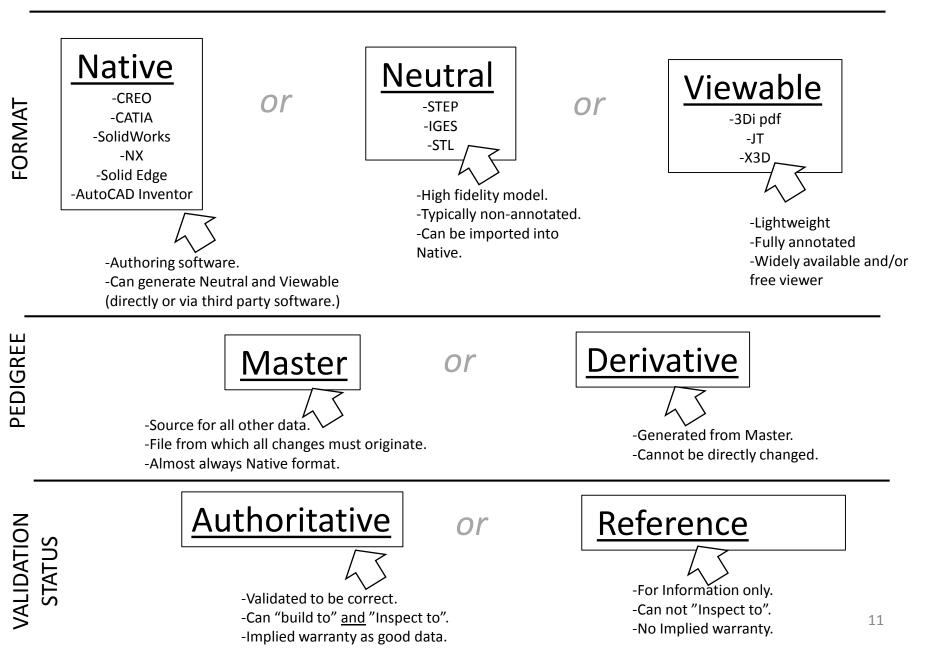
## Update of MIL-STD-31000.

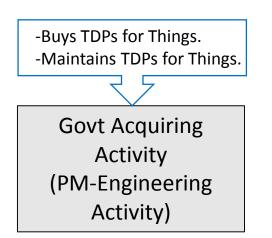
- Incorporate the concept of 3Di models in the MIL-STD-31000.
- Make other corrections and updates as needed.
- A draft version of MIL-STD-31000 is out for review internal to DOD. Public draft will be available for comment in the next few months.

## MIL-STD-31000

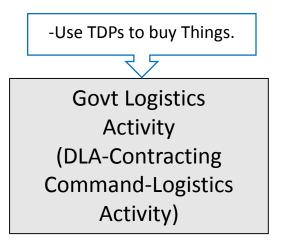
- MIL-STD-31000 is a high level document which defines what a TDP is suppose to be.
- Detailed information (e.g. drawing format, revision information, GD&T, etc.) generally left to other standards.

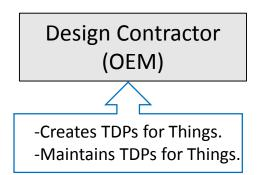
### The terminology

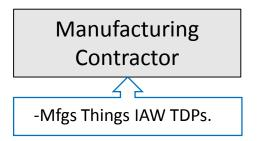




**USAGE CASES:** 

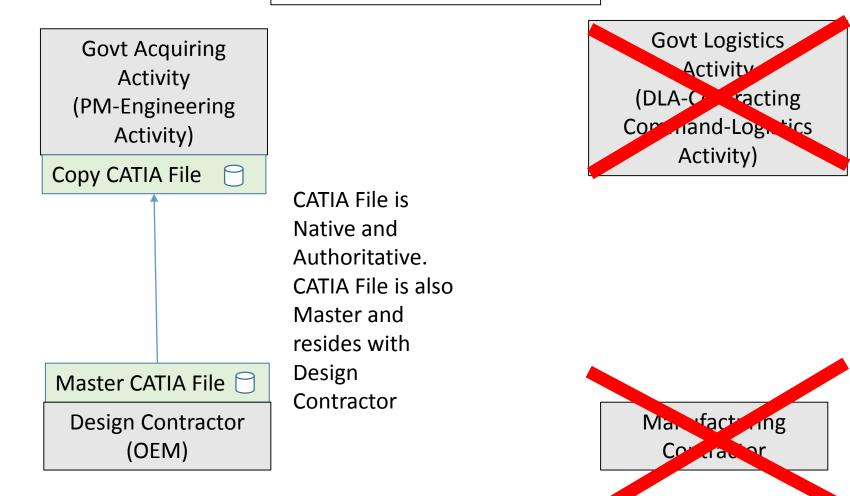


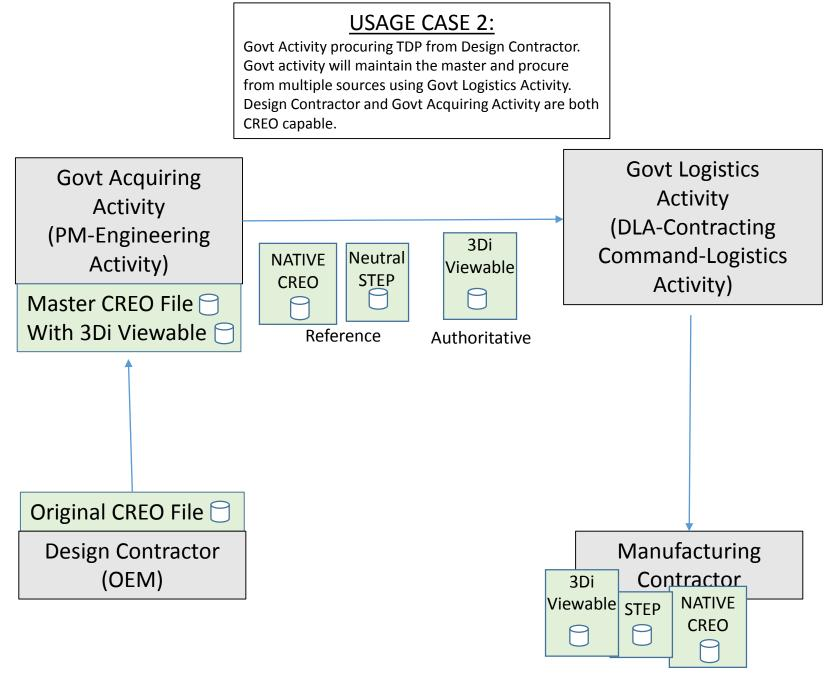


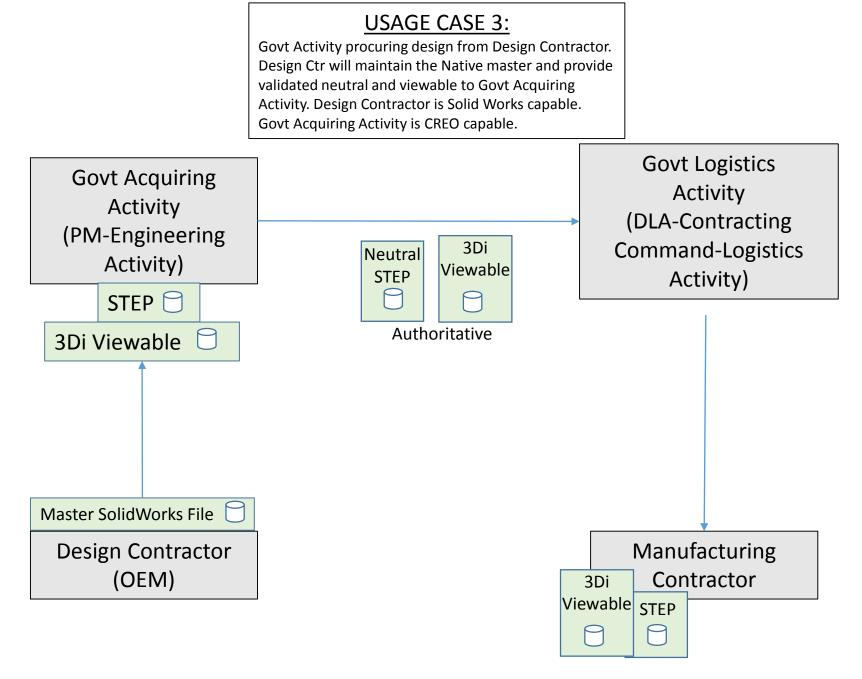


#### USAGE CASE 1:

Govt Activity sole source with OEM Design contractor. No intent to manufacture outside OEM. Both OEM and Govt Acquiring Activity are CATIA capable. OEM will maintain data.







## Summary

- 2D drawing based TDPs are the past.
- 3Di pdf based TDPs are the future.
- DOD organizations and our OEMs/suppliers need to establish the ability to deliver and use 3Di based TDPs.
  - Training
  - Infrastructure
  - Standards
  - Procedures

## BACKUP SLIDES

- A TDP does not exist for the purpose of manufacturing the item.
- A TDP exists for purposes of defining the item.

(Its an engineering document, not a manufacturing document.)

 As such, it has many uses ... manufacturing, inspection/QA, provisioning, repair, tech manual development, configuration mgt, engineering analysis, ...

- Anything which allows better communication of design intent is good.
- Anything which detracts from communication of design intent is bad.