

CREATING THE NEXT<sup>®</sup>

# DIGITAL THREAD AND LOGISTICS: RUGBY IN A BROOKS BROTHERS SUIT?

LEON MCGINNIS PROFESSOR EMERITUS GEORGIA INSTITUTE OF TECHNOLOGY

#### NIST MBE Summit 2017



 The Summit's purpose is to identify challenges, research, implementation issues, and lessons learned in manufacturing and quality assurance where a digital three-dimensional (3D) model of the product serves as the authoritative information source for all activities in the product's lifecycle.

https://www.nist.gov/news-events/events/2017/04/model-based-enterprise-summit-2017

#### How far we have come!

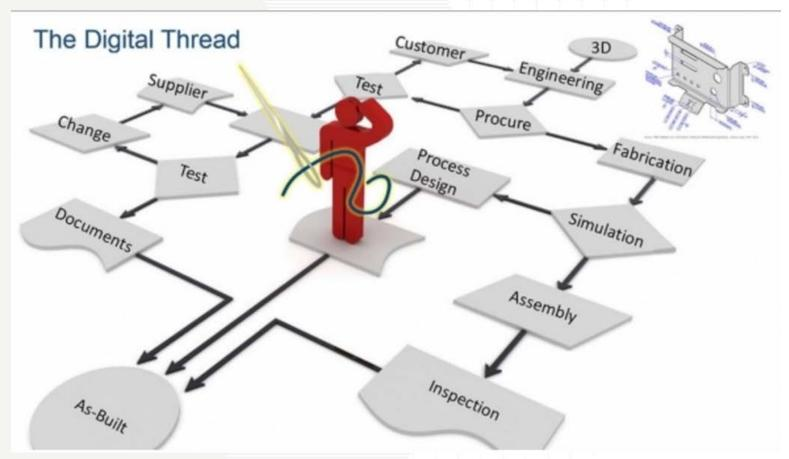






# The Context



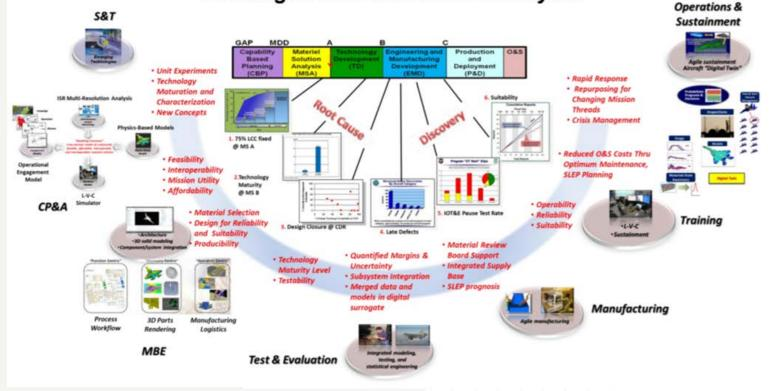


http://www.industryweek.com/systems-integration/demystifying-digital-thread-and-digital-twin-concepts?page=2

# It's all about LEVERAGE



#### A Continuum of Authoritative Digital Surrogate Representations Leveraged Over the Entire Life Cycle

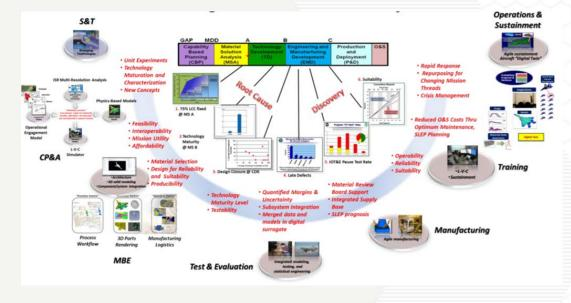


Dr. Ed Kraft, Technical Adviser, Arnold Engineering Development Center https://www.nist.gov/sites/default/files/documents/el/msid/1Kraft\_DigitalThread.pdf

CREATING THE NEXT®

# What makes all this possible?



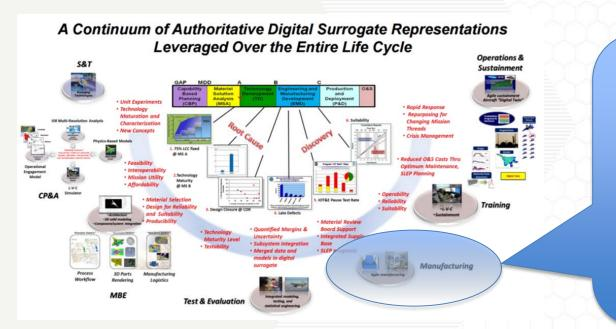


A **reference model** in systems, enterprise, and software engineering is an abstract framework or domain-specific ontology consisting of an interlinked set of clearly defined concepts produced by an expert or body of experts in order to encourage clear communication. <u>Reference model - Wikipedia</u> https://en.wikipedia.org/wiki/Refer ence\_model

No "universal" reference model, but at least in each domain of interest, an agreement on the semantics; necessary for a robust marketplace of solutions.

#### Are we missing an opportunity?






There is a LOT more going on than the connection between the product model and the individual manufacturing processes.

# "Logistics" inside the factory



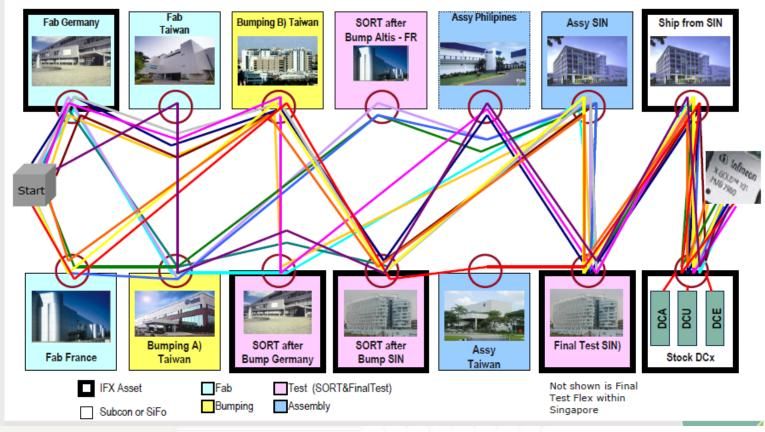


Hans Ehm, "Industry Overview," Dagstuhl Seminar, Feb 8, 2016.

# **Global logistics**



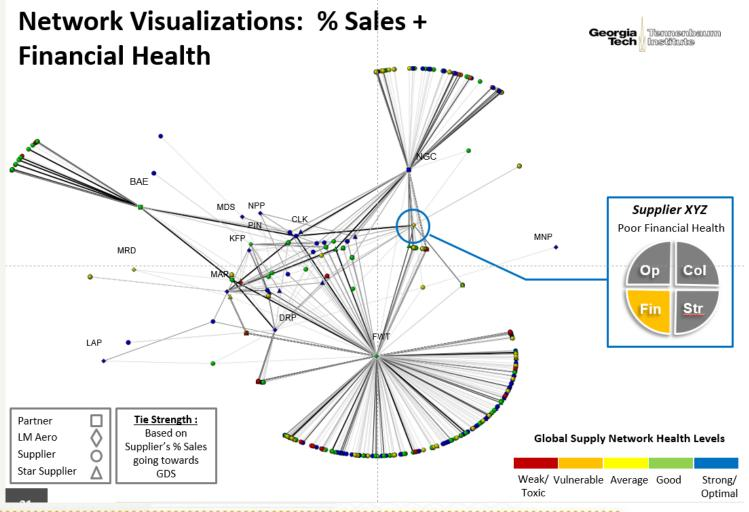
Each new supply chain was a step to win customers via capa increase – example from the qualification flexible mobile phone business



Hans Ehm, "Industry Overview," Dagstuhl Seminar, Feb 8, 2016.

#### Logistics network issues





**CREATING THE NEXT®** 

#### **Logistics Decision Making**

What production TECHNOLOGIES? Who are the suppliers? Where are they located?

11

Contingencies? What about inventories? What do our factories produce? How do we transport?

#### Accept a job?

Which resources to assign? How to sequence tasks? When to change resources?

#### Where does job go next?

#### **Operations Management**

 G00 - Positioning at rapid speed; Mill and Lathe

 G01 - Linear interpolation (machining a straight line); Mill and Lathe

 G02 - Circular interpolation (machining a straight line); Mill and Lathe

 G03 - Circular interpolation

 G04 - Mill and Lathe, Dw

 G09 - Mill and Lathe, Exa

 G10 - Setting offsets in the

- M05 Spindle off; Lathe and Mill
- M06 Toolchange; Mill

#### **Behavior**



#### Planning

### What About...?



# Digital Factory Industry 4.0 IOT CPS Brilliant Factory



### What Is The Problem?



What production Technologies? Who are the suppliers? Where are they located? Contingencies? What about inventories? What do our factories produce? How do we transport?

> Accept a job? Which resources to assign? How to sequence task When to change resources? Where does job go next



In this domain, our "wetware" does not have the same level of technical support for decision making that is common in the systems design domain.

### The Elegant Design Intention Meets the Rough and Tumble of the Global Production System







Why Should You Care?



# The quality of all this (logistics-related) decisionmaking has a huge impact on cycle time, cost, reliability, and risk.

# You can't settle for historical performance!

What Can Be Done?



Leverage the lessons learned from MBE, MBSE, CAx, CAxI/F, etc to improve production system decision making!

Integrate production system knowledge into the system design process! DFL...

# First, Identify The Domain



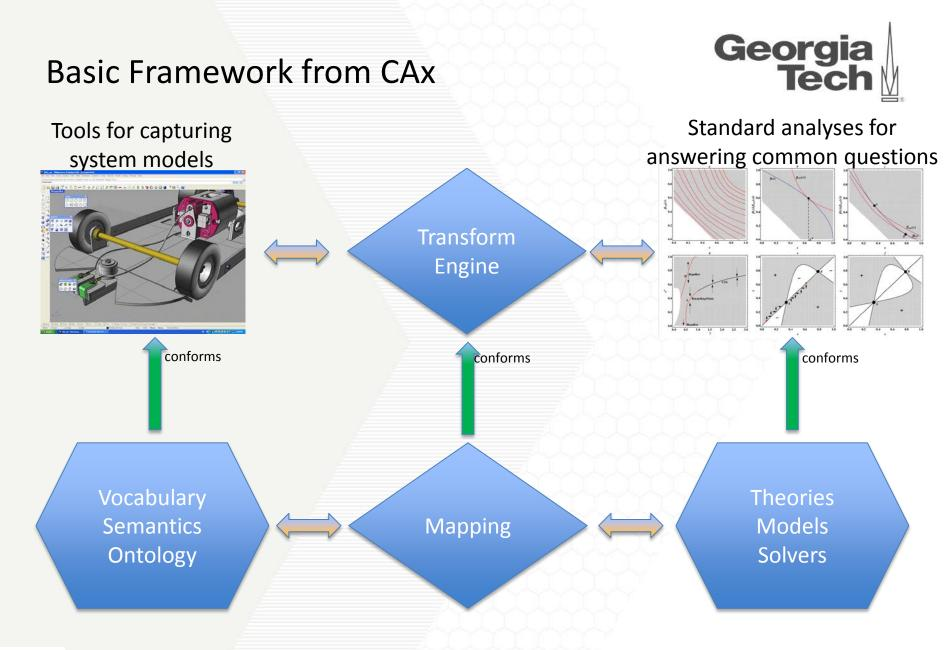
- Manufacturing systems are systems:
  - through which materials (product, tasks) flow
  - and are transformed by processes (make, move, store, measure)
  - executed using resources (people, equipment, inventory)
  - organized in some way (facility or network)
- Product/Process/Resource/Facility

# Discrete Event Logistics Systems, or DELS



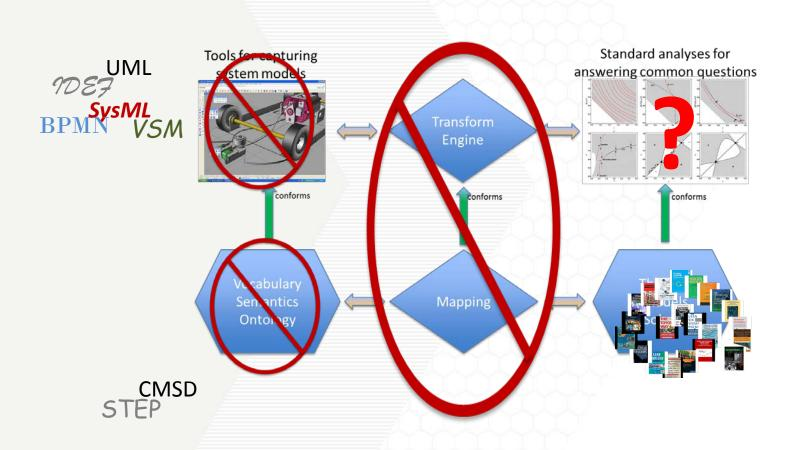
CREATING THE NEXT<sup>®</sup>

# WHAT DO WE NEED TO SUPPORT DELS PLANNING AND OPERATIONS MANAGEMENT DECISIONS?



# What Is Available Today For DELS?

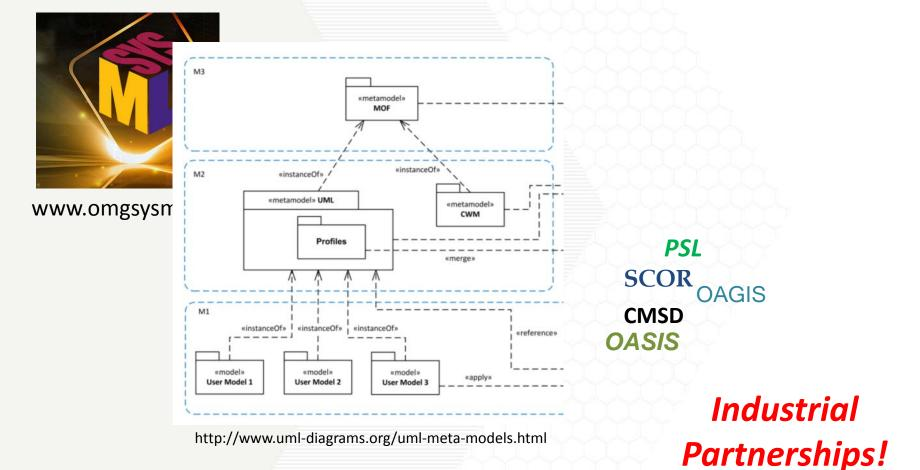






#### What We Do Have





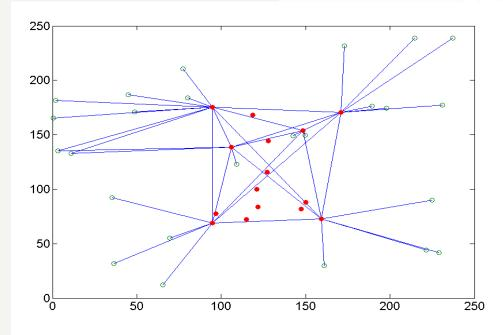
### **One Example From Keck VFL**



Fast, cheap, good analysis models
 Layered abstraction
 Transformation technology
 Decision support

### A Use case: SC design

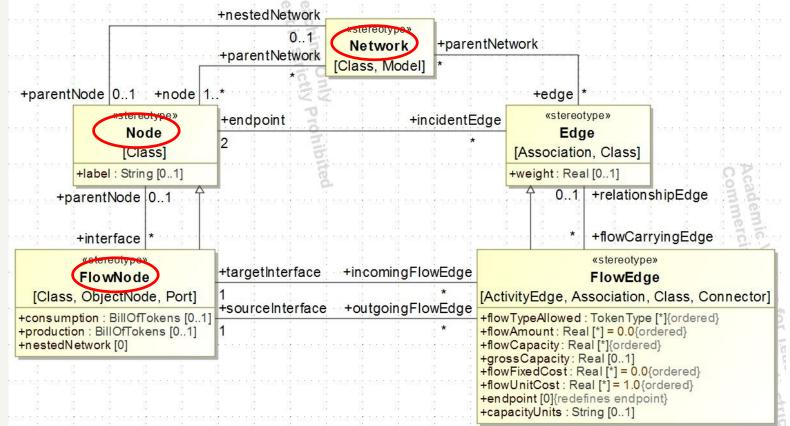




- Many locations where loads originate or terminate
- Many possibilities for distribution center locations
- Many possibilities for fleet configuration at each DC
- Want to guarantee delivery lead time
- Uncertain pickup/drop rates at each customer
- If you care about <u>both cost and service level</u>, how many DCs should you have, where should they be, how should you configure each DC's vehicle fleet, and how should you dispatch vehicles?
- Not just an optimization problem, because of control and uncertainty.
- Not just a simulation problem, because of facility and fleet configuration decisions.



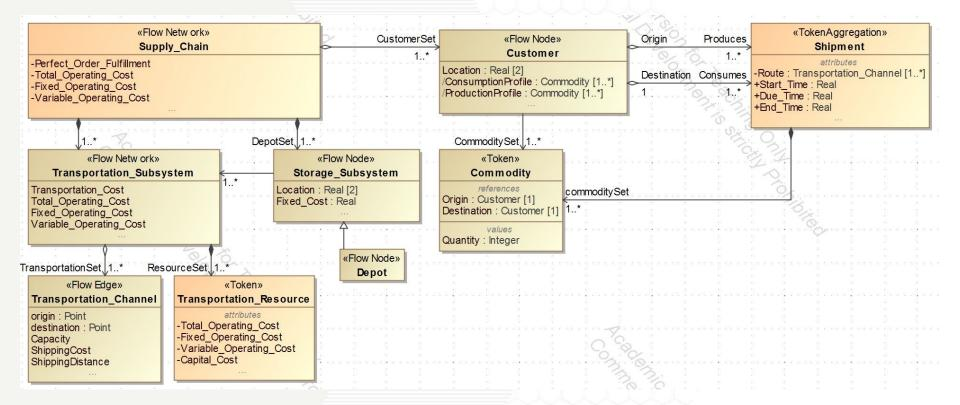
# Network meta model



An example of a "meta-model" defining the semantics for creating an instance model of a particular (abstract) network.

# SC Meta model elements

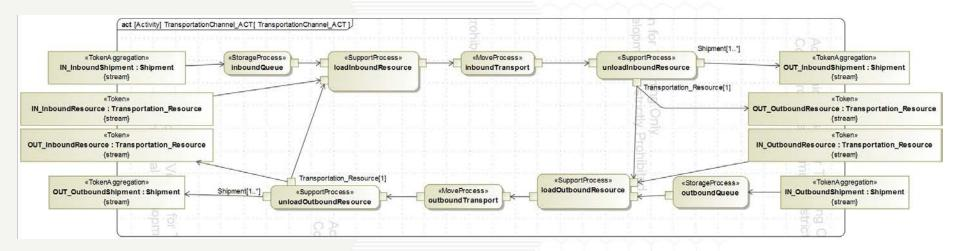




Using the meta-model concepts (e.g., <<Flow Network>>, <<Flow Edge>>, etc.) to develop a "domain specific language", with semantics that are easily understood by the domain experts and stakeholders

#### Transport channel behavior





For this to work, we have to be precise—the system instance model cannot be ambiguous, because that will prevent reliable transformation to analysis models.

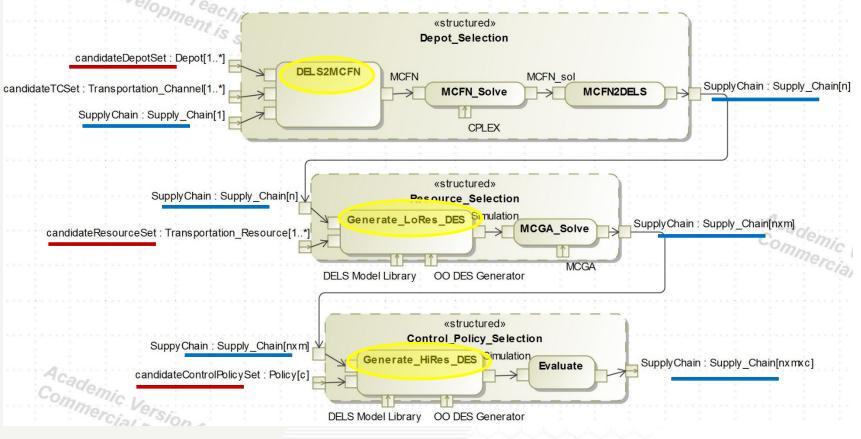
# SC "class" Reference model



- Includes slots for source-sink flow network
- Includes slots for transportation network
- Includes slots for depots, fleets, and vehicle dispatch control
- Create an "instance" of the supply chain "class" which contains all the information you have for a particular supply chain design.
- Or, alternatively, create an data schema and a database with a record for every "instance" of the supply chain "class"; now you have all the information you need to describe a particular supply chain instance.

# Georgia Tech

# **Hierarchical DESIGN analysis**



Each analysis "conforms" to the supply chain reference model, thus works for any "instance" of the supply chain object.

# Structure: Depot Selection via MCFN

		+nestedNetwork 01 +parentNetwork	«stereotype» Network [Class, Model]	+parentNet				
+parentN	Node 01 + node 1. «stereotype» Node [Class]			cidentEdge	+edge «stereo Edg			
8		2		*	[Associatio	The second se		
+label : String [01]		a la			+weight: Real [01]		50	
+interface * «stereotype» FlowNode [Class, ObjectNode, Port]		+targetInterface	+incomingFlo	wEdge	* +flowCarryingEdge «stereotype» FlowEdge			
		1 +sourceInterface		* [Acti	[ActivityEdge, Association, Class, Connector]			
+consumption : BillOfTokens [01] +production : BillOfTokens [01] +nestedNetwork [0]		1	+outgoingFlo	* +flow +flow +flow	+flowTypeAllowed : TokenType [*]{ordered} +flowAmount : Real [*] = 0.0{ordered} +flowCapacity : Real [*]{ordered}			
				+flow +flow +enc	+grossCapacity: Real [01] +flowFixedCost: Real [*] = 0.0{ordered} +flowUnitCost: Real [*] = 1.0{ordered} +endpoint [0]{redefines endpoint} +capacityUnits: String [01]			

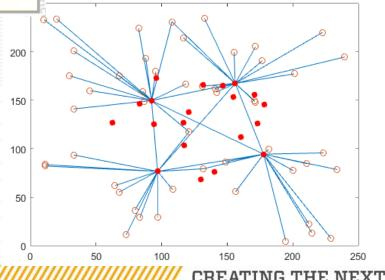
**Goal**: Reduce the computational requirements of optimizing the distribution network structure.

Georgia

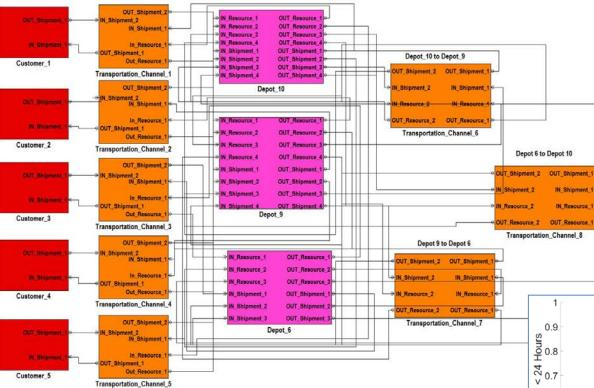
Tech

**Strategy**: Formulate and solve a corresponding multi-commodity flow network and facility location problem.

- Aggregate and approximate the flows and costs
- Solve MCFN using a COTS solver (CPLEX)
- Apply a "leave one out" strategy to generating several feasible candidate network structures.
- In this case, generate 5 candidates



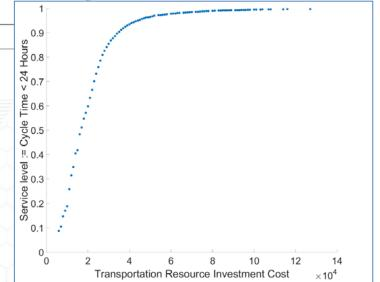
# **Behavior: Resource Selection**





- For each candidate supply chain network structure, generate a portfolio of solutions to the fleet sizing problem
- Trade-off cycle time/service level and resource investment cost

CREATING THE NEXT<sup>®</sup>

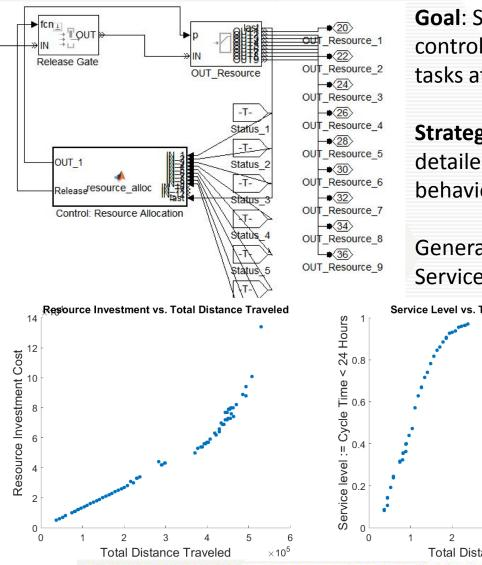


**Goal**: Capture and evaluate the behavioral aspects of the system using discrete event simulation.

**Strategy**: Generate a DES that simulates a probabilistic flow of commodities through the system.

32 ///

#### **Control: Resource Assignment**



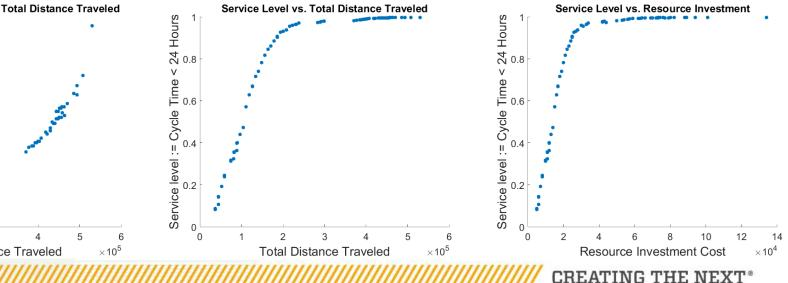
33

**Goal**: Select and design a detailed specification of the control policies for assigning trucks to pickup/dropoff tasks at customers.

Georgia Tech

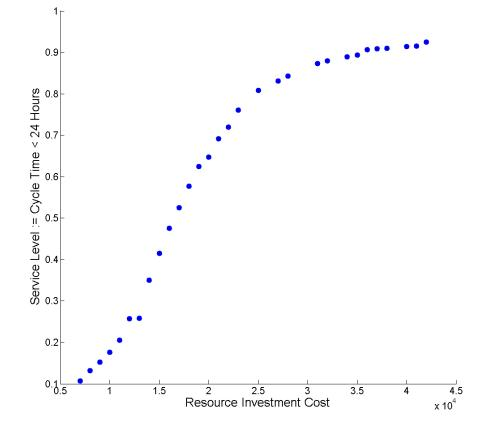
**Strategy**: Generate a high-fidelity simulation that is detailed enough to fine-tune resource and control behavior.

Generate a Pareto set of solutions that trade-off Service Level, Capital Costs, and Travel Distance



# Kinds of results





- These are Pareto optimal designs
- Decision makers make trade-offs
- Hundreds, perhaps thousands of simulation runs, with varying depot location decisions, varying fleet configurations, varying control policies—all generated algorithmically

#### Are We There Yet?





http://www.imdb.com/title/tt0368578/mediaviewer/rm3959165184

#### **Current Status**



Large demonstration project on high volume central fill pharmacies (Keck VFL)

- Start up company focused on adding decision support to value stream maps (ModGeno)
- Creating a challenge team within INCOSE MBSE Initiative (NIST + Keck VFL + ?)



