2D Still Face Recognition Performance (SAIT) - FRGC v.2.0 -

01010101010

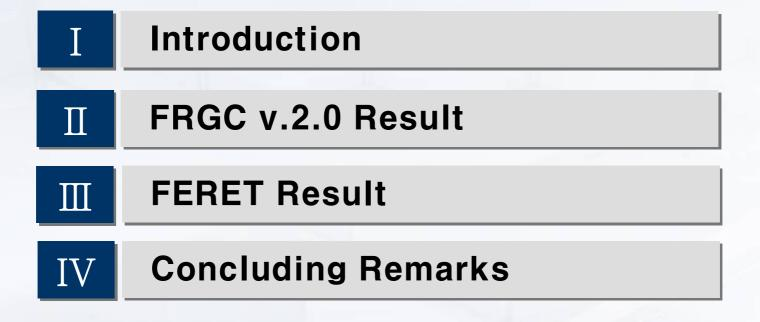
Gyu-tae Park (gyutae.park@samsung.com) Computing Lab. 2006. 03. 22 Samsung Advanced Institute of Technology

> ADVANCED INSTITUTE OF TECHNOLOGY

SAMSUNG

Contents





FRGC 2D Face Recognition Exp.

FRGC v.2.0 2D Experiments

- 2D Frontal Face Recognition : Exp. 1(1:1), Exp. 2(4:4), Exp. 4(1:1)
- Data Set: 4M pixels, ~ 36,000 images

Exp. 1 (1:1)

- Target: 1 Controlled Still 2D Image
- Query: 1 Controlled Still 2D Image
- High Security (e.g. Biometrics)
 - Controlled Environment



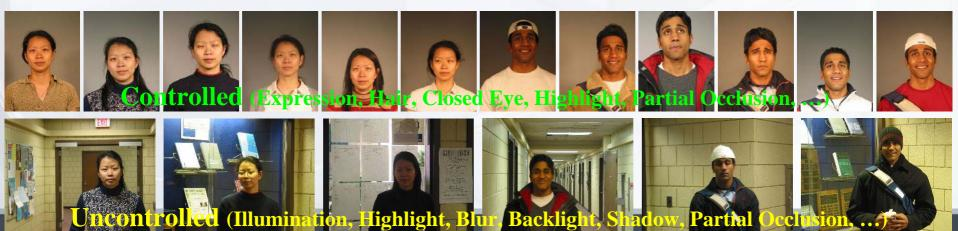
Exp. 4 (1:1)

AMSUN

- Target: 1 Controlled Still 2D Image
- Query: 1 Uncontrolled Still 2D Image
- Real Application (e.g. Surveillance,

Access Control)





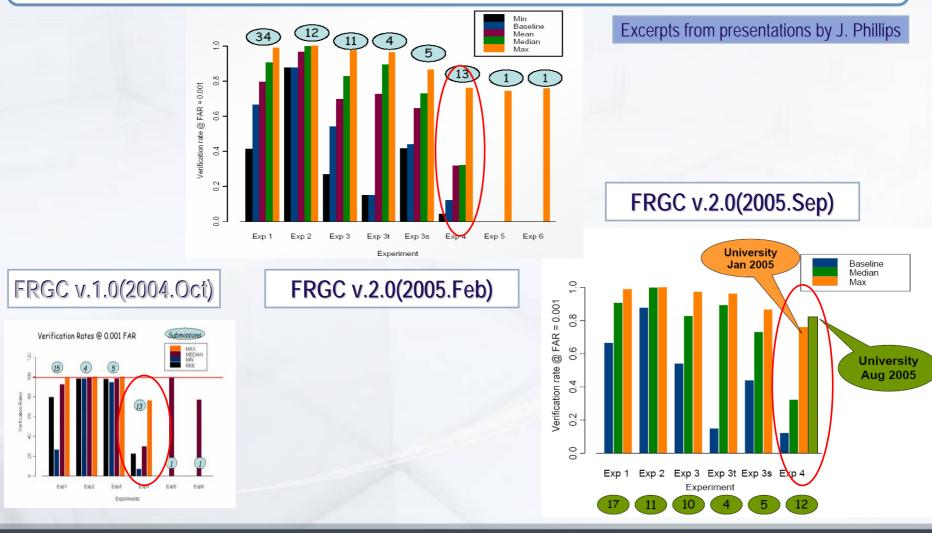
FRGC Result



INSTITUTE OF TECHNOLOGY

FRGC Exp. 4 : Most Challenging Problem

- Exp4: 76%(Feb. 2005), less than 85 %(Oct. 2005, BC2005)[by J. Phillips]



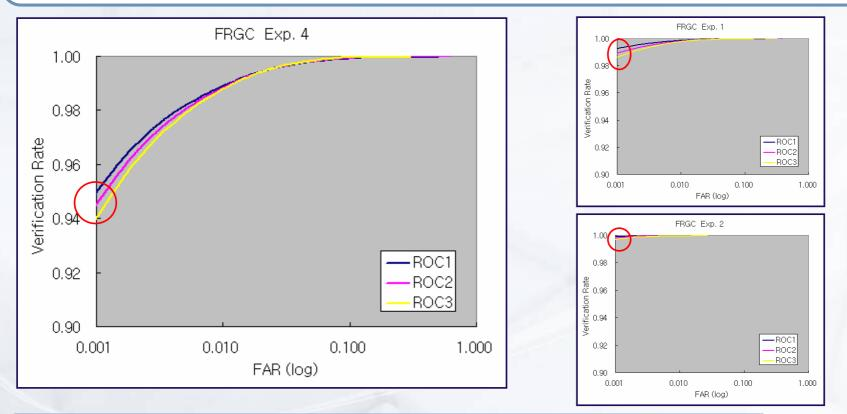
FRGC v.2.0(SAIT)



Exp. 4 (Uncontrolled, 1:1) : VR (at FAR=0.1%) = 94 ~ 95 %*

Exp. 2 (Controlled, 4:4) : VR (at FAR=0.1%) = ~100 %*

All the three experiments were performed using a single algorithm, which was trained by the FRGC training set only.

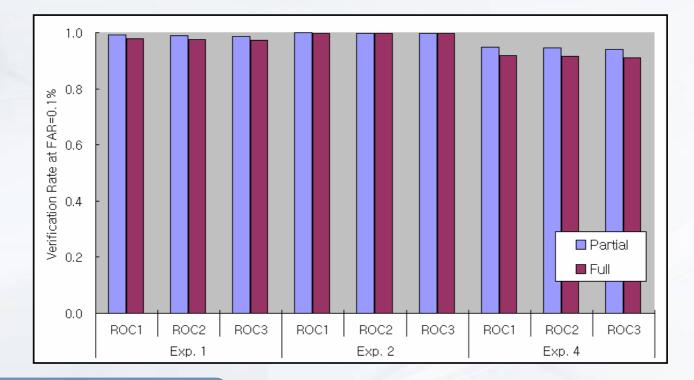


* The mask matrices in the original bee v.2.0 distribution, which include minor mistakes, are used for the evaluation. Therefore, there may be slight change of verification rates depending on the upcoming correction of mask matrices.

Partial vs. Full Matching (FRGC v2.0) SAMSUNG

- Exp. 1 (Controlled) : $1 \sim 2$ % decrease (99% \rightarrow 97 \sim 98 %)
- Exp. 4 (Uncontrolled) : ~3% decrease (94~95 % \rightarrow 91 ~ 92 %)

Exp. 2 (Controlled) : little decrease



Face and Eye Localization Rate

- 99.1 % (Controlled)
- 97.9 % (Uncontrolled)

Partial Matching : Ground truth for eye locationsFull Matching : Full Automatic Face and Eye Localization

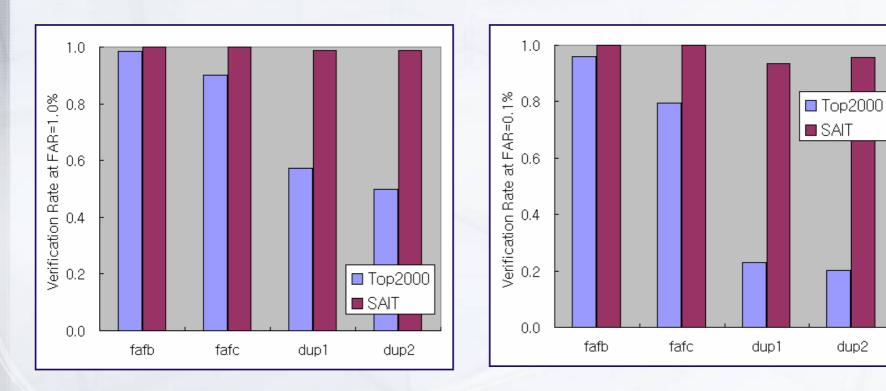
FERET Result

AMSUN INSTITUTE OF TECHNOLOGY

♥ VR (at FAR=1%) = 99~100 %

• VR (at FAR=0.1%) = $93 \sim 100$ % : decrease in aging scenario

Robust to Illumination and aging change



Top2000 : www.feret.org

dup2

Conclusions

SAIT 2D Face Recognition Performance for FRGC

- Robust to illumination change
- Little decrease in Full Automatic Face Detection : less than 3 %

- We appreciate the FRGC Team for their great efforts and contributions for promoting development of Face Recognition Technology.
- Thank you for attention.