Beyond Similarity Scores

Austin Hicklin Brad Ulery

IBPC - March 2010



Differing perspectives

- We have been analyzing automated biometric matching for years
- We have a current focus on assessing human latent examiners
- Perspective makes a difference
 - terminology
 - semantics
 - subtle or substantially different purposes and functions
- In our attempts to model human expert examiners as matchers, we have found the difference in perspective to be enlightening, and we wanted to share some of our observations



Latent Examiner Studies

- Black box study
- Inter-examiner markup variation
- Extended friction ridge feature set specification (CDEFFS)




Example













© Noblis 2010

6




















Low/No similarity: Mate with poor quality














9














Low/No similarity: Mate with no overlap
















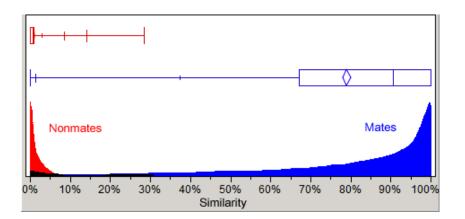
Low/No similarity: Mate with poor quality



Automated matching:

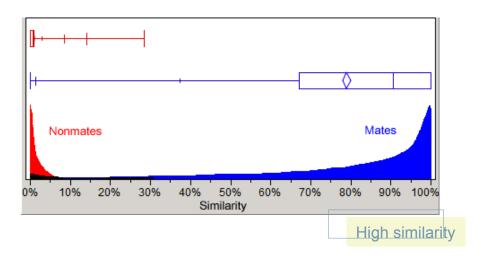
Similarity scores, Probability density functions, Receiver operator curves





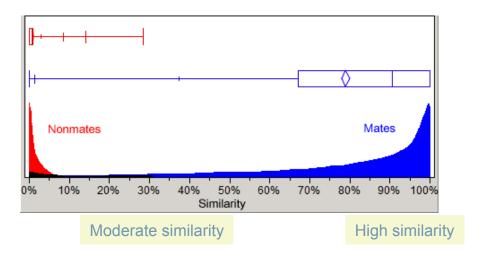


© Noblis 2010





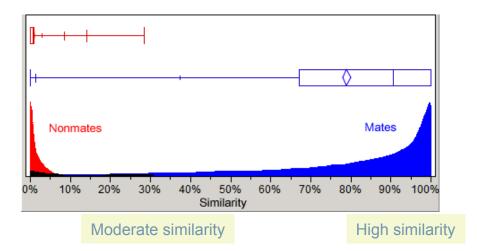
14



© Noblis 2010

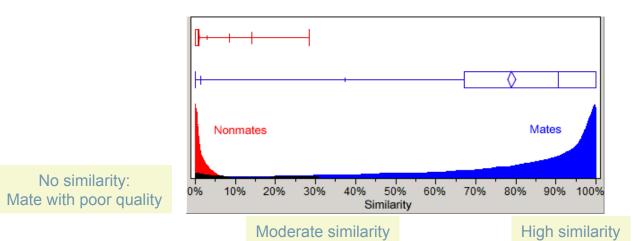


ο,



No similarity: Nonmate

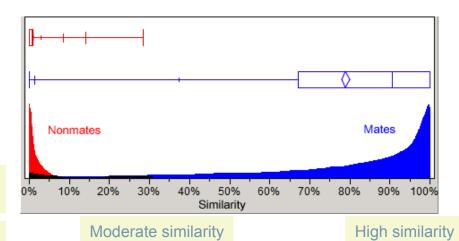




No similarity: Nonmate

No similarity:

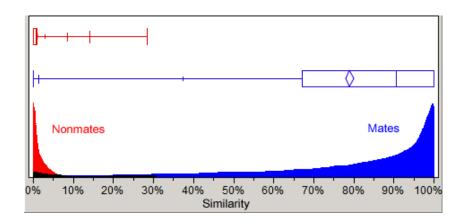


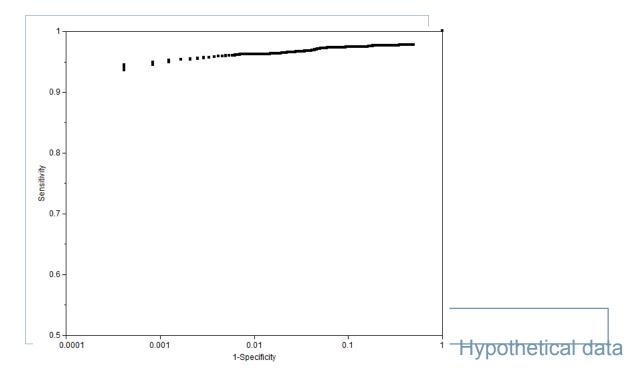


No similarity: Mate with poor quality

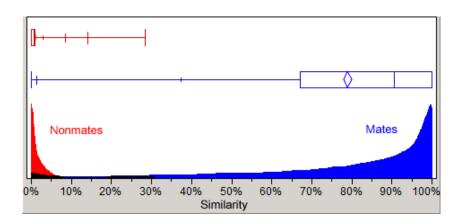
No similarity: Mate with no overlap

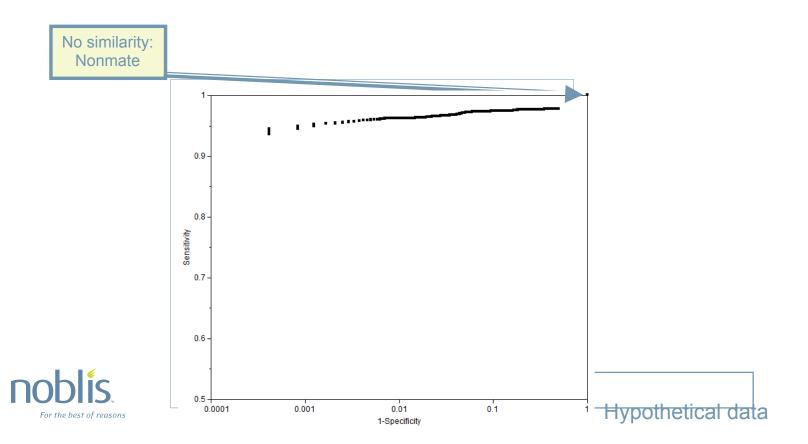
> No similarity: Nonmate

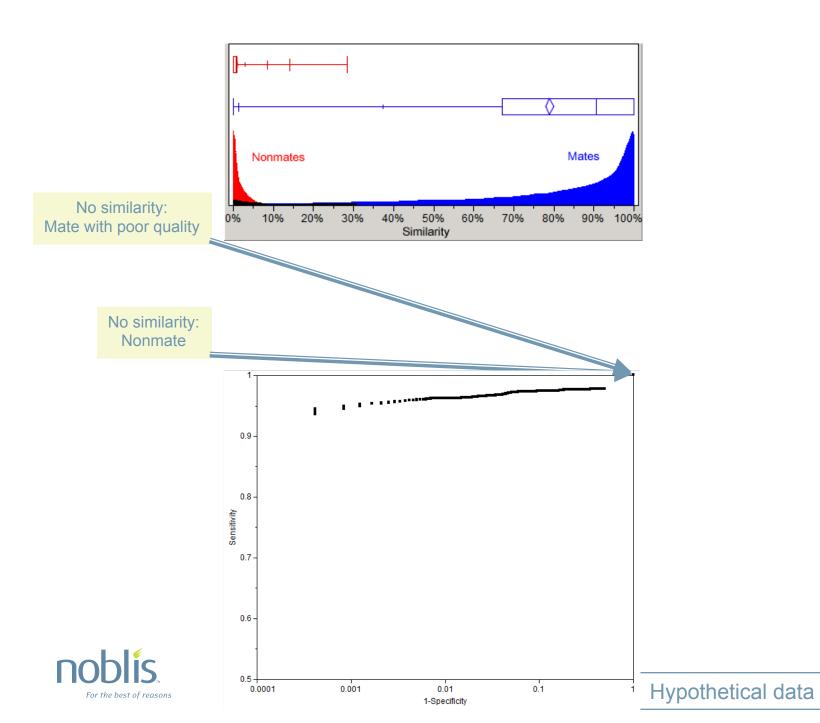










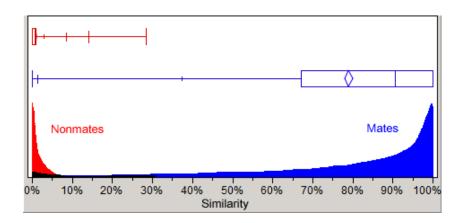


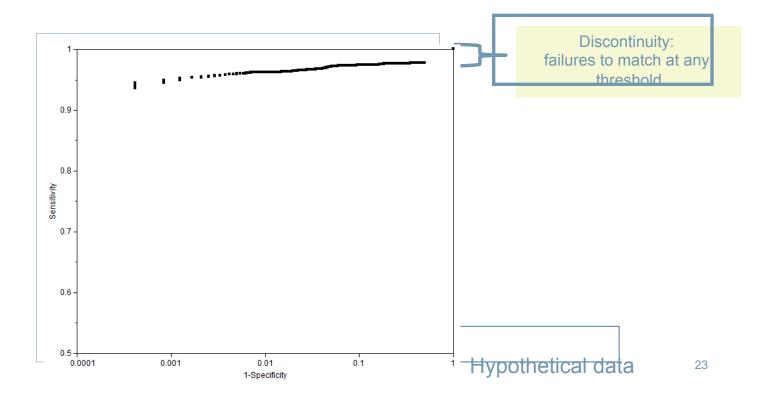
Mates Nonmates No similarity: 40% 60% 10% 20% 30% 50% 70% 80% 90% 100% Mate with poor quality Similarity No similarity: Mate with no overlap No similarity: Nonmate 0.9 -8.0 Sensitivity 0.7 0.6 -0.5 0.001 0.1 0.01

1-Specificity

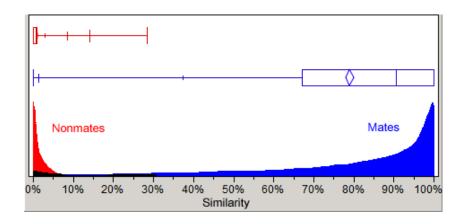
For the best of reasons

Hypothetical data

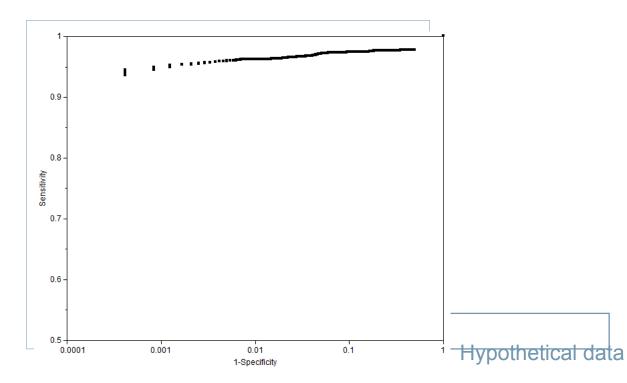










Moderate similarity:
Allows empirical measurement of error rate tradeoffs







High similarity:
No empirical measurement of specificity (false matches)





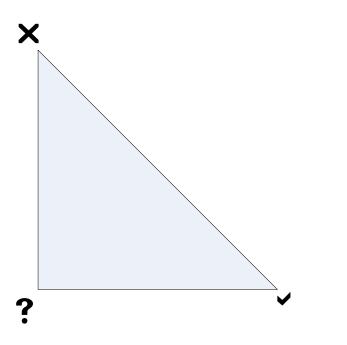
Human examiner determinations



Automated matchers & human examiners

- Automated matchers
 - Single function: similarity
 - Continuous distribution of values
 - 2 determinations:
 - Match
 - Failure to match (Nonmatch/ Inconclusive)
- Human examiners
 - 2 functions:
 - Similarity
 - Difference
 - 3 determinations:
 - Same source / Individualization
 - (highly similar)
 - Different source / Exclusion
 - (highly different)
 - Inconclusive

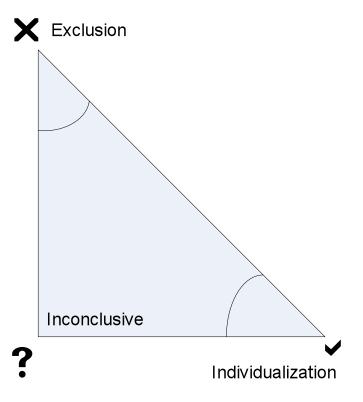






Automated matchers & human examiners

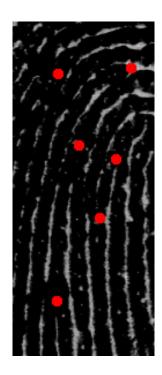
- Decision thresholds
 - Automated matchers
 - Continuous distribution of values allows requirements-based threshold adjustment
 - Human examiners
 - Responses are Boolean, not continuous, and are very deliberately cautious



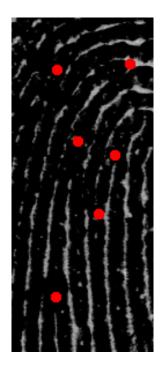


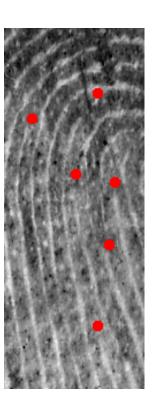
Feature-level similarity, difference, and inconclusive assessments



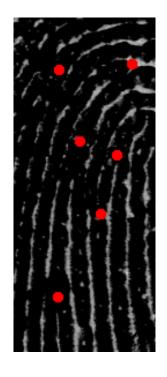


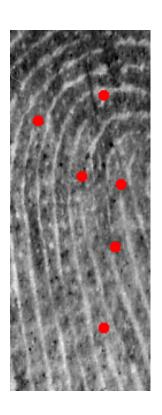


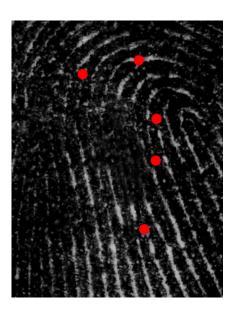




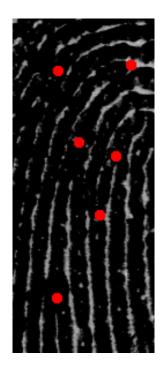


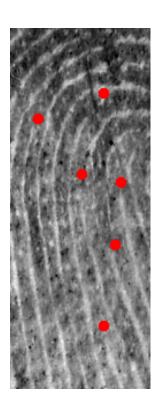







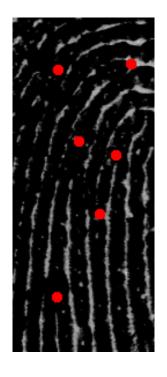


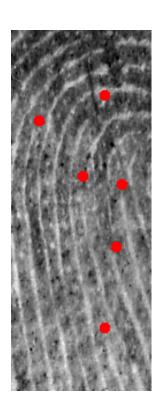





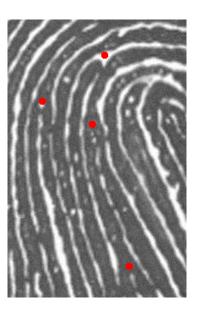







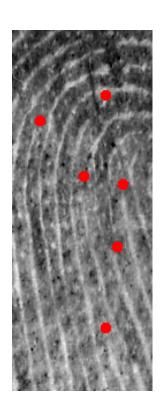










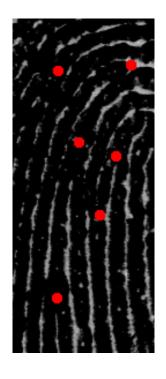


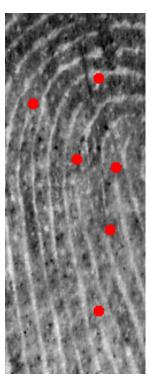












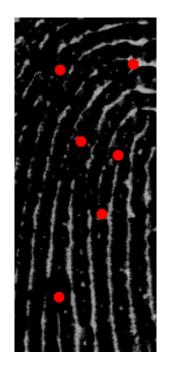


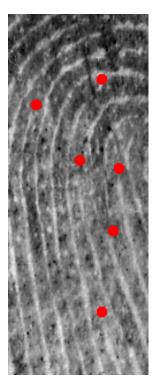






• Examiners assess each feature or grouping of features in a comparison in terms of similarity, difference, and inconclusive











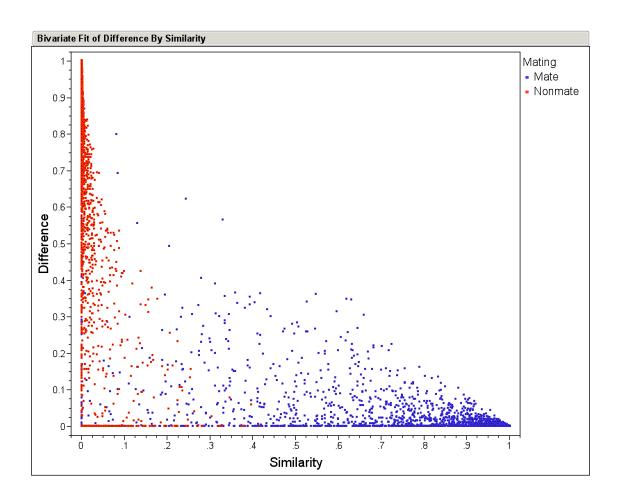
- Feature-level difference measures require
 - Accurate feature detection and/or
 - Feature-level quality/confidence algorithms



Hypothetical matchers

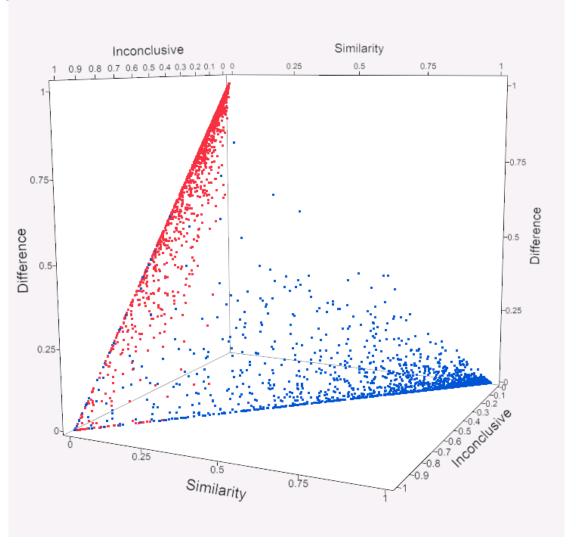


Hypothetical matcher with both similarity and difference functions





Hypothetical matcher with both similarity and difference functions





Summary

- Difference measures are not the same as 1-similarity
- Automated matchers
 - Return a single continuous monotonic similarity value
 - An adjustable threshold can be applied
 - Decisions are match vs nonmatch (including exclusion and inconclusive)
- Human examiners
 - Return a tri-state decision
 - Same source (individualization)
 - Different source (exclusion)
 - Inconclusive
- These decisions are made at three levels
 - Overall
 - Feature groups
 - Individual features
- Automated matchers could in theory return continuous difference scores in addition to similarity scores
 - Potential for improved accuracy
 - Would allow additional functionality (exclusion)
 - Requires reliable feature extraction and/or reliable feature-level quality metrics
- In the absence of accurate difference measures
 - Similarity + Difference + Inconclusive = 1
 - An inconclusive measure could be defined as a measurement of applicability/quality



Austin Hicklin <u>hicklin @ noblis.org</u>
Brad Ulery ulery @ noblis.org

