

The SwissCovid GAEN app after six months: It's not just about technology!

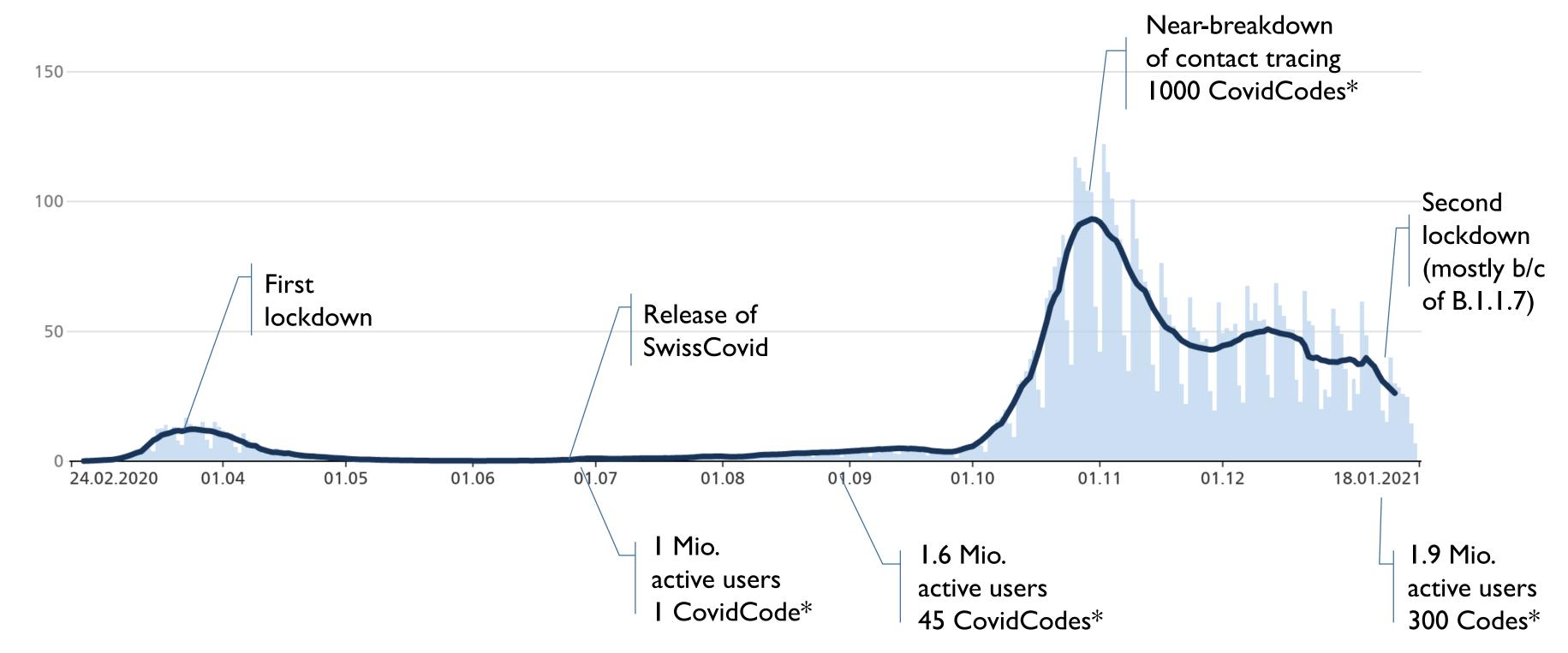
January 26, 2021

Viktor von Wyl, PhD Epidemiology, Biostatistics & Prevention Institute University of Zurich

viktor.vonwyl@uzh.ch

Timeline of SARS-CoV-2 pandemic and SwissCovid

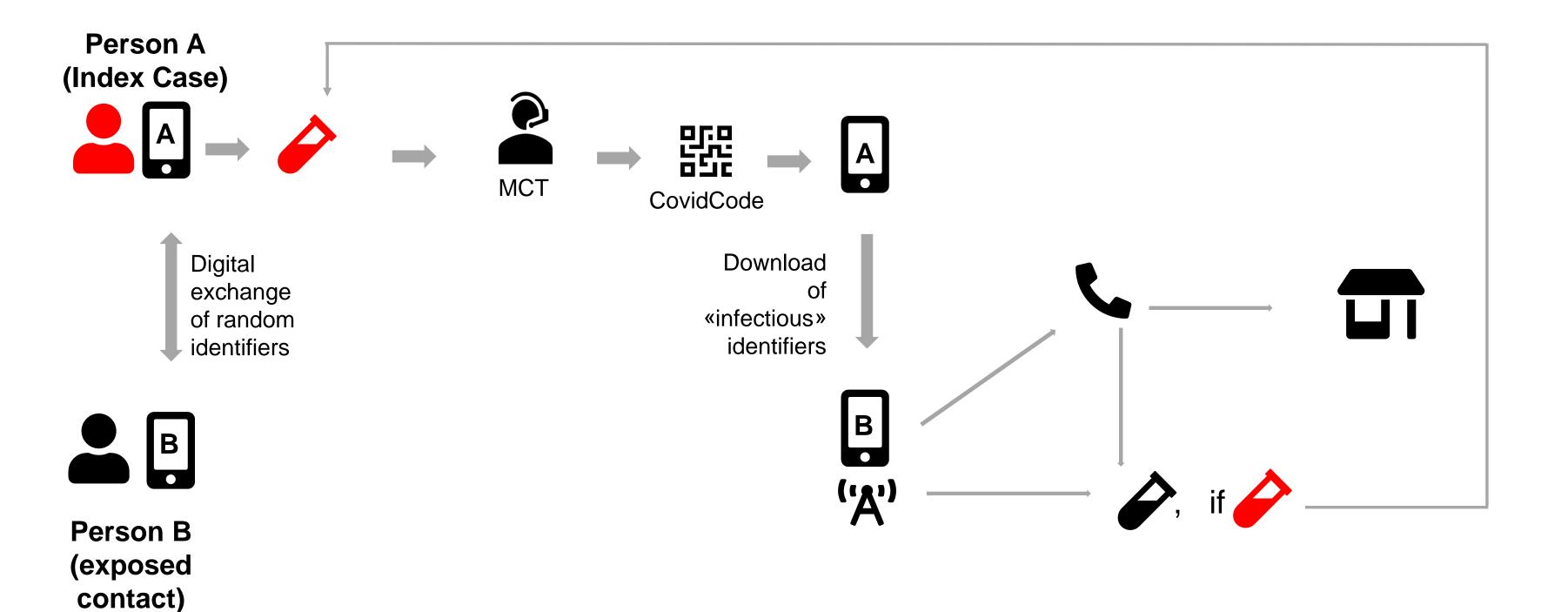
Cases (PCR-positive tests) per 100'000 inhabitants, population of 8.6 Mio. Source: https://www.covid19.admin.ch/de/overview



* 7-day average of entered CovidCodes

SwissCovid Notification Cascade

Built around federalistic structures. Following principles of privacy, voluntariness, non-discrimination (as stipulated by the SwissCovid law).



SwissCovid evaluation strategies

https://smw.ch/article/doi/smw.2020.20324 and https://arxiv.org/abs/2012.12927

Is SwissCovid able to alter the course of the pandemic?

SwissCovid evaluation strategies: small before big!

https://smw.ch/article/doi/smw.2020.20324 and https://arxiv.org/abs/2012.12927

Be aware of the primary role of SwissCovid (a tool to warn exposed contacts; NOT to gather epidemiological data)

Leverage existing research studies and data

Analyze SwissCovid/SwissCovid from a systems perspective. Include upstream and downstream processes in the notification cascade. Also helps to identify bottlenecks and improvements.

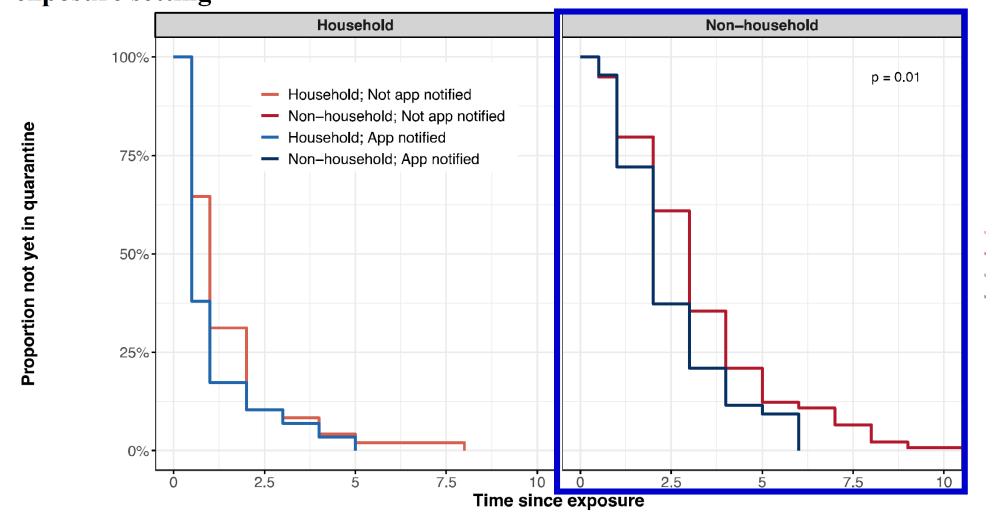
Focus on the smaller questions (centered around the main intended effects):

- I) Is SwissCovid notifying exposed contacts faster?
- 2) Is SwissCovid reaching more exposed contacts (involves trade-off!)?
- 3) Can SwissCovid act as «second defense line»?

SwissCovid evaluation: Is SwissCovid notifying exposed contacts faster?

https://www.medrxiv.org/content/10.1101/2020.12.21.20248619v1

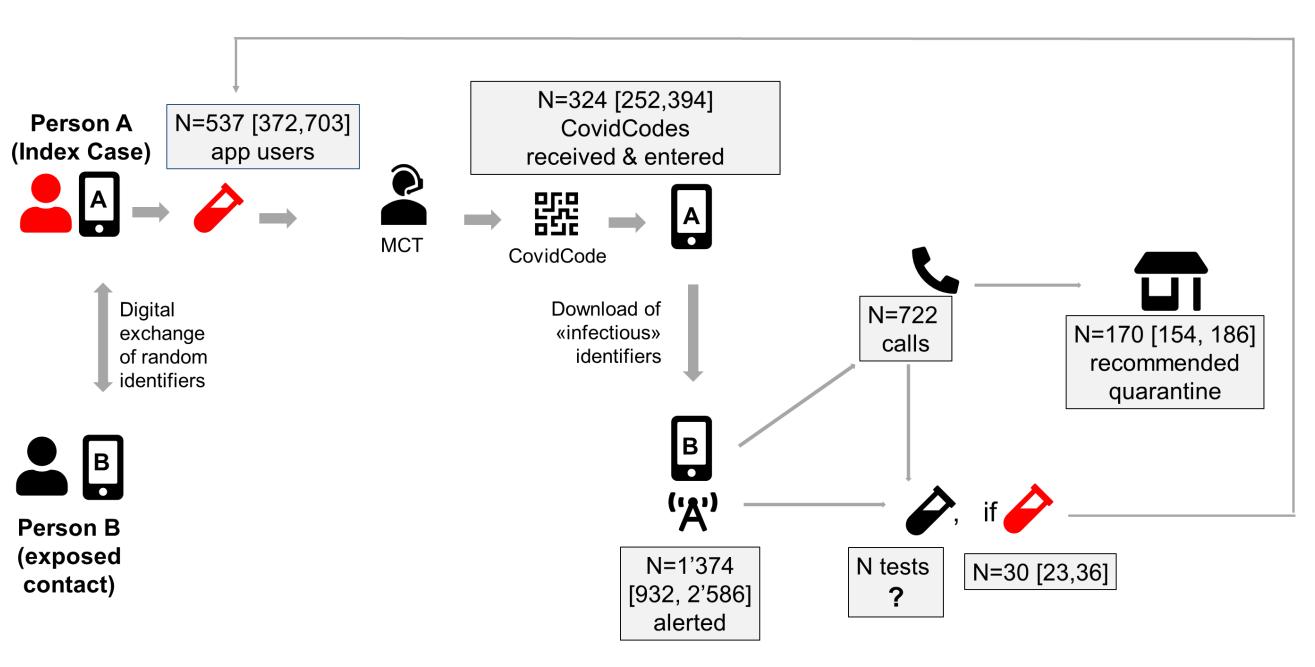
Figure 1: Time from exposure to quarantine in app notified versus not app notified stratified by exposure setting



- Study embedded in Conact Tracing of the Canton of Zurich (pop. I.5 Mio.)
- Included 260 close contacts (72% app user)
- 38% of close contacts with app received notification
- Notified contacts with exposure risk outside own household entered quarantine I day earlier

SwissCovid evaluation: data-driven simulation of population impact

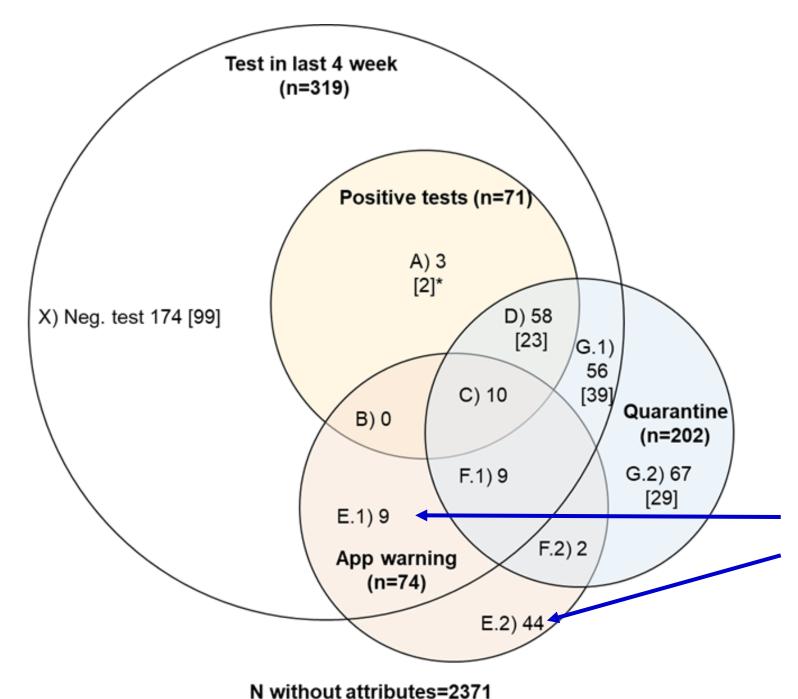
https://bit.ly/3mxgQF9 (substantially updated version in review)



- Analysis of notification cascade for Canton of Zurich (Sept. 2020)
- 324 of 1923 (16.8%) PCRpositive cases uploaded CovidCodes
- 170 persons received quarantine recommendation (equivalent of 5% in mandatory quarantine)
- 30 persons tested PCRpositive after app notification

SwissCovid evaluation: Is SwissCovid notifying more contacts?

Preliminary (!) analysis based on Covid-19 Social Monitor (https://csm.netlify.app/, n=2803)



[App users n=1129]

Overall N=2803

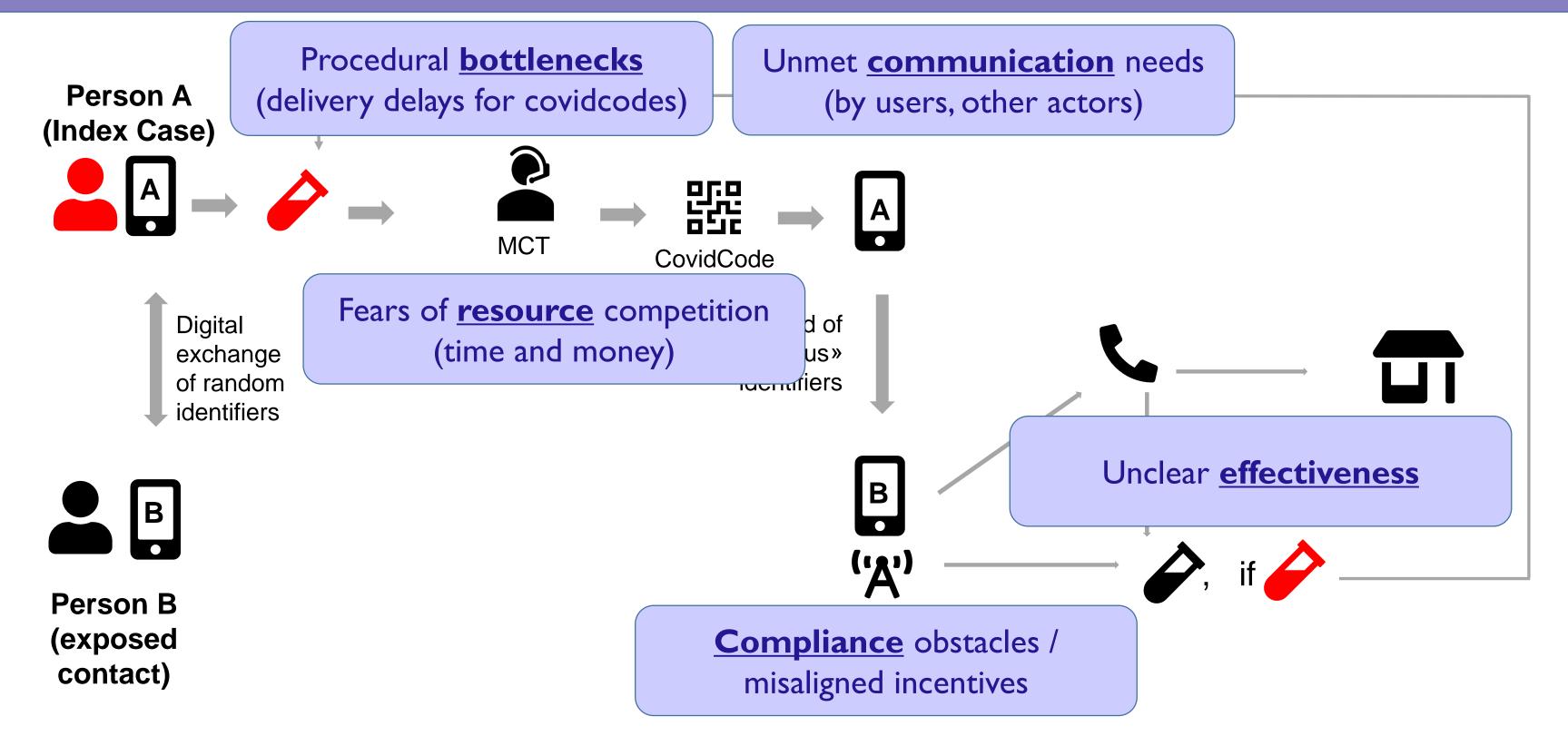
Do not show up in official monitoring or manual contact tracing

- Nationwide panel survey, representative for age, gender, language region
- Up to 44/74 (60%) app notified persons may not show up in any statistic in Switzerland

• Caveats: Self-reports, no strict definition of «quarantine» (can be self-imposed or mandated).

Implementation challenges through the lens of Normalization Process Theory

Media analysis of articles published between July 4 and October 3, 2020. von Wyl (2020) in review.



Compliance & Motivations: App usage in the Swiss population

https://publichealth.jmir.org/2021/1/e25701/

Results from a nation-wide panel survey including 1'500 respondents (Covid-19 Social Monitor)

	Mid-July 2020	First week of October 2020
Uses SwissCovid App	43.9%	46.5%
		(4% have uninstalled the app)
Reasons for non-use		
Not the right phone	26%	23%
Privacy concerns	24%	22%
Not perceived as useful	27%	30%
FOPH weekly case numbers	626	3'294

Take home messages

Based on early experiences with the SwissCovid app

- Think about a monitoring system while implementing SwissCovid.
- Leverage ongoing research studies and pool administrative data.
- The technical aspects work as expected.
- We are starting to see infected cases who may not have gotten tested without an app notification.
- SwissCovid is making a relevant contribution to pandemic mitigation.
- Challenges for app effectiveness are more on the non-technical side (delays in code generation, lack of understanding, misaligned incentives).
- Communication (of successes, improvements) remains crucial.



Thank you for your attention!

Thanks to numerous SwissCovid developers and research collaborators, namely:
Tala Boullouz, Dominik Menges, Marc Hoeglinger, André Moser, Milo Puhan, Marcel Salathé, Christian L
Althaus, Nanina Anderegg, Daniele Antonioli, Tala Ballouz, Edouard Bugnion,
Srjan Capkun, Dennis Jackson, Sang-Il Kim, James Larus, Nicola Low, Wouter Lueks, Dominik Menges,
Cedric Moullet, Mathias Payer, Julien Riou, Theresa Stadler, Carmela Troncoso, Effy Vayena

Thanks also to European colleagues from the regular DP-3T exchange meetings and the MIT PACT for valuable discussions.

Funding for these studies were provided by the Swiss Federal Office of Public Health, Health Promotion Switzerland, the Cantonal Health Directorate Zurich, the University of Zurich Foundation Pandemic Fund and the Fondation Les Mûrons.