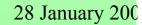
## SAMATE Project Update

Paul E. Black Romain Gaucher National Institute of Standards and Technology <u>http://samate.nist.gov/</u> <u>paul.black@nist.gov</u> romain.gaucher@nist.gov





National Institute of Standards and Technology

Technology Administration, U.S. Department of Commerce

### Overview

 Software Assurance Metrics And Tool Evaluation (SAMATE) project is sponsored in part by DHS

#### Current areas of concentration


- Web application scanners
- Source code security analyzers
- Tool effectiveness studies

#### New areas

- Binary analyzers
- Static analyzer tool exposition (SATE)
- Software labels
- Malware research protocols

Technology Administration, U.S. Department of Commerce

Web site http://samate.nist.gov/




28 January 2008



Paul E. Black

## Researching Risky Software

- Many people research malware, but there are no widely accepted protocols.
- Biological research has defined levels with associated practices, safety equipment, and facilities.
- Some approaches are
  - Weakened programs (auxotrophs)
  - o Programs that ALERT
  - Outgoing firewalls
  - Isolated networks



28 January 2008



Paul E. Black

## Software Facts Label

- Software Facts should:
  - Voluntary
  - Absolutely simple to produce
  - Have a standard format for other claims
- What could be easily supplied?
  - o Source available? Yes/No/Escrowed
  - o Is default installation secure?
  - Accessed: network, disk, ...
  - What configuration files? (registry, ...)
  - Certificates (eg, "No Severe weaknesses found by CodeChecker ver. 3.2")

#### Cautions

- A label can give false confidence.
- A label shut out better software.
- Labeling diverts effort from real improvements.

Technology Administration, U.S. Department of Commerce

28 January 2008



Paul E. Black

#### Software Facts

Name InvadingAlienOS Version 1996.7.04 Expected number of users 15

Modules 5 483 Modules from libraries 4	102
	% Vulnerability
Cross Site Scripting 22	65%
Reflected 12	55%
Stored 10	55%
SQL Injection 2	10%
Buffer overflow 5	95%
Total Security Mechanisms 284	100%
Authentication 15	5%
Access control 3	1%
Input validation 230	81%
Encryption 3	196
AES 256 bits. Triple DES	
Report security flaws to: ciwnmcyi@moth	tership.milkyway
Total Code 3.1415×10 <sup>9</sup> function points	100%
C 1.1 × 10 <sup>9</sup> function points	35%
Ratior 2.0415×10 <sup>9</sup> function points	65%
Test Material 2.718×10 <sup>6</sup> bytes	100%
Data 2.69×10 <sup>6</sup> bytes	99%
Executables 27.18×10 <sup>3</sup> bytes	19
Documentation 12 058 pages	100%

Documentation 12 058 pages	100%
Tutorial 3 971 pages	33%
Reterence 6 233 pages	52%
Design & Specification 1 854 pages	15%

Libraries: Sun Java 1.5 runtime, Sun J2EE 1.2.2. Jakarta log4j 1.5. Jakarta Commons 2.1 Jakarta Struts 2.0. Harold XOM 1.1rc4. Hunter JDOMv1

Compiled with gcc (GCC) 3.3.1

Stripped of all symbols and relocation information



#### Static Analysis Tool Exposition

http://samate.nist.gov/index.php/SATE

- Goals:
  - Enable research based on large test sets
  - Encourage improvement of tools
  - Speed adoption of tools

#### Protocol

- 1. Choose test set of programs (in C & Java)
- **2. T**ool makers run tools on programs
- **3.** Organizers develop a "master list" and analyze results
- 4. All report their experience at June 2008 workshop
- Currently choosing test set

o do you have any to share?

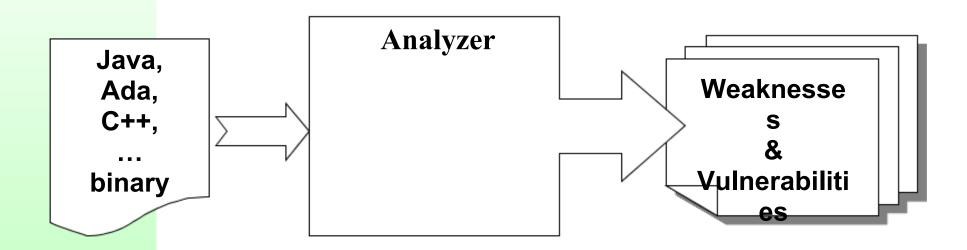
Technology Administration, U.S. Department of Commerce

28 January 2008



Paul E. Black

## Source Code Security Analyzers



- C++ test suite done
  - Covers 21 weaknesses
  - 38 for weakness, 38 for false positives, 14 for weakness suppression
- prototype Test Case Generator demonstrated
- 12 formalized CWE definitions

28 January 2008



Paul E. Black

## Web Application Security Scanners

Problems and Solutions for evaluating the tools

Romain Gaucher January 31st 2008 NIST / SAMATE

#### Outline

Web Applications | Security | Scanners
 NIST & Web Apps Security Scanner
 Why it's hard to test a web apps scanner
 Our solution: 3 Components based diagnostic
 Conclusions

## Web Application security oriented characterization

A collection of technologies, server-side or client-side. But roughly, a webapp is:

- HTTP communication between client/server
- HTML/XML as main content
- JavaScript, CSS, Flash and other client-side technologies to increase the application usability
- HTTP is stateless, so Cookies/Sessions/POST/GET are used to maintain the state artificially

### Web Application Security



the iPhone stays too much time in the pocket, it can explode. The battery would be the cause of this problem. In fact, the researcher proved that the more you charge

### A Web Application Security Scanner

• Black-box remote tool: access the website like a user

- Find security flaws by attacking the web site
- The tool performs 3 operations:
  - 1. Crawl/Extract/Understand information
  - 2. Attack the website
  - 3. Probe/Report the successful attacks

#### NIST & Web Apps Security Scanner

The role of NIST is to help the user to choose a tool they need.

- Specification released
- Simple test cases in the SRD
- Test plan in progress...

### Our first try: the test suites

Test suites:

- Web application with seeded vulnerabilities
- Configurable defense mechanisms on each vulnerability

Experiment results & conclusions:

- simple defense mechanisms are giving hard time to the tools
- they failed at finding some vulnerabilities and we didn't know why
- Our test application is synthetic...

#### Challenge for a scanner

Authentication mechanisms

With CAPTCHA? Ajax login forms? Client-Side certificate?

Client-Side technologies


JavaScript, Flash, Aero, Silverlight, ActiveX,...

Application logic

http://foo.com/index.php?template=accounts\_page http://foo.com/index.php?template=profile\_page

 Session handling: URL/GET/POST/COOKIES http://foo.com/09a9djs9/admin http://foo.com/?sid=09a9djs9 http://foo.com cookie: sid=09a9djs9

#### Attacking is also a problem...



#### Example of different XSS attacks

Simple attack, can inject HTML: "><script>alert(42)</script> "><img src="http://bad.com/attack.js"/> In HTML tag if single quotes & HTML entities escaped: ' onmouseover='alert(42)' foo=' ' style=expression(alert(42)) foo=' Filter evasion using character encodings: 1/4script3/4alert(¢XSS¢)1/4/script3/4 +ADw-SCRIPT+AD4-alert('XSS');+ADw-/SCRIPT+AD4-

# 3 Components to diagnose the problems

Our prime interest is to understand why a tool didn't find a particular vulnerability

- The solution: inserting sensors during the assessment
  - Seeded vulnerabilities
  - Looking at the attack surface coverage
  - Probing the type of attacks (with granularity)

# Seeded vulnerabilities with levels of defense

A level of defense is a combination of orthogonal defense mechanisms
Each vulnerability in our test suites have different levels of defenses (XSS Level 0, SQL Injection Level 2, ...)
For testing, we know where the vulnerabilities are

#### Attack Surface Coverage

In our context, Attack Surface is all the places where a problem is most likely to occur

- Track the scanner in pages, scripts and functions
  Check that the scanner generates errors from the test
- application
- Look at sequences and paths

#### Probing the type of attacks

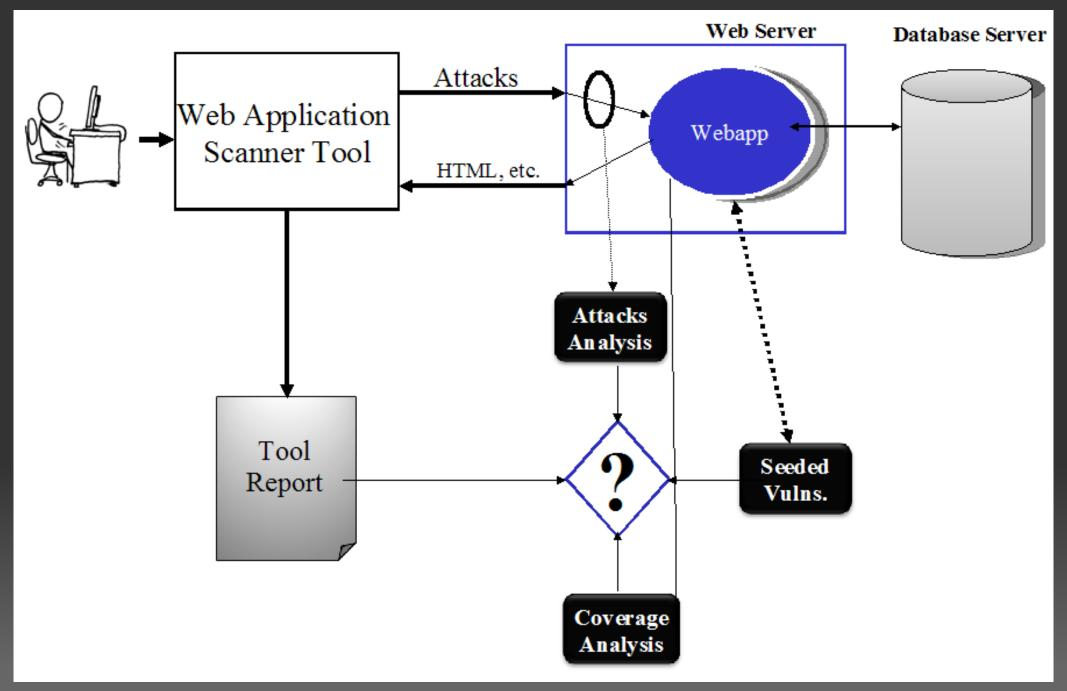
Check the type of attacks the scanner did:

Did the tool check for Cross-Site Scripting, SQL
Injection, Remote File Inclusion,...?

What are the granularities of the attacks:

Did the tool attack with sophisticated attacks? ex: did it try encodings?

### Combining the data while testing



#### Conclusions

By instrumenting our test application we can answer the question why the tools didn't find some vulnerabilities Future work:

- Coming up with metrics
- Tool profiling: Is this tool better for a particular type of vulnerabilities? Will this fit with my website profile?

#### Contacts

SAMATE website, http://samate.nist.gov

Project Leader: Dr. Paul E. Black
Project Team Members:
Elizabeth Fong, Romain Gaucher, Michael Kass, Michael Koo, Vadim Okun, Will Guthrie,