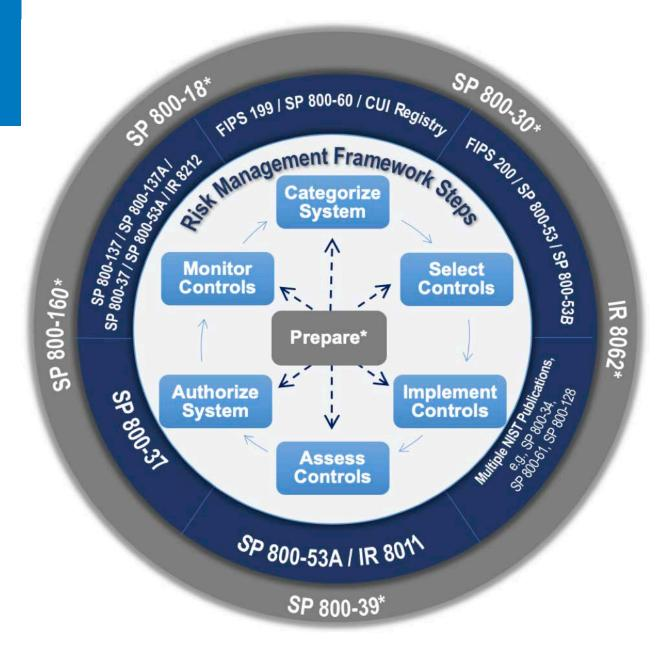


# Automation for Distributed Energy Resources Risk Manager using OSCAL

Anuj Sanghvi
Cybersecurity Research Engineer
Paul Wand
Cybersecurity Visualization Engineer

# The Distributed Energy Resources Risk Manager

- NREL extended the scope of the DERCF to include the NIST Risk Management Framework (RMF), addressing the challenges faced by federal energy managers when complying with the NIST RMF for DER systems
- The NIST RMF is a cyclical process designed to incorporate principles of security and risk management into an organization's system policies and procedures.
- As an additional tool, NREL's Distributed
   Energy Resources Risk Manager (DER-RM) is
   independent of the DERCF's existing self assessment and allows users to focus on the
   RMF process.



### **DER-RM Goals**

#### Navigate compliance

Manage cybersecurity risk with government requirements in an organized manner

#### Automate requirements

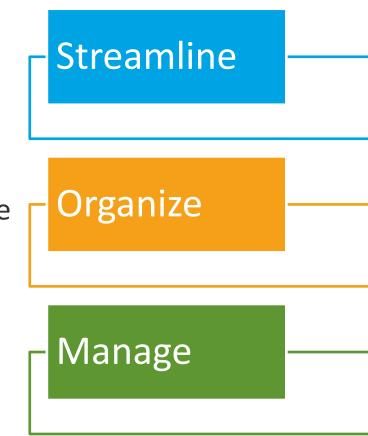
Adapt to specific organization needs and present the most aligned templates and recommendations

#### Provide knowledge

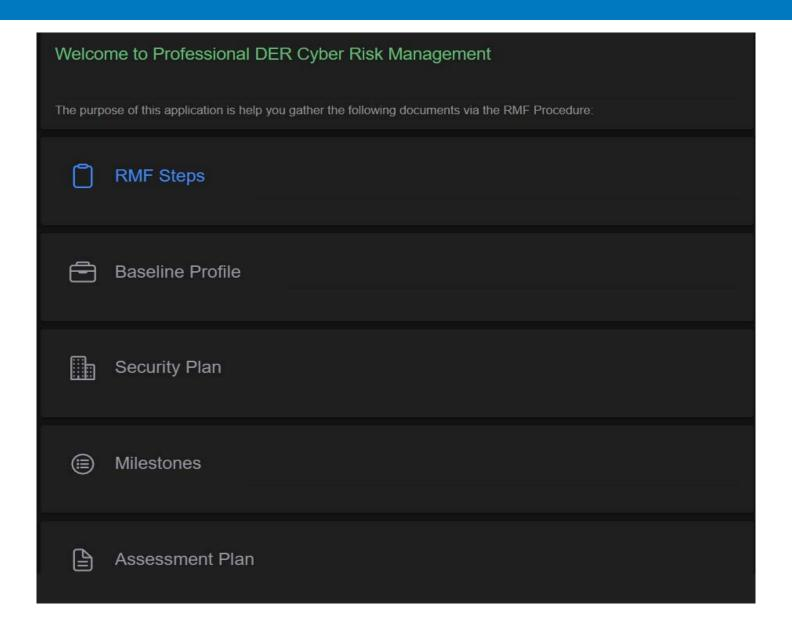
Apply NIST guidance and DER-RM specific approaches

#### User-friendly interaction

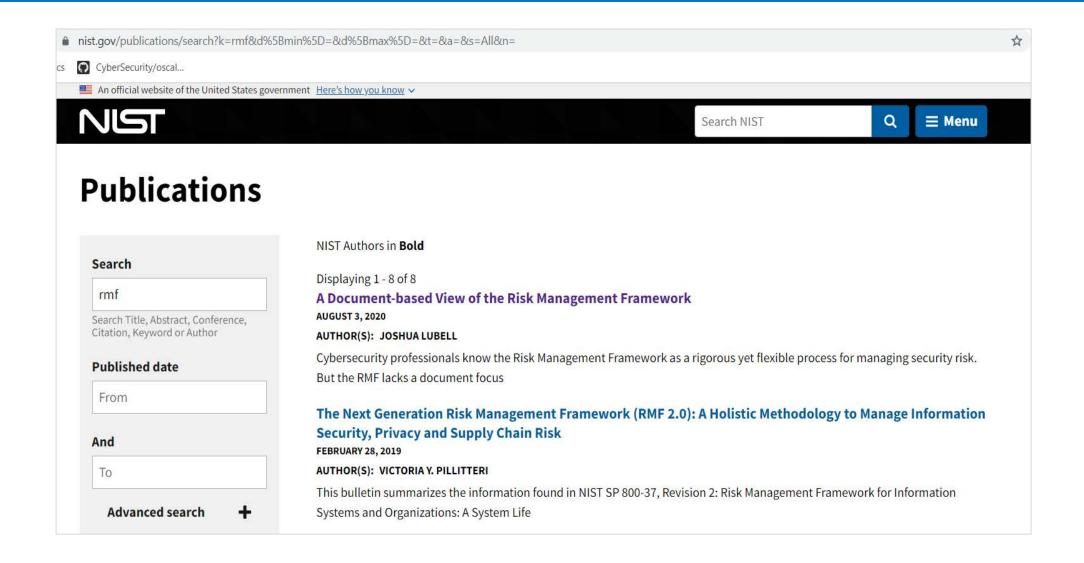
Calculate risk score and generate system-specific requirements through real-world examples



# **DER-RM Prototype**

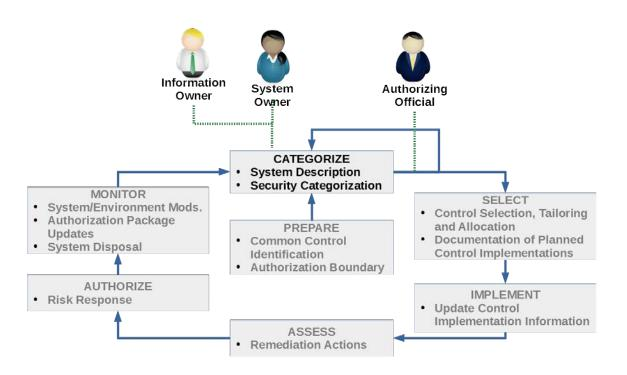


# Discovering OSCAL



## The Link Between OSCAL & RMF

#### A document-based view of the RMF



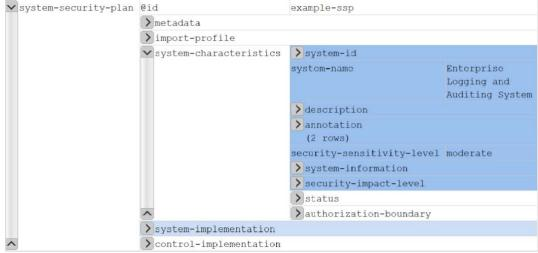


Illustration from NIST

# The Layers of OSCAL

Assessment Results Layer	Assessment Results Model  Plan of Actions & Milestones (POA&M) Model  Other Assessment Results Models (Future)	
Assessment Layer	Assessment Plan Model  Assessment Activity Models (Future)	
Implementation Layer	System Security Plan Model  Component Model  Other Implementation Models (Future)	
Profile Layer	Profile Model	
Catalog Layer	Catalog Model	

### The Extensible Nature of OSCAL

### And why OSCAL is good for automation

#### **Annotated Property**

An attribute, characteristic, or quality of the containing object expressed as a namespace qualified name/value pair with optional explanatory remarks. The value of an annotated property is a simple scalar value.

```
object {1}
   annotations [2]
         {2}
          name : deployment-model
          value : private
          {2}
          name : service-models
          value : iaas
```

## The Extensible Nature of OSCAL

### And why OSCAL is good for automation

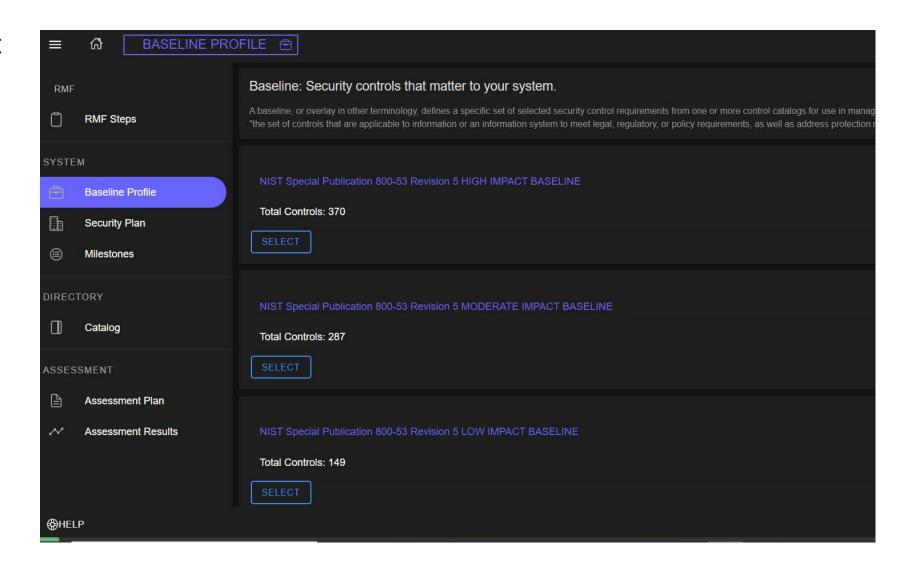
#### **FedRAMP Specific Examples**

FedRAMP Information		All FedRAMP Compliance tags must use name='conform' ns='https://fedramp.gov/ns/oscal'
Data	Tag Value	Placement as deisgnated by XPath Notation
Test Case Workbook Objective	assessment-objective	/*/modify/alter/add
Data Center	data-center	/*/metadata/location
Primary Data Center	primary-data-center	/*/metadata/location
Backup or Alternate Data Center(s)	alternate-data-center	/*/metadata/location
FIPS 140-2 Validated Component	fips-140-2-validated	/*/system-implementation/component
False Positive Details	false-positive	/*/results/finding/observation
Operational Requirement Details	operationally-required	/*/results/finding/observation
Risk Adjustment Details	risk-adjustment	/*/results/finding/observation

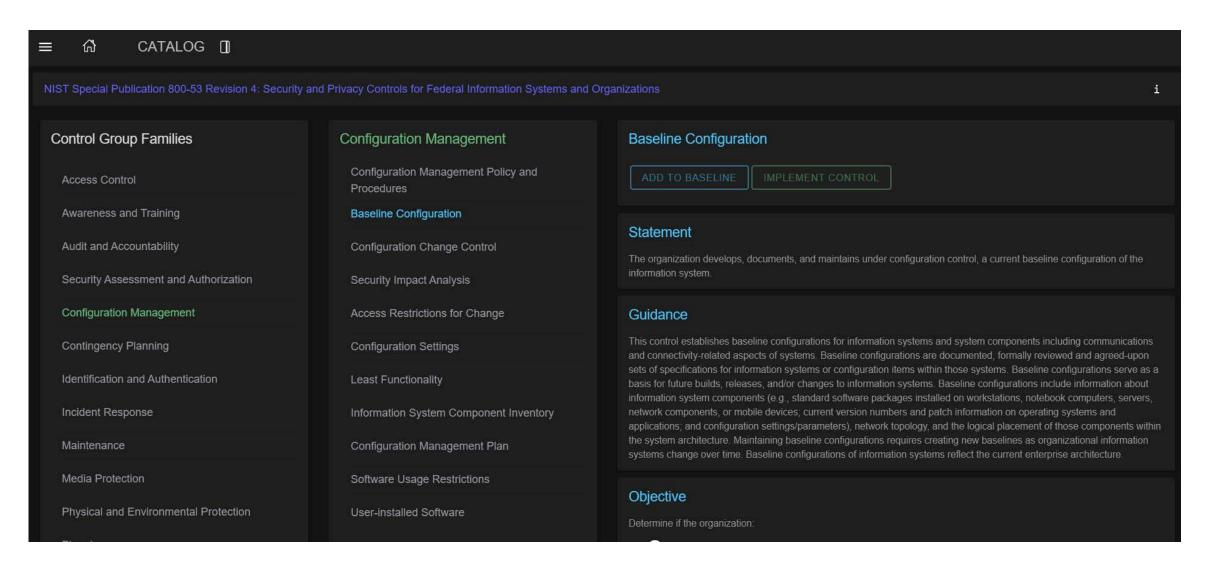
Source: https://github.com/GSA/fedramp-automation/blob/master/documents/FedRAMP\_OSCAL\_Registry.xlsx

## **Custom NREL Baselines for DER**

Assessment Results Layer



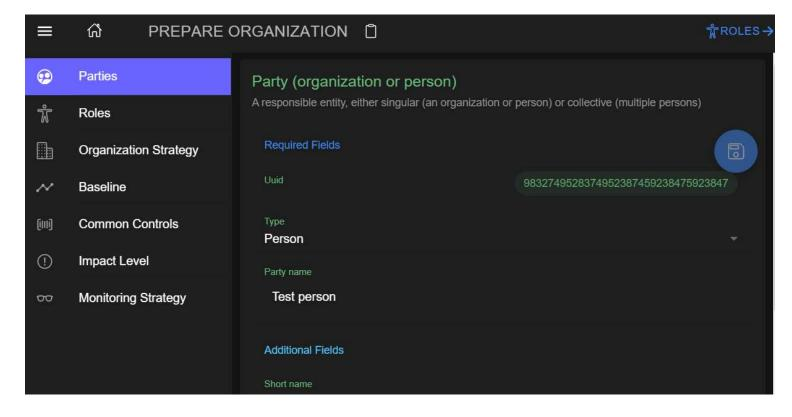
# **Control Catalog**



## **OSCAL Input**

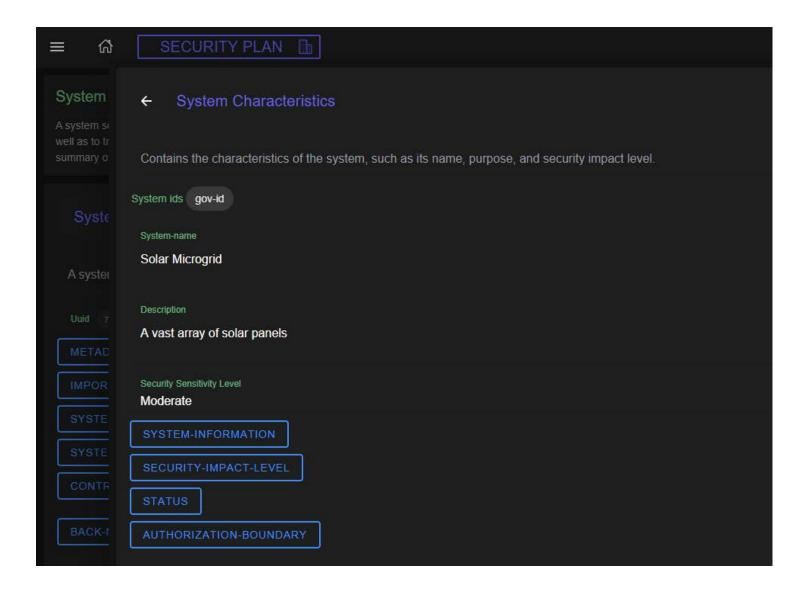
Accepts forms for manual entry and a JSON endpoint for automation





## **OSCAL Input**

Accepts forms for manual entry and a JSON endpoint for automation



## **OSCAL Output**

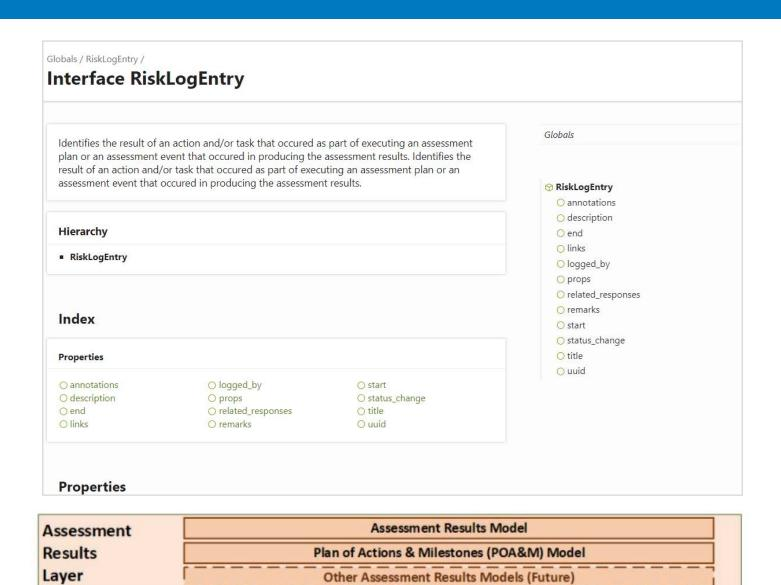
Exports PDF and OSCAL JSON



Source: https://pages.nist.gov/OSCAL/documentation/schema/

## **Automated Continuous Monitoring**

#### Assessment results layer



# **Automated Continuous Monitoring**

# Assessment results layer

#### RiskLogEntryUniversallyUniqueIdentifier

T RiskLogEntryUniversallyUniqueIdentifier: string

Defined in src/poam/index.ts:214

Uniquely identifies an assessment event. This UUID may be referenced elsewhere in an OSCAL document when refering to this information. A UUID should be consistantly used for this schedule across revisions of the document.

#### RiskResolutionDeadline

T RiskResolutionDeadline: string

Defined in src/poam/index.ts:188

The date/time by which the risk must be resolved.

#### RiskStatement

T RiskStatement: string

Defined in src/shared/IdentifiedRisk.ts:36 Defined in src/poam/index.ts:148

An summary of impact for how the risk affects the system. An summary of impact for how the risk affects the system.

#### RiskStatus

T RiskStatus: string

Defined in src/poam/index.ts:226

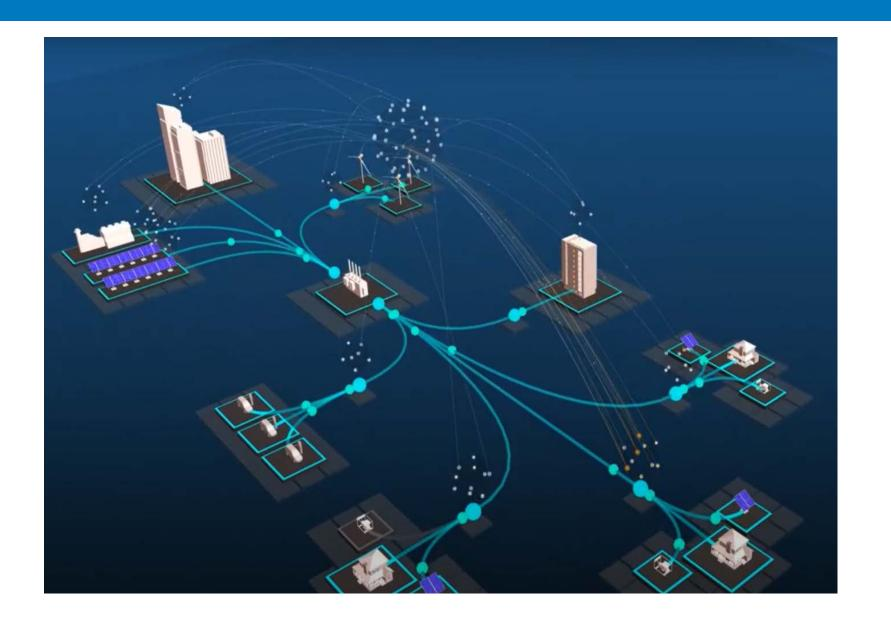
Describes the status of the associated risk.

## Automating Risk Awareness

Combine automated security scanning with OSCAL to send notifications directly to the responsible parties for system components violating security controls



# Connecting OSCAL to Network Monitoring Solution



# Q&A

#### www.nrel.gov

#### Contact:

Tami Reynolds – <u>Tami.Reynolds@nrel.gov</u>

Anuj Sanghvi – <u>Anuj Sanghvi@nrel.gov</u>

Paul Wand – <a href="mailto:Paul.Wand@nrel.gov">Paul.Wand@nrel.gov</a>

