

Specification for WS-Biometric Devices (WS-BD)

Ross J. Micheals Kevin Mangold Matt Aronoff Kayee Kwong Karen Marshall

NIST Special Publication 500-288

Specification for WS-Biometric Devices (WS-BD)

Recommendations of the National Institute of Standards and Technology

Ross J. Micheals Kevin Mangold Matt Aronoff Kayee Kwong Karen Marshall

INFORMATION TECHNOLOGY

Biometric Clients Lab Image Group Information Access Division Information Technology Laboratory National Institute of Standards and Technology Gaithersburg, MD 20899-8940

Winter 2011



US Department of Commerce *John E. Bryson, Secretary*

National Institute of Standards and Technology Patrick D. Gallagher, Director

- The Information Technology Laboratory (ITL) at the National Institute of Standards and Technology (NIST) promotes the
- 2 U.S. economy and public welfare by providing technical leadership for the nation's measurement and standards
- 3 infrastructure. ITL develops tests, test methods, reference data, proof of concept implementations, and technical
- analysis to advance the development and productive use of information technology.
- 5 Certain commercial entities, equipment, or materials *may* be identified in this document in order to describe an
- 6 experimental procedure or concept adequately. Such identification is not intended to imply recommendation or
- 7 endorsement by the National Institute of Standards and Technology, nor is it intended to imply that the entities,
- 8 materials, or equipment are necessarily the best available for the purpose.

Table of Contents

10	1 Inti	roduction	1
11	1.1	Request for Feedback	1
12	1.2	Terminology	1
13	1.3	Documentation Conventions	2
14	1.3	.1 Quotations	2
15	1.3	.2 Machine-Readable Code	3
16	1.3	Sequence Diagrams	3
17	1.4	Normative References	4
18	1.5	Informative References	5
19	2 Des	sign Concepts and Architecture	7
20	2.1	Interoperability	7
21	2.2	Architectural Components	7
22	2.2	.1 Client	7
23	2.2	.2 Sensor	8
24	2.2	Sensor Service	8
25	2.3	Intended Use	8
26	2.4	General Service Behavior	9
27	2.4	.1 Security Model	9
28	2.4	2 HTTP Request-Response Usage	10
29	2.4	3 Client Identity	11
30	2.4	.4 Sensor Identity	12
31	2.4	.5 Locking	13
32	2.4	.6 Operations Summary	14
33	2.4	.7 Idempotency	14
34	2.4	.8 Service Lifecycle Behavior	15
35	3 Dat	ta Dictionary	17
36	3.1	Namespaces	17
37	3.2	UUID	17
38	3.3	Dictionary	18
39	3.4	Parameter	18
40	35	Range	20

41	3.6	Array	21
42	3.7	StringArray	21
43	3.8	UuidArray	22
44	3.9	Resolution	22
45	3.10	Status	22
46	3.11	Result	24
47	3.11	1 Terminology Shorthand	25
48	3.11	2 Required Elements	25
49	3.11	3 Element Summary	25
50	3.12	Validation	26
51	4 Met	adata	27
52	4.1	Service Information	27
53	4.2	Configuration	28
54	4.3	Captured Data	28
55	4.3.3	1 Minimal Metadata	29
56	5 Ope	rations	31
57	5.1	General Usage Notes	31
58	5.1.3	1 Precedence of Status Enumerations	31
59	5.1.2	2 Parameter Failures	33
60	5.1.3	3 Visual Summaries	33
61	5.2	Documentation Conventions	35
62	5.2.2	1 General Information	35
63	5.2.2	2 Result Summary	36
64	5.2.3	3 Usage Notes	37
65	5.2.4	4 Unique Knowledge	37
66	5.2.5	5 Return Values Detail	37
67	5.3	Register	38
68	5.3.3	1 Result Summary	38
69	5.3.2	2 Usage Notes	38
70	5.3.3	3 Unique Knowledge	38
71	5.3.4	4 Return Values Detail	38
72	5.4	Unregister	40
73	5.4.2	1 Result Summary	40
74	5.4.2	2 Usage Notes	40

75	5.4.3	Unique Knowledge	40
76	5.4.4	Return Values Detail	41
77	5.5 Try	Lock	43
78	5.5.1	Result Summary	43
79	5.5.2	Usage Notes	43
80	5.5.3	Unique Knowledge	43
81	5.5.4	Return Values Detail	43
82	5.6 Ste	al Lock	46
83	5.6.1	Result Summary	46
84	5.6.2	Usage Notes	46
85	5.6.3	Unique Knowledge	47
86	5.6.4	Return Values Detail	47
87	5.7 Un	lock	49
88	5.7.1	Result Summary	49
89	5.7.2	Usage Notes	49
90	5.7.3	Unique Knowledge	49
91	5.7.4	Return Values Detail	49
92	5.8 Ge	t Service Info	51
93	5.8.1	Result Summary	51
94	5.8.2	Usage Notes	51
95	5.8.3	Unique Knowledge	52
96	5.8.4	Return Values Detail	52
97	5.9 Init	ialize	54
98	5.9.1	Result Summary	54
99	5.9.2	Usage Notes	54
100	5.9.3	Unique Knowledge	54
101	5.9.4	Return Values Detail	55
102	5.10 Ge	t Configuration	58
103	5.10.1	Result Summary	58
104	5.10.2	Usage Notes	58
105	5.10.3	Unique Knowledge	59
106	5.10.4	Return Values Detail	59
107	5.11 Set	Configuration	63
108	5.11.1	Result Summary	63

109	5.11.2	Usage Notes	63
110	5.11.3	Unique Knowledge	64
111	5.11.4	Return Values Detail	64
112	5.12 Ca	pture	68
113	5.12.1	Result Summary	68
114	5.12.2	Usage Notes	68
115	5.12.3	Unique Knowledge	69
116	5.12.4	Return Values Detail	69
117	5.13 Do	wnload	73
118	5.13.1	Result Summary	73
119	5.13.2	Usage Notes	73
120	5.13.3	Unique Knowledge	77
121	5.13.4	Return Values Detail	77
122	5.14 Ge	t Download Info	79
123	5.14.1	Result Summary	79
124	5.14.2	Usage Notes	79
125	5.14.3	Unique Knowledge	79
126	5.14.4	Return Values Detail	79
127	5.15 Th	rifty Download	81
128	5.15.1	Result Summary	81
129	5.15.2	Usage Notes	81
130	5.15.3	Unique Knowledge	81
131	5.15.4	Return Values Detail	82
132	5.16 Ca	ncel	84
133	5.16.1	Result Summary	84
134	5.16.2	Usage Notes	84
135	5.16.3	Unique Knowledge	85
136	5.16.4	Return Values Detail	85
137	Appendix A	Parameter Details	88
138	A.1 Co	nnections	88
139	A.1.1	Last Updated	88
140	A.1.2	Inactivity Timeout	88
141	A.1.3	Maximum Concurrent Sessions	88
142	A.1.4	Least Recently Used (LRU) Sessions Automatically Dropped	89

143	A.2 Tir	meouts	89
144	A.2.1	Initialization Timeout	89
145	A.2.2	Get Configuration Timeout	89
146	A.2.3	Set Configuration Timeout	89
147	A.2.4	Capture Timeout	90
148	A.2.5	Post-Acquisition Processing Time	90
149	A.2.6	Lock Stealing Prevention Period	90
150	A.3 Sto	orage	90
151	A.3.1	Maximum Storage Capacity	90
152	A.3.2	Least-Recently Used Capture Data Automatically Dropped	90
153	A.4 Se	nsor	91
154	A.4.1	Modality	91
155	A.4.2	Submodality	91
156	Appendix B	Content Type Data	92
157	B.1 Ge	eneral Type	92
158	B.2 Im	nage Formats	92
159	B.3 Vio	deo Formats	92
160	B.4 Ge	eneral Biometric Formats	92
161	B.5 ISC	O / Modality-Specific Formats	93
162	Appendix C	XML Schema	95
163	Appendix D	Acknowledgments	98
164	Appendix E	Revision History	99

1 Introduction

166

167

169

171

172

173

174

175

176

177

178

179

180

181

182

184

185

186

187

188

189

190

192

193

194

195

196

197

198

199

200

The web services framework, has, in essence, begun to create a standard sotware "communications bus" in support of service-oriented architecture. Applications and services can "plug in" to the bus and begin communicating using standards tools. The emergence of this "bus" has profound implications for identity exchange.

Jamie Lewis, Burton Group, February 2005 Forward to *Digital Identity* by Phillip J. Windley

As noted by Jamie Lewis, the emergence of web services as a common communications bus has "profound implications." The next generation of biometric devices will not only need to be intelligent, secure, tamperproof, spoof resistant, but first, they will need to be *interoperable*.

These envisioned devices will require a communications protocol that is secure, globally connected, and free from requirements on operating systems, device drivers, form factors, and low-level communications protocols. WS-Biometric Devices is a protocol designed in the interest of furthering this goal, with a specific focus on the single process shared by all biometric systems—acquisition.

1.1 Request for Feedback

In the spirit of continuous improvement, feedback on how to improve this specification is both welcomed and encouraged. NIST and the authors extend an open invitation to participate in the development of this specification by sending comments to 500-288comments@nist.gov. This is a permanent email address; that is, it is not necessary to wait until a formal call for comments. All feedback will be considered as this specification is evolved and updated.

1.2 Terminology

This section contains terms and definitions used throughout this document. First time readers may desire to skip this section and revisit it as needed.

biometric capture device

a system component capable of capturing biometric data in digital form

191 client

a logical endpoint that originates operation requests

HTTP

Hypertext Transfer Protocol. Unless specified, the term HTTP *may* refer to either HTTP as defined in [RFC2616] or HTTPS as defined in [RFC2660].

ISO

International Organization for Standardization

modality

a distinct biometric category or type of biometric—typically a short, high-level description of a human feature or behavioral characteristic (e.g., "fingerprint," "iris," "face," or "gait")

201	payload	
202		the content of an HTTP request or response. An input payload refers to the XML content of an HTTP
203		request. An output payload refers to the XML content of an HTTP response.
204	payload	parameter
205		an operation parameter that is passed to a service within an input payload
206	profile	
207		a list of assertions that a service <i>must</i> support
208	REST	
209		Representational State Transfer
210	RESTful	
211		a web service which employs REST techniques
212	sensor	or biometric sensor
213		a single biometric capture device or a logical collection of biometric capture devices
214	SOAP	
215		Simple Object Access Protocol
216	submod	ality
217		a distinct category or subtype within a biometric modality
218	target s	ensor or target biometric sensor
219		the biometric sensor made available by a particular service
220	URL par	ameter
221		a parameter passed to a web service by embedding it in the URL
222	Web ser	rvice or service or WS
223		a software system designed to support interoperable machine-to-machine interaction over a network
224		[WSGloss]
225	XML	
226		Extensible Markup Language [XML]
227	1.3	Documentation Conventions
228	The follo	owing documentation conventions are used throughout this document.
229	1.3.1	Quotations
661		

1.3.1 Quotations

230

231

232

233

234

If the inclusion of a period within a quotation might lead to ambiguity as to whether or not the period should be included in the quoted material, the period will be placed outside the trailing quotation mark. For example, a sentence that ends in a quotation would have the trailing period "inside the quotation, like this quotation punctuated like this." However, a sentence that ends in a URL would have the trailing period outside the quotation mark, such as "http://example.com".

1.3.2 Machine-Readable Code

With the exception of some reference URLs, machine-readable information will typically be depicted with a mono-spaced font, such as this.

1.3.3 **Sequence Diagrams**

Throughout this document, sequence diagrams are used to help explain various scenarios. These diagrams are informative simplifications and are intended to help explain core specification concepts. Operations are depicted in a functional, remote procedure call style.

The following is an annotated sequence diagram that shows how an example sequence of HTTP request-responses is typically illustrated. The level of abstraction presented in the diagrams, and the details that are shown (or not shown) will vary according to the particular information being illustrated. First time readers may wish to skip this section and return to it as needed.

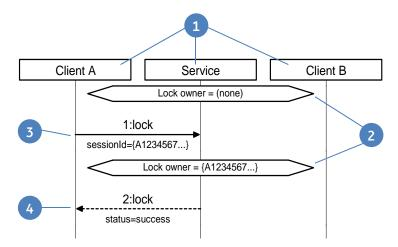


Figure 1. Example of a sequence diagram used in this document.

- Each actor in the sequence diagram (i.e., a client or a server) has a "swimlane" that chronicles their interactions over time. Communication among the actors is depicted with arrows. In this diagram, there are three actors: "Client A," a WS-BD "Service," and "Client B."
- 2. State information notable to the example is depicted in an enlogated diamond shape within the swimlane of the relevant actor. In this example, it is significant that the intial "lock owner" for the "Service" actor is "(none)" and that the "lock owner" changes to "{A1234567...}" after a communication from Client A.
- 3. Unless otherwise noted, a solid arrow represents the request (initiation) of a HTTP request; the *opening* of an HTTP socket connection and the transfer of information from a source to its destination. The arrow begins on the swimline of the originator and ends on the swimline of the destination. The order of the request and the operation name (§5.3 through §5.16) are shown above the arrow. URL and/or payload parameters significant to the example are shown below the arrow. In this example, the first communication occurs when Client A opens a connection to the Service, intiating a "lock" request, where the "sessionId" parameter is "{A1234567...}."

- 4. Unless otherwise noted, a dotted arrow represents the response (completion) of a particular HTTP request; the *closing* of an HTTP socket connection and the transfer of information back from the destination to the source. The arrow starts on the originating request's *destination* and ends on the swimline of actor that *originated* the request. The order of the request, and the name of the operation that being replied to is shown above the arrow. Significant data "returned" to the source is shown below the arrow (§3.11.1). Notice that the source, destination, and operation name provide the means to match the response corresponds to a particular request—there is no other visual indicator. In this example, the second communication is the response to the "lock" request, where the service returns a "status" of "success."
- In general, "{A1234567...}" and "{B890B123...}" are used to represent session ids (§2.4.3, §3.11.3, §5.3); "{C1D10123...}" and "{D2E21234...}" represent capture ids (§3.11.3, §5.12).

1.4 Normative References

[CTypeImg]	Image Media Types, http://www.iana.org/assignments/media-types/image/index.html, 6 June 2011.
[CTypeVideo]	Video Media Types, http://www.iana.org/assignments/media-types/video/idex.html, 6 June 2011.
[RFC1737]	K. Sollins, L. Masinter, Functional Requirements for Uniform Resource Names, http://www.ietf.org/rfc/rfc1737.txt, IETC RFC 1737, December 1994.
[RFC2045]	N. Freed and N. Borenstein, Multipurpose Internet Mail Extensions (MIME) Part One: Format of Internet Message Bodies, http://www.ietf.org/rfc/rfc2045.txt, IETF RFC 2045, November 1996.
[RFC2046]	N. Freed and N. Borenstein, Multipurpose Internet Mail Extensions (MIME) Part Two: Media Types, http://www.ietf.org/rfc/rfc2045.txt, IETF RFC 2045, November 1996.
[RFC2119]	S. Bradner, Key words for use in RFCs to Indicate Requirement Levels, http://www.ietf.org/rfc/rfc2119.txt, IETF RFC 2119, March 1997.
[RFC2141]	R. Moats, URN Syntax, http://www.ietf.org/rfc/rfc2141.txt, IETF RFC 2141, May 1997
[RFC2616]	R. Fielding, et al, Hypertext Tranfer Protocol—HTTP/1.1, http://www.ietf.org/rfc/rfc2616.txt, IETF RFC 2616, June 1999.
[RFC2660]	E. Rescorla, et al, The Secure HyperText Transfer Protocol, http://www.ietf.org/rfc/rfc2660.txt, IETF RFC 2660, August 1999.
[RFC3001]	M. Mealling, A URN Namespace of Object Identifiers, http://www.ietf.org/rfc/rfc3001.txt, IETF RFC 3001, November 2000.
[RFC4122]	P. Leach, M. Mealling, and R. Salz, A Universally Unique Identifier (UUID) URN Namespace, http://www.ietf.org/rfc/rfc4122.txt, IETF RFC 4122, July 2005.
[WSGloss]	H. Haas, A. Brown, Web Services Glossary, http://www.w3.org/TR/2004/NOTE-ws-gloss-20040211/, February 11, 2004.
[XML]	Tim Bray, et al, Extensible Markup Language (XML) 1.0 (Fifth Edition), http://www.w3.org/TR/xml/. W3C Recommendation. 26 November 2008.
[XMLNS]	Tim Bray, et al, Namespace in XML 1.0 (Third Edition), http://www.w3.org/TR/2009/REC-xml-names-20091208/. W3C Recommendation. 8 December2009.
[XSDPart1]	Henry Thompson, et al, XML Schema Part 1: Structures Second Edition,

http://www.w3.org/TR/2004/REC-xmlschema-1-20041028/, W3C Recommendat	ion. 28 October
2004.	

[XSDPart2] P. Biron, A. Malhotra, XML Schema Part 2: Datatypes Second Edition, http://www.w3.org/TR/2004/REC-xmlschema-2-20041028/, W3C Recommendation. 28 October 2004.

1.5

1.5 Informative References			
[AN2K]	Information Technology: American National Standard for Information Systems—Data Format for the Interchange of Fingerprint, Facial, & Scar Mark & Tattoo (SMT) Information, http://www.nist.gov/customcf/get_pdf.cfm?pub_id=151453, 27 July 2000.		
[AN2K7]	R. McCabe, E. Newton, <i>Information Technology: American National Standard for Information Systems—Data Format for the Interchange of Fingerprint, Facial, & Other Biometric Information — Part 1, http://www.nist.gov/customcf/get_pdf.cfm?pub_id=51174, 20 April 2007.</i>		
[AN2K8]	E. Newton, et al., Information Technology: American National Standard for Information Systems—Data Format for the Interchange of Fingerprint, Facial, & Other Biometric Information — Part 2: XML Version, http://www.nist.gov/customcf/get_pdf.cfm?pub_id=890062, 12 August 2008.		
[AN2K11]	B. Wing, Information Technology: American National Standard for Information Systems—Data Format for the Interchange of Fingerprint, Facial & Other Biometric Information, http://www.nist.gov/customcf/get_pdf.cfm?pub_id=910136, November 2011.		
[BDIF205]	ISO/IEC 19794-2:2005/Cor 1:2009/Amd 1:2010: Information technology — Biometric data interchange formats — Part 2: Finger minutia data		
[BDIF306]	ISO/IEC 19794-3:2006: Information technology — Biometric data interchange formats — Part 3: Finger pattern spectral data		
[BDIF405]	ISO/IEC 19794-4:2005: Information technology — Biometric data interchange formats — Part 4: Finger image data		
[BDIF505]	ISO/IEC 19794-5:2005: Information technology — Biometric data interchange formats — Part 5: Face image data		
[BDIF605]	ISO/IEC 19794-6:2005: Information technology — Biometric data interchange formats — Part 6: Iris image data		
[BDIF611]	ISO/IEC 19794-6:2011: Information technology — Biometric data interchange formats — Part 6: Iris image data		
[DD1550-1	150/150/150/150/150/150/150/150/150/150/		

[BDIF707] ISO/IEC 19794-7:2007/Cor 1:2009: Information technology — Biometric data interchange formats – Part 7: Signature/sign time series data

[BDIF806] ISO/IEC 19794-8:2006/Cor 1:2011: Information technology — Biometric data interchange formats - Part 8: Finger pattern skeletal data

[BDIF907] ISO/IEC 19794-9:2007: Information technology — Biometric data interchange formats — Part 9: Vascular image data

ISO/IEC 19794-10:2007: Information technology – Biometric data interchange formats – Part [BDIF1007] 10: Hand geometry silhouette data

[BMP] BMP File Format, http://www.digicamsoft.com/bmp/bmp.html

[CBEFF2010] ISO/IEC 19785-3:2007/Amd 1:2010: Information technology — Common Biometric Exchange

	Formats Framework – Part 3: Patron format specifications with Support for Additional Data Elements
[H264]	YK. Wang, et al, RTP Payload Format for H.264 Vide, http://www.ietf.org/rfc/rfc6184.txt, IETF RFC 6184, May 2011.
[JPEG]	E. Hamilton, JPEG File Interchange Format, http://www.w3.org/Graphics/JPEG/jfif3.pdf, 1 September 1992.
[MPEG]	ISO/IEC 14496: Information technology — Coding of audio-visual objects
[PNG]	D. Duce, et al, <i>Portable Network Graphics (PNG) Specification (Second Edition)</i> , http://www.w3.org/TR/2003/REC-PNG-20031110, 10 November 2003.
[TIFF]	TIFF Revision 6.0, http://partners.adobe.com/public/developer/en/tiff/TIFF6.pdf, 3 June 1992.
[WSQ]	WSQ Gray-Scale Fingerprint Image Compression Specification Version 3.1, https://fbibiospecs.org/docs/WSQ_Gray-scale_Specification_Version_3_1_Final.pdf, 4 October 2010.

286

287

288

289

302

303

304

305

306

307

309

Design Concepts and Architecture 2

- 280 This section describes the major design concepts and overall architecture of WS-BD. The main purpose of a WS-BD service is to expose a target biometric sensor to clients via web services. 281
- This specification provides a framework for deploying and invoking core synchronous operations via 282 lightweight web service protocols for the command and control of biometric sensors. The design of this 283 specification is influenced heavily by the REST architecture; deviations and tradeoffs were made to 284 accommodate the inherent mismatches between the REST design goals and the limitations of devices that are 285 (typically) oriented for a single-user.

2.1 **Interoperability**

- ISO/IEC 2382-1 (1993) defines interoperability as "the capability to communicate, execute programs, or transfer data among various functional units in a manner that requires the user to have little to no knowledge of the unique characteristics of those units."
- Conformance to a standard does not necessarily guarantee interoperability. An example is conformance to an 291 HTML specification. A HTML page may be 100% conformant to the HTML 4.0 specification, but it is not 292 interoperable between web browsers. Each browser has its own interpretation of how the content should be 293 displayed. To overcome this, web developers add a note suggesting which web browsers are compatible for viewing. Interoperable web pages need to have the same visual outcome independent of which browser is 295 used. 296
- A major design goal of WS-BD is to maximize interoperability, by minimizing the required "knowledge of the 297 unique characteristics" of a component that supports WS-BD. The authors recognize that conformance to this 298 specification alone cannot guarantee interoperability; although a minimum degree of functionality is implied. 299 Sensor profiles and accompanying conformance tests will need to be developed to provide better guarantees 300 of interoperability, and will be released in the future. 301

2.2 **Architectural Components**

Before discussing the envisioned use of WS-BD, it is useful to distinguish between the various components that comprise a WS-BD implementation. These are logical components that may or may not correspond to particular physical boundaries. This distinction becomes vital in understanding WS-BD's operational models.

Client 2.2.1

A client is any software component that originates requests for biometric acquisition. Note that a client might be one of many hosted in a parent (logical or physical) component, and that a client might send requests to a variety of destinations.



This icon is used to depict an arbitrary WS-BD client. A personal digital assistant (PDA) is used to serve as a reminder that a client might be hosted on a non-traditional computer.

2.2.2 Sensor

A biometric *sensor* is any component that is capable of acquiring, i.e., digitally sampling, a biometric. Most sensor components are hosted within a dedicated hardware component, but this is not necessarily globally true. For example, a keyboard is a general input device, but might also be used for a keystroke dynamics biometric.



This icon is used to depict a biometric sensor. The icon has a vague similarity to a fingerprint scanner, but *should* be thought of as an arbitrary biometric sensor.

The term "sensor" in used in this document in a singular sense, but *may* in fact be referring to multiple biometric capture devices. Because the term "sensor" may have different interpretations, practitioners are encouraged to detail the physical and logical boundaries that define a "sensor" for their given context.

2.2.3 **Sensor Service**

The *sensor service* is the "middleware" software component that exposes a biometric sensor to a client through web services. The sensor service adapts HTTP request-response operations to biometric sensor command & control.



This icon is used to depict a sensor service. The icon is abstract and has no meaningful form, just as a sensor service is a piece of software that has no physical form.

2.3 Intended Use

Each implementation of WS-BD will be realized via a mapping of logical to physical components. A distinguishing characteristic of an implementation will be the physical location of the sensor service component. WS-BD is designed to support two scenarios:

- Physically separated. The sensor service and biometric sensor are hosted by different physical
 components. A physically separated service is one where there is both a physical and logical
 separation between the biometric sensor and the service that provides access to it.
- 2. **Physically integrated.** The sensor service and biometric sensor are hosted within the same physical component. A *physically integrated service* is one where the biometric sensor and the service that provides access to it reside within the same physical component.

Figure 2 depicts a physically separated service. In this scenario, a biometric sensor is tethered to a personal computer, workstation, or server. The web service, hosted on the computer, listens for communication requests from clients. An example of such an implementation would be a USB fingerprint scanner attached to a personal computer. A lightweight web service, running on that computer could listen to requests from local (or remote) clients—translating WS-BD requests to and from biometric sensor commands.

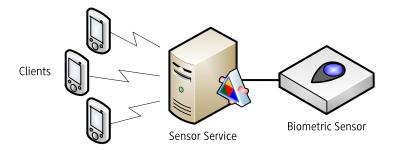


Figure 2. A physically separated WS-Biometric Devices (WS-BD) implementation.

Figure 2 depicts a physically integrated service. In this scenario, a single hardware device has an embedded biometric sensor, as well as a web service. Analogous (but not identical) functionality is seen in many network printers; it is possible to point a web browser to a local network address, and obtain a web page that displays information about the state of the printer, such as toner and paper levels (WS-BD enabled devices do not provide web pages to a browser). Clients make requests directly to the integrated device; and a web service running within an embedded system translates the WS-BD requests to and from biometric sensor commands.

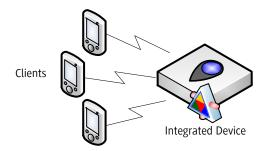


Figure 3. A physically integrated WS-Biometric Devices (WS-BD)implementation.

The "separated" versus "integrated" distinction is a simplification with a potential for ambiguity. For example, one might imagine putting a hardware shell around a USB fingerprint sensor connected to a small form-factor computer. Inside the shell, the sensor service and sensor are on different physical components. Outside the shell, the sensor service and sensor appear integrated. Logical encapsulations, i.e., layers of abstraction, can facilitate analogous "hiding". The definition of what constitutes the "same" physical component depends on the particular implementation and the intended level of abstraction. Regardless, it is a useful distinction in that it illustrates the flexibility afforded by leveraging highly interoperable communications protocols. As suggested in §2.2.2, practitioners may need to clearly define appropriate logical and physical boundaries for their own context of use.

2.4 General Service Behavior

The following section describes the general behavior of WS-BD clients and services.

2.4.1 Security Model

In this version of the specification, it is assumed that if a client is able to establish a HTTP (or HTTPS) communication with the sensor service, then the client is fully authorized to use the service. This implies that all successfully connected clients which have equivalent authority *may* be considered *peers*. Clients might be required to connect through various HTTP protocols, such as HTTPS with client-side certificates, or a more sophisticated protocol such as Open Id (http://openid.net/) and/or OAuth.

- Specific security measures are out of scope of this specification, but *should* be carefully considered when implementing a WS-BD service. Some recommended solutions to general scenarios are outlined in the following sections.
- 368 **2.4.1.1 Development**
- During initial development stages, security may not be a concern—focusing on the design and
- implementation of a high fidelity service may be the primary concern. Security measures shall be integrated
- before deployment in a production environment.
- 372 **2.4.1.2 Isolated Network**
- An isolated network is one where services running in such network are not accessible outside of a particular
- subnet or domain. These restrictions could be enforced by network address translation (NAT), a firewall, or
- simply not connected to an external network.
- At minimum, the use of HTTP over a SSL/TLS connection, or more commonly known as HTTPS, should be
- implemented to secure communication between a service and any connected clients.
- **2.4.1.3 Publicly Accessibility**
- This scenario is where a service or services are accessible from any subnet or domain. In other words, anyone
- from any location could access the service.
- Mutual authentication should be implemented. Mutual authentication, or two-way authentication, is when
- two parties authenticate themselves to the other. In other words, the client is able to verify it's identity
- through a client-side certificate in addition to the server-side certificate. Any communication shall be through
- HTTP over a mutual SSL/TLS connection.

2.4.2 HTTP Request-Response Usage

- Most biometrics devices are inherently single user—i.e., they are designed to sample the biometrics from a
- single user at a given time. Web services, on the other hand, are intended for stateless and multiuser use. A
- biometric device exposed via web services *must* therefore provide a mechanism to reconcile these competing
- viewpoints.

385

- Notwithstanding the native limits of the underlying web server, WS-BD services *must* be capable of handling
- multiple, concurrent requests. Services *must* respond to requests for operations that do not require exclusive
- control of the biometric sensor and *must* do so without waiting until the biometric sensor is in a particular
- 393 state.
- Because there is no well-accepted mechanism for providing asynchronous notification via REST, each
- individual operation *must* block until completion. That is, the web server does not reply to an individual HTTP
- request until the operation that is triggered by that request is finished.
- 397 Individual clients are not expected to poll—rather make a single HTTP request and block for the
- corresponding result. Because of this, it is expected that a client would perform WS-BD operations on an
- independent thread, so not to interfere with the general responsiveness of the client application. WS-BD
- clients therefore must be configured in such a manner such that individual HTTP operations have timeouts
- that are compatible with a particular implementation.

412

413

414

415

417

418

419

420

425

- WS-BD operations may be longer than typical REST services. Consequently, there is a clear need to 402 differentiate between service level errors and HTTP communication errors. WS-BD services must pass-through 403 the status codes underlying a particular request. In other words, services must not use (or otherwise 404 'piggyback') HTTP status codes to indicate failures that occur within the service. If a service successfully 405 receives a well-formed request, then the service *must* return the HTTP status code 200 indicating such. 406 Failures are described within the contents of the XML data returned to the client for any given operation. The 407 exception to this is when the service receives a poorly-formed request (i.e., the XML payload is not valid), then 408
- This is deliberately different from REST services that override HTTP status codes to provide service-specific 410 error messages. Avoiding the overloading of status codes is a pattern that facilitates the debugging and 411 troubleshooting of communication versus client & service failures.

DESIGN NOTE: Overriding HTTP status codes is just once example of the rich set of features afforded by HTTP; content negotiation, entity tags (e-tags), and preconditions are other features that could be leveraged instead of "recreated" (to some degree) within this specification. However, the authors avoided the use of these advanced HTTP features in this version of the specification for several reasons:

• To reduce the overall complexity required for implementation.

the service may return the HTTP status code 400, indicating a bad request.

- To ease the requirements on clients and servers (particularly since the HTTP capabilities on embedded systems may be limited).
- To avoid dependencies on any HTTP feature that is not required (such as entity tags).
- In summary, the goal for this initial version of the specification is to provide common functionality across 421 the broadest set of platforms. As this standard evolves, the authors will continue to evaluate the integration of more advanced HTTP features, as well as welcome feedback on their use from users and/or 423 implementers of the specification. 424

2.4.3 **Client Identity**

- Before discussing how WS-BD balances single-user vs. multi-user needs, it is necessary to understand the WS-426 BD model for how an individual client can easily and consistently identify itself to a service. 427
- HTTP is, by design, a stateless protocol. Therefore, any persistence about the originator of a sequence of 428
- requests must be built in (somewhat) artificially to the layer of abstraction above HTTP itself. This is 429
- accomplished in WS-BD via a session—a collection of operations that originate from the same logical 430
- endpoint. To initiate a session, a client performs a registration operation and obtains a session identifier (or 431
- "session id"). During subsequent operations, a client uses this identifier as a parameter to uniquely identify 432
- itself to a server. When the client is finished, it is expected to close a session with an unregistration operation. 433
- To conserve resources, services may automatically unregister clients that do not explicitly unregister after a
- period of inactivity (see §5.4.2.1). 435
- This use of a session id directly implies that the particular sequences that constitute a session are entirely the 436
- responsibility of the *client*. A client might opt to create a single session for its entire lifetime, or, might open 437
- (and close) a session for a limited sequence of operations. WS-BD supports both scenarios. 438
- It is possible, but discouraged, to implement a client with multiple sessions with the same service 439
- simultaneously. For simplicity, and unless otherwise stated, this specification is written in a manner that 440

assumes that a single client maintains a single session id. (This can be assumed without loss of generality,
since a client with multiple sessions to a service could be decomposed into "sub-clients"—one sub- client per
session id.)

Just as a client might maintain multiple session ids, a single session id might be shared among a collection of clients. By sharing the session id, a biometric sensor *may* then be put in a particular state by one client, and then handed-off to another client. This specification does not provide guidance on how to perform multiclient collaboration. However, session id sharing is certainly permitted, and a deliberate artifact of the convention of using of the session id as the client identifier. Likewise, many-to-many relationships (i.e., multiple session ids being shared among multiple clients) are also possible (but *should* be avoided if possible).

2.4.4 Sensor Identity

In general, implementers *should* map each target biometric sensor to a single endpoint (URI). However, just as it is possible for a client to communicate with multiple services, a host might be responsible for controlling multiple target biometric sensors.

Independent sensors *should* be exposed via different URIs.

EXAMPLE: Figure 4 shows a physically separate implementation where a single host machine controls two biometric sensors—one fingerprint scanner, and one digital camera. The devices act independently and are therefore exposed via two different services—one at the URL http://wsbd/fingerprint and one at http://wsbd/fingerprint and one at http://wsbd/fingerprint and one at http://wsbd/camera.

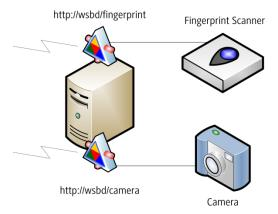


Figure 4. Independent sensors controlled by separate services

A service that controls multiple biometric devices simultaneously (e.g., an array of cameras with synchronized capture) *should* be exposed via the same endpoint.

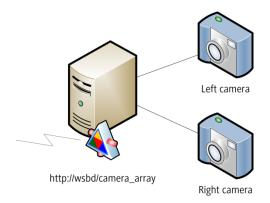


Figure 5. A sensor array controlled by a single service

EXAMPLE: Figure 5 shows a physically separate implementation where a single host machine controls a pair of cameras used for stereo vision. The cameras act together as a single logical sensor, and are both exposed via the same service, http://wsbd/camera array.

2.4.5 Locking

WS-BD uses a *lock* to satisfy two complimentary requirements:

- 1. A service *must* have exclusive, sovereign control over biometric sensor hardware to perform a particular *sensor operation* such as initialization, configuration, or capture.
- 2. A client needs to perform an uninterrupted sequence of sensor operations.

Each WS-BD service exposes a *single* lock (one per service) that controls access to the sensor. Clients obtain the lock in order to perform a sequence of operations that *should not* be interrupted. Obtaining the lock is an indication to the server (and indirectly to peer clients) that (1) a series of sensor operations is about to be initiated and (2) that server *may* assume sovereign control of the biometric sensor.

A client releases the lock upon completion of its desired sequence of tasks. This indicates to the server (and indirectly to peer clients) that the uninterruptable sequence of operations is finished. A client might obtain and release the lock many times within the same session or a client might open and close a session for each pair of lock/unlock operations. This decision is entirely dependent on a particular client.

The statement that a client might "own" or "hold" a lock is a convenient simplification that makes it easier to understand the client-server interaction. In reality, each sensor service maintains a unique global variable that contains a session id. The originator of that session id can be thought of as the client that "holds" the lock to the service. Clients are expected to release the lock after completing their required sensor operations, but there is lock *stealing*—a mechanism for forcefully releasing locks. This feature is necessary to ensure that one client cannot hold a lock indefinitely, denying its peers access to the biometric sensor.

As stated previously (see §2.4.3), it is implied that all successfully connected clients enjoy the same access privileges. Each client is treated the same and are expected to work cooperatively with each other. This is critically important, because it is this implied equivalence of "trust" that affords a lock *stealing* operation.

DESIGN NOTE: In the early development states of this specification, the authors considered having a single, atomic sensor operation that performed initialization, configuration *and* capture. This would avoid the need for locks entirely, since a client could then be ensured (if successful), the desired operation completed it

completed as requested. However, given the high degree of variability of sensor operations across different sensors and modalities, the explicit locking was selected so that clients could have a higher degree of control over a service and a more reliable way to predict timing. Regardless of the enforcement mechanism, it is undesirable if once a "well-behaved" client started an operation, a "rouge" client changed the internal state of the sensor midstream.

2.4.5.1 Pending Operations

Changing the state of the lock *must* have no effect on pending (i.e., currently running) sensor operations. That is, a client *may* unlock, steal, or even re-obtain the service lock even if the target biometric sensor is busy.

When lock ownership is transferred during a sensor operation, overlapping sensor operations are prevented by sensor operations returning sensorBusy.

2.4.6 **Operations Summary**

All WS-BD operations fall into one of eight categories:

- Registration
- 507 2. Locking

499

504

505

506

509

513

521

523

524

526

527

530

531

- Information
- Initialization
- 5. Configuration
 - 6. Capture
- 512 7. Download
 - Cancellation
- Of these, the initialization, configuration, capture, and cancellation operations are all sensor operations (i.e., they require exclusive sensor control) and require locking. Registration, locking, and download are all non-sensor operations. They do not require locking and (as stated earlier) *must* be available to clients regardless of the status of the biometric sensor.
- Download is not a sensor operation as this allows for a collection of clients to dynamically share acquired biometric data. One client might perform the capture and hand off the download responsibility to a peer.
- 520 The following is a brief summary of each type of operation:
 - Registration operations open and close (unregister) a session.
 - Locking operations are used by a client to obtain the lock, release the lock, and steal the lock.
 - *Information* operations query the service for information about the service itself, such as the supported biometric modalities, and service configuration parameters.
 - The *initialization* operation prepares the biometric sensor for operation.
 - *Configuration* operations get or set sensor parameters.
 - The *capture* operation signals to the sensor to acquire a biometric.
- Download operations transfer the captured biometric data from the service to the client.
- Sensor operations can be stopped by the *cancellation* operation.

2.4.7 Idempotency

The W3C Web Services glossary [WSGloss] defines idempotency as:

[the] property of an interaction whose results and side-effects are the same whether it is done one or multiple times.

When regarding an operation's idempotence, it *should* be assumed no *other* operations occur in between successive operations, and that each operation is successful. Notice that idempotent operations *may* have side-effects—but the final state of the service *must* be the same over multiple (uninterrupted) invocations.

The following example illustrates idempotency using an imaginary web service.

EXAMPLE: A REST-based web service allows clients to create, read, update, and delete customer records from a database. A client executes an operation to update a customer's address from "123 Main St" to "100 Broad Way."

Suppose the operation is idempotent. Before the operation, the address is "123 Main St". After one execution of the update, the server returns "success", and the address is "100 Broad Way". If the operation is executed a second time, the server again returns "success," and the address remains "100 Broad Way".

Now suppose that when the operation is executed a second time, instead of returning "success", the server returns "no update made", since the address was already "100 Broad Way." Such an operation is *not* idempotent, because executing the operation a second time yielded a different result than the first execution.

The following is an example in the context of WS-BD.

EXAMPLE: A service has an available lock. A client invokes the lock operation and obtains a "success" result. A subsequent invocation of the operation also returns a "success" result. The operation being idempotent means that the results ("success") and side-effects (a locked service) of the two sequential operations are identical.

To best support robust communications, WS-BD is designed to offer idempotent services whenever possible.

2.4.8 Service Lifecycle Behavior

The lifecycle of a service (i.e., when the service starts responding to requests, stops, or is otherwise unavailable) *must* be modeled after an integrated implementation. This is because it is significantly easier for a physically separated implementation to emulate the behavior of a fully integrated implementation than it is the other way around. This requirement has a direct effect on the expected behavior of how a physically separated service would handle a change in the target biometric sensor.

Specifically, on a desktop computer, hot-swapping the target biometric sensor is possible through an operating system's plug-and-play architecture. By design, this specification does not assume that it is possible to replace a biometric sensor within an integrated device. Therefore, having a physically separated implementation emulate an integrated implementation provides a simple means of providing a common level of functionality.

By virtue of the stateless nature of the HTTP protocol, a client has no simple means of detecting if a web service has been restarted. For most web communications, a client *should not* require this—it is a core

579

580

581

582

583

capability that comprises the robustness of the web. Between successive web requests, a web server might be restarted on its host any number of times. In the case of WS-BD, replacing an integrated device with another (configured to respond on the same endpoint) is an *effective* restart of the service. Therefore, by the emulation requirement, replacing the device within a physically separated implementation *must* behave similarly.

A client *may* not be directly affected by a service restart, if the service is written in a robust manner. For example, upon detecting a new target biometric sensor, a robust server could *quiesce* (refusing all new requests until any pending requests are completed) and automatically restart.

Upon restarting, services *may* return to a fully reset state—i.e., all sessions *should* be dropped, and the lock *should not* have an owner. However, a high-availability service *may* have a mechanism to preserve state across restarts, but is significantly more complex to implement (particularly when using integrated implementations!). A client that communicated with a service that was restarted would lose both its session and the service lock (if held). With the exception of the *get service info* operation, through various fault statuses a client would receive indirect notification of a service restart. If needed, a client could use the service's common info timestamp (§A.1.1) to detect potential changes in the *get service info* operation.

588

589

590

591

592

593

594

600

601

3 Data Dictionary

- This section contains descriptions of the data elements that are contained within the WS-BD data model. Each data type is described via an accompanying XML Schema type definition [XSDPart1, XSDPart2].
- Refer to Appendix A for a complete XML schema containing all types defined in this specification.

3.1 Namespaces

The following namespaces, and corresponding namespace prefixes are used throughout this document.

Prefix	Namespace	Remarks
xs	http://www.w3.org/2001/XMLSchema	The xs namespace refers to the XML Schema specification. Definitions for the xs data types (i.e., those not explicitly defined here) can be found in [XSDPart2].
xsi	http://www.w3.org/2001/XMLSchema-instance	The xsi namespace allows the schema to refer to other XML schemas in a qualified way.
wsbd	urn:oid:2.16.840.1.101.3.9.3.0	The wsbd namespace is a uniform resource name [RFC1737, RFC2141] consististing of an object identifier [RFC3001] reserved for this specification's schema. This namespace can be written in ASN.1 notation as {joint-iso-ccitt(2) country(16) us(840) organization(1) gov(101) csor(3) biometrics(9) wsbd(3) version0(0)}.

All of the datatypes defined in this section (§3) belong to the wsbd namespace defined in above the table. If a datatype is described in the document without a namespace prefix, the wsbd prefix is assumed.

3.2 UUID

A UUID is a unique identifier as defined in [RFC4122]. A service *must* use UUIDs that conform to the following XML Schema type definition.

EXAMPLE: Each line in the following code fragment contains a well-formed UUID. Enclosing tags (which *may* vary) are omitted.

```
602 E47991C3-CA4F-406A-8167-53121C0237BA
603 10fa0553-9b59-4D9e-bbcd-8D209e8d6818
604 161FdBf5-047F-456a-8373-D5A410aE4595
```

3.3 Dictionary

605

606

619

620

633

634

635

636

637

638

639

A Dictionary is a generic container used to hold an arbitrary collection of name-value pairs.

```
607
            <xs:complexType name="Dictionary">
608
              <xs:sequence>
609
                <xs:element name="item" minOccurs="0" maxOccurs="unbounded">
                  <xs:complexType>
611
                    <xs:seauence>
612
                      <xs:element name="key" type="xs:string" nillable="true"/>
                      <xs:element name="value" type="xs:anyType" nillable="true"/>
613
614
                    </xs:sequence>
615
                  </xs:complexType>
                </xs:element>
616
617
              </xs:sequence>
            </xs:complexType>
618
```

EXAMPLE: A query to get the metadata of a capture returns a dictionary of supported settings and the values at the time of capture. Enclosing tags (which *may* vary) are omitted.

```
621
            <item>
              <key>imageWidth</key>
622
623
              <value>640</value>
624
            </item>
625
            <item>
             <key>imageHeight</key>
626
627
              <value>640</value>
628
            </item>
              <key>captureDate</key>
630
631
              <value>2011-01-01T01:23:45Z</value>
632
            </item>
```

Dictionary instances are nestable—i.e., the value element of one Dictionary can contain another Dictionary. The use of xs:anyType allows for an XML element of any structure or definition to be used. Using types not defined in this document or types defined in W3's XML Schema recommendations [XSDPart1, XSDPart2] might require a client to have unique knowledge about the service. Because the requirement of unique knowledge negatively impacts interoperability, using such elements is discouraged.

3.4 Parameter

A Parameter is a container used to describe the parameters or settings of a service or sensor.

```
<xs:complexType name="Parameter">
640
641
                <xs:element name="name" type="xs:string" nillable="true"/>
642
                <xs:element name="type" type="xs:QName" nillable="true"/>
                <xs:element name="readOnly" type="xs:boolean" minOccurs="0"/>
644
                <xs:element name="supportsMultiple" type="xs:boolean" minOccurs="0"/>
646
                <xs:element name="defaultValue" type="xs:anyType" nillable="true"/>
                <xs:element name="allowedValues" nillable="true" minOccurs="0">
647
648
                  <xs:complexType>
649
                    <xs:seauence>
650
                      <xs:element name="allowedValue" type="xs:anyType" nillable="true" minOccurs="0"</pre>
651
           maxOccurs="unbounded"/>
652
                    </xs:sequence>
653
                  </xs:complexTvpe>
654
                </xs:element>
655
             </xs:sequence>
            </xs:complexType>
```

See §4 for more information on metadata and the use of Parameter.

3.4.1.1 Element Summary

657

658

659

660

661

662

663

664

665

666

667

669

670

672

673

675

The following is a brief informative description of each Parameter element.

Element	Description
name	The name of the parameter.
type	The fully qualified type of the parameter.
readOnly	Whether or not this parameter is read-only.
supportsMultiple	Whether or not this parameter can support multiple values for this parameter (§3.4.1.2).
defaultValue	The default value of this parameter.
allowedValues	A list of allowed values for this parameter (§3.4.1.3).

3.4.1.2 Supports Multiple

In some cases, a parameter might require multiple values. This flag specifies whether the parameter is capable of multiple values.

When supportsMultiple is true, communicating values must be done through a defined array type. If a type-specialized array is defined in this specification, such as a StringArray (§3.7) for xs:string, such type should be used. The generic Array (§3.6) type must be used in all other cases.

The parameter's type element must be the qualified name of a single value. For example, if the parameter expects multiple strings during configuration, then the type *must* be xs:string and not StringArray.

EXAMPLE: An iris scanner *may* have the ability to capture a left iris, right iris, and/or frontal face image simultaneously. This example configures the scanner to capture left and right iris images together. The first code block is what the service exposes to the clients. The second code block is how a client would configure this parameter. The client configures the submodality by supplying a StringArray with two elements: left and right—this tells the service to capture both the left and right iris. It is important to note that in this example, submodality exposes values for two modalities: iris and face. The resulting captured data *must* specify the respective modality for each captured item in its metadata. In both examples, enclosing tags (which *may* vary) are omitted.

```
676
            <name>submodality</name>
677
            <type>xs:string</type>
678
            <readOnly>false</readOnly>
679
            <supportsMultiple>true</supportsMultiple>
            <defaultValue xsi:type="wsbd:StringArray">
681
              <element>leftIris</element>
              <element>rightIris</element>
683
            </defaultValue>
684
            <allowedValues>
685
              <allowedValue>leftIris</allowedValue>
              <allowedValue>rightIris</allowedValue>
686
687
              <allowedValue>frontalFace</allowedValue>
            </allowedValues>
```

3.4.1.3 Allowed Values

697

698 699

701

702

713

714

715

716

717

718

730

731

732

733

734

For parameters that are not read-only and have restrictions on what values it *may* have, this allows the service to dynamically expose it to its clients.

EXAMPLE: The following code block demonstrates a parameter, "CameraFlash", with only three valid values. Enclosing tags (which *may* vary) are omitted.

```
703
            <name>cameraFlash</name>
            <type>xs:string</type>
704
705
            <readOnly>false</readOnly>
706
            <supportsMultiple>false</supportsMultiple>
707
            <defaultValue>auto</defaultValue>
708
            <allowedValues>
              <allowedValue xsi:type="xs:string">on</allowedValue>
709
710
              <allowedValue xsi:type="xs:string">off</allowedValue>
711
              <allowedValue xsi:type="xs:string">auto</allowedValue>
712
            </allowedValues>
```

Parameters requiring a range of values *should* be described by using Range (§3.5). Because the allowed type is not the same as its parameter type, a service *must* have logic to check for a Range and any appropriate validation.

EXAMPLE: The following code block demonstrates a parameter, "CameraZoom", where the allowed value is of type Range and consists of integers. Enclosing tags (which *may* vary) are omitted.

```
719
            <name>cameraZoom</name>
720
            <type>xs:integer</type>
721
            <readOnly>false</readOnly>
722
            <supportsMultiple>false</supportsMultiple>
723
            <defaultValue>0</defaultValue>
724
            <allowedValues>
725
             <allowedValue xsi:type="wsbd:Range">
                <minimum>0</minimum>
727
                <maximum>100</maximum>
              </allowedValue>
728
            </allowedValues>
```

Configurable parameters with no restrictions on its value *must not* include this element.

3.5 Range

A Range is a container used to describe a range of data, and whether the upper and lower bounds are exclusive. The upper and lower bounds *must* be inclusive by default.

```
735
<xs:complexType name="Range">
```

EXAMPLE: An example range of numbers from 0 to 100. The minimum is exclusive while the maximum is inclusive. Enclosing tags (which *may* vary) are omitted.

```
745
746
747
748

<minimum>0</minimum>
<minimumIsExclusive>true</minimumIsExclusive>
748

<minimumIsExclusive>false

/maximumIsExclusive>
```

3.5.1.1 Element Summary

743

744

749

750

751

752

759 760

761

762 763

764 765

766

767

The following is a brief informative description of each Range element.

Element	Description
minimum	The lower bound of the range.
maximum	The upper bound of the range.
minimumIsExclusive	Boolean indicating whether the lower bound is exclusive or not. This is true by default.
maximumIsExclusive	Boolean indicating whether the upper bound is exclusive or not. This is true by default.

3.6 Array

An Array is a generic container used to hold a collection of elements.

EXAMPLE: Each line in the following code fragment is an example of a valid Array. Enclosing tags (which *may* vary) are omitted.

```
<element>flatLeftThumb</element><element>flatRightThumb</element>
...
<element xsi:type="xs:boolean">false</element><element xsi:type="xs:int">1024</element>
...
<element xsi:type="xs:string">sessionId</element>
```

3.7 StringArray

A StringArray is a generic container used to hold a collection of strings.

```
773 </mathrews/re/xs:complexType>
```

EXAMPLE: Each line in the following code fragment is an example of a valid StringArray. Enclosing tags (which *may* vary) are omitted.

3.8 UuidArray

775

781

782

789

790

794

795 796

804

805

806

807

A UuidArray is a generic container used to hold a collection of UUIDs.

EXAMPLE: The following code fragment is an example of a *single* UuidArray with three elements. Enclosing tags (which *may* vary) are omitted.

```
791 
<element>E47991C3-CA4F-406A-8167-53121C0237BA</element>
792 <element>10fa0553-9b59-4D9e-bbcd-8D209e8d6818

793 

<element>161FdBf5-047F-456a-8373-D5A410aE4595

794
```

3.9 Resolution

Resolution is a generic container to describe values for a width and height and optionally a description of the

3.9.1.1 Element Summary

The following is a brief informative description of each Size element.

Element	Description
width	The decimal value of the width
height	The decimal value of the height
unit	A string describing the units of the width and height values

3.10 Status

The Status represents a common enumeration for communicating state information about a service.

```
<xs:simpleType name="Status">
```

```
<xs:restriction base="xs:string">
810
               <xs:enumeration value="success"/>
               <xs:enumeration value="failure"/>
811
               <xs:enumeration value="invalidId"/>
812
813
               <xs:enumeration value="canceled"/>
814
               <xs:enumeration value="canceledWithSensorFailure"/>
               <xs:enumeration value="sensorFailure"/>
815
816
              <xs:enumeration value="lockNotHeld"/>
              <xs:enumeration value="lockHeldByAnother"/>
817
818
               <xs:enumeration value="initializationNeeded"/>
               <xs:enumeration value="configurationNeeded"/>
819
               <xs:enumeration value="sensorBusy"/>
820
               <xs:enumeration value="sensorTimeout"/>
821
822
               <xs:enumeration value="unsupported"/>
823
               <xs:enumeration value="badValue"/>
824
               <xs:enumeration value="noSuchParamter"/>
825
               <xs:enumeration value="preparingDownload"/>
826
             </xs:restriction>
           </xs:simpleType>
```

3.10.1.1 Definitions

828

829

The following table defines all of the potential values for the Status enumeration.

Value	Description
Success	The operation completed successfully.
failure	The operation failed. The failure was due to a web service (as opposed to a <i>sensor</i> error).
invalidId	The provided id is not valid. This can occur if the client provides a (session or capture) id that is either:
	(a) unknown to the server (i.e., does not correspond to a known registration or capture result), or
	(b) the session has been closed by the service (§5.4.2.1)
	(See §5.1.2 for information on parameter failures.)
canceled	The operation was canceled.
	NOTE : A sensor service <i>may</i> cancel its own operation. For example, if an operation is taking too long. This can happen if a service maintains its own internal timeout that is shorter than a sensor timeout.
canceledWithSensorFailure	The operation was canceled, but during (and perhaps because of) cancellation, a sensor failure occurred.
	This particular status accommodates for hardware that <i>may</i> not natively support cancellation.
sensorFailure	The operation could not be performed because of a biometric sensor (as opposed to web service) failure.
	NOTE : Clients that receive a status of <i>sensorFailure should</i> assume that the sensor will need to be reinitialized in order to restore normal operation.
lockNotHeld	The operation could not be performed because the client does not hold the lock.
	NOTE : This status implies that at the time the lock was queried, no other client currently held the lock. However, this is not a guarantee that any subsequent attempts to obtain the lock will succeed.
lockHeldByAnother	The operation could not be performed because another client currently holds

	the lock.
initializationNeeded	The operation could not be performed because the sensor requires initialization.
configurationNeeded	The operation could not be performed because the sensor requires configuration.
sensorBusy	The operation could not be performed because the sensor is currently performing another task.
	NOTE : Services <i>may</i> self-initiate an activity that triggers a <i>sensorBusy</i> result. That is, it <i>may</i> not be possible for a client to trace back a <i>sensorBusy</i> status to any particular operation. An automated self-check, heartbeat, or other activitity such as a data transfer <i>may</i> place the target biometric sensor into a "busy" mode. (See §5.13.2.2 for information about post-acquisition processing.)
sensorTimeout	The operation was not performed because the biometric sensor experienced a timeout. NOTE : The most common cause of a sensor timeout would be a lack of
	interaction with a sensor within an expected timeframe.
unsupported	The service does not support the requested operation. (See §5.1.2 for information on parameter failures.)
badValue	The operation could not be performed because a value provided for a particular parameter was either (a) an incompatible type or (b) outside of an acceptable range. (See §5.1.2 for information on parameter failures.)
noSuchParameter	The operation could not be performed because the service did not recognize the name of a provided parameter. (See §5.1.2 for information on parameter failures.)
preparingDownload	The operation could not be performed because the service is currently preparing captured data for download. (See §5.13.2.2)

Many of the permitted status values have been designed specifically to support physically separate implementations—a scenario where it is easier to distinguish between failures in the web service and failures in the biometric sensor. This is not to say that within an integrated implementation such a distinction is not possible, only that some of the status values are more relevant for physically separate versions.

For example, a robust service would allow all sensor operations to be canceled with no threat of a failure. Unfortunately, not all commercial, off-the-shelf (COTS) sensors natively support cancellation. Therefore, the *canceledWithSensorFailure* status is offered to accommodate this. Implementers can still offer cancellation, but have a mechanism to communicate back to the client, that sensor initialization might be required.

3.11 Result

 Unless a service returns with a HTTP error, all WS-BD operations *must* reply with a HTTP message that contains an element of a Result type that conforms to the following XML Schema snippet.

3.11.1 Terminology Shorthand

Since a Result is the intended outcome of all requests, this document *may* state that an operation "returns" a particular status value. This is shorthand for a Result output payload with a status element containing that value.

EXAMPLE: The following result payload "returns success". A result might contain other child elements depending on the specific operation and result status—see §5 for operations and their respective details.

Likewise, the same shorthand is implied by a client "receiving" a status, or an operation "yielding" a status.

3.11.2 Required Elements

Notice that from a XML Schema validation perspective [XSDPart1], a schema-valid Result *must* contain a status element, and *may* or *may* not contain any of the remaining elements.

The specific permitted elements of a Result are determined via a combination of (a) the operation, and (b) the result's status. That is, different operations will have different requirements on which elements are permitted or forbidden, depending on that operation's status.

EXAMPLE: As will be detailed later (§5.3.4.1 and §5.5.4.1), a <u>register</u> operation returning a status of success *must* also populate the sessionId element. However, a <u>try lock</u> operation that returns a status of success cannot populate any element other than status.

DESIGN NOTE: An XML inheritance hierarchy could have been used to help enforce which elements are permitted under which circumstances. However, a de-normalized representation (in which all of the possible elements are valid with respect to a *schema*) was used to simplify client and server implementation. Futher, this reduces the burden of managing an object hierarchy for the sake of enforcing simple constraints.

3.11.3 Element Summary

The following is a brief informative description of each Result element.

Element	Description
status	The disposition of the operation. All Results <i>must</i> contain a status element. (Used in all operations.)
badFields	The list of fields that contain invalid or ill-formed values. (Used in almost all operations.)
captureIds	Identifiers that <i>may</i> be used to obtain data acquired from a capture operation (§5.12, §5.13).
metadata	This field may hold

	 a) metadata for the service (§5.8), or b) a service and sensor's configuration (§5.10, §5.11), or c) metadata relating to a particular capture (§5.13, §5.14, §5.15) (See §4 for more information regarding metadata)
message	A string providing <i>informative</i> detail regarding the output of an operation. (Used in almost all operations.)
sensorData	The biometric data corresponding to a particular capture identifier (§5.13, §5.15).
sessionId	A unique session identifier (§5.3).

3.12 Validation

The provided XML schemas *may* be used for initial XML validation. It *should* be noted that these are not strict schema definitions and were designed for easy consumption of web service/code generation tools. Additional logic *should* be used to evaluate the contents and validity of the data where the schema falls short. For example, additional logic will be necessary to verify the contents of a Result are accurate as there is not a different schema definition for every combination of optional and mandatory fields.

A service *must* have separate logic validating parameters and their values during configuration. The type of any allowed values might not correspond with the type of the parameter. For example, if the type of the parameter is an integer and an allowed value is a Range, the service *must* handle this within the service as it cannot be appropriately validated using XML schema.

4 Metadata

892

896

897

905

906

913

914

915

916

927

928

929

Metadata can be broken down into three smaller categories: service information, sensor information or configuration, and capture information. Metadata can be returned in two forms: as a key/value pair within a Dictionary or a Dictionary of Parameter types.

4.1 Service Information

- Service information includes read-only parameters unrelated to the sensor as well as parameters that can be set. Updating the values of a parameter *should* be done in the set configuration operation.
- Service information *must* include the required parameters listed in Appendix A; including the optional parameters is highly recommended. Each parameter *must* be exposed as a Parameter (§3.4).
- Parameters listed in §A.1, §A.2, and §A.3 *must* be exposed as read-only parameters.
- Read-only parameters *must* specify its current value by populating the default value field with the value.

 Additionally, read-only parameters *must not* provide any allowed values. Allowed values are reserved to specify acceptable information which *may* be passed *to* the service for configuration.
 - **EXAMPLE:** An example snippet from a *get service info* call demonstrating a read-only parameter. Enclosing tags (which *may* vary) are omitted.

Configurable parameters, or those which are not read only, *must* provide information for the default value as well as allowed values. To specify that an allowed value is within range of numbers, refer to Range (§3.5).

EXAMPLE: An example snippet from a <u>get service info</u> call. The target service supports a configurable parameter called "ImageWidth". Enclosing tags (which <u>may</u> vary) are omitted.

```
917
            <name>imageWidth</name>
            <type>xs:positiveInteger</type>
918
919
            <readOnly>false</readOnly>
920
            <supportsMultiple>false</supportsMultiple>
921
            <defaultValue>800</defaultValue>
922
            <allowedValues>
              <allowedValue>640</allowedValue>
923
924
              <allowedValue>800</allowedValue>
              <allowedValue>1024</allowedValue>
925
926
            </allowedValues>
```

In many cases, an exposed parameter will support multiple values (see §3.4.1.2). When a parameter allows this capability, it must use a type-specific array, if defined in this specification, or the generic Array (§3.6)

930

931

932

933

934

935

936

937

954

955

956

957

960

961

type. The type element within a parameter must be the qualified name of a single value's type (see §3.4.1.2 for an example).

4.2 Configuration

- A configuration consists of parameters specific to the sensor or post-processing related to the final capture result. This *must* only consist of key/value pairs. It *must not* include other information about the parameters, such as allowed values or read-only status.
- Restrictions for each configuration parameter can be discovered through the *get service info* operation.
 - **EXAMPLE:** The following is an example payload to <u>set configuration</u> consisting of three parameters.

```
938
            <configuration xmlns="urn:oid:2.16.840.1.101.3.9.3.0"</pre>
                        xmlns:xs="http://www.w3.org/2001/XMLSchema"
939
                       xmlns:xsi="http://www.w3.org/2001/XMLSchema-instance">
940
941
              <item>
942
                <key>imageHeight</key>
943
                <value xsi:type="xs:int">480</value>
944
              </item>
945
              <item>
946
                <key>imageWidth</key>
                <value xsi:type="xs:int">640</value>
947
948
              </item>
949
              <item>
950
                <key>frameRate</key>
                <value xsi:type="xs:int">20</value>
951
952
              </item>
953
            </configuration>
```

4.3 Captured Data

- Metadata related to a particular capture operation *must* include the configuration of the sensor at the time of capture. Static parameters related to the service *should not* be included in the metadata for a capture result.
- A service *may* perform post-processing steps on any captured information. This information *should* be added to the particular capture result's metadata.
 - **EXAMPLE:** Example metadata for a particular capture. Note that this includes parameters related to the sensor. Enclosing tags (which *may* vary) are omitted.

```
962
            <item>
963
              <key>serialNumber</key>
              <value xsi:type="xs:string">98A8N830LP332-V244</value>
964
965
            </item>
967
              <key>imageHeight</key>
968
              <value xsi:type="xs:string">600</value>
969
            </item>
970
            <item>
971
              <key>imageWidth</key>
              <value xsi:type="xs:string">800</value>
972
973
            </item>
974
            <item>
975
              <key>captureTime</key>
              <value xsi:type="xs:dateTime">2011-12-02T09:39:10.935-05:00</value>
976
            </item>
```

990

991

992

993

1026

1027

1029

1030

```
978
            <item>
979
              <key>contentType</key>
              <value xsi:type="xs:string">image/jpeg</value>
980
981
            </item>
982
            <item>
983
              <key>modality</key>
984
              <value xsi:type="xs:string">Finger</value>
985
            </item>
986
            <item>
987
              <key>submodality</key>
988
              <value xsi:type="xs:string">LeftIndex</value>
989
            </item>
```

EXAMPLE: A service computes the quality score of a captured fingerprint (see previous example). This score is added to the result's metadata to allow other clients to take advantage of previously completed processes. Enclosing tags (which *may* vary) are omitted.

```
994
             <item>
995
               <key>quality</key>
996
               <value>78</value>
997
             </item>
998
             <item>
               <key>serialNumber</key>
999
1000
               <value>98A8N830LP332-V244</value>
             </item>
1001
1002
            <item>
              <key>captureDate</key>
               <value>2011-01-01T15:30:00Z</value>
1004
             </item>
1006
            <item>
               <key>modality</key>
1008
               <value>Finger</value>
1009
             </item>
1010
            <item>
1011
               <key>submodality</key>
1012
              <value>leftIndex</value>
1013
             </item>
1014
             <item>
1015
              <key>imageHeight</key>
1016
               <value>600</value>
1017
             </item>
1018
             <item>
              <key>imageWidth</key>
1019
1020
               <value>800</value>
1021
             </item>
1022
               <key>contentType</key>
1024
               <value>image/bmp</value>
1025
             </item>
```

4.3.1 Minimal Metadata

At a minimum, a sensor or service *must* maintain the following metadata fields for each captured result.

4.3.1.1 Capture Date

```
Formal Name captureDate
Data Type xs:dateTime [XSDPart2]
```

This value represents the date and time at which the capture occurred.

4.3.1.2 Modality

1031

1034

1035

1036

1037

1038

1039

Formal Name modality

Data Type xs:string [XSDPart2]

The value of this field *must* be present in the list of available modalities exposed by the *get service info* operation (§5.8) as defined in §A.4.1. This value represents the modality of the captured result.

4.3.1.3 Submodality

Formal Name submodality

Data Type xs:anyType [XSDPart2]

The value of this field *must* be present in the list of available submodalities exposed by the <u>get service info</u> operation (§5.8) as defined in §A.4.2. This value represents the submodality of the captured result. If this parameter supports multiple, then the data type <u>must</u> be a StringArray (§3.7) of values. If submodality does not support multiple, the data type <u>must</u> be xs:string [XSDPart2].

4.3.1.4 Content Type

Formal Name contentType

Data Type xs:string [RFC2045, RFC2046]

The value of this field represents the content type of the captured data. See Appendix B for which content types are supported.

5 Operations

1042

1043

1044

1045

1046

1047

1048

1049

1052

1054

1055

1056

1058

1059

1060

1062

1064

1068

1069

1070

1071

1072

1073

1075

1076

1077

1078

This section provides detailed information regarding each WS-BD operation.

5.1 General Usage Notes

The following usage notes apply to all operations, unless the detailed documentation for a particular operation conflicts with these general notes, in which case the detailed documentation takes precedence.

- Failure messages are informative. If an operation fails, then the message element may contain an
 informative message regarding the nature of that failure. The message is for informational purposes
 only—the functionality of a client must not depend on the contents of the message.
- Results must only contain required and optional elements. Services must only return elements
 that are either required or optional. All other elements must not be contained in the result, even if
 they are empty elements. Likewise, to maintain robustness in the face of a non-conformant service,
 clients should ignore any element that is not in the list of permitted Result elements for a particular
 operation call.
- 3. **Sensor operations** *must not* **occur within a non-sensor operation.** Services *may only* perform any sensor control within the operations:
 - a. *initialize*,
 - b. get configuration,
 - c. set configuration,
 - d. *capture*, and
 - e. *cancel*.
- 4. **Sensor operations** *must* **require locking.** Even if a service implements a sensor operation without controlling the target biometric sensor, the service *must* require that a locked service for the operation to be performed.
- Content Type. Clients must make HTTP requests using a content type of application/xml [RFC2616, §14].
- 6. **Namespace**. Data types without an explicit namespace or namespace prefix implies it is a member of the wsbd namespace as defined in §3.1.

5.1.1 Precedence of Status Enumerations

To maximize the amount of information given to a client when an error is obtained, and to prevent different implementations from exhibiting different behaviors, all WS-BD services *must* return status values according to a fixed priority. In other words, when multiple status messages might apply, a higher-priority status *must* always be returned in favor of a lower-priority status.

The status priority, listed from highest priority ("invalidId") to lowest priority ("success") is as follows:

- invalidId
 - noSuchParameter
- badValue
- unsupported
- canceledWithSensorFailure
- 1080 6. canceled
- 1081 7. lockHeldByAnother

8. lockNotHeld 1082 9. sensorBusy 1083 10. sensorFailure 1084 11. sensorTimeout 1085 12. initializationNeeded 1086 1087 13. configurationNeeded 14. preparingDownload 15. failure 1089 16. success

1092

1093

1094

1095

1096

1097

1099

1100

1101

1102

1103

Notice that success is the *lowest* priority—an operation *should* only be deemed successful if no *other* kinds of (non-successful) statuses apply.

The following examples illustrates how this ordering affects the status returned in a situation in which multiple

EXAMPLE: Figure 6 illustrates that client cannot receive a "sensorBusy" status if it does not hold the lock, even if a sensor operation is in progress (recall from §2.4.5 that sensor operations require holding the lock). Suppose there are two clients; Client A and Client B. Client A holds the lock and starts initialization on (Step 1–3). Immediately after Client A initiates capture, Client B (Step 4) tries to obtain the lock while Client A is still capturing. In this situation, the valid statuses that could be returned to Client B are "sensorBusy" (since the sensor is busy performing a capture) and "lockHeldByAnother" (since Client A holds the lock). In this case, the service returns "lockHeldByAnother" (Step 5) since "lockHeldByAnother" is higher priority than "sensorBusy."

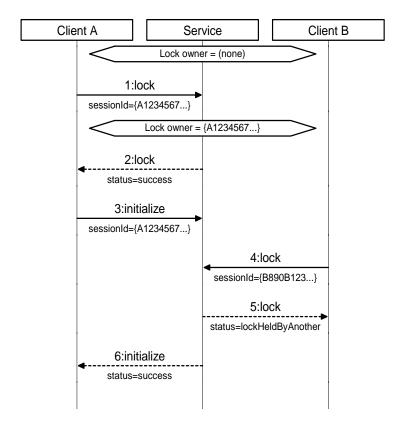


Figure 6. Example illustrating how a client cannot recieve a "sensorBusy" status if it does not hold the lock.

5.1.2 Parameter Failures

Services *must* distinguish among invalidId, noSuchParameter, badValue, and unsupported according to the following rules. These rules are presented here in the order of precedence that matches the previous subsection.

1. **Is a recognizable UUID provided?** If the operation requires a UUID as an input URL parameter, and provided value is not an UUID (i.e., the UUID is *not* parseable), then the service *must* return badValue. Additionally, the Result's badFields list *must* contain the name of the offending parameter (sessionId or captureId).

...otherwise...

2. **Is the UUID understood?** If an operation requires an UUID as an input URL parameter, and the provided value *is* a UUID, but cannot accept the provided value, then the service *must* return invalidId. Additionally, the Result's badFields list *must* contain the name of the offending parameter (sessionId or captureId).

...otherwise...

3. **Are the parameter names understood?** If an operation does not recognize a provided input parameter *name*, then the service *must* return noSuchParameter. This behavior *may* differ from service to service, as different services *may* recognize (or not recognize) different parameters. The unrecognized parameter(s) *must* be listed in the Result's badFields list.

...otherwise...

4. **Are the parameter values acceptable?** If an operation recognizes all of the provided parameter names, but cannot accept a provided *value* because it is (a) and inappropriate type, or (b) outside the range advertised by the service (§4.1), the then service *must* return *badValue*. The parameter names associated with the unacceptable values *must* be listed in the Result's badFields list. Clients are expected to recover the bad values themselves by reconciling the Result corresponding to the offending request.

...otherwise...

5. **Is the request supported?** If an operation accepts the parameter names and values, but the particular request is not supported by the service or the target biometric sensor, then the service *must* return *unsupported*. The parameter names that triggered this determination *must* be listed in the Result's badFields list. By returning multiple fields, a service is able to imply that a particular *combination* of provided values is unsupported.

NOTE: It *may* be helpful to think of *invalidId* as a special case of *badValue* reserved for URL parameters of type UUID.

5.1.3 Visual Summaries

- The following two tables provide *informative* visual summaries of WS-BD operations. These visual summaries are an overview; they are not authoritative. (§5.3–5.16 are authoritative.)
 - 5.1.3.1 Input & Output
- The following table represents a visual summary of the inputs and outputs corresponding to each operation.

Operation *inputs* are indicated in the "URL Fragment" and "Input Payload" columns. Operation inputs take the form of either (a) a URL parameter, with the parameter name shown in "curly brackets" ("{" and "}") within the URL fragment (first column), and/or, (b) a input payload (defined in §1.2).

Operation *outputs* are provided via Result, which is contained in the body of an operation's HTTP response.

					Permitted Result Elements (within output payload)						ithin	ion (§)
Operation	URL Fragment (Includes inputs)	Method	Input payload	Idempotent	Sensor Operation	status	badFields	sessionId	metadata	capturelds	sensorData	Detailed Documentation (\$)
register	/register	POST	none			•		•				5.3
unregister	/register/{sessionId}	DELETE	none	•		•	•					5.4
try lock	/lock/{sessionId}	POST	none	•		•	•					5.5
steal lock	/lock/{sessionId}	PUT	none	•		•	•					5.6
unlock	/lock/{sessionId}	DELETE	none	•		•	•					5.7
get service info	/info	GET	none	•		•			•			5.8
initialize	/initialize/{sessionId}	POST	none	•	-	•	•					5.9
get configuration	to a famous (famous and all	GET	none	•		•	•		•			5.10
set configuration	/configure/{sessionId}	POST	config	•		•	•					5.11
capture	/capture/{sessionId}	POST	none		•	•	•			•		5.12
download	/download/{captureid}	GET	none	•		•	•		•		•	5.13
get download info	/download/{captureid}/info	GET	none	•					•			5.14
thrifty download	/download/{captureid}/{maxSize}	GET	none	•		•	•		•		•	5.15
cancel operation	/cancel/{sessionId}	POST	none	•	-	•	•					5.16

Presence of a symbol in a table cell indicates that operation is idempotent (*), a sensor operation (*), and which elements may be present in the operation's Result (*). Likewise, the lack of a symbol in a table cell indicates the operation is not idempotent, not a sensor operation, and which elements of the operation's Result are forbidden.

EXAMPLE: The <u>capture</u> operation (fifth row from the bottom) is not idempotent, but is a sensor operation. The output <u>may</u> contain the elements status, badFields, and/or captureIds in its Result. The detailed information regarding the Result for <u>capture</u>, (i.e., which elements are specifically permitted under what circumstances) is found in §5.12.

The message element is not shown in this table for two reasons. First, when it appears, it is *always* optional. Second, to emphasize that the message content *must* only be used for informative purposes; it *must not* be used as a vehicle for providing unique information that would inhibit a service's interoperability.

5.1.3.2 Permitted Status Values

The following table provides a visual summary of the status values permitted.

Operation Description	snccess	failure	invalidId	canceled	canceledWithSensorFailure	sensorFailure	lockNotHeld	lockHeldByAnother	initializationNeeded	configurationNeeded	sensorBusy	sensorTimeout	unsupported	badValue	noSuchParameter	preparingDownload
register	•	•														
unregister	•	•	•								•			•		
try lock	•	•	•					•						•		
steal lock	•	•	•											•		
unlock	•	•	•					•						•		
get service info	•	•														
initialize	•	•	•	•	•	•	•	•			•	•		•		
get configuration	•	•	•	•	•	•	•	•	•	•	•	•		•		
set configuration	•	•	•	•	•	•	•	•	•		•	•	•	•	•	
capture	•	•	•	•	•	•	•	•	•	•	•	•		•		
download	•	•	•											•		•
get download info	•	•	•											•		•
thrifty download	•	•	•										•	•		•
cancel	•	•	•				•	•						•		

The presence (absence) symbol in a cell indicates that the respective status *may* (*may not*) be returned by the corresponding operation.

EXAMPLE: The <u>register</u> operation <u>may</u> only return a Result with a Status that contains either success Or failure. The <u>unregister</u> operation <u>may</u> only return success, failure, invalidId, sensorBusy, Or badValue.

The visual summary does not imply that services may return these values arbitrarily—the services must adhere to the behaviors as specified in their respective sections.

5.2 Documentation Conventions

Each WS-BD operation is documented according to the following conventions.

5.2.1 **General Information**

1171

1172

1173

1174

1175

1176

1177

1178

1180

1181

Each operation begins with the following tabular summary:

Description	A short description of the operation
URL Template	The suffix used to access the operation. These take the form
	/resourceName
	or
	<pre>/resourceName/{URL_parameter_1}//{URL_parameter_N}</pre>
	Each parameter, {URL_parameter} <i>must</i> be replaced, in-line with that parameter's value.

Parameters have no explicit names, other than defined by this document or reported back to the client within the contents of a badFields element.

It is assumed that consumers of the service will prepend the URL to the service endpoint as appropriate.

EXAMPLE: The resource resourceName hosted at the endpoint

http://example.com/Service

would be accessible via

http://example.com/Service/resourceName

HTTP Method URL Parameters

The HTTP method that triggers the operation, i.e., GET, POST, PUT, or DELETE A description of the URL-embedded operation parameters. For each parameter the following details are provided:

- the name of the parameter
- the expected data type (§3)
- a description of the parameter

Input Payload

A description of the content, if any, to be posted to the service as input to an operation.

Idempotent Yes—the operation is idempotent (§2.4.7).

No—the operation is not idempotent.

Sensor Operation (Lock Required)

Yes—the service *may* require exclusive control over the target biometric sensor.

No—this operation does not require a lock.

Given the concurrency model (§2.4.5) this value doubles as documentation as to whether or not a lock is required

5.2.2 **Result Summary**

1182

1183

1184

1185

1186

1187

1188

1191

This subsection summarizes the various forms of a Result that may be returned by the operation. Each row represents a distinct combination of permitted values & elements associated with a particular status. An operation that returns success may also provide additional information other than status.

> success status="success" failure status="failure"

> > message*=informative message describing failure

[status value] status=status literal

[required element name]=description of permitted contents of the element [optional element name]*=description of permitted contents of the element

:

For each row, the left column contains a permitted status value, and the right column contains a summary of the constraints on the Result when the status element takes that specific value. The vertical ellipses signify that the summary table may have additional rows that summarize other permitted status value.

Data types without an explicit namespace or namespace prefix implies it is a member of the wsbd namespace 1189 as defined in §3.1. 1190

Element names suffixed with a '*' indicate that the element is optional.

5.2.3 Usage Notes

1192

1195

1199

1200

1201

1202

1203

1204

1205

Each of the following subsections describes behaviors & requirements that are specific to its respective operation.

5.2.4 Unique Knowledge

For each operation, there is a brief description of whether or not the operation affords an opportunity for the server or client to exchange information unique to a particular implementation. The term "unique knowledge" is used to reflect the definition of interoperability referenced in §2.1.

5.2.5 Return Values Detail

This subsection details the various return values that the operation *may* return. For each permitted status value, the following table details the Result requirements:

Status Value	The particular status value
Condition	The service accepts the registration request
Required Elements	A list of the required elements. For each required element, the element name, its expected contents, and expected data type is listed If no namespace prefix is specified, then the wsbd namespace (§) is inferred.
	For example, badFields={"sessionId"} (StringArray, §3.7)
	Indicates that badFields is a required element, and that the contents of the element must be a wsbd:StringArray containing the single literal "sessionId".
Optional Elements	A list of the required elements. Listed for each optional element is the element name and its expected contents.

Constraints and information unique to the particular operation/status combination *may* follow the table, but some status values have no trailing explanatory text.

Data types without an explicit namespace or namespace prefix implies it is a member of the wsbd namespace as defined in §3.1.

5.3 Register

Description	Open a new client-server session
URL Template	/register
HTTP Method	POST
URL Parameters	None
Input Payload	None
Idempotent	No
Sensor Operation	No

5.3.1 Result Summary

1207

1208

1217

1220

success	status="success"
	sessionId=Session id (UUID, §3.2)
failure	status="failure"
	message*=informative message describing failure

5.3.2 Usage Notes

- 1209 <u>Register</u> provides a unique identifier that can be used to associate a particular client with a server.
- In a sequence of operations with a service, a <u>register</u> operation is likely one of the first operations performed
- by a client (get service info being the other). It is expected (but not required) that a client would perform a
- single registration during that client's lifetime.
- DESIGN NOTE: By using an UUID, as opposed to the source IP address, a server can distinguish among clients
- sharing the same originating IP address (i.e., multiple clients on a single machine, or multiple machines
- behind a firewall). Additionally, a UUID allows a client (or collection of clients) to determine client identity
- rather than enforcing a particular model (§2.4.3).

5.3.3 Unique Knowledge

- As specified, the <u>register</u> operation cannot be used to provide or obtain knowledge about unique
- characteristics of a client or service.

5.3.4 Return Values Detail

The <u>register</u> operation *must* return a Result according to the following constraints.

1222 **5.3.4.1 Success**

Status Value	success
Condition	The service accepts the registration request
Required Elements	status (Status, §3.10) the literal "success"
	sessionId (UUID, §3.2) an identifier that can be used to identify a session
Optional Elements	None

1224 **5.3.4.2 Failure**

Status Value failure

1225

1226

1227

Condition	The service cannot accept the registration request
Required Elements	status (Status, §3.10)
	the literal "failure"
Optional Elements	message (xs:string, [XSDPart2])
•	an informative description of the nature of the failure

- Registration might fail if there are too many sessions already registered with a service. The message element must only be used for informational purposes. Clients must not depend on particular contents of the message element to control client behavior.
- See §4 and §A.1for how a client can use sensor metadata to determine the maximum number of current sessions a service can support.

5.4 Unregister

1230

1231

1232

1233

1234

1235

1236

1237

1238

1239

1240

1241 1242

1243

1247

1251

Description	Close a client-server session
URL Template	<pre>/register/{sessionId}</pre>
HTTP Method	DELETE
URL Parameters	{sessionId} (UUID, §3.2) Identity of the session to remove
Input Payload	None
Idempotent	Yes
Sensor Operation	No

5.4.1 Result Summary

success	status="success"
failure	status="failure" message*=informative message describing failure
sensorBusy	status="sensorBusy"
badValue	<pre>status="badValue" badFields={"sessionId"} (StringArray, §3.7)</pre>

5.4.2 Usage Notes

<u>Unregister</u> closes a client-server session. Although not strictly necessary, clients *should* unregister from a service when it is no longer needed. Given the lightweight nature of sessions, services *should* support (on the order of) thousands of concurrent sessions, but this cannot be guaranteed, particularly if the service is running within limited computational resources. Conversely, clients *should* assume that the number of concurrent sessions that a service can support is limited. (See §A.1 for details on connection metadata.)

5.4.2.1 Inactivity

A service *may* automatically unregister a client after a period of inactivity, or if demand on the service requires that least-recently used sessions be dropped. This is manifested by a client receiving a status of invalidId without a corresponding unregistration. Services *should* set the inactivity timeout to a value on the order of hundreds of minutes. (See §A.1 for details on connection metadata.)

5.4.2.2 Sharing Session Ids

A session id is not a secret, but clients that share session ids run the risk of having their session prematurely terminated by a rogue peer client. This behavior is permitted, but discouraged. See §2.4 for more information about client identity and the assumed security models.

5.4.2.3 Locks & Pending Sensor Operations

If a client that holds the service lock unregisters, then a service *must* also release the service lock, with one exception. If the unregistering client both holds the lock and is responsible for a pending sensor operation, the service *must* return sensorBusy (See §5.4.4.3).

5.4.3 Unique Knowledge

As specified, the <u>unregister</u> operation cannot be used to provide or obtain knowledge about unique characteristics of a client or service.

5.4.4 Return Values Detail

The <u>unregister</u> operation <u>must</u> return a Result according to the following constraints.

5.4.4.1 Success

1254

1255

1256

1257

1258

1259

1260

1262

1263

1264

1265

1266

1268

1270

1271

Status Value	success
Condition	The service accepted the unregistration request
Required Elements	status (Status, §3.10) the literal "success"
Optional Elements	None

If the unregistering client currently holds the service lock, and the requesting client is not responsible for any pending sensor operation, then successful unregistration *must* also release the service lock.

As a consequence of idempotency, a session id does not need to ever have been registered successfully in order to *un*register successfully. Consequently, the *unregister* operation cannot return a status of invalidid.

1261 **5.4.4.2** Failure

Status Value	failure
Condition	The service could not unregister the session.
Required Elements	status (Status, §3.10) the literal "failure"
Optional Elements	message (xs:string, [XSDPart2]) an informative description of the nature of the failure

In practice, failure to unregister is expected to be a rare occurrence. Failure to unregister might occur if the service experiences a fault with an external system (such as a centralized database used to track session registration and unregistration)

5.4.4.3 Sensor Busy

or it is beinger busy	
Status Value	sensorBusy
Condition	The service could not unregister the session because the biometric sensor is currently performing a sensor operation within the session being unregistered.
Required Elements	status (Status, §3.10) the literal "sensorBusy"
Optional Elements	None

This status *must only* be returned if (a) the sensor is busy and (b) the client making the request holds the lock (i.e., the session id provided matches that associated with the current service lock). Any client that does not hold the session lock *must not* result in a sensorBusy status.

EXAMPLE: The following sequence diagram illustrates a client that cannot unregister (Client A) and a client that can unregister (Client B). After the initialize operation completes (Step 6), Client A can unregister (Steps 7-8).

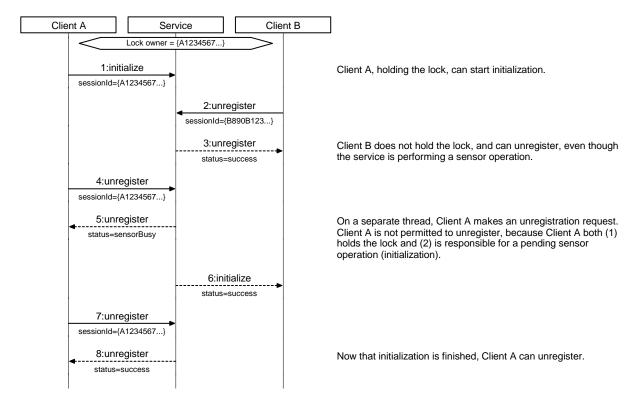


Figure 7. Example of how an *unregister* operation can result in sensorBusy.

5.4.4.4 Bad Value

1272

1273

1274

1275

Status Value
Condition
The provided session id is not a well-formed UUID.

Required Elements
Status (Status, §3.10)
the literal "badValue"

badFields (StringArray, §3.7)
an array that contains the single field name, "sessionId"

Optional Elements
None

See §5.1.2 for general information on how services *must* handle parameter failures.

5.5 Try Lock

1276

1277

1278

1282

1285

1287

1288

1289

1290

Description
URL Template
/lock/{sessionId}
HTTP Method
URL Parameters
{sessionId} (UUID, §3.2)
Identity of the session requesting the service lock
Input Payload
Idempotent
Yes
Sensor Operation
No

5.5.1 Result Summary

success
failure
failure
status="failure"
message*=informative message describing failure
invalidId
status="invalidId"
badFields={"sessionId"} (StringArray, §3.7)

lockHeldByAnother
status="lockHeldByAnother"
badValue
badFields={"sessionId"} (StringArray, §3.7)

5.5.2 Usage Notes

The <u>try lock</u> operation attempts to obtain the service lock. The word "try" is used to indicate that the call always returns immediately; it does not block until the lock is obtained. See §2.4.5 for detailed information about the WS-BD concurrency and locking model.

5.5.3 Unique Knowledge

As specified, the <u>try lock</u> cannot be used to provide or obtain knowledge about unique characteristics of a client or service.

5.5.4 Return Values Detail

The *try lock* operation *must* return a Result according to the following constraints.

5.5.4.1 Success

Condition
Required Elements
Status Value

Condition
The service was successfully locked to the provided session id.

Status (Status, §3.10)
the literal "success"

Optional Elements
None

Clients that hold the service lock are permitted to perform sensor operations (§2.4.5). By idempotency (§2.4.7), if a client already holds the lock, subsequent <u>try lock</u> operations <u>should</u> also return success.

5.5.4.2 Failure

Status Value	failure
Condition	The service could not be locked to the provided session id.
Required Elements	status (Status, §3.10) the literal "failure"

Optional Elements message (xs:string, [XSDPart2]) an informative description of the nature of the failure

Services *must* reserve a failure status to report system or internal failures and prevent the acquisition of the lock. Most <u>try lock</u> operations that do not succeed will not produce a failure status, but more likely a lockHeldByAnother status (See §5.5.4.4 for an example).

5.5.4.3 Invalid Id

1291

1292

1293

1294

1295

1296

1297

1299

1300

1301

A session id is invalid if it does not correspond to an active registration. A session id *may* become unregistered from a service through explicit unregistration or triggered automatically by the service due to inactivity (§5.4.4.1).

See §5.1.2 for general information on how services *must* handle parameter failures.

5.5.4.4 Lock Held by Another

Status Value
Condition
The service could not be locked to the provided session id because the lock is held by another client.

Required Elements
Status (Status, §3.10)
the literal "lockHeldByAnother"

Optional Elements
None

EXAMPLE: The following sequence diagram illustrates a client that cannot obtain the lock (Client B) because it is held by another client (Client A).

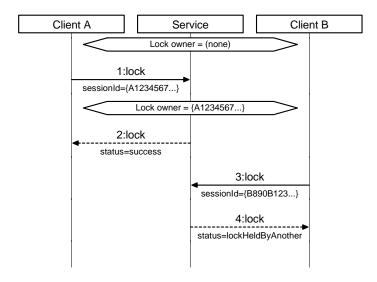


Figure 8. Example of a scenario yielding a lockHeldByAnother result.

1302

1303

1304 **5.5.4.5 Bad Value**

1305

Status Value	badValue
Condition	The provided session id is not a well-formed UUID.
Required Elements	status (Status, §3.10) the literal "badValue"
	badFields (StringArray, §3.7) an array that contains the single field name, "sessionId"
Optional Elements	None

See §5.1.2 for general information on how services *must* handle parameter failures.

5.6 Steal Lock

1306

1307

1308

1309

1311

1312

1313

1314

1315

1316

1317

1318

1319

1328

1329

1330

Description	Forcibly obtain the lock away from a peer client
URL Template	/lock/{sessionId}
HTTP Method	PUT
URL Parameters	{sessionId} (UUID, §3.2) Identity of the session requesting the service lock
Input Payload	None
Idempotent	Yes
Sensor Operation	No

5.6.1 **Result Summary**

success	status="success"
	status="failure" message*=informative message describing failure
	message*=informative message describing failure
invalidId	status="invalidId"
	badFields={"sessionId"} (StringArray, §3.7)
badValue	status="badValue"
	badFields={"sessionId"} (StringArray, §3.7)

5.6.2 Usage Notes

The <u>steal lock</u> operation allows a client to forcibly obtain the lock away from another client that already holds the lock. The purpose of this operation is to prevent a client that experiences a fatal error from forever preventing another client access to the service, and therefore, the biometric sensor.

5.6.2.1 Avoid Lock Stealing

Developers and integrators *should* endeavor to reserve lock stealing for exceptional circumstances—such as when a fatal error prevents a client from releasing a lock. Lock stealing *should not* be used as the primary mechanism in which peer clients coordinate biometric sensor use.

5.6.2.2 Lock Stealing Prevention Period (LSPP)

To assist in coordinating access among clients and to prevent excessive lock stealing, a service *may* trigger a time period that forbids lock stealing for each sensor operation. For convenience, this period of time will be referred to as the *lock stealing prevention period (LSPP)*.

During the LSPP, all attempts to steal the service lock will fail. Consequently, if a client experiences a fatal failure during a sensor operation, then all peer clients need to wait until the service re-enables lock stealing.

All services *should* implement a non-zero LSPP. The recommended time for the LSPP is on the order of 100 seconds. Services that enforce an LSPP *must* start the LSPP immediately before sovereign sensor control is required. Conversely, services *should not* enforce an LSPP unless absolutely necessary.

If a request provides an invalid sessionId, then the operation *should* return an invalidId status instead of a failure—this *must* be true regardless of the LSPP threshold and whether or not it has expired. A failure signifies that the state of the service is still within the LSPP threshold and the provided sessionId is valid.

A service *may* reinitiate a LSPP when an operation yields an undesirable result, such as failure. This would allow a client to attempt to resubmit the request or recover without worrying about whether or not the lock is still owned by the client's session.

- An LSPP ends after a fixed amount of time has elapsed, unless another sensor operation restarts the LSPP.
- Services should keep the length of the LSPP fixed throughout the service's lifecycle. It is recognized, however,
- that there may be use cases in which a variable LSPP timespan is desirable or required. Regardless, when
- determining the appropriate timespan, implementers should carefully consider the tradeoffs between
- preventing excessive lock stealing, versus forcing all clients to wait until a service re-enables lock stealing.

5.6.2.3 Cancellation & (Lack of) Client Notification

- Lock stealing *must* have no effect on any currently running sensor operations. It is possible that a client
- initiates a sensor operation, has its lock stolen away, yet the operation completes successfully. Subsequent
- sensor operations would yield a lockNotHeld status, which a client could use to indicate that their lock was
- stolen away from them. Services should be implemented such that the LSPP is longer than any sensor
- operation.

1336

1342

1345

1346

1347

1348

1349

1350

1357

5.6.3 Unique Knowledge

- As specified, the <u>steal lock</u> operation cannot be used to provide or obtain knowledge about unique
- characteristics of a client or service.

5.6.4 Return Values Detail

The <u>steal lock</u> operation *must* return a Result according to the following constraints.

5.6.4.1 Success

Status Value success

Condition The service was successfully locked to the provided session id.

Required Elements status (Status, §3.10)

the literal "success"

Optional Elements None

See §2.4.5 for detailed information about the WS-BD concurrency and locking model. Cancellation *must* have no effect on pending sensor operations (§5.6.2.3).

5.6.4.2 Failure

Status Value failure

Condition The service could not be locked to the provided session id.

Required Elements status (Status, §3.10)

the literal "failure"

Optional Elements message (xs:string, [XSDPart2])

an informative description of the nature of the failure

Most <u>steal lock</u> operations that yield a failure status will do so because the service receives a lock stealing

- request during a lock stealing prevention period (§5.6.2.2). Services *must* also reserve a failure status for
- other non-LSPP failures that prevent the acquisition of the lock.
- Implementers may choose to use the optional message field to provide more information to an end-user as to
- the specific reasons for the failure. However (as with all other failure status results), clients must not
- depend on any particular content to make this distinction.

5.6.4.3 Invalid Id

Status Value invalidId

Condition The provided session id is not registered with the service.

Required Elements status (Status, §3.10)

the literal "invalidId"

badFields (StringArray, §3.7)

an array that contains the single field name, "sessionId"

Optional Elements None

A session id is invalid if it does not correspond to an active registration. A session id *may* become

unregistered from a service through explicit unregistration or triggered automatically by the service due to

inactivity (§5.4.4.1).

1361

1362

1363

See §5.1.2 for general information on how services *must* handle parameter failures.

5.6.4.4 Bad Value

Status Value badValue

Condition The provided session id is not a well-formed UUID.

Required Elements status (Status, §3.10)

the literal "badValue"

badFields (StringArray, §3.7)

an array that contains the single field name, "sessionId"

Optional Elements None

See §5.1.2 for general information on how services *must* handle parameter failures.

1364 **5.7 Unlock**

1365

1366

1369

1372

1378

Description	Release the service lock
URL Template	/lock/{sessionId}
HTTP Method	DELETE
URL Parameters	{sessionId} (UUID, §3.2) Identity of the session releasing the service lock
Input Payload	None
Idempotent	Yes
Sensor Operation	No

5.7.1 **Result Summary**

success	status="success"
failure	status="failure" message*=informative message describing failure
invalidId	status="invalidId" badFields={"sessionId"} (StringArray, §3.7)
badValue	<pre>status="badValue" badFields={"sessionId"} (StringArray, §3.7)</pre>

5.7.2 Usage Notes

The <u>unlock</u> operation release a service lock, making locking available to other clients.

See §2.4.5 for detailed information about the WS-BD concurrency and locking model.

5.7.3 Unique Knowledge

As specified, the *unlock* operation cannot be used to provide or obtain knowledge about unique characteristics of a client or service.

5.7.4 Return Values Detail

The <u>steal lock</u> operation *must* return a Result according to the following constraints.

1374 **5.7.4.1** Success

Status Value	success
Condition	The service returned to an unlocked state.
Required Elements	status (Status, §3.10) the literal "success"
Optional Elements	None

Upon releasing the lock, a client is no longer permitted to perform any sensor operations (§2.4.5). By idempotency (§2.4.7), if a client already has released the lock, subsequent <u>unlock</u> operations <u>should</u> also return success.

5.7.4.2 Failure

Status Value	failure
Condition	The service could not be transitioned into an unlocked state.
Required Elements	status (Status, §3.10)
	the literal "failure"
Optional Elements	message (xs:string, [XSDPart2])

an informative description of the nature of the failure

Services *must* reserve a failure status to report system or internal failures and prevent the release of the service lock. The occurrence of *unlock* operations that fail is expected to be rare.

5.7.4.3 Invalid Id

1379

1380

1381

1382

1383

1384

1385

1386

1387

Status Value invalidId

Condition The provided session id is not registered with the service.

Required Elements status (Status, §3.10)

the literal "invalidId" badFields (StringArray, §3.7)

an array that contains the single field name, "sessionId"

Optional Elements None

A session id is invalid if it does not correspond to an active registration. A session id *may* become unregistered from a service through explicit unregistration or triggered automatically by the service due to inactivity (§5.4.4.1).

See §5.1.2 for general information on how services *must* handle parameter failures.

5.7.4.4 Bad Value

Status Value badValue

Condition The provided session id is not a well-formed UUID.

Required Elements status (Status, §3.10)

the literal "badValue"

badFields (StringArray, §3.7)

an array that contains the single field name, "sessionId"

Optional Elements None

See §5.1.2 for general information on how services *must* handle parameter failures.

5.8 Get Service Info

Description	Retrieve metadata about the service that does not depend on session-specific information, or sovereign control of the target biometric sensor
URL Template	/info
HTTP Method	GET
URL Parameters	None
Input Payload	None
Idempotent	Yes
Sensor Operation	No

5.8.1 **Result Summary**

1389

1390

1392

1393

1394

1395

1396

1397

1400

1401

1405

1406

1407 1408

success	status="success"
	metadata=dictionary containing service metadata (Dictionary, §3.3)
failure	status="failure"
	message*=informative message describing failure

5.8.2 Usage Notes

The <u>get service info</u> operation provides information about the service and target biometric sensor. This operation <u>must</u> return information that is both (a) independent of session, and (b) does not require sovereign biometric sensor control. In other words, services <u>must not</u> control the target biometric sensor during a <u>get service info</u> operation itself. Implementations <u>may</u> (and are encouraged to) use service startup time to query the biometric sensor directly to create a cache of information and capabilities for <u>get service info</u> operations. The service <u>should</u> keep a cache of sensor and service metadata to reduce the amount of operations which query the sensor as this can be a lengthy operation.

The <u>get service info</u> operation does <u>not</u> require that a client be registered with the service. Unlike other operations, it does <u>not</u> take a session id as a URL parameter.

See §4.1 for information about the metadata returned from this operation.

EXAMPLE: The following represents a 'raw' request to get the service's metadata.

```
1402 GET http://10.0.0.8:8000/Service/info HTTP/1.1
1403 Content-Type: application/xml
1404 Host: 10.0.0.8:8000
```

EXAMPLE: The following is the 'raw' response from the above request. The metadata element of the result contains a Dictionary (§3.3) of parameter names and parameter information represented as a Parameter (§3.4).

```
1409
            HTTP/1.1 200 OK
1410
            Content-Length: 3641
            Content-Type: application/xml; charset=utf-8
1411
1412
            Server: Microsoft-HTTPAPI/2.0
            Date: Wed, 07 Dec 2011 19:20:29 GMT
1413
1414
1415
            <result xmlns="urn:oid:2.16.840.1.101.3.9.3.0" xmlns:i="http://www.w3.org/2001/XMLSchema-</pre>
1416
            instance"><status>success</status><metadata><item><key>width</key><value
            i:type="Parameter"><name>width</name><q:type xmlns:q="urn:oid:2.16.840.1.101.3.9.3.0"
1417
1418
            xmlns:a="http://www.w3.org/2001/XMLSchema">a:unsignedInt</q:type><defaultValue i:type="a:int"
            xmlns:a="http://www.w3.org/2001/XMLSchema">800</defaultValue><allowedValues><allowedValue
1419
1420
            i:type="a:int" xmlns:a="http://www.w3.org/2001/XMLSchema">1280</allowedValue><allowedValue
```

```
1421
            i:type="a:int" xmlns:a="http://www.w3.org/2001/XMLSchema">960</allowedValue><allowedValue
1422
            i:type="a:int" xmlns:a="http://www.w3.org/2001/XMLSchema">800</allowedValue><allowedValue
            i:type="a:int" xmlns:a="http://www.w3.org/2001/XMLSchema">640</allowedValue><allowedValue i:type="a:int" xmlns:a="http://www.w3.org/2001/XMLSchema">424</allowedValue><allowedValue
1423
1424
            i:type="a:int" xmlns:a="http://www.w3.org/2001/XMLSchema">416</allowedValue><allowedValue
1425
            i:type="a:int" xmlns:a="http://www.w3.org/2001/XMLSchema">352</allowedValue><allowedValue
1426
1427
            i:type="a:int"
1428
            xmlns:a="http://www.w3.org/2001/XMLSchema">320</allowedValue></allowedValues></value></item><ite
1429
            m><key>height</key><value i:type="Parameter"><name>height</name><q:type</pre>
1430
            xmlns:q="urn:oid:2.16.840.1.101.3.9.3.0"
            xmlns:a="http://www.w3.org/2001/XMLSchema">a:unsignedInt</q:type><defaultValue i:type="a:int"
1431
1432
            xmlns:a="http://www.w3.org/2001/XMLSchema">600</defaultValue><allowedValues><allowedValue
            i:type="a:int" xmlns:a="http://www.w3.org/2001/XMLSchema">720</allowedValue><allowedValue
1433
            i:type="a:int" xmlns:a="http://www.w3.org/2001/XMLSchema">600</allowedValue><allowedValue
1434
            i:type="a:int" xmlns:a="http://www.w3.org/2001/XMLSchema">544</allowedValue><allowedValue
1435
            1436
            i:type="a:int" xmlns:a="http://www.w3.org/2001/XMLSchema">448</allowedValue><allowedValue
1437
            i:type="a:int" xmlns:a="http://www.w3.org/2001/XMLSchema">360</allowedValue><allowedValue
1438
            i:type="a:int" xmlns:a="http://www.w3.org/2001/XMLSchema">288</allowedValue><allowedValue
1439
            i:type="a:int" xmlns:a="http://www.w3.org/2001/XMLSchema">240</allowedValue><allowedValue
1440
1441
            i:type="a:int" xmlns:a="http://www.w3.org/2001/XMLSchema">144</allowedValue><allowedValue
            i:type="a:int"
1442
1443
            xmlns:a="http://www.w3.org/2001/XMLSchema">120</allowedValue></allowedValue></item><ite
1444
            m><key>frameRate</key><value i:type="Parameter"><name>frameRate</name><q:type</pre>
1445
            xmlns:q="urn:oid:2.16.840.1.101.3.9.3.0"
1446
            xmlns:a="http://www.w3.org/2001/XMLSchema">a:unsignedInt</q:type><defaultValue i:type="a:int"
            xmlns:a="http://www.w3.org/2001/XMLSchema">30</defaultValue><allowedValues><allowedValue
1447
            i:type="a:int" xmlns:a="http://www.w3.org/2001/XMLSchema">30</allowedValue><allowedValue
1448
1449
            i:type="a:int" xmlns:a="http://www.w3.org/2001/XMLSchema">15</allowedValue><allowedValue
1450
            i:type="a:int"
            xmlns:a="http://www.w3.org/2001/XMLSchema">10</allowedValue></allowedValues></value></item><item
1451
1452
            ><key>modality</key><value i:type="Parameter"><name>modality</name><q:type</pre>
1453
            xmlns:q="urn:oid:2.16.840.1.101.3.9.3.0"
1454
            xmlns:a="http://www.w3.org/2001/XMLSchema">a:string</q:type><readOnly>true</readOnly><defaultVal
1455
            ue i:type="a:string"
1456
            xmlns:a="http://www.w3.org/2001/XMLSchema">face</defaultValue></item><item><key>submodal
            ity</key><value i:type="Parameter"><name>submodality</name><q:type</pre>
1457
            xmlns:q="urn:oid:2.16.840.1.101.3.9.3.0"
1458
            xmlns:a="http://www.w3.org/2001/XMLSchema">a:string</q:type><readOnly>true</readOnly><defaultVal
1459
1460
            ue i:tvpe="a:string"
1461
            xmlns:a="http://www.w3.org/2001/XMLSchema">frontalFace</defaultValue></value></item></metadata><
1462
            /result>
1463
```

5.8.3 Unique Knowledge

- As specified, the *get service info* can be used to obtain knowledge about unique characteristics of a service.
- Through *get service info*, a service *may* expose implementation and/or service-specific configuration
- parameter names and values that are not defined in this specification (see Appendix A for further information
- on parameters).

14641465

1466

1471

1473

5.8.4 Return Values Detail

The *get service info* operation *must* return a Result according to the following constraints.

5.8.4.1 Success

```
Status Value Success
Condition The service provides service metadata
Required Elements status (Status, §3.10)
the literal "success"
```

metadata (Dictionary, §3.3)	
information about the service metadata	
Optional Elements	None

5.8.4.2 Failure

Status Value	failure
Condition	The service cannot provide service metadata
Required Elements	status (Status, §3.10)
	the literal "failure"
Optional Elements	message (xs:string, [XSDPart2])
	an informative description of the nature of the failure

1476 5.9 Initialize

Description	Initialize the target biometric sensor
URL Template	/initialize/{sessionId}
HTTP Method	POST
URL Parameters	{sessionId} (UUID, §3.2) Identity of the session requesting initialization
Input Payload	, ,
Idempotent	Yes
Sensor Operation	Yes

5.9.1 **Result Summary**

1477

1478

1482

1483

1484

1485

1486

1487

1488

1489

1490

1491

1492

success	status="success"
failure	status="failure"
	message*=informative message describing failure
invalidId	status="invalidId"
	badFields={"sessionId"} (StringArray, §3.7)
canceled	status="canceled"
canceledWithSensorFailure	status="canceledWithSensorFailure"
sensorFailure	status="sensorFailure"
lockNotHeld	status="lockNotHeld"
lockHeldByAnother	status="lockHeldByAnother"
sensorBusy	status="sensorBusy"
sensorTimeout	status="sensorTimeout"
badValue	status="badValue"
	badFields={"sessionId"} (StringArray, §3.7)

5.9.2 Usage Notes

The *initialize* operation prepares the target biometric sensor for (other) sensor operations.

Some biometric sensors have no requirement for explicit initialization. In that case, *should* immediately return a success result.

Although not strictly necessary, services *should* directly map this operation to the initialization of the target biometric sensor, unless the service can reliably determine that the target biometric sensor is in a fully operational state. In other words, a service *may* decide to immediately return success if there is a reliable way to detect if the target biometric sensor is currently in an initialized state. This style of "short circuit" evaluation could reduce initialization times. However, a service that always initializes the target biometric sensor would enable the ability of a client to attempt a manual reset of a sensor that has entered a faulty state. This is particularly useful in physically separated service implementations where the connection between the target biometric sensor and the web service host *may* be less reliable than an integrated implementation.

5.9.3 Unique Knowledge

As specified, the <u>initialize</u> operation cannot be used to provide or obtain knowledge about unique characteristics of a client or service.

5.9.4 Return Values Detail

5.9.4.1 Success

1494

1495

1499

1500

1501

1502

1504

1505

1506

Status Value success

Condition The service successfully initialized the target biometric sensor status must be populated with the Status literal "success"

Optional Elements None

1496 **5.9.4.2 Failure**

Condition
Required Elements
Status (Status, §3.10)
the literal "failure"

Optional Elements

message (xs:string, [XSDPart2])
an informative description of the nature of the failure

A failure status *must* only be used to report failures that occurred within the web service, not within the target biometric sensor (§5.9.4.5, §5.9.4.6)

5.9.4.3 Invalid Id

Status Value
Condition
Required Elements
Status (Status, §3.10)
the literal "invalidId"

badFields (StringArray, §3.7)
an array that contains the single field name, "sessionId"

None

A session id is invalid if it does not correspond to an active registration. A session id *may* become unregistered from a service through explicit unregistration or triggered automatically by the service due to inactivity (§5.4.4.1).

See §5.1.2 for general information on how services *must* handle parameter failures.

5.9.4.4 Canceled

Status Value Canceled
Condition The initialization operation was interrupted by a cancellation request.

Required Elements Status (Status, §3.10)
the literal "canceled"

Optional Elements None

See §5.16.2.2 for information about what may trigger a cancellation.

5.9.4.5 Canceled with Sensor Failure

Status Value	canceledWithSensorFailure
Condition	The initialization operation was interrupted by a cancellation request and the target biometric sensor experienced a failure
Required Elements	status (Status, §3.10) the literal "canceledWithSensorFailure"
Ontional Floments	message (xs:string, [XSDPart2])
Optional Elements	an informative description of the nature of the failure

Services *must* return a canceledWithSensorFailure result if a cancellation request caused a failure within the target biometric sensor. Clients receiving this result *may* need to reattempt the initialization request to restore full functionality. See §5.16.2.2 for information about what *may* trigger a cancellation.

5.9.4.6 Sensor Failure

1510

1513

1515

1516

1517

Status Value	sensorFailure
Condition	The initialization failed due to a failure within the target biometric sensor
Required Elements	status (Status, §3.10)
	the literal "sensorFailure"
Optional Elements	message (xs:string, [XSDPart2])
-	an informative description of the nature of the failure

A sensorFailure status *must* only be used to report failures that occurred within the target biometric sensor, not a failure within the web service (§5.9.4.2).

5.9.4.7 Lock Not Held

Status Value	lockNotHeld
Condition	Initialization could not be performed because the requesting client does not hold the lock
Required Elements	status (Status, §3.10) the literal "lockNotHeld"
Optional Elements	None

Sensor operations require that the requesting client holds the service lock.

5.9.4.8 Lock Held by Another

Status Value	lockHeldByAnother
Condition	Initialization could not be performed because the lock is held by another client.
Required Elements	status (Status, §3.10)
	the literal "lockHeldByAnother"
Optional Elements	None

5.9.4.9 Sensor Busy

Status Value	sensorBusy
Condition	Initialization could not be performed because the service is already performing a different sensor operation for the requesting client.
Required Elements	status (Status, §3.10) the literal "sensorBusy"
Optional Elements	None

5.9.4.10 Sensor Timeout

Status Value	sensorTimeout
Condition	Initialization could not be performed because the target biometric sensor took too long to complete the initialization request.
Required Elements	status (Status, §3.10) the literal "sensorTimeout"
Optional Elements	None

A service did not receive a timely response from the target biometric sensor. Note that this condition is distinct from the client's originating HTTP request, which *may* have its own, independent timeout. (See A.2 for information on how a client might determine timeouts.)

5.9.4.11 Bad Value

1522

Status Value	badValue
Condition	The provided session id is not a well-formed UUID.
Required Elements	status (Status, §3.10) the literal "badValue"
	badFields (StringArray, §3.7) an array that contains the single field name, "sessionId"
Optional Elements	None

See §5.1.2 for general information on how services *must* handle parameter failures.

1523

1524

1525

1527

1528

1532

1533

5.10 Get Configuration

Description	Retrieve metadata about the target biometric sensor's current configuration
URL Template	<pre>/configure/{sessionId}</pre>
HTTP Method	GET
URL Parameters	{sessionId} (UUID, §3.2) Identity of the session requesting the configuration
Input Payload	None
Idempotent	
Sensor Operation	Yes

5.10.1 Result Summary

success	status="success"
	metadata=current configuration of the sensor (Dictionary, §3.3)
failure	status="failure"
	message*=informative message describing failure
invalidId	status="invalidId"
	<pre>badFields={"sessionId"} (StringArray, §3.7)</pre>
canceled	status="canceled"
canceledWithSensorFailure	status="canceledWithSensorFailure"
sensorFailure	status="sensorFailure"
lockNotHeld	status="lockNotHeld"
lockHeldByAnother	status="lockHeldByAnother"
initializationNeeded	status="initializationNeeded"
configurationNeeded	status="configurationNeeded"
sensorBusy	status="sensorBusy"
sensorTimeout	status="sensorTimeout"
badValue	status="badValue"
	badFields={"sessionId"} (StringArray, §3.7)

5.10.2 Usage Notes

The *get configuration* operation retrieves the service's current configuration.

EXAMPLE: The following represents a 'raw' request to retrieve the current configuration information of the service.

```
1529 GET http://10.0.0.8:8000/Service/configure/d745cd19-facd-4f91-8774-aac5ca9766a2 HTTP/1.1
1530 Content-Type: application/xml
1531 Host: 10.0.0.8:8000
```

EXAMPLE: The follow is the 'raw' response form the previous request. The metadata element in the result contains a Dictionary (§3.3) of parameter names and their respective values.

```
1534
                                                               HTTP/1.1 200 OK
1535
                                                                Content-Length: 472
1536
                                                                Content-Type: application/xml; charset=utf-8
1537
                                                                Server: Microsoft-HTTPAPI/2.0
1538
                                                               Date: Wed, 07 Dec 2011 19:20:29 GMT
1539
                                                                 <result xmlns="urn:oid:2.16.840.1.101.3.9.3.0" xmlns:i="http://www.w3.org/2001/XMLSchema-</pre>
1540
1541
                                                                instance"><status>success</status><metadata><item><key>width</key><value i:type="a:int"</pre>
                                                               xmlns: a = "http://www.w3.org/2001/XMLSchema" > 800 < /value > < /item > < item > < key > height < /key > < value > < /item > < item > < key > height < /key > < value > < /item > < item > < key > height < /key > < value > < /item > < item > < key > height < /key > < value > < /item > < item > < key > height < /key > < value > < /item > < item > < key > height < /key > < value > < /item > < item > < key > height < /key > < value > < /item > < item > < key > height < /key > < value > < /item > < item > < key > height < /key > < value > < /item > < item > < key > height < /key > < value > < item > < key > height < /key > < value > < item > < key > height < /key > < value > < key > height < /key > < value > < key > height < /key > < value > < key > height < key < key > heigh
1542
1543
                                                               i:type="a:int"
```

1544 xmlns:a="http://www.w3.org/2001/XMLSchema">600</value></item><item><key>frameRate</key><value
1545 i:type="a:int" xmlns:a="http://www.w3.org/2001/XMLSchema">15</value></item></metadata></result>

1546

1547

1551

1552

1553

1554

1558

1559

1560

1562

5.10.3 Unique Knowledge

- As specified, the *get configuration* can be used to obtain knowledge about unique characteristics of a service.
- 1549 Through *get configuration*, a service *may* expose implementation and/or service-specific configuration
- parameter names and values that are not explicitly described in this document.

5.10.4 Return Values Detail

The <u>get configuration</u> operation <u>must</u> return a Result according to the following constraints.

5.10.4.1 Success

Status Value success

Condition The service provides the current configuration

Required Elements status (Status, §3.10)

the literal "success"

metadata (Dictionary, §3.3)

the target biometric sensor's current configuration

Optional Elements None

See §4.2 for information regarding configurations.

1555 **5.10.4.2 Failure**

Status Value failure

Condition The service cannot provide the current configuration due to service (not target

biometric sensor) error.

Required Elements status (Status, §3.10)

the literal "failure"

Optional Elements message (xs:string, [XSDPart2])

an informative description of the nature of the failure

Services *must* only use this status to report failures that occur within the web service, not the target biometric sensor (see §5.10.4.5, §5.10.4.6).

5.10.4.3 Invalid Id

Status Value invalidId

Condition The provided session id is not registered with the service.

Required Elements status (Status, §3.10)

the literal "invalidId"

badFields (StringArray, §3.7)

an array that contains the single field name, "sessionId"

Optional Elements None

A session id is invalid if it does not correspond to an active registration. A session id *may* become unregistered from a service through explicit unregistration or triggered automatically by the service due to

inactivity (§5.4.4.1).

See §5.1.2 for general information on how services *must* handle parameter failures.

5.10.4.4 Canceled

1563

1565

1566

1567

1568

1569

1570

1571

1572

1574

Status Value Condition The get configuration operation was interrupted by a cancellation request.

Required Elements status (Status, §3.10)
the literal "canceled"

Optional Elements None

See §5.16.2.2 for information about what *may* trigger a cancellation.

5.10.4.5 Canceled with Sensor Failure

Condition

Condition

The <u>get configuration</u> operation was interrupted by a cancellation request during which the target biometric sensor experienced a failure

Required Elements

Status (Status, §3.10)

the literal "canceledWithSensorFailure"

Optional Elements

message (xs:string, [XSDPart2])

an informative description of the nature of the failure

Services *must* return a canceledWithSensorFailure result if a cancellation request caused a failure within the target biometric sensor. Clients receiving this result *may* need to perform initialization to restore full functionality. See §5.16.2.2 for information about what *may* trigger a cancellation.

5.10.4.6 Sensor Failure

Status Value
Condition
The configuration could not be queried due to a failure within the target biometric sensor.

Required Elements
Status (Status, §3.10)
the literal "sensorFailure"

Optional Elements

message (xs:string, [XSDPart2])
an informative description of the nature of the failure

A sensorFailure status *must* only be used to report failures that occurred within the target biometric sensor, not a failure within the web service (§5.9.4.2).

5.10.4.7 Lock Not Held

Status Value
Condition
The configuration could not be queried because the requesting client does not hold the lock.

Required Elements
status (Status, §3.10)
the literal "lockNotHeld"

Optional Elements
None

Sensor operations require that the requesting client holds the service lock.

5.10.4.8 Lock Held by Another

Status Value	lockHeldByAnother
Condition	The configuration could not be queried because the lock is held by another client.
Required Elements	status (Status, §3.10)
·	the literal "lockHeldByAnother"
Optional Elements	None

5.10.4.9 Initialization Needed

1575

1578

1579

1580

1581

1582

1583

1584

1585

1586

Status Value initializationNeeded

Condition The configuration could not be queried because the target biometric sensor has

not been initialized.

Required Elements status (Status, §3.10)

the literal "initializationNeeded"

Optional Elements None

Services *should* be able to provide the sensors configuration without initialization; however, this is not strictly necessary. Regardless, robust clients *should* assume that configuration will require initialization.

5.10.4.10 Configuration Needed

Status Value configurationNeeded

Condition The configuration could not be queried because the target biometric sensor has

not been initialized.

Required Elements status (Status, §3.10)

the literal "configurationNeeded"

Optional Elements None

Services *may* require configuration to be set before a configuration can be retrieved if a service does not provide a valid default configuration.

5.10.4.11 Sensor Busy

Status Value sensorBusy

Condition The configuration could not be queried because the service is already performing

a different sensor operation for the requesting client.

Required Elements status (Status, §3.10)

the literal "sensorBusy"

Optional Elements None

5.10.4.12 Sensor Timeout

Status Value sensorTimeout

Condition The configuration could not be queried because the target biometric sensor took

too long to complete the request.

Required Elements status (Status, §3.10)

the literal "sensorTimeout"

Optional Elements None

A service did not receive a timely response from the target biometric sensor. Note that this condition is distinct from the client's originating HTTP request, which *may* have its own, independent timeout. (See A.2 for information on how a client might determine timeouts.)

5.10.4.13 Bad Value

Status Value badValue

Condition The provided session id is not a well-formed UUID.

Required Elements status (Status, §3.10)

the literal "badValue"

badFields (StringArray, §3.7)

an array that contains the single field name, "sessionId"

Optional Elements None

See §5.1.2 for general information on how services *must* handle parameter failures.

5.11 Set Configuration

1588

1589

1590

1591

1592

1594

1595

1596

1597

1598

1599

1600

1601

Description	Set the target biometric sensor's configuration
URL Template	/configure/{sessionId}
HTTP Method	POST
URL Parameters	{sessionId} (UUID, §3.2) Identity of the session requesting the configuration
Input Payload	Desired sensor configuration (Dictionary, §3.3)
Idempotent	Yes
Sensor Operation	Yes

5.11.1 Result Summary

success	status="success"
failure	status="failure"
	message*=informative message describing failure
invalidId	status="invalidId"
	badFields={"sessionId"} (StringArray, §3.7)
canceled	status="canceled"
canceledWithSensorFailure	status="canceledWithSensorFailure"
sensorFailure	status="sensorFailure"
lockNotHeld	status="lockNotHeld"
lockHeldByAnother	status="lockHeldByAnother"
initializationNeeded	status="initializationNeeded"
sensorBusy	status="sensorBusy"
sensorTimeout	status="sensorTimeout"
unsupported	status="unsupported"
	badFields={field names} (StringArray, §3.7)
badValue	status="badValue"
	<pre>badFields={"sessionId"} (StringArray, §3.7) (or)</pre>
	status="badValue"
	badFields={field names} (StringArray, §3.7)
noSuchParameter	status="unsupported"
	badFields={field names} (StringArray, §3.7)

5.11.2 Usage Notes

The <u>set configuration</u> operation sets the configuration of a service's target biometric sensor.

5.11.2.1 Input Payload Information

The <u>set configuration</u> operation is the only operation that takes input within the body of the HTTP request. The desired configuration <u>must</u> be sent as a single Dictionary (§3.3) element named configuration. See §4.2 for information regarding configurations. See Appendix A for a complete XML Schema for this specification. The root element of the configuration data <u>must</u> conform to the following XML definition:

```
<xs:element name="configuration" type="wsbd:Dictionary" nillable="true"/>
```

EXAMPLE: The following represents a 'raw' request to configure a service at http://10.0.0.8:8000/Sensor such that width=800, height=600, and frameRate=15. (In this example, each value element contains fully qualified namespace information, although this is not necessary.)

POST http://10.0.0.8:8000/Service/configure/d745cd19-facd-4f91-8774-aac5ca9766a2 HTTP/1.1

```
1602
            Content-Type: application/xml
1603
            Host: 10.0.0.8:8000
1604
            Content-Length: 459
1605
            Expect: 100-continue
1606
1607
            <configuration xmlns:i="http://www.w3.org/2001/XMLSchema-instance"</pre>
1608
            xmlns="urn:oid:2.16.840.1.101.3.9.3.0"><item><key>width</key><value
            xmlns:d3p1="http://www.w3.org/2001/XMLSchema"
1609
1610
            i:type="d3p1:int">800</value></item><item><key>height</key><value
            xmlns:d3p1="http://www.w3.org/2001/XMLSchema'
1611
1612
            i:type="d3p1:int">600</value></item><item><key>frameRate</key><value
            xmlns:d3p1="http://www.w3.org/2001/XMLSchema"
1613
            i:type="d3p1:int">15</value></item></configuration>
1614
```

More information regarding the use of the xmlns attribute can be found in [XMLNS].

5.11.3 Unique Knowledge

The <u>set configuration</u> can be used to provide knowledge about unique characteristics to a service. Through <u>set configuration</u>, a client <u>may</u> provide implementation and/or service-specific parameter names and values that are not defined in this specification (see Appendix A for further information on parameters).

5.11.4 Return Values Detail

The <u>set configuration</u> operation *must* return a Result according to the following constraints.

5.11.4.1 Success

1615

1616

1620

1622

1623

1624

1625

1626

Status Value	success
Condition	The service was able to successfully set the full configuration
Required Elements	status (Status, §3.10)
-	the literal "success"
Optional Elements	None

5.11.4.2 Failure

Status Value	failure
Condition	The service cannot set the desired configuration due to service (not target biometric sensor) error.
Required Elements	status (Status, §3.10) the literal "failure"
Optional Elements	message (xs:string, [XSDPart2]) an informative description of the nature of the failure

Services *must* only use this status to report failures that occur within the web service, not the target biometric sensor (see §5.11.4.5, §5.11.4.6).

5.11.4.3 Invalid Id

Status Valu	e invalidId
Conditio	n The provided session id is not registered with the service.
Required Element	s status (Status, §3.10) the literal "invalidId"
	badFields (StringArray, §3.7) an array that contains the single field name, "sessionId"
Optional Elemen	s None

A session id is invalid if it does not correspond to an active registration. A session id *may* become unregistered from a service through explicit unregistration or triggered automatically by the service due to

inactivity (§5.4.4.1).

1630

1631

1632

1633

1635

1636

1637

1638

1639

1640

1642

5.11.4.4 Canceled

Status Value canceled
Condition The <u>set configuration</u> operation was interrupted by a cancellation request.

Required Elements status (Status, §3.10)
the literal "canceled"

Optional Elements None

See §5.16.2.2 for information about what may trigger a cancellation.

5.11.4.5 Canceled with Sensor Failure

Condition
The <u>set configuration</u> operation was interrupted by a cancellation request during which the target biometric sensor experienced a failure

Required Elements
Status (Status, §3.10)
the literal "canceledWithSensorFailure"

Optional Elements

message (xs:string, [XSDPart2])
an informative description of the nature of the failure

Services *must* return a canceledWithSensorFailure result if a cancellation request caused a failure within the target biometric sensor. Clients receiving this result *may* need to perform initialization to restore full functionality. See §5.16.2.2 for information about what *may* trigger a cancellation.

5.11.4.6 Sensor Failure

Status Value
Condition
The configuration could not be set due to a failure within the target biometric sensor.

Required Elements
Status (Status, §3.10)
the literal "sensorFailure"

Optional Elements
message (xs:string, [XSDPart2])
an informative description of the nature of the failure

A sensorFailure status *must* only be used to report failures that occurred within the target biometric sensor, not a failure within the web service (§5.11.4.2). Errors with the configuration itself *should* be reported via an unsupported (§5.11.4.12), badValue (§5.11.4.13), or badValue status (§5.11.4.14).

5.11.4.7 Lock Not Held

Status Value
Condition
The configuration could not be queried because the requesting client does not hold the lock.

Required Elements
Status (Status, §3.10)
the literal "lockNotHeld"

Optional Elements
None

Sensor operations require that the requesting client holds the service lock.

5.11.4.8 Lock Held by Another

Status Value lockHeldByAnother

Condition The configuration could not be set because the lock is held by another client.

Required Elements status (Status, §3.10)

the literal "lockHeldByAnother"

Optional Elements None

5.11.4.9 Initialization Needed

1643

1644

1645

1646

1647

1648

1649

1650

1651

1652

1653

Status Value initializationNeeded

Condition The configuration could not be set because the target biometric sensor has not

been initialized.

Required Elements status (Status, §3.10)

the literal "initializationNeeded"

Optional Elements None

Services *should* be able to set the configuration without initialization; however, this is not strictly necessary.

Similarly, clients *should* assume that setting configuration will require initialization.

5.11.4.10 Sensor Busy

Status Value sensorBusy

Condition The configuration could not be set because the service is already performing a

different sensor operation for the requesting client.

Required Elements status (Status, §3.10)

the literal "sensorBusy"

Optional Elements None

5.11.4.11 Sensor Timeout

Status Value sensorTimeout

Condition The configuration could not be set because the target biometric sensor took too

long to complete the request.

Required Elements status (Status, §3.10)

the literal "sensorTimeout"

Optional Elements None

A service did not receive a timely response from the target biometric sensor. Note that this condition is distinct from the client's originating HTTP request, which *may* have its own, independent timeout. (See A.2 for

information on how a client might determine timeouts.)

5.11.4.12 Unsupported

Status Value unsupported

Condition The requested configuration contains one or more values that are syntactically

and semantically valid, but not supported by the service.

Required Elements status (Status, §3.10)

the literal "unsupported"

badFields (StringArray, §3.7)

an array that contains the field name(s) that corresponding to the

unsupported value(s)

Optional Elements None

Returning *multiple* fields allows a service to indicate that a particular *combination* of parameters is not

supported by a service. See §5.1.2 for additional information on how services *must* handle parameter

failures.

1656

1658

1659

1661

1662

1663

1664

1665

1668

1669

EXAMPLE: A WS-BD service utilizes a very basic off-the-shelf web camera with limited capabilities. This camera has three parameters that are all dependent on each other: ImageHeight, ImageWidth, and FrameRate. The respective allowed values for each parameter might look like: {240, 480, 600, 768}, {320, 640, 800, 1024}, and {5, 10, 15, 20, 30}. Configuring the sensor will return unsupported when the client tries to set ImageHeight=768, ImageWidth=1024, and FrameRate=30; this camera might not support capturing images of a higher resolution at a fast frame rate. Another example is configuring the sensor to use ImageHeight=240 and ImageWidth=1024; as this is a very basic web camera, it might not support capturing images at this resolution. In both cases, the values provided for each parameter are individually valid but the overall validity is dependent on the combination of parameters

5.11.4.13 Bad Value

Status Value	badValue
Condition	 Either: (a) The provided session id is not a well-formed UUID, or, (b) The requested configuration contains a parameter value that is either syntactically (e.g., an inappropriate data type) or semantically (e.g., a value outside of an acceptable range) invalid.
Required Elements	status (Status, §3.10) the literal "badValue"
	badFields (StringArray, §3.7)an array that contains either(a) the single field name, "sessionId", or(b) the field name(s) that contain invalid value(s)
Optional Elements	None

Notice that for the <u>set configuration</u> operation, an invalid URL parameter or one or more invalid input payload parameters can trigger a badValue status.

See §5.1.2 for general information on how services *must* handle parameter failures.

5.11.4.14 No Such Parameter

Status Value	noSuchParameter
Condition	The requested configuration contains a parameter name that is not recognized by the service.
Required Elements	status (Status, §3.10) the literal "noSuchParameter"
	badFields (StringArray, §3.7) an array that contains the field name(s) that are not recognized by the service
Optional Elements	None

See §5.1.2 for general information on how services *must* handle parameter failures.

5.12 Capture

Description	Capture biometric data
URL Template	/capture/{sessionId}
HTTP Method	POST
URL Parameters	{sessionId} (UUID, §3.2) Identity of the session requesting the configuration
Input Payload	None
Idempotent	No
Sensor Operation	Yes

5.12.1 Result Summary

success	status="success"
	captureIds={identifiers of captured data} (UuidArray, §3.8)
failure	status="failure"
	message*=informative message describing failure
invalidId	status="invalidId"
	badFields={"sessionId"} (StringArray, §3.7)
canceled	status="canceled"
canceledWithSensorFailure	status="canceledWithSensorFailure"
sensorFailure	status="sensorFailure"
	status="lockNotHeld"
lockHeldByAnother	status="lockHeldByAnother"
initializationNeeded	status="initializationNeeded"
configurationNeeded	status="configurationNeeded"
sensorBusy	status="sensorBusy"
sensorTimeout	status="sensorTimeout"
badValue	status="badValue"
	badFields={"sessionId"} (StringArray, §3.7)

5.12.2 Usage Notes

The <u>capture</u> operation triggers biometric acquisition. On success, the operation returns one or more identifiers, or <u>capture</u> ids. Naturally, the <u>capture</u> operation is <u>not</u> idempotent. Each <u>capture</u> operation returns unique identifiers—each execution returning references that are particular to that capture. Clients then can retrieve the captured data itself by passing a <u>capture</u> id as a URL parameter to the <u>download</u> operation.

Multiple *capture ids* are supported to accommodate sensors that return collections of biometric data. For example, a multi-sensor array might save an image per sensor. A mixed-modality sensor might assign a different capture id for each modality.

IMPORTANT NOTE: The <u>capture</u> operation <u>may</u> include some post-acquisition processing. Although post-acquisition processing is directly tied to the <u>capture</u> operation, its effects are primarily on data transfer, and is therefore discussed in detail within the <u>download</u> operation documentation (§5.13.2.2)

5.12.2.1 Providing Timing Information

Depending on the sensor, a <u>capture</u> operation <u>may</u> take anywhere from milliseconds to tens of seconds to execute. (It is possible to have even longer running capture operations than this, but special accommodations <u>may</u> need to be made on the server and client side to compensate for typical HTTP timeouts.) By design, there is no explicit mechanism for a client to determine how long a capture operation will take. However, services

can provide "hints" to through capture timeout information (A.2.4), and clients can automatically adjust their own timeouts and behavior accordingly.

5.12.3 Unique Knowledge

As specified, the <u>capture</u> operation cannot be used to provide or obtain knowledge about unique

characteristics of a client or service.

5.12.4 Return Values Detail

The *capture* operation *must* return a Result according to the following constraints.

5.12.4.1 Success

1690

1693

1695

1697

1698

1699

1700

1701

1702

1703

1704

Status Value success

Condition The service successfully performed a biometric acquisition

Required Elements status (Status, §3.10)

the literal "success"

captureIds (UuidArray, §3.8)

one more UUIDs that uniquely identify the data acquired by the operation

Optional Elements None

See the usage notes for *capture* (§5.12.2) and *download* (§5.13.2) for full detail.

5.12.4.2 Failure

Status Value failure

Condition The service cannot perform the capture due to a service (not target biometric

sensor) error.

Required Elements status (Status, §3.10)

the literal "failure"

Optional Elements message (xs:string, [XSDPart2])

an informative description of the nature of the failure

Services *must* only use this status to report failures that occur within the web service, not the target biometric sensor (see §5.12.4.5, §5.12.4.6). A service *may* fail at capture if there is not enough internal storage available to accommodate the captured data (§A.3).

5.12.4.3 Invalid Id

Status Value invalidId

Condition The provided session id is not registered with the service.

Required Elements status (Status, §3.10)

the literal "invalidId"

badFields (StringArray, §3.7)

an array that contains the single field name, "sessionId"

Optional Elements None

A session id is invalid if it does not correspond to an active registration. A session id *may* become unregistered from a service through explicit unregistration or triggered automatically by the service due to inactivity (§5.4.4.1).

See §5.1.2 for general information on how services *must* handle parameter failures.

5.12.4.4 Canceled

1706

1707

1708

1709

1710

1712

1713

1714

1715

1717

Status Value canceled

Condition The *capture* operation was interrupted by a cancellation request.

Required Elements status (Status, §3.10)

the literal "canceled"

Optional Elements None

See §5.16.2.2 for information about what may trigger a cancellation.

5.12.4.5 Canceled with Sensor Failure

Status Value canceledWithSensorFailure

Condition The <u>capture</u> operation was interrupted by a cancellation request during which the

target biometric sensor experienced a failure

Required Elements status (Status, §3.10)

the literal "canceledWithSensorFailure"

Optional Elements message (xs:string, [XSDPart2])

an informative description of the nature of the failure

Services *must* return a canceledWithSensorFailure result if a cancellation request caused a failure within the target biometric sensor. Clients receiving this result *may* need to perform initialization to restore full

functionality. See §5.16.2.2 for information about what may trigger a cancellation.

5.12.4.6 Sensor Failure

Status Value sensorFailure

Condition The service could perform the capture due to a failure within the target biometric

sensor.

Required Elements status (Status, §3.10)

the literal "sensorFailure"

Optional Elements message (xs:string, [XSDPart2])

an informative description of the nature of the failure

A sensorFailure status *must* only be used to report failures that occurred within the target biometric sensor, not a failure within the web service (§5.12.4.2).

5.12.4.7 Lock Not Held

Status Value lockNotHeld

Condition The service could not perform a capture because the requesting client does not

hold the lock.

Required Elements status (Status, §3.10)

the literal "lockNotHeld"

Optional Elements None

Sensor operations require that the requesting client holds the service lock.

5.12.4.8 Lock Held by Another

Status Value lockHeldByAnother

Condition The service could not perform a capture because the lock is held by another

client.

Required Elements status (Status, §3.10)

the literal "lockHeldByAnother"

Optional Elements None

5.12.4.9 Initialization Needed

1718

1722

1725

1726

1727

1728

1730

Status Value initializationNeeded

Condition The service could not perform a capture because the target biometric sensor has

not been initialized.

Required Elements status (Status, §3.10)

the literal "initializationNeeded"

Optional Elements None

Services should be able perform capture without explicit initialization. However, the specification recognizes 1719 1720

that this is not always possible, particularly for physically separated implementations. Regardless, for

robustness, clients *should* assume that setting configuration will require initialization. 1721

5.12.4.10 **Configuration Needed**

Status Value configurationNeeded

The capture could not be set because the target biometric sensor has not been Condition

configured.

Required Elements status (Status, §3.10)

the literal "configurationNeeded"

Optional Elements None

A service should offer a default configuration to allow capture to be performed without an explicit 1723 1724

configuration. Regardless, for robustness, clients should assume that capture requires configuration.

5.12.4.11 **Sensor Busy**

Status Value sensorBusy

Condition The service could not perform a capture because the service is already performing

a different sensor operation for the requesting client.

Required Elements status (Status, §3.10)

the literal "sensorBusy"

Optional Elements None

5.12.4.12 **Sensor Timeout**

Status Value sensorTimeout

Condition The service could not perform a capture because the target biometric sensor took

too long to complete the request.

Required Elements status (Status, §3.10)

the literal "sensorTimeout"

Optional Elements None

A service did not receive a timely response from the target biometric sensor. Note that this condition is distinct from the client's originating HTTP request, which may have its own, independent timeout. (See §A.2

for information on how a client might determine timeouts.)

5.12.4.13 **Bad Value**

Status Value badValue

Condition The provided session id is not a well-formed UUID.

Required Elements status (Status, §3.10)

the literal "badValue"

badFields (StringArray, §3.7)

an array that contains the single field name, "sessionId"

Optional Elements None See §5.1.2 for general information on how services *must* handle parameter failures.

1732 5.13 Download

	Download the captured biometric data
URL Template	/download/{captureId}
HTTP Method	GET
URL Parameters	{captureId} (UUID, §3.2) Identity of the captured data to download
Input Payload	None
Idempotent	Yes
Sensor Operation	No

5.13.1 Result Summary

1733

1734

1735

1736

1737

1738

1739

1740

1741

1742

1743

1744

1745

1746 1747

1748

1751

1752

1753

1754

success	status="success" metadata=sensor configuration at the time of capture (Dictionary, §3.3) sensorData=biometric data (xs:base64Binary)
failure	status="failure" message*=informative message describing failure
invalidId	<pre>status="invalidId" badFields={"captureId"} (StringArray, §3.7)</pre>
badValue	<pre>status="badValue" badFields={"captureId"} (StringArray, §3.7)</pre>
preparingDownload	status="preparingDownload"

5.13.2 Usage Notes

The <u>download</u> operation allows a client to retrieve biometric data acquired during a particular capture.

5.13.2.1 Capture and Download as Separate Operations

WS-BD decouples the acquisition operation (*capture*) from the data transfer (*download*) operation. This has two key benefits. First, it is a better fit for services that have post-acquisition processes. Second, it allows multiple clients to download the captured biometric data by exploiting the concurrent nature of HTTP. By making *download* a simple data transfer operation, service can handle multiple, concurrent downloads without requiring locking (§2.4.5).

5.13.2.2 Services with Post-Acquisition Processing

A service does *not* need to make the captured data available immediately after capture; a service *may* have distinct acquisition and post-acquisition processes. The following are two examples of such services:

EXAMPLE: A service exposing a fingerprint scanner also performs post processing on a fingerprint image—segmentation, quality assessment, and templatization.

EXAMPLE: A service exposes a digital camera in which the captured image is not immediately available after a photo is taken; the image *may* need to be downloaded from to the camera's internal storage or from the camera to the host computer (in a physically separated implementation). If the digital camera was unavailable for an operation due to a data transfer, a client requesting a sensor operation would receive a sensorBusy status.

The first method is to perform the post-processing within the <u>capture</u> operation itself. I.e., <u>capture</u> not only blocks for the acquisition to be performed, but also blocks for the post-processing—returning when the post-

processing is complete. This type of capture is the easier of the two to both (a) implement on the client, and (b) use by a client.

1 **EXAMPLE**: Figure 9 illustrates an example of a <u>capture</u> operation that includes post-processing. Once the post-processing is complete, capture ids are returned to the client.

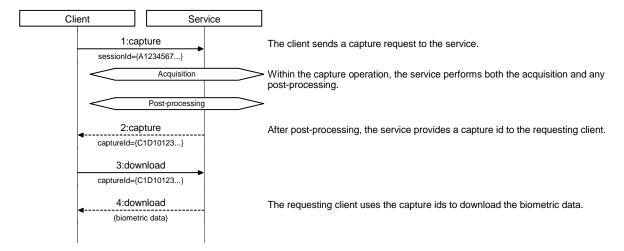


Figure 9. Including post-processing in the capture operation means downloads are immediately available when capture completes. Unless specified, the status of all returned operations is **success**.

In the second method, post-processing *may* be performed by the web service *after* the capture operation returns. Capture ids are still returned to the client, but are in an intermediate state. This exposes a window of time in which the capture is complete, but the biometric data is not yet ready for retrieval or download. Data-related operations (*download*, *get download info*, and *thrifty download*) performed within this window return a preparingDownload status to clients to indicate that the captured data is currently in an intermediate state—captured, but not yet ready for retrieval.

EXAMPLE: Figure 10 illustrates an example of a <u>capture</u> operation with separate post-processing. Returning to the example of the fingerprint scanner that transforms a raw biometric sample into a template after acquisition, assume that the service performs templitiazation after capture returns. During post-processing, requests for the captured data return preparingDownload, but the sensor itself is available for another capture operation.

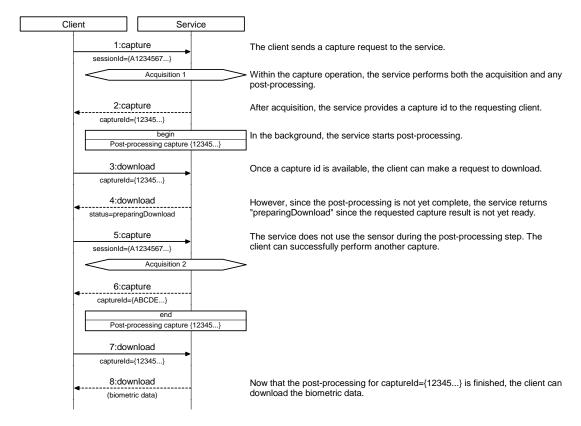


Figure 10. Example of capture with separate post-acquisition processing that does involve the target biometric sensor. Because the post-acquisition processing does not involve the target biometric sensor, it is available for sensor operations. Unless specified, the status of all returned operations is **success**.

Services with an independent post-processing step *should* perform the post-processing on an independent unit of execution (e.g., a separate thread, or process). However, post-processing *may* include a sensor operation, which would interfere with incoming sensor requests.

EXAMPLE: Figure 11 illustrates another variation on a <u>capture</u> operation with separate post-processing. Return to the digital camera example, but assume that it is a physically separate implementation and capture operation returns immediately after acquisition. The service also has a post-acquisition process that downloads the image data from the camera to a computer. Like the previous example, during post-processing, requests for the captured data return preparingDownload. However, the sensor is *not* available for additional operations because the post-processing step requires complete control over the camera to transfer the images to the host machine: preparing them for download.

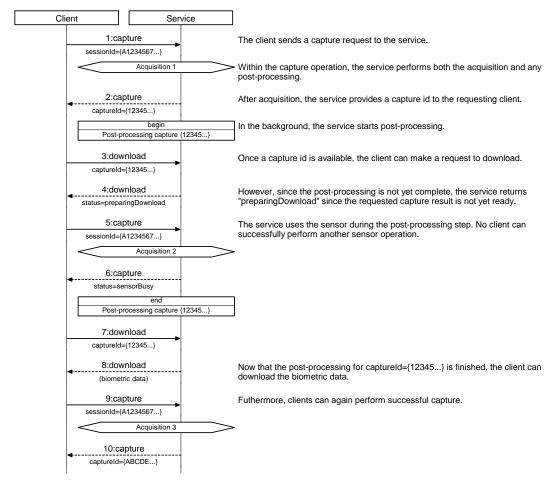


Figure 11. Example of capture with separate post-acquisition processing that does involve the target biometric sensor. Because the post-acquisition processing does not involve the target biometric sensor, it is available for sensor operations. Unless specified, the status of all returned operations is **success**.

Unless there is an advantage to doing so, when post-acquisition processing includes a sensor operation, implementers *should* avoid having a capture operation that returns directly after acquisition. In this case, even when the capture operation finishes, clients cannot perform a sensor operation until the post-acquisition processing is complete.

In general, implementers *should* try to combine both the acquisition and post-acquisition processing into one capture operation—particularly if the delay due to post-acquisition processing is either operationally acceptable or a relatively insignificant contributor to the combined time.

A <u>download</u> operation <u>must</u> return failure if the post-acquisition processing cannot be completed successfully. Such failures cannot be reflected in the originating <u>capture</u> operation —that operation has already returned successfully with capture ids. Services <u>must</u> eventually resolve all <u>preparingDownload</u> statuses to success or failure. Through <u>get service info</u>, a service can provide information to a client on how long to wait after capture until a <u>preparingDownload</u> is fully resolved.

5.13.2.3 Client Notification

1804

1808

1811

1812

1813

1815

1816

1817

1818

1819

1820

1821

1822

1823

1824

1825

A client that receives a preparingDownload *must* poll the service until the requested data becomes available.

However, through *get service info*, a service can provide "hints" to a client on how long to wait after capture

until data can be downloaded (§A.2.5)

5.13.3 Unique Knowledge

The <u>download</u> operation can be used to provide metadata, which <u>may</u> be unique to the service, through the metadata element. See §4 for information regarding metadata.

5.13.4 Return Values Detail

The <u>download</u> operation must return a Result according to the following constraints.

5.13.4.1 Success

Status Value success

Condition The service can provide the requested data

Required Elements status (Status, §3.10)

the literal "success"

metadata (Dictionary, §3.3)

sensor metadata as it was at the time of capture

sensorData (xs:base64Binary, [XSDPart2])

the biometric data corresponding to the requested capture id, base-64

encoded

Optional Elements None

A successful download *must* populate the Result with all of the following information:

1. The status element *must* be populated with the Status literal "success".

2. The metadata element *must* be populated with metadata of the biometric data and the configuration held by the target biometric sensor at the time of capture.

3. The sensorData element *must* contain the biometric data, base-64 encoded (xs:base64Binary), corresponding to the requested capture id.

See the usage notes for both <u>capture</u> (§5.12.2) and <u>download</u> (§5.13.2) for more detail regarding the conditions under which a service is permitted to accept or deny download requests.

5.13.4.2 Failure

Status Value failure

Condition The service cannot provide the requested data.

Required Elements status (Status, §3.10)

the literal "failure"

Optional Elements message (xs:string, [XSDPart2])

an informative description of the nature of the failure

A service might not be able to provide the requested data due to failure in post-acquisition processing, a corrupted data store or other service or storage related failure.

5.13.4.3 Invalid Id

Status Value invalidId

Condition The provided capture id is not recognized by the service.

Required Elements status (Status, §3.10)

the literal "invalidId"
badFields (StringArray, §3.7)

an array that contains the single field name, "captureId"

Optional Elements None

A capture id is invalid if it was not returned by a <u>capture</u> operation. A capture id <u>may</u> become unrecognized by the service automatically if the service automatically clears storage space to accommodate new captures (§A.3).

See §5.1.2 for general information on how services *must* handle parameter failures.

5.13.4.4 Bad Value

1830

1831

1832

Status Value badValue

Condition The provided capture id is not a well-formed UUID.

Required Elements status (Status, §3.10)

the literal "badValue" badFields (StringArray, §3.7)

an array that contains the single field name, "captureId"

Optional Elements None

See §5.1.2 for general information on how services *must* handle parameter failures.

5.13.4.5 Preparing Download

Status Value preparingDownload

Condition The requested data cannot be provided because the service is currently

performing a post-acquisition process—i.e., preparing it for download

Required Elements status (Status, §3.10)

the literal "preparingDownload"

Optional Elements None

See the usage notes for both <u>capture</u> (§5.12.2) and <u>download</u> (§5.13.2) for full detail.

1835

1836

1837

1838

1839

1840

1841

1844

1845

1846

1847

1848

5.14 Get Download Info

Description	Get only the metadata associated with a particular capture
URL Template	/download/{captureId}/info
HTTP Method	GET
URL Parameters	{captureId} (UUID, §3.2) Identity of the captured data to query
Input Payload	Not applicable
Idempotent	Yes
Sensor Operation	No

5.14.1 Result Summary

success	status="success" metadata=sensor configuration at the time of capture
failure	status="failure" message*=informative message describing failure
invalidId	status="invalidId" badFields={"captureId"} (StringArray, §3.7)
badValue	status="badValue" badFields={"captureId"} (StringArray, §3.7)
preparingDownload	status="preparingDownload"

5.14.2 Usage Notes

Given the potential large size of some biometric data the <u>get download info</u> operation provides clients with a way to get information about the biometric data without needing to transfer the biometric data itself. It is logically equivalent to the <u>download</u> operation, but without any sensor data. Therefore, unless detailed otherwise, the usage notes for <u>download</u> (§5.14.2) also apply to <u>get download info</u>.

5.14.3 Unique Knowledge

The <u>get download info</u> operation can be used to provide metadata, which <u>may</u> be unique to the service, through the metadata element. See §4 for information regarding metadata.

5.14.4 Return Values Detail

The <u>get download info</u> operation <u>must</u> return a Result according to the following constraints.

5.14.4.1 Success

_	
Status Value	success
Condition	The service can provide the requested data
Required Elements	status (Status, §3.10) the literal "success"
	metadata (Dictionary, §3.3) the sensor's configuration as it was set at the time of capture
Optional Elements	None

A successful *get download info* operation returns all of the same information as a successful *download* operation (§5.13.4.1), but without the sensor data.

1849 **5.14.4.2 Failure**

Status Value failure

Condition The service cannot provide the requested data.

Required Elements status (Status, §3.10)

the literal "failure"

Optional Elements message (xs:string, [XSDPart2])

an informative description of the nature of the failure

A service might not be able to provide the requested data due to failure in post-acquisition processing, a corrupted data store or other service or storage related failure.

5.14.4.3 Invalid Id

1852

1857

1859

1860

Status Value invalidId

Condition The provided capture id is not recognized by the service.

Required Elements status (Status, §3.10)

the literal "invalidId"

badFields (StringArray, §3.7)

an array that contains the single field name, "captureId"

Optional Elements None

A capture id is invalid if it was not returned by a <u>capture</u> operation. A capture id <u>may</u> become unrecognized by the service automatically if the service automatically clears storage space to accommodate new captures (§A.3).

See §5.1.2 for general information on how services *must* handle parameter failures.

5.14.4.4 Bad Value

Status Value badValue

Condition The provided capture id is not a well-formed UUID.

Required Elements status (Status, §3.10)

the literal "badValue"

badFields (StringArray, §3.7)

an array that contains the single field name, "captureId"

Optional Elements None

See §5.1.2 for general information on how services *must* handle parameter failures.

5.14.4.5 Preparing Download

Status Value preparingDownload

Condition The requested data cannot be provided because the service is currently

performing a post-acquisition process—i.e., preparing it for download

Required Elements status (Status, §3.10)

the literal "preparingDownload"

Optional Elements None

See the usage notes for both *capture* (§5.12.2) and *download* (§5.13.2) for full detail.

5.15 Thrifty Download

Description	Download a compact representation of the captured biometric data suitable for preview
URL Template	<pre>/download/{captureId}/{maxSize}</pre>
HTTP Method	GET
URL Parameters	{captureId} (UUID, §3.2) Identity of the captured data to download {maxSize} (xs:string, [XSDPart2]) Content-type dependent indicator of maximum permitted download size
Input Payload	None
Idempotent	Yes
Sensor Operation	No

5.15.1 Result Summary

1862

1863

1875

1876

1877

success	status="success" metadata=minimal metadata describing the captured data (Dictionary, §3.3, §4.3.1) sensorData=biometric data (xs:base64Binary)
failure	status="failure" message*=informative message describing failure
invalidId	
badValue	status="badValue" badFields=either "captureId", "maxSize", or both (StringArray, §3.7)
unsupported	status="unsupported"
preparingDownload	status="preparingDownload"

5.15.2 Usage Notes

The <u>thrifty download</u> operation allows a client to retrieve a compact representation of the biometric data acquired during a particular capture. It is logically equivalent to the <u>download</u> operation, but provides a compact version of the sensor data. Therefore, unless detailed otherwise, the usage notes for <u>download</u> (§5.14.2) also apply to <u>get download info</u>.

The suitability of the <u>thrifty download</u> data as a biometric is implementation-dependent. For some applications, the compact representation *may* be suitable for use within a biometric algorithm; for others, it may only serve the purpose of preview.

For images, the maxSize parameter describes the maximum image width or height (in pixels) that the service may return; neither dimension may exceed maxSize. It is expected that servers will dynamically scale the captured data to fulfill a client request. This is not strictly necessary, however, as long as the maximum size requirements are met.

For non-images, the default behavior is to return unsupported. It is *possible* to use URL parameter maxSize as general purpose parameter with implementation-dependent semantics. (See the next section for details.)

5.15.3 Unique Knowledge

The <u>thrifty download</u> operation can be used to provide knowledge about unique characteristics to a service.

Through <u>thrifty download</u>, a service <u>may</u> (a) redefine the semantics of maxSize or (b) provide a data in a

format that does not conform to the explicit types defined in this specification (see Appendix B for content types).

5.15.4 Return Values Detail

The <u>thrifty download</u> operation must return a Result according to the following constraints.

5.15.4.1 Success

1882

1883

1884

1885

1886

1887

1888

1889

1890

1891

1892

1893

1894

1895

Status Value success

Condition The service can provide the requested data

Required Elements status (Status, §3.10)

the literal "success"

metadata (Dictionary, §3.3)

minimal representation of sensor metadata as it was at the time of capture. See §4.3.1 for information regarding minimal metadata.

sensorData (xs:base64Binary, [XSDPart2])

the biometric data corresponding to the requested capture id, base-64

encoded, scaled appropriately to the maxSize parameter.

Optional Elements None

For increased efficiency, a successful the <u>thrifty download</u> operation only returns the sensor data, and a subset of associated metadata. The metadata returned <u>should</u> be information that is absolutely essential to open or decode the returned sensor data.

5.15.4.2 Failure

Status Value	failure
Condition	The service cannot provide the requested data.
Required Elements	status (Status, §3.10)
	the literal "failure"
Optional Elements	message (xs:string, [XSDPart2])
-	an informative description of the nature of the failure

A service might not be able to provide the requested data due to a corrupted data store or other service or storage related failure.

5.15.4.3 Invalid Id

J.IJ.T.J IIIValia la	
Status Value	invalidId
Condition	The provided capture id is not recognized by the service.
Required Elements	status (Status, §3.10)
	the literal "invalidId"
	badFields (StringArray, §3.7)
	an array that contains the single field name, "captureId"
Optional Elements	None

A capture id is invalid if it does not correspond to a <u>capture</u> operation. A capture id <u>may</u> become unrecognized by the service automatically if the service automatically clears storage space to accommodate new captures (§A.3).

See §5.1.2 for general information on how services *must* handle parameter failures.

1896 **5.15.4.4 Bad Value**

Status Value badValue

Condition The provided capture id is not a well-formed UUID.

Required Elements status (Status, §3.10)

the literal "badValue"

badFields (StringArray, §3.7)

an array that contains one or both of the following fields:"captureId" if the provided session id not well-formed

"maxSize" if the provided maxSize parameter is not well-formed

Optional Elements None

See §5.1.2 for general information on how services *must* handle parameter failures.

5.15.4.5 Unsupported

Status Value unsupported

Condition The service does not support thrifty download,

Required Elements status (Status, §3.10)

the literal "unsupported"

Optional Elements None

Services that capture biometrics that are not image-based *should* return unsupported.

5.15.4.6 Preparing Download

Status Value preparingDownload

Condition The requested data cannot be provided because the service is currently

performing a post-acquisition process—i.e., preparing it for download

Required Elements status (Status, §3.10)

the literal "preparingDownload"

Optional Elements None

Like <u>download</u>, the availability of <u>thrifty download</u> data <u>may</u> also be affected by the sequencing of post-acquisition processing. See §5.13.2.2 for detail.

1903

1901

1902

1897

1898

1899

5.16 Cancel

Description	Cancel the current sensor operation
URL Template	/cancel/{sessionId}
HTTP Method	POST
URL Parameters	{sessionId} (UUID, §3.2) Identity of the session requesting cancellation
Input Payload	None
Idempotent	Yes
Sensor Operation	Yes

5.16.1 Result Summary

success	status="success"
failure	status="failure" message*=informative message describing failure
invalidId	status="invalidId"
lockNotHeld	status="lockNotHeld"
lockHeldByAnother	status="lockHeldByAnother"
badValue	<pre>status="badValue" badFields={"sessionId"}</pre>

5.16.2 Usage Notes

The <u>cancel</u> operation stops any currently running sensor operation; it has no effect on non-sensor operations. If cancellation of an active sensor operation is successful, <u>cancel</u> operation receives a <u>success</u> result, while the canceled operation receives a <u>canceled</u> (or <u>canceledWithSensorFailure</u>) result. As long as the operation is canceled, the <u>cancel</u> operation itself receives a <u>success</u> result, regardless if cancellation caused a sensor failure. In other words, if cancellation caused a fault within the target biometric sensor, as long as the sensor operation has stopped running, the <u>cancel</u> operation is considered to be successful.


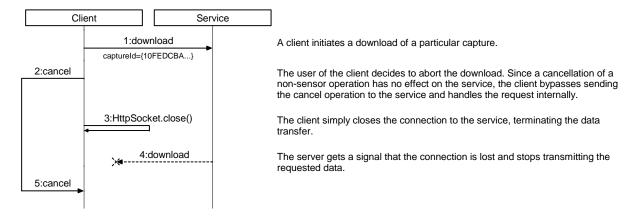


Figure 12. Example sequence of events for a client initially requesting a capture followed by a cancellation request.

All services *must* provide cancellation for all sensor operations.

5.16.2.1 Canceling Non-Sensor Operations

Clients are responsible for canceling all non-sensor operations via client-side mechanisms only. Cancellation of sensor operations requires a separate service operation, since a service *may* need to "manually" interrupt a busy sensor. A service that had its client terminate a non-sensor operation would have no way to easily determine that a cancellation was requested.



1924

1925

1927

1928

1929

1931

1933

1934

1935

1937

1938

1939

1940

1941

1942

1943

1944

1945

Figure 13. Cancellations of non-sensor operations do not require a cancel operation to be requested to the service. An example of this is where a client initiates then cancels a download operation.

5.16.2.2 Cancellation Triggers

Typically, the client that originates the sensor operation to be cancelled also initiates the cancellation request. Because WSBD operations are performed synchronously, cancellations are typically initiated on an separate unit of execution such as an independent thread or process.

Notice that the only requirement to perform cancellation is that the *requesting* client hold the service lock. It is *not* a requirement that the client that originates the sensor operation to be canceled also initiates the cancellation request.

Therefore, as discussed in it is *possible* that a client *may* cancel the sensor operation initiated by another client. This occurs if a peer client (a) manages to steal the service lock before the sensor operation is completed, or (b) is provided with the originating client's session id.

A service might also *self-initiate* cancellation. In normal operation, a service that does not receive a timely response from a target biometric sensor would return sensorTimeout. However, if the service's internal timeout mechanism fails, a service *may* initiate a cancel operation itself. Implementers *should* use this as a "last resort" compensating action.

In summary, clients should be designed to not expect to be able to match a cancelation notification to any specific request or operation.

5.16.3 Unique Knowledge

As specified, the <u>cancel</u> operation cannot be used to provide or obtain knowledge about unique characteristics of a client or service.

5.16.4 Return Values Detail

The <u>cancel</u> operation <u>must</u> return a Result according to the following constraints.

5.16.4.1 Success

Status Value	success
Condition	The service successfully canceled the sensor operation
Required Elements	status
<u>-</u>	must be populated with the Status literal "success"

Optional Elements None

See the usage notes for *capture* (§5.12.2) and *download* (§5.13.2) for full detail.

1947 **5.16.4.2 Failure**

1948

1949

1950

1955

1956

1957

1958

1959

Status Value failure

Condition The service could not cancel the sensor operation

Required Elements status (Status, §3.10)

must be populated with the Status literal "failure"

Optional Elements message (xs:string, [XSDPart2])

an informative description of the nature of the failure

Services *should* try to return failure in a timely fashion—there is little advantage to a client if it receives the cancellation failure *after* the sensor operation to be canceled completes.

5.16.4.3 Invalid Id

Status Value invalidId

Condition The provided session id is not recognized by the service.

Required Elements status (Status, §3.10)

the literal "invalidId"

badFields (StringArray, §3.7)

an array that contains the single field name, "sessionId"

Optional Elements None

A session id is invalid if it does not correspond to an active registration. A session id *may* become

unregistered from a service through explicit unregistration or triggered automatically by the service due to

inactivity (§5.4.4.1).

See §5.1.2 for general information on how services *must* handle parameter failures.

5.16.4.4 Lock Not Held

Status Value lockNotHeld

Condition The service could cancel the operation because the requesting client does not

hold the lock.

Required Elements status (Status, §3.10)

the literal "lockNotHeld"

Optional Elements None

Sensor operations require that the requesting client holds the service lock.

5.16.4.5 Lock Held by Another

Status Value lockHeldByAnother

Condition The service could not cancel the operation because the lock is held by another

client.

Required Elements status (Status, §3.10)

the literal "lockHeldByAnother"

Optional Elements None

5.16.4.6 Bad Value

Status Value badValue

Condition The provided session id is not a well-formed UUID.

Required Elements status (Status, §3.10)

the literal "badValue"

badFields (StringArray, §3.7)

an array that contains the single field name, "sessionId"

Optional Elements None

1960

See §5.1.2 for general information on how services *must* handle parameter failures.

1964

1965

1966

1967

1969

1970

1971

1972

1973

1974

1975

1976

1977

1978

1979

1980

1981

1982

1983

1984

1985

Appendix A Parameter Details

- This appendix details the individual parameters available from a *get service info* operation. For each parameter, the following information is listed:
 - The formal parameter name
 - The expected data type of the parameter's value
 - If a the service is required to implement the parameter

A.1 Connections

The following parameters describe how the service handles session lifetimes and registrations.

A.1.1 Last Updated

Formal Name	lastUpdated
Data Type	xs:dateTime [XSDPart2]
Required	Yes

This parameter provides a timestamp of when the service last *updated* the common info parameters (this parameter not withstanding). The timestamp *must* include time zone information. Implementers *should* expect clients to use this timestamp to detect if any cached values of the (other) common info parameters *may* have changed.

A.1.2 Inactivity Timeout

Formal Name	inactivityTimeout
Data Type	xs:nonNegativeInteger [XSDPart2]
Required	Yes

This parameter describes how long, in *seconds*, a session *may* be inactive before it *may* be automatically closed by the service. A value of '0' indicates that the service never drops sessions due to inactivity.

Inactivity time is measured *per session*. Services *must* measure it as the time elapsed between (a) the time at which a client initiated the session's most recent operation and (b) the current time. Services *must* only use the session id to determine a session's inactivity time. For example, a service does not maintain different inactivity timeouts for requests that use the same session id, but originate from two different IP addresses. Services *may* wait longer than the inactivity timeout to drop a session, but *must not* drop inactive sessions any sooner than the inactivityTimeout parameter indicates.

A.1.3 Maximum Concurrent Sessions

Formal Name	maximumConcurrentSessions
Data Type	xs:positiveInteger [XSDPart2]
Required	Yes

This parameter describes the maximum number of concurrent sessions a service can maintain. Upon startup, a service *must* have zero concurrent sessions. When a client registers successfully (§5.3), the service increases

1987

1988

1989

1990

1991

1992

1993

1994

1996

1997

1998

1999

2000

2002

2003

2004

2005

2007

2008

2011

its count of concurrent sessions by one. After successful unregistration (§5.4), the service decreases its count of concurrent sessions by one

Least Recently Used (LRU) Sessions Automatically Dropped A.1.4

autoDropLRUSessions Formal Name Data Type xs:boolean [XSDPart2]

Required Yes

This parameter describes whether or not the service automatically unregisters the least-recently-used session when the service has reached its maximum number of concurrent sessions. If true, then upon receiving a registration request, the service may drop the least-recently used session if the maximum number of concurrent sessions has already been reached. If false, then any registration request that would cause the service to exceed its maximum number of concurrent sessions results in failure.

A.2 Timeouts

Clients should not block indefinitely on any operation. However, since different services may differ significantly in the time they require to complete an operation, clients require a means to determine appropriate timeouts. The timeouts in this subsection describe how long a service waits until the service either returns sensorTimeout or initiates a service-side cancellation (§5.16.2.1). Services may wait longer than the times reported here, but, (under normal operations) must not report a sensorTimeout or initiate a cancellation before the reported time elapses. In other words, a client should be able to use these timeouts to help determine a reasonable upper bound on the time required for sensor operations.

Note that these timeouts do not include any round-trip and network delay—clients should add an additional window to accommodate delays unique to that particular client-server relationship.

A.2.1 **Initialization Timeout**

Formal Name initializationTimeout Data Type xs:positiveInteger [XSDPart2] Required

This parameter describes how long, in *milliseconds*, a service will wait for a target biometric sensor to perform initialization before it returns sensorTimeout (§5.9.4.10) or initiates a service-side cancellation (§5.16.2.1).

A.2.2 Get Configuration Timeout

Formal Name getConfigurationTimeout Data Type xs:positiveInteger [XSDPart2] Required

This parameter describes how long, in milliseconds, a service will wait for a target biometric sensor to retrieve its configuration before it returns sensorTimeout (§5.10.4.12) or initiates a service-side cancellation (§5.16.2.1).

A.2.3 **Set Configuration Timeout**

Formal Name setConfigurationTimeout Data Type xs:positiveInteger [XSDPart2] **Required** Yes

This parameter describes how long, in *milliseconds*, a service will wait for a target biometric sensor to set its configuration before it returns sensorTimeout (§5.11.4.11) or initiates a service-side cancellation (§5.16.2.1).

A.2.4 Capture Timeout

2014

2018

2019

2020

2023

2024

2026

2027

2028

2029

2030

2031

Formal Name captureTimeout
Data Type xs:positiveInteger [XSDPart2]
Required Yes

This parameter describes how long, in *milliseconds*, a service will wait for a target biometric sensor to perform biometric acquisition before it returns sensorTimeout (§5.11.4.11) or initiates a service-side cancellation (§5.16.2.1).

A.2.5 Post-Acquisition Processing Time

Formal Name postAcquisitionProcessingTime
Data Type xs:nonNegativeInteger [XSDPart2]
Required Yes

This parameter describes an upper bound on how long, in *milliseconds*, a service takes to perform post-acquisition processing. A client *should not* expect to be able to download captured data *before* this time has elapsed. Conversely, this time also describes how long after a capture a server is permitted to return preparingDownload for the provided capture ids. A value of zero ('ø') indicates that the service includes any post-acquisition processing within the capture operation or that no post-acquisition processing is performed.

A.2.6 Lock Stealing Prevention Period

Formal Name	lockStealingPreventionPeriod
Data Type	xs:nonNegativeInteger [XSDPart2]
Required	Yes

This parameter describes the length, in *milliseconds*, of the lock stealing prevention period (§5.6.2.2).

A.3 Storage

The following parameters describe how the service stores captured biometric data.

A.3.1 Maximum Storage Capacity

Formal Name maximumStorageCapacity
Data Type xs:positiveInteger [XSDPart2]
Required Yes

This parameter describes how much data, in bytes, the service is capable of storing.

A.3.2 Least-Recently Used Capture Data Automatically Dropped

Formal Name	lruCaptureDataAutomaticallyDropped
Data Type	xs:boolean [XSDPart2]
Required	Yes

This parameter describes whether or not the service can automatically deletes the least-recently-used capture to stay within its maximum storage capacity. If *true*, the service *may* automatically delete the least-recently

used biometric data to accommodate for new data. If *false*, then any operation that would require the service to exceed its storage capacity would fail.

A.4 Sensor

2035

2036

2037

2039

2040

The following parameters describe information about the sensor and its supporting features

A.4.1 Modality

Formal Name	modality
Data Type	xs:string [XSDPart2]
Required	Yes

This parameter describes which modality or modalities are supported by the sensor.

The following table enumerates the list of modalities, as defined in [CBEFF2010], which provides the valid values for this field.

Modality Value	Description
Scent	Information about the scent left by a subject
DNA	Information about a subject's DNA
Ear	A subject's ear image
Face	An image of the subject's face, either in two or three dimensions
Finger	An image of one of more of the subject's fingerprints
Foot	An image of one or both of the subject's feet.
Vein	Information about a subject's vein pattern
HandGeometry	The geometry of an subject's hand
Iris	An image of one of both of the subject's irises
Retina	An image of one or both of the subject's retinas
Voice	Information about a subject's voice
Gait	Information about a subject's gait or ambulatory movement
Keystroke	Information about a subject's typing patterns
LipMovement	Information about a subject's lip movements
SignatureSign	Information about a subject's signature or handwriting

A.4.2 Submodality

Formal Name	submodality
Data Type	xs:string[XSDPart2]
Required	Yes

This parameter describes which submodalities are supported by the sensor.

2043

2041

Appendix B Content Type Data

This appendix contains a catalog of content types for use in conformance profiles and parameters.

B.1 General Type

application/xml	Extensible Markup Language (XML) [XML]	
text/xml	Extensible Markup Language (XML) [XML]	
text/plain	Plaintext [RFC2046]	

2048

2049

2045

2046

2047

B.2 Image Formats

Refer to **[CTypeImg]** for more information regarding a registered image type.

image/x-ms-bmp	Windows OS/2 Bitmap Graphics [BMP]
image/jpeg	Joint Photographics Experts Group [JPEG]
image/png	Portable Network Graphics [PNG]
image/tiff	Tagged Image File Format [TIFF]
image/x-wsq	Wavelet Scalar Quantization (WSQ) [WSQ]

2051

2052

B.3 Video Formats

2053 Refer to **[CTypeVideo]** for more information regarding a registered video type.

video/h264	H.264 Video Compression [H264]
video/mpeg	Moving Pictures Experts Group [MPEG]

2054

2055

B.4 General Biometric Formats

x-biometric/x-ansi-nist-itl-2000	Information Technology: American National Standard for Information Systems—Data Format for the Interchange of Fingerprint, Facial, & Scar Mark & Tattoo (SMT) Information [AN2K]
x-biometric/x-ansi-nist-itl-2007	Information Technology: American National Standard for Information Systems—Data Format for the Interchange of Fingerprint, Facial, & Other Biometric Information – Part 1 [AN2K7]
x-biometric/x-ansi-nist-itl-2008	Information Technology: American National Standard for Information Systems—Data Format for the Interchange of Fingerprint, Facial, & Other Biometric Information – Part 2: XML Version [AN2K8]
x-biometric/x-ansi-nist-itl-2011	Information Technology: American National Standard for Information Systems—Data Format for the Interchange of Fingerprint, Facial & Other Biometric Information [AN2K11]
x-biometric/x-cbeff-2010	Common Biometric Exchange Formats Framework with Support for Additional Elements [CBEFF2010]

2057 B.5 ISO / Modality-Specific Formats

x-biometric/x-iso-19794-2-05	Finger Minutiae Data [BDIF205]
x-biometric/x-iso-19794-3-06	Finger Pattern Spectral Data [BDIF306]
x-biometric/x-iso-19794-4-05	Finger Image Data [BDIF405]
x-biometric/x-iso-19794-5-05	Face Image Data [BDIF505]
x-biometric/x-iso-19794-6-05	Iris Image Data [BDIF605]
x-biometric/x-iso-19794-7-07	Signature/Sign Time Series Data [BDIF707]
x-biometric/x-iso-19794-8-06	Finger Pattern Skeletal Data [BDIF806]
x-biometric/x-iso-19794-9-07	Vascular Image Data [BDIF907]
x-biometric/x-iso-19794-10-07	Hand Geometry Silhouette Data [BDIF1007]

Appendix C XML Schema

```
<?xml version="1.0"?>
             <xs:schema xmlns:wsbd="urn:oid:2.16.840.1.101.3.9.3.0"</pre>
2061
2062
                        xmlns:xs="http://www.w3.org/2001/XMLSchema"
2063
                        targetNamespace="urn:oid:2.16.840.1.101.3.9.3.0"
2064
                        elementFormDefault="qualified">
2065
2066
               <xs:element name="configuration" type="wsbd:Dictionary" nillable="true"/>
2067
               <xs:element name="result" type="wsbd:Result" nillable="true"/>
2068
2069
               <xs:complexType name="Result">
2070
                 <xs:sequence>
2071
                   <xs:element name="status" type="wsbd:Status"/>
2072
                   <xs:element name="badFields" type="wsbd:StringArray" nillable="true" minOccurs="0"/>
2073
                   <xs:element name="captureIds" type="wsbd:UuidArray" nillable="true" minOccurs="0"/>
2074
                   <xs:element name="metadata" type="wsbd:Dictionary" nillable="true" minOccurs="0"/>
2075
                   <xs:element name="message" type="xs:string" nillable="true" minOccurs="0"/>
2076
                   <xs:element name="sensorData" type="xs:base64Binary" nillable="true" minOccurs="0"/>
2077
                   <xs:element name="sessionId" type="wsbd:UUID" nillable="true" minOccurs="0"/>
2078
                 </xs:sequence>
2079
               </xs:complexType>
2080
2081
               <xs:simpleType name="UUID">
2082
                 <xs:restriction base="xs:string">
2083
                   < xs: pattern \ value = "[\da-fA-F]{8}-[\da-fA-F]{4}-[\da-fA-F]{4}-[\da-fA-F]{4}-[\da-fA-F]{12}"/> 
2084
                 </xs:restriction>
2085
               </xs:simpleType>
2086
2087
               <xs:simpleType name="Status">
2088
                 <xs:restriction base="xs:string">
2089
                   <xs:enumeration value="success"/>
2090
                   <xs:enumeration value="failure"/>
2091
                   <xs:enumeration value="invalidId"/>
                   <xs:enumeration value="canceled"/>
2092
2093
                   <xs:enumeration value="canceledWithSensorFailure"/>
2094
                   <xs:enumeration value="sensorFailure"/>
2095
                   <xs:enumeration value="lockNotHeld"/>
2096
                   <xs:enumeration value="lockHeldByAnother"/>
2097
                   <xs:enumeration value="initializationNeeded"/>
                   <xs:enumeration value="configurationNeeded"/>
2098
2099
                   <xs:enumeration value="sensorBusy"/>
2100
                   <xs:enumeration value="sensorTimeout"/>
2101
                   <xs:enumeration value="unsupported"/>
2102
                   <xs:enumeration value="badValue"/>
```

```
2103
                   <xs:enumeration value="noSuchParamter"/>
2104
                   <xs:enumeration value="preparingDownLoad"/>
2105
                 </xs:restriction>
2106
               </xs:simpleType>
2107
2108
               <xs:complexType name="Array">
2109
                 <xs:sequence>
2110
                  <xs:element name="element" type="xs:anyType" nillable="true" minOccurs="0" maxOccurs="unbounded"/>
2111
                 </xs:sequence>
2112
               </xs:complexType>
2113
2114
               <xs:complexType name="StringArray">
2115
                 <xs:sequence>
2116
                  <xs:element name="element" type="xs:string" nillable="true" minOccurs="0" maxOccurs="unbounded"/>
2117
                 </xs:sequence>
2118
               </xs:complexType>
2119
2120
               <xs:complexType name="UuidArray">
2121
                 <xs:sequence>
2122
                  <xs:element name="element" type="wsbd:UUID" nillable="true" minOccurs="0" maxOccurs="unbounded"/>
2123
                 </xs:sequence>
2124
               </xs:complexType>
2125
2126
               <xs:complexType name="Dictionary">
2127
                 <xs:seauence>
2128
                  <xs:element name="item" minOccurs="0" maxOccurs="unbounded">
2129
                    <xs:complexType>
2130
                       <xs:sequence>
                         <xs:element name="key" type="xs:string" nillable="true"/>
2131
2132
                         <xs:element name="value" type="xs:anyType" nillable="true"/>
2133
                       </xs:sequence>
2134
                    </xs:complexType>
2135
                  </xs:element>
2136
                 </xs:sequence>
2137
               </xs:complexType>
2138
2139
               <xs:complexType name="Parameter">
2140
                 <xs:sequence>
2141
                  <xs:element name="name" type="xs:string" nillable="true"/>
2142
                  <xs:element name="type" type="xs:QName" nillable="true"/>
2143
                  <xs:element name="readOnly" type="xs:boolean" minOccurs="0"/>
2144
                  <xs:element name="supportsMultiple" type="xs:boolean" minOccurs="0"/>
2145
                   <xs:element name="defaultValue" type="xs:anyType" nillable="true"/>
                  <xs:element name="allowedValues" nillable="true" minOccurs="0">
2146
2147
                    <xs:complexType>
2148
                       <xs:sequence>
                         <xs:element name="allowedValue" type="xs:anyType" nillable="true" minOccurs="0" maxOccurs="unbounded"/>
2149
2150
                       </xs:sequence>
2151
                     </xs:complexType>
```

```
2152
                  </xs:element>
2153
                </xs:sequence>
2154
              </xs:complexType>
2155
2156
              <xs:complexType name="Range">
2157
                <xs:sequence>
2158
                  <xs:element name="minimum" type="xs:anyType" nillable="true" minOccurs="0"/>
2159
                  <xs:element name="maximum" type="xs:anyType" nillable="true" minOccurs="0"/>
2160
                  <xs:element name="minimumIsExclusive" type="xs:boolean" nillable="true" minOccurs="0"/>
2161
                  <xs:element name="maximumIsExclusive" type="xs:boolean" nillable="true" minOccurs="0"/>
2162
                </xs:sequence>
2163
              </xs:complexType>
2164
              <xs:complexType name="Resolution">
2165
2166
                <xs:sequence>
2167
                  <xs:element name="width" type="xs:decimal"/>
2168
                  <xs:element name="height" type="xs:decimal"/>
2169
                  <xs:element name="unit" type="xs:string" nillable="true" minOccurs="0"/>
                </xs:sequence>
2170
2171
              </xs:complexType>
2172
            </xs:schema>
```

Appendix D Acknowledgments

The authors thank the following individuals and organizations for their participation in the creation of this specification.

2176	Biometric Standards Working Group, Department of Defense
2177	Tod Companion, Science & Technology Directorate, Department of Homeland Security
2178	Bert Coursey, Science & Technology Directorate, Department of Homeland Security
2179	Nick Crawford, Government Printing Office
2180	Donna Dodson, Information Technology Laboratory, National Institute of Standards and Technology
2181	Valerie Evanoff, Biometric Center of Excellence, Federal Bureau of Investigation
2182	Rhonda Farrell, Booz Allen Hamilton
2183	Michael Garris, Information Technology Lab, National Institute of Standards and Technology
2184	Dwayne Hill, Biometric Standards Working Group, Department of Defense
2185	Rick Lazarick, Computer Sciences Corporation
2186	John Manzo, Biometric Center of Excellence, Federal Bureau of Investigation
2187	Scott Swann, Federal Bureau of Investigation
2188	Ashit Talukder, Information Technology Lab, National Institute of Standards and Technology
2189	Cathy Tilton, Daon Inc.
2190	Ryan Triplett, Biometric Standards Working Group, Department of Defense
2191	Bradford Wing, Information Technology Lab, National Institute of Standards and Technology

2192 Appendix E Revision History

Release	Changeset
Draft 0	Initial release. Operations and data types are well defined, but detailed documentation is not yet complete. Appendixes (metadata, conformance, and security profiles) are not yet written.
Draft 1	Second release. Made significant improvements based on public comment. Removed 'Detailed Info' and augmented 'Get Content Type' into 'Get Download Info.' Detailed operation documentation is complete, but appendixes still need work.
Draft 2	Third release. Made significant improvements based on comments provided by Department of Defense. Added section related to 'Metadata'. Modified WsbdResult to combine common fields into a single metadata field. Added WsbdRange and WsbdParameter types to the data dictionary.
Draft 3	Fourth release. Removed Wsbd prefix from data elements and updated affected examples. Modified Range type to include value, now RangeOrValue.
Draft 4	Candidate for first official release. Design philosophy, data dictionary, web service operations, and metadata are described.