# The 411 on Patenting It Yourself NCET2 Webinar

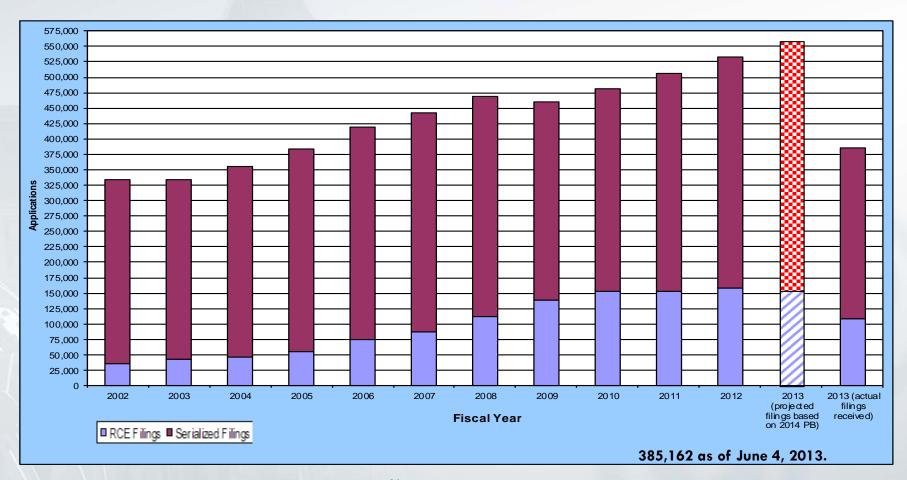


### **Elizabeth Dougherty**

Director of Inventor Education,
Outreach, and Recognition
July 31, 2013



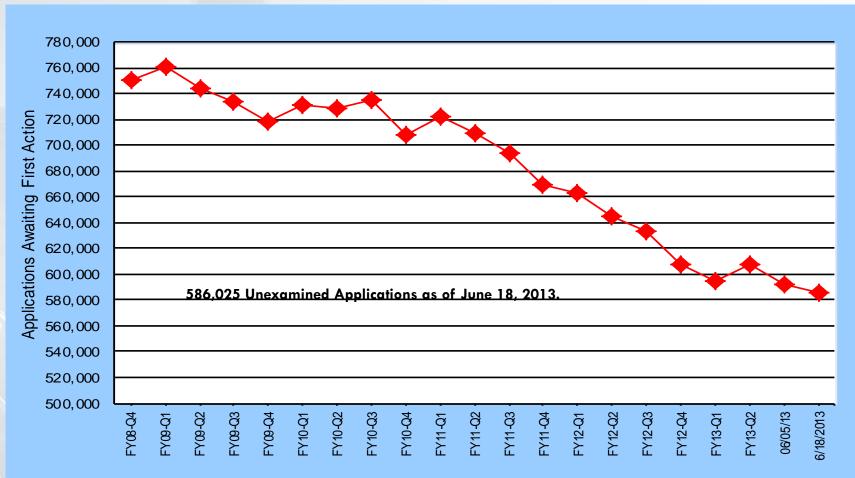
# Total Serialized and RCE Filings FY 2002 – FY 2013 (through June 4)



FY 2013 Target based on FY 14 President's Budget model (5% Projected Growth over FY 2012). Serialized filings in FY 2013 are projected to grow 7.2% over FY 2012. RCE filings are projected to have negative growth of -0.8%, compared to FY 2012.

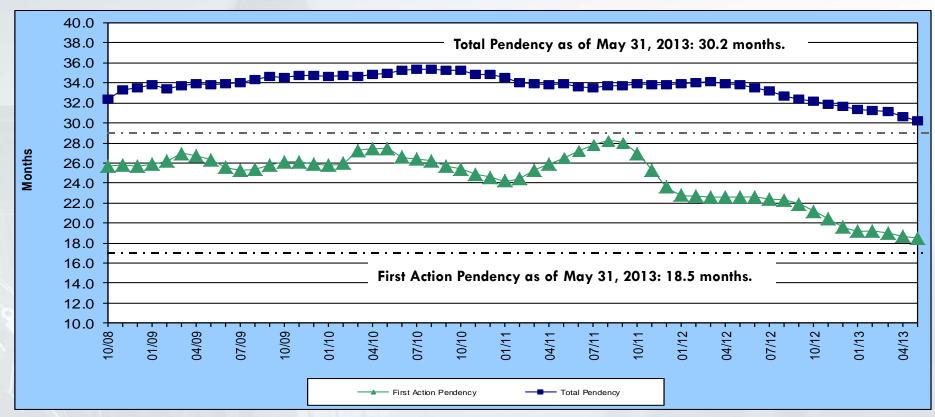


# Unexamined Patent Application Backlog FY 2009 – FY 2013 (through June 18th)





# First Action Pendency and Total Pendency FY 2009 – FY 2013 (through May)



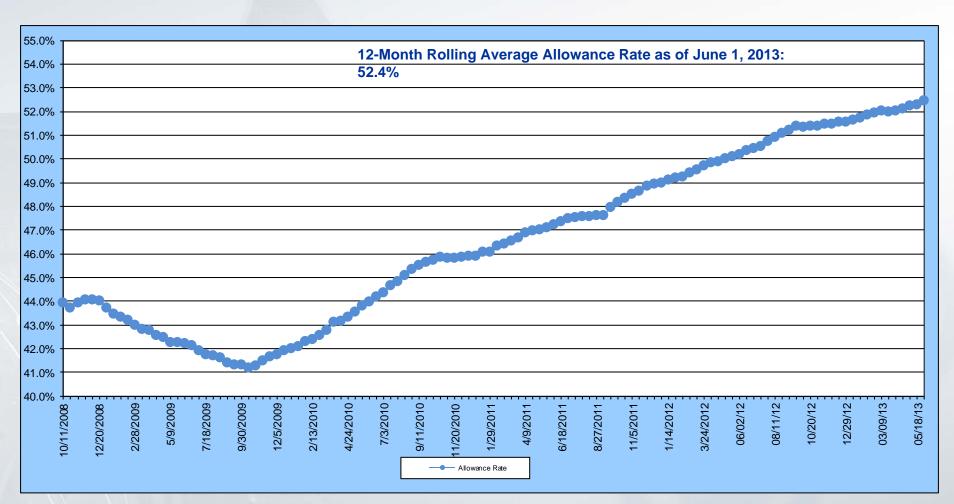
Average Total Pendency FY 2012 Target: 34.7 months. Actual result: 32.4 months. Average First Action Pendency FY 2012 Target: 22.5 months. Actual result: 21.9 months. FY 2013 Targets:

**Average First Action Pendency: 17.3 months.** 

**Average Total Pendency: 29.6 Months.** 

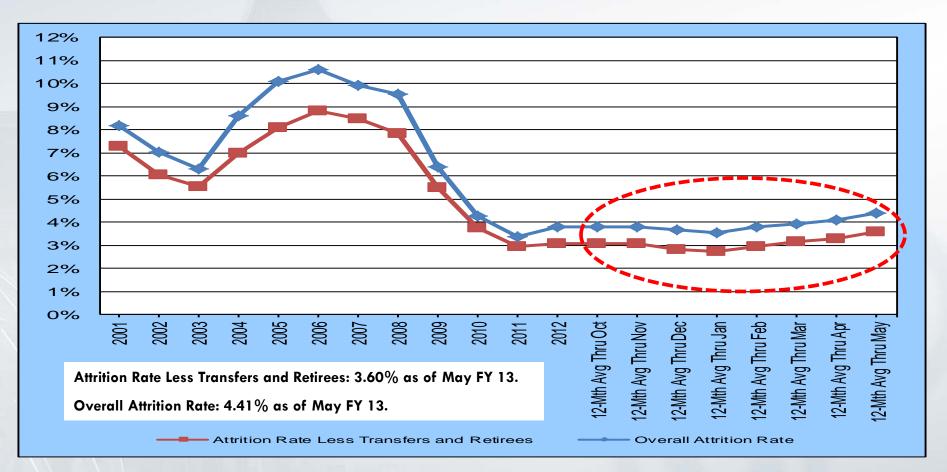


### 12-Month Rolling Average Allowance Rate, by Bi-Week FY 2009 – FY 2013 (through June 1)





# 12-Month Rolling Average UPR Examiner Attrition Rate Less Transfers and Retirees and Overall Attrition Rate FY 2001 – FY2013 (through May)





## **Patent Staffing**

9,582 total Patents Employees (as of 6/1/13)

 7,861 UPRD Patent Examiners on Board (as of 6/18/13)

 3,762 Patent Employees Hoteling full time (as of 6/7/13)





# Best Places to Work in the Federal Government®



# **Patent Examination Overview**





## **Technology Centers**

- 1600 Biotechnology and Organic Chemistry
- 1700 Chemical Engineering/Inorganic Chemistry
- 2100 Electrical, Data Processing, Computers
- 2600 Electrical, Communications
- 2800 Semiconductors, Circuits, Optics
- 2900 Designs
- 3600 Mechanical: Construction, Transportation
- 3700 Mechanical: Games, Guns, and Tools



## Role of the Patent Examiner

- To safeguard the public interest with respect to intellectual property
- To provide direct service and assistance to customers of the office (e.g., applicants and their attorneys or agents, public searchers)
- To assist inventors in obtaining patents on new and useful inventions in a timely manner, thereby serving the public through the disclosure of new technologies.



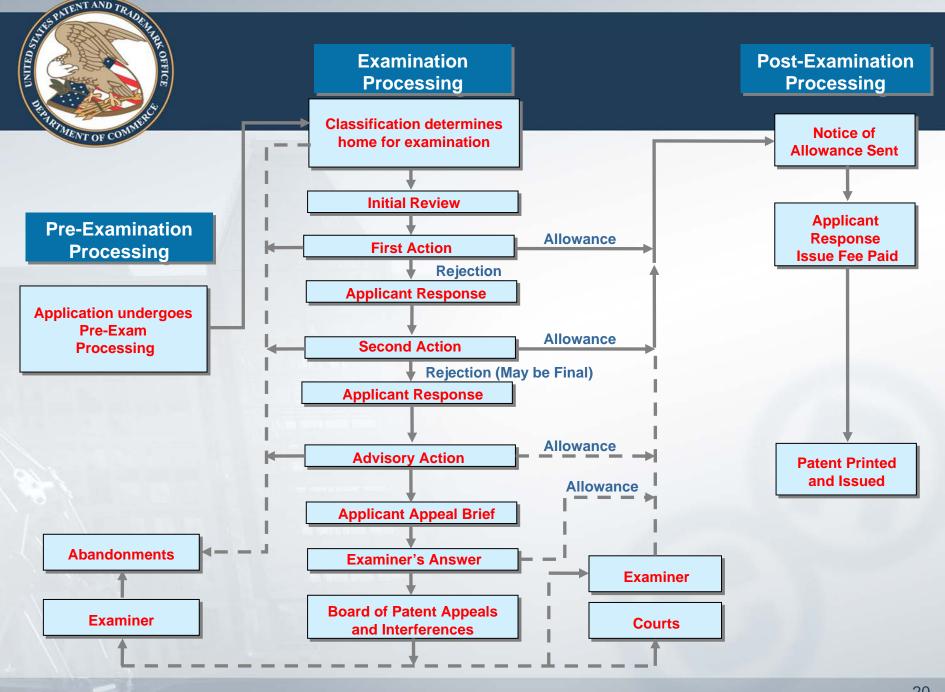
# **Duties of the Patent Examiner**

- Locate the most relevant prior art
- Determine the patentability of the claimed invention under the conditions for patentability defined by Title 35 of the United States Code
- Determine if the application meets other formal requirements established by the Office
- Clearly communicate the results of the examination to the applicant




# Patentability Determinations Made by Examiners

- Utility (35 USC 101): The claimed invention must be useful.
- Novelty (35 USC 102): The claimed invention must not have been done before.
- Non-obviousness (35 USC 103): The claimed invention must not only be different from the prior art, the differences between the claimed invention and the prior art can't be obvious.
- Enablement/written description (35 USC 112(a)): The specification must adequately describe the invention.
- Definiteness (35 USC 112(b)): The claims must be clear.
- Double patenting (judicially created doctrine): Only one patent per different invention, unless a TD is filed.





# The Goal - U.S. Patent Grant



# **Patent Initiatives for Applicants**



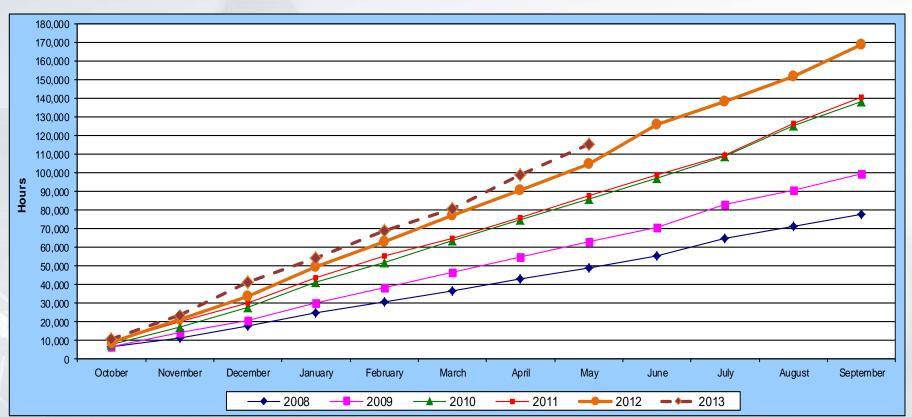


# **Micro Entity Discount**

- Entitled to a 75% discount on fees for "filing, searching, examining, issuing, appealing, and maintaining" patent applications/patents
- 2 ways to be eligible:
  - Limited income and limited number of patent filings; or
  - Employment or assignment to institution of higher education
- Must certify micro entity eligibility before paying a fee in the micro entity amount
- 1,485 UPR applications have claimed micro entity status as of May 24, 2013



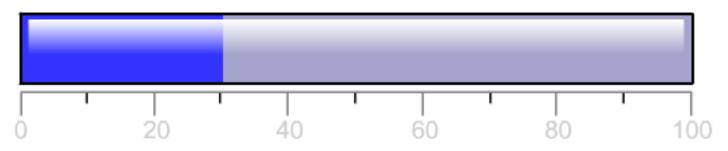
# Interview Time FY 2008 – FY 2013 (through May)



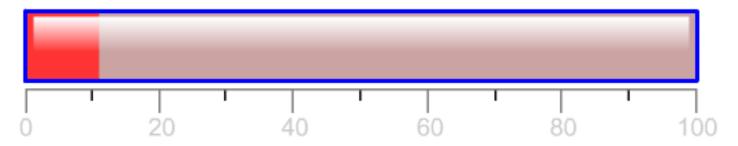
115,498 hours in FY 2013, compared with 104,818 hours in FY 2012, over the same period.



### First Action Interview Pilot



FAIP First Action allowance rate = 30.2%



First Action allowance rate in new, non-continuing applications = 11.0%

March 2013



### First Action Interview Pilot Program

#### **Application Requirements:**

- Must be a non-reissue, non-provisional utility application under 35 USC 111(a) or national stage application under 35 USC 371
- Must contain three or fewer independent claims and twenty or fewer total claims
- Must not contain any multiple dependent claims
- Must claim only a single invention
- Must not have a first Office action on the merits as of the date Applicant requests participation in program



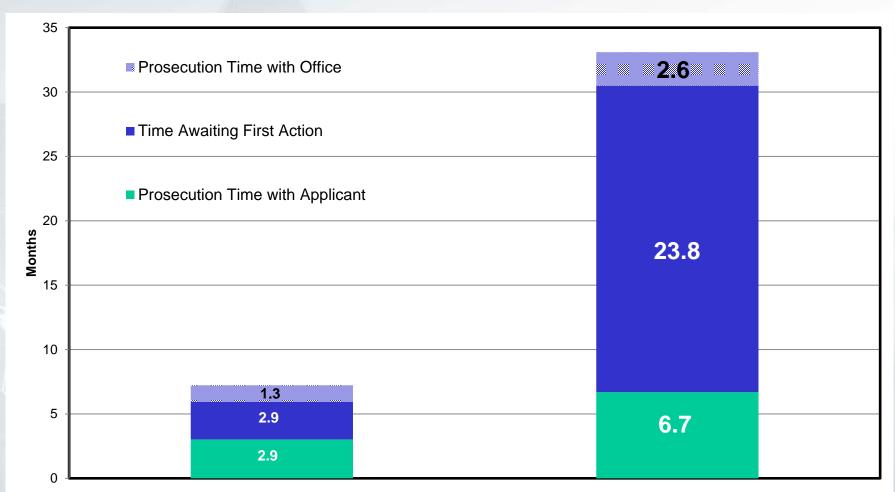
### **Prioritized Examination (Track One)**

- Available for utility, plant, and continuing patent applications and requests for continued examination
  - Not available for international, design, reissue, or provisional applications or in reexamination proceedings
- Requirements:
  - no more than 4 independent claims, 30 total claims, and no multiple dependent claims; and
  - electronically file(utility application); and
  - pay fee

Fee Prior to March 19, 2013	Current Fees
\$ 4,800/\$2,400	\$ 4,000/\$2,000/\$1,000



# Prioritized Examination (Track One) Total Pendency vs. Traditional Total Pendency





# Prioritized Examination (Track One) Statistics (through May 16, 2013)

Petitions Filed	% of Decided Petitions Granted	Average Days from Petition grant to first Office action	Average Days from Petition Grant to Final Disposition
10,085	94%	59	176

First Action Completed	Final Dispositions	Allowances	Percent of Petitions From Small Entities	Number of Micro Entity Applications
7,004	4,749	2,354	45%	18



# Track One Statistics (through June 5, 2013)

3/8/2013

Petitions Received	October	November	December	January	February	March	April	May	June	July	August	September	Total
FY 11												855	855
FY 12	390	302	285	292	371	442	457	516	436	470	517	559	5,037
FY 13	505	512	576	504	469	1,031	400	503	47				4,547

Percent of Petitions From Small Entities	Number of Micro Entity Applications	Average Days to Petition Decision	% of Decided Petitions Granted	Track One Requests Filed After RCE
46%	36	48.7	94%	594

First Actions Completed	Average Days from Petition Grant to First Office action	Final Rejections	Issues	Number of Abandonments	Number of Allowances	Average Days From Petition Grant to Allowance	Petition Grant to Final	
7,344	60.3	2,518	2,129	99	2,472	145	178	

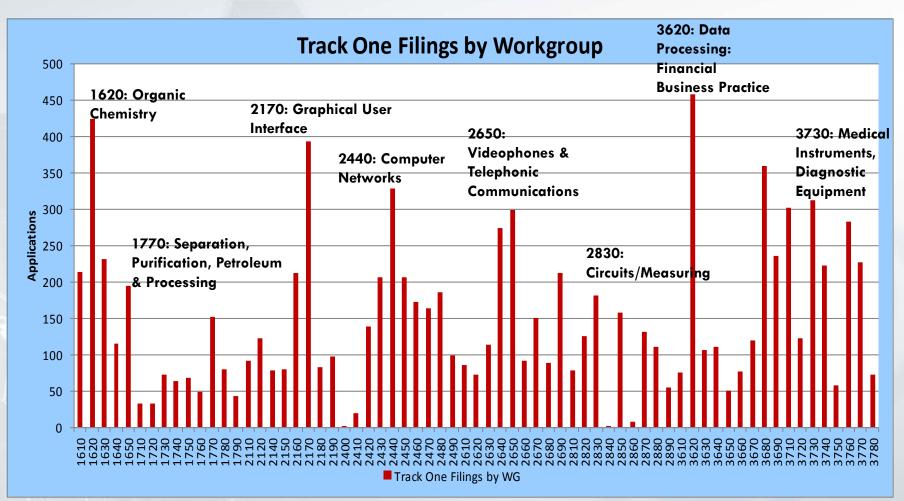
Application Without a Firs Action (days)
226

13624369

13252902



# Prioritized Examination (Track One) Filings by Workgroup





## Patent Prosecution Highway (PPH)

#### •What is PPH?

 When claims are determined to be allowable in the Office of First Filing or earlier examination, a corresponding application with corresponding claims filed in another PPH office is fast-tracked for examination

#### •What is the purpose of PPH?

 Second office can leverage the search and examination results of the first thereby avoiding duplication of work and expediting the examination process



## Patent Prosecution Highway (PPH)

- Benefits of PPH
  - Provides a useful tool to expedite prosecutions of claims toward patentability
  - Decreases costs of prosecution
  - Provides quicker patentability determinations
  - May be particularly attractive to rapidly evolving industries



### Patent Prosecution Highway (PPH)

Current U.S. PPH Programs

**Australia** Japan

**Austria** Korea

Canada Mexico

**China** Columbia

Norway Czech Republic

Denmark Nordic Patent Inst.

Russia EPO

Finland Singapore

**Germany** Spain

**Hungary** Sweden

**Iceland** Taiwan

Israel United Kingdom



### Ombudsman

 Enhances the USPTO's ability to assist applicants or their representatives with issues that arise during patent application prosecution.



Contact an Ombudsman by:

http://www.uspto.gov/patents/ombudsman.jsp



## Patent Ombudsman Program

- AIA requires a Patent Ombudsman Program to provide patent filing support and services to small business and independent inventors
- Resource for applicants that facilitates complaint-handling when applications have stalled in the examination process
- Tracks complaints to ensure each is handled expeditiously

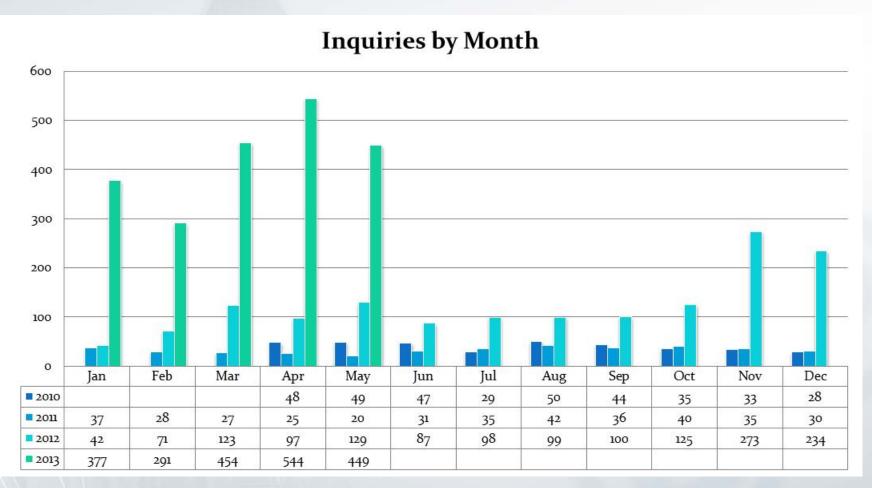


## Patent Ombudsman Program

- 1579 inquiries received in FY 2012
- Inquiries related to:
  - After Final
  - Customer Service
  - Petitions
  - Certificates of Correction
  - Application Prosecution Concerns

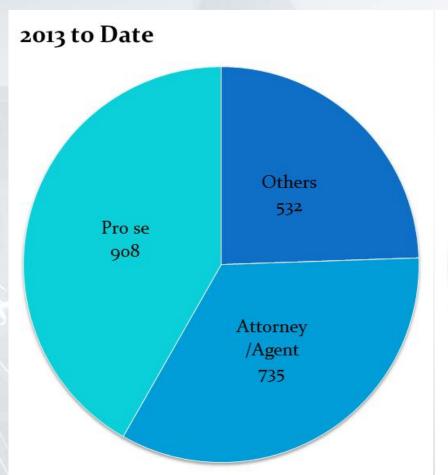


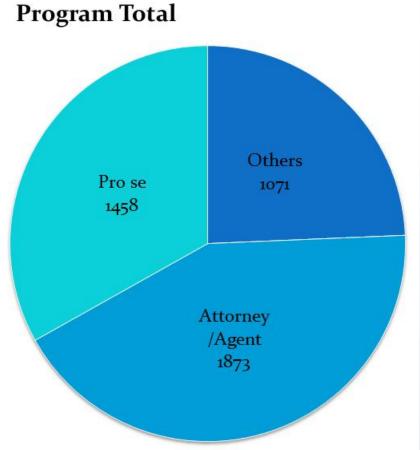
# Ombudsman Year in Review





# Ombudsman Inquiries by Type





# **Useful Tools**





# www.uspto.gov

# First Office Action Estimator

IP Assessment Tool

Data
Visualization
Center



**Patent Search** 

Inventor's Assistance

**AIA Micro site** 



# IP Assessment Tool



#### IP Awareness Assessment

The IP Awareness Assessment. developed under the joint efforts of United States Patent and Trademark Office (USPTO) and National Institute of Standards and

Technology/Manufacturing Extension Partnership (NIST/MEP), allows you to assess your intellectual property awareness. Following the completion of the assessment, you will receive a customized training material. Learn

#### Feedback

Your feedback and comments are crucial for improving the IP Awareness Assessment.

#### nventor Assistance Program

#### Important Notice

Please note that any information provided here does not constitute legal advice, but is intended to increase your IP awareness. When filing an application for obtaining specific IP rights, it is recommended that you obtain professional legal assistance. The IP Awareness Assessment contains links to external websites. USPTO does not maintain those external sites and is not responsible for the material found

Welcome to the Intellectual Property Awareness Assessment Tool. The IP Assessment includes the below five general categories, that are included in all assessments.

- IP Strategies & Best Practices
- International IP Rights
- IP Asset Tracking
   Licensing Technology to Others
- Using Technology of Others

There are five additional categories that all can take or, which may be customized through a Preassessment. These five categories include:

- Copyrights
- Design Patents
   Trademarks
- Trade Secrets
- Utility Patents

Not all businesses have all categories of IP Assets so they have an opportunity to opt out of certain categories by using the customizer or Pre-assessment or may opt to take the full assessment of ten categories containing 62 questions.

The full assessment requires about 20-30 minutes to complete. The customizer or Pre-assessment can reduce the required time by 10-15 minutes.

#### enter the IP Awareness Assessment

#### Before starting the assessment, please note:

- . Save the link for this page as a favorite/bookmark on your browser.
- In the "Internet Options" of your browser, deselect/uncheck history on exit. This will allow you to return and resume your assessment session in case you cannot finish it in one sitting. This will also allow you to access your training materials and assessment results at your convenience.
- . As you are answering the assessment questions, choose the answer that best applies to your business or circumstances as an independent inventor or individual. Where applicable, choose all the responses that apply to your situation.
- . Responses or data collected in the assessment are not stored or used by the USPTO or NIST

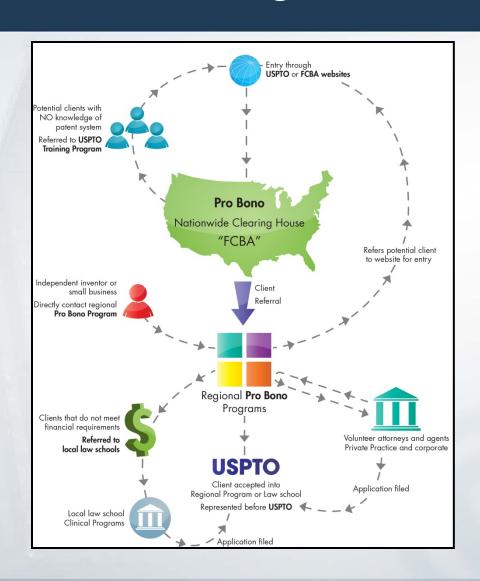


## **Useful Tools**





# Pro Bono Program





# Pro Bono Program

- Minnesota, Colorado, California, Washington DC, and Texas programs are currently up and running.
- Upcoming programs (dates listed are subject to change):
  - Massachusetts/VT/New Hampshire/Maine/Northeast NY last quarter 2013
  - New York City metropolitan area 4<sup>th</sup> quarter 2013
  - Eastern PA/Southern New Jersey/Delaware summer 2013
  - Eastern Ohio/Western PA/West Virginia/Northern Kentucky early fall 2013
  - Michigan/Western Ohio/Eastern Indiana 4<sup>th</sup> quarter 2013
  - Northern Illinois/Western Indiana/Wisconsin 4<sup>th</sup> quarter 2013
  - North Carolina/Eastern Tennessee/Southern Virginia 1<sup>st</sup> quarter 2014
  - Georgia/South Carolina/Central Tennessee 1<sup>st</sup> quarter 2014
  - Washington state/Northern Idaho/Western Montana 1<sup>st</sup> quarter 2014
  - Utah/Western Colorado/Western Wyoming/Southern Idaho late 2014
  - Florida late 2014
  - Additional areas of country 2<sup>nd</sup>/3<sup>rd</sup> quarter 2014



# **Satellite Office Program**











 Office of Innovation Development www.uspto.gov/inventors 571.272.8877 independentinventor@uspto.gov

# THANK YOU!

