### Latent Fingerprint Processing

Forensics @ NIST November 9, 2016



#### Contributors

## CSFAFE/ University of Virginia

- Sharon Kelley, JD, PhD
- Daniel Murrie, PhD
- Brandon Garrett, JD

## Houston Forensic Science Center

- Alicia Rairden, MS, CLPE
- Amy Castillo, PhD

## Objectives/Rationale

Study case processing of latent prints in large lab (HFSC)

First, gather basic information about case flow:

Frequency of verifications

Frequency with which verifications lead to changes in original examiners' conclusions

Frequency of conflict resolution

**Examiner differences** 

Later, study potential interventions, e.g.:

Implementation of blind verification

Blinding analysts to task-irrelevant information

New procedures for conflict resolution



### Baseline, descriptive data:

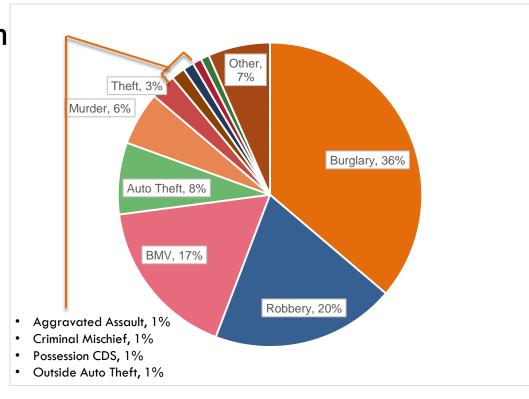
- Illustrative data regarding case flow
  - Such basic data is important, but rarely accessible
- Provides a baseline for comparison:
  - With post-intervention changes at this lab
  - With procedures at other labs
- Provides an illustration of self-study (replicable in other labs):
  - Rates of verifications and outcomes,
  - Examiner differences and conflict resolution,
  - Etc.



## CASE VOLUME AND INITIAL DECISIONS

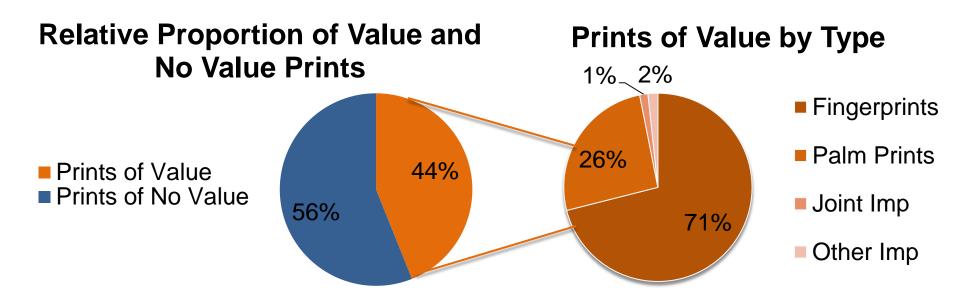
## Case Volume and Offense Type

- Case processing data over 2 Years
- Total Number of Cases: 2,536
- Offenses Range from Shoplifting to Capital Murder

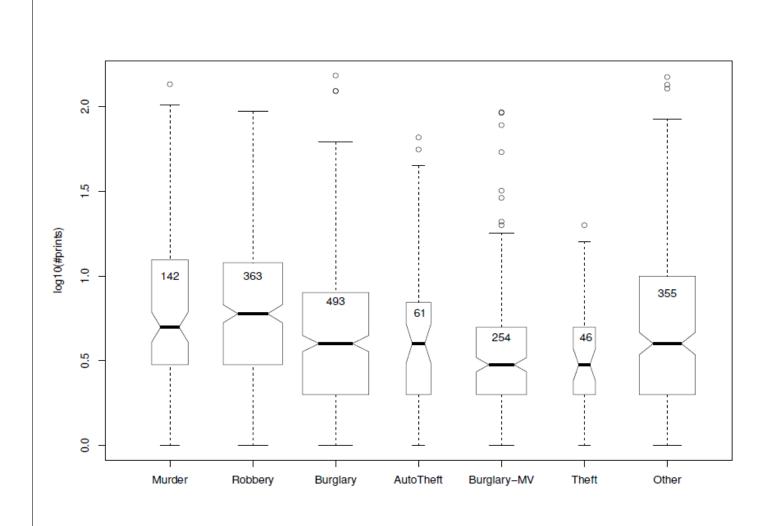


### Latent Prints Across 2,536 Cases

- Total Number of Latent Prints Analyzed: 12,363
  - Total Number of Latent Prints of Value: 5,430



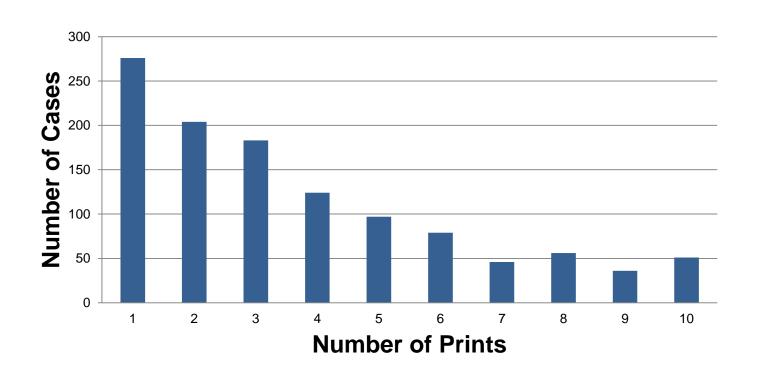
## Latent Prints by Offense Type



## Distribution of Latent Prints Across Cases

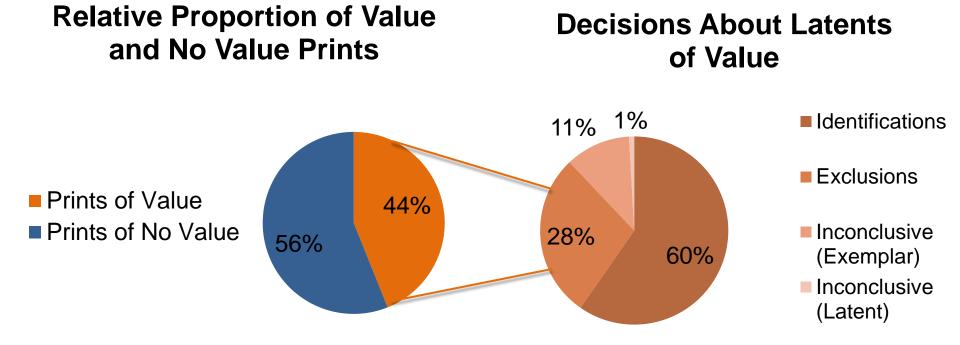
Range: 1-153 prints

Mean: 8.50 Median: 4.00 Mode: 1

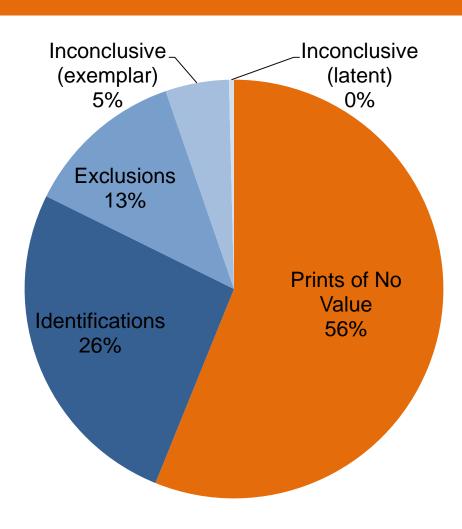


## Initial Examiner Decisions for Latents of Value

 $\times$  N = 12,363 Latent Prints



### **Overall Decisions**



# VERIFICATION AND CONSULTATION


## **Verification Policy**

- Primarily based on offense type
- Generally:
  - Violent Offenses: All decisions verified
  - Property Offenses: Only identifications verified

#### Verification and Consultation

N = 2,536 Cases

3% of all cases proceed to Consultation



7% (n = 82) of cases that have been verified proceed to Consultation

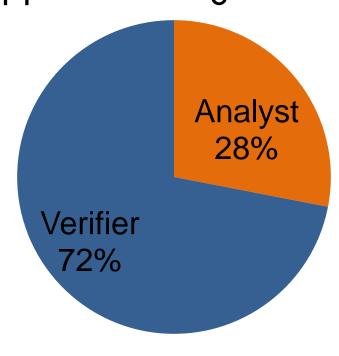
 → During Verification, analysts agree 93% of the time

#### Results of Consultation

\* 82 cases, 132 prints

Final decisions are typically those of the verifier as opposed to original

analyst



# Post-Consultation Decisions: Value/No Value

Conclusion	Frequency	Conclusion Changed During Consultation
Latent of No Value → Latent of Value	18	Yes
Latent of Value → Latent of No Value	14	Yes
Latent of Value Remains	8	No
Latent of No Value Remains	3	No

# Post-Consultation Decisions: Identification/Inconclusive/Exclusion

Conclusion	Frequency	Conclusion Changed During Consultation
Exclusion → Identification	22	Yes
Exclusion → Inconclusive	15	Yes
Identification → Inconclusive	14	Yes
Identification Remains (vs. Inconclusive)	13	No
Inconclusive → Identification	12	Yes
Inconclusive → Exclusion	10	Yes
Inconclusive Remains (vs. Identification)	2	No
Exclusion Remains (vs. Inconclusive)	1	No

## CONFLICT RESOLUTION

#### **Conflict Resolution**

#### \* 8 Cases, 10 prints

Conclusion	Frequency	Conclusion Changed During Conflict Resolution
Latent of Value → Latent of No Value	2	Yes
No Value Remains	2	No
Identification → Inconclusive	1	Yes
Identification Remains (vs. Inconclusive)	1	No
Inconclusive → Identification	2	Yes
Inconclusive Remains (vs. Identification)	1	No
Exclusion Remains (vs. Inconclusive)	1	No

## **EXAMINER DIFFERENCES**

#### **Examiner Differences**

#### \* 12 Examiners Total

Domain	Range
Years of Experience	6-28
Cases Verified	29-141 36-63%
Consultations	3-23 1-11%
Decisions Changed During Consultation	1-22 33-95%
Conflict Resolution	0-2 (Mode = 0)

#### Conclusions

#### Baseline Data → Relevant for comparisons:

- To other labs
- Post-Intervention
  - E.g., Blind Verifications

#### Verification Procedures

#### Individual differences

- Emphasis on processes that result in individual differences
- Intersection with <u>print quality</u> and <u>human factors</u> research

#### More data are needed!