

Auto-Capture Using Multi-Sampling

Jay Hajeer, Glen Ireland, Daven Williams

email: { jhajeer , gireland , dwilliams }@iosoftware.com

March 9th, 2006

Abstract



- As agencies build large databases of fingerprint images for purposes of confirming identity, it is clear minimum fingerprint image quality standards must be enforced [1].
- Additionally, there is a migration towards capturing four-finger slaps and submitting images using the Type 14 record format [2].

Improving fingerprint image quality starts at the point of capture

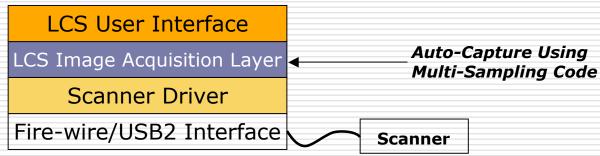
This presentation describes a technique for controlling quality when capturing slap fingerprint images. The technique uses auto-capture and multi-sampling in the image acquisition software layer.

Auto-Capture Using Multi-Sampling



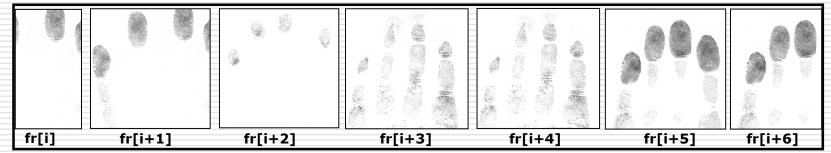
- I/O Software has devised a technique named "Auto-Capture Using Multi-Sampling" for capturing slap images in its Livescan Capture Suite (LCS) client Middleware product.
- This technique is implemented in the image acquisition layer
 - Live-scan hardware does not need to support auto-capture
 - Multi-threaded design allows user interface to present feedback while multi-sampling occurs

Software Layers





Multi-Sampling Process



Array of Frames in Live-scan Buffer

- Images in live-scan buffer are evaluated frame-by-frame
 - Image pixel data is measured using quality comparators
 - Image is discarded if a quality comparator returns false
- Process is repeated with subsequent image frames
 - Image is auto-captured if every quality comparator returns true

Note: Multi-sampling often implies averaging. In this process, only one acceptable image is captured. The process does **not** average multiple images.

Quality Comparators




- Quality comparators have the following attributes
 - Accept slap or segmented finger image pixel input
 - Measure quality of image against minimum threshold
 - Return boolean result (true or false)
- Comparators are used in order
 - Fastest comparator is used first
 - Comparators that do not require segmentation are used first
- Sample set of comparators
 - Slap quality (pre-segmentation)
 - Minutia count (post-segmentation)
 - NFIQ finger quality (post-segmentation)

Sample Data Points





Comparator	Measured	Threshold
Slap Quality	87	>70
Minutia Count		
Left Index	6	>40
Left Middle	47	>40
Left Ring	48	>40
Left Little	56	>30
NFIQ		
Left Index	2	< 4
Left Middle	1	< 3
Left Ring	1	< 3
Left Little	1	< 3



Comparator	Measured	Threshold
Slap Quality	68	>70
Minutia Count		
Left Index	14	>40
Left Middle	20	>40
Left Ring	10	>40
Left Little	9	>30
NFIQ		
Left Index	2	< 4
Left Middle	2	< 3
Left Ring	3	< 3
Left Little	2	< 3



Comparator	Measured	Threshold
Slap Quality	90	>70
Minutia Count		
Left Index	56	>40
Left Middle	65	>40
Left Ring	48	>40
Left Little	52	>30
NFIQ		
Left Index	1	< 4
Left Middle	1	< 3
Left Ring	1	< 3
Left Little	1	< 3

Failed Minutia Count!
March 9th, 2006

Aut

t! Failed Slap Quality!
Auto-Capture Using Multi-Sampling - I/O Software

Passed!

User Interface Feedback



- Subject and operator see color borders around slap image during multi-sampling and auto-capture
- Audible beep is heard while subject's hand should remain on scanner







Yellow border displayed during multi-sampling

Blue border appears during auto-capture

Boxes drawn around segmented fingers after auto-capture

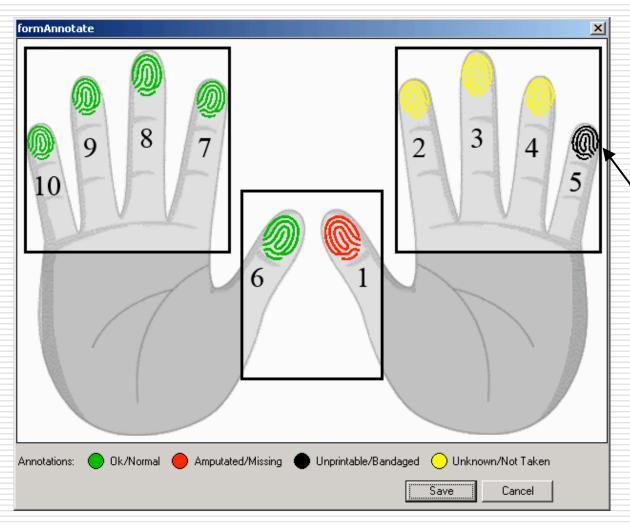
Override Functionality



- Periodically, subjects have missing or badly damaged fingerprints.
 - Multi-sampling accepts quality images with missing fingers
 - Annotation tool can designate fingers as amputated or 'unable to print' before and/or after auto-capture
- Multi-sampling process will eventually force capture if no acceptable image is found
 - Fingers of low quality are automatically marked 'unable to print'
 - EFTS Field 2.084
 - 'UP' designation
 - Operator can manually adjust boxes drawn around segmented fingers

Annotation Tool

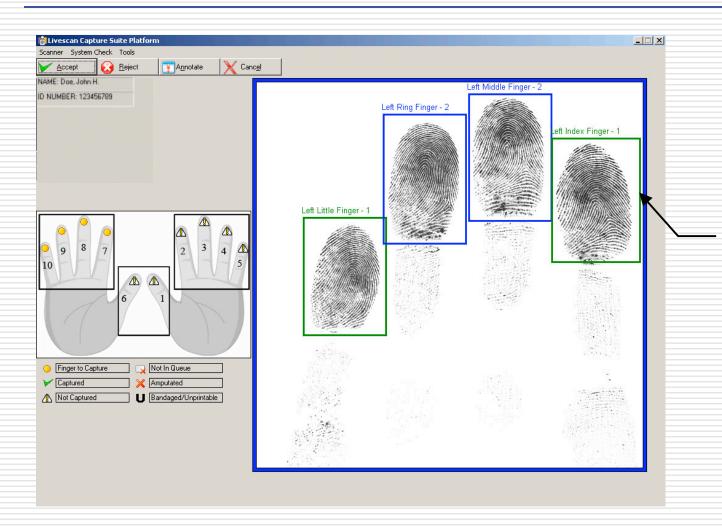




Finger can be designated as amputated or unprintable before or after auto-capture



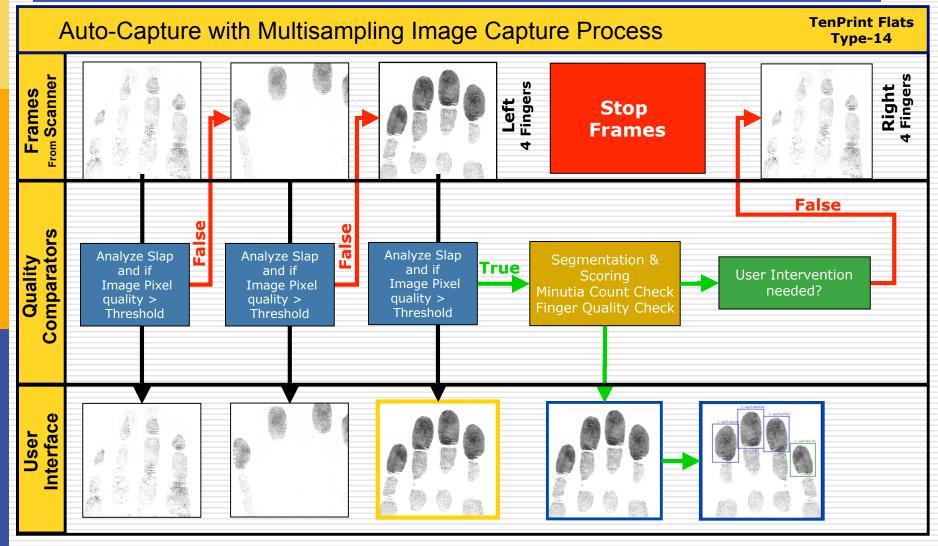
Moveable Segmentation Boxes



Segmentation boxes can be manually resized after auto-capture

Multisampling Capture Process Overview





Conclusions



- Auto-Capture Using Multi-Sampling reduces image quality decisions made by operator
 - Operator no longer decides when to click capture
 - Quality comparators can be optimized based on use case
- User interface needs to assist operator when subject's fingerprints do not exceed minimum quality
 - Annotation tool
 - Manually adjustable segmentation boxes



- [1] Elham Tabassi, Charles L. Wilson, Craig I. Watson, Fingerprint Image Quality, NISTIR 7151, August 2004 (http://fingerprint.nist.gov/NFIS/ir_7151.pdf)
- [2] 10-Print Capture Scanner & Software Requirements Workshop, User Group (DHS, DOS, DOD, FBI, NIJ, NIST), October 2005, (http://www.itl.nist.gov/iad/894.03/pact/10pWS/10pWS01-Agenda_etc.pdf)



Questions and Answers



6711 Lee Hwy, Suite #214

Arlington, VA 22205

T: (703) 738-9267

F: (703) 852-7914

www.iosoftware.com

info@iosoftware.com