

Effective January 1, 2016

Reporting Guidelines

Center Operations, Job Accelerator, Make it in America, M-TAC, and B2B Network

National Institute of Standards and Technology

Manufacturing Extension Partnership

U.S. Department of Commerce

National Institute of Standards and Technology

Gaithersburg, MD 20899-0001

Table of Contents

Overview
Let's Get Started5
User Registration5
MEIS Dashboard7
Access Control for MEIS Application10
Quarterly Data Submissions11
Key Concepts 12 CAR Information 12 Locations
15 Staff
.28 Projects/Events (Center Operations, MiiA,M-TAC, and B2B Network) 38 Progress Plan
.63 State Funding Partners
Funding Agreements and Sub-recipients80
Survey (Center Operations and AMJIAC)
Appendix A – Contacts90
Appendix B – Output Reports91

Appendix C – Definitions	.92
Appendix D – CAR Operations Survey	.94
Appendix E – AMJIAC Survey	97
Appendix F – Business Entities	102
Appendix G – Survey Results Output File Description	.105
Appendix H – Survey Sample Communications	107
Appendix I – CIF and PIF Sample XML	.93

Overview

NIST MEP has a number of legislative and contractual requirements for collecting data and information from Competitive Award Recipients (CARs). This information is used for the following purposes:

- Program Accountability
- Analysis and Research
- Reports to Stakeholders
- Continuous Improvement of MEP Business Practices
- Knowledge Sharing
- Identification of Distinctive MEP Business Practices

Currently MEP has five types of funding awards:

Center Operations – This is the base MEP program to work with small and mid-sized U.S. manufacturers to help them create and retain jobs, increase profits, and save time and money.

Job Accelerator (AMJIAC) - The Advanced Manufacturing Jobs Accelerator is designed to foster job creation, increase public and private investments, and enhance economic prosperity by harnessing the economic growth and job creation potential resulting from advanced manufacturing activities within high-growth industry clusters that have been identified by regional stakeholders.

Make it in America (MiiA) – The effort's goal is to accelerate job creation by encouraging reshoring by U.S. firms, fostering foreign direct investment, encouraging U.S. companies to keep or expand their businesses in the United States, building strong supply chains and training local workers. EDA's investments will help distressed regions build on existing assets to generate job growth by creating an environment conducive for businesses to establish and grow their operations in the U.S. ETA's investments will help to develop a skilled workforce for specific industries. MEP's grants will help develop greater connectivity in regional supply chains and assist small- and medium-sized enterprises.

M-TAC – The effort's goal is to inform future NIST investment leading to strategies and approaches for MEP system-wide deployment of technology transition and commercialization assistance for small manufacturers within supply contexts. The emphasis is on demonstrating conduct of technology transition and commercialization activities with small and mid-sized U.S. manufacturers to foster their readiness to adopt and/or adapt advanced technologies into their manufacturing processes and products.

B2B Network - The Business-to-Business Network Pilot projects are intended to demonstrate means by which products/services and technologies can be purchased or sold using active human networks that are supported by easy to access and use technology that contains data on the opportunities of sufficient quality, validity and timeliness to allow matches between buyers and sellers to be made in an effective, efficient manner. NIST MEP has established 10 pilot projects throughout the country to test various approaches to accomplishing these tasks.

As part of their Cooperative Agreements, Competitive Award Recipients (CARs) are required to submit data about their project to NIST MEP on a quarterly basis. This document, the *Reporting Guidelines for CAR Operations, Job Accelerator, MiiA,, M-TAC, and B2B Network* details the data elements and processes to submit data. The reporting requirements and procedures for the various funding awards are similar but different. The key concept to keep in mind is that a CAR **MUST** maintain separate reporting and accounting records for each funding agreement that they are the legal recipient. NIST MEP has a number of legislative and contractual requirements for collecting data and information from the MEP CARs

To support these needs, this document "*Reporting Guidelines for CAR Operations, Job Accelerator, MiiA, M-TAC, and B2B Network*" provides detailed instructions on how to successfully complete NIST MEP Quarterly Reporting requirements. Changes to this document will be announced via email to CAR Reporting Contacts and/or CAR Directors and Project Managers. In addition, this document will be maintained in the MEIS MEP Documents under Reporting/Survey/Evaluation section on the Dashboard.

Since 1996, NIST MEP has sponsored a nationwide survey of clients of the CARs it funds. At this time, NIST MEP supports three different survey instruments. The scope and frequency for which a client is surveyed is based on the funding award type. All surveys ask clients to comment on the impact on their business as a result of the services provided by their local CAR. NIST MEP sponsors an impact survey of manufacturing extension CAR clients for two purposes: 1), to collect national aggregate information on program performance and impact for national stakeholders; and 2), to provide CAR specific impact information. The questions asked are similar but slightly different depending on the funding award type. See Section Client Impact Survey for detailed information.

In addition, you will find in the Appendices of this document other helpful information such as:

- MEP Contact Information
- Sample Output
- Definitions of Key Terms

- Sample Survey Email
- Sample Survey

Let's Get Started

User Registration

Per the Cooperative Agreement, NIST MEP requires that recipients report project progress through the MEP Enterprise Information System (MEIS) website, <u>https://meis.nist.gov</u>. In order to access this site, every user must have a User account. This account can be obtained at <u>https://meis.nist.gov</u>. If you have not yet created an account, you must do so prior to accessing the MEIS web site.

If you do not have an account, you must register to access the site. Please allow up to two business days to receive confirmation of your account approval. After receiving your confirmation you will be able to enter the site. To request an account for yourself or someone in your CAR:

From Internet Explorer go to https://meis.nist.gov

- 1. Click on the **Register Here!** Link.
- 2. Fill in the requested information. A comprehensive list of data fields is included in Appendix G Business Entities Staff.
- 3. Click the **Preview Button** to review the information you submitted. If the information is not correct you will be able to edit and resubmit.
- 4. After registration information is confirmed, click on the **Submit** button.

Note: It should not take longer than two business days to receive your email confirmation to access MEIS. The delay is necessary to ensure only approved members of the system are provided access to the site.

Accessing the NIST MEP Web Site and MEIS Application

The MEIS Application is the primary mechanism that recipients use for submitting Quarterly Reports to NIST MEP, facilitating the exchange of information between the CAR and NIST MEP. The procedure explained below will provide detailed instructions on how to access the MEIS Application.

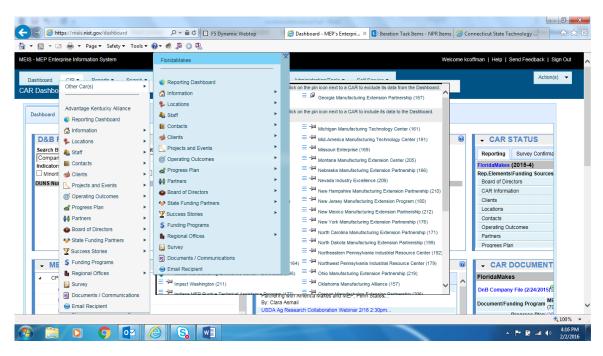
- 1. From your browser go to <u>https://meis.nist.gov</u>.
- The MEP login screen will be shown. Read the security warning on the page and check the checkbox indicating that you have read and understand the warning and agree with the NIST MEIS Acceptable Use Policy.
- 3. Enter your username and password and click Sign In.
- Hover the cursor on CIP from the Top Navigation Bar, your default CAR should be displayed just under the separator line along with all of the reporting entities you have access.

د المعالي الم معالي معالي المعالي معالي معالي معالي معالي م معالي معالي م معالي معالي	R Items 🖉 Connecticut State Technology 🕅 🏠 🔅
🚹 🔻 🗟 👻 🗔 🌐 👻 Page 👻 Safety 🗶 Tools 👻 🛞 🐡 🦚 💭	
MEIS - MEP Enterprise Information System	Welcome kcoffman Help Send Feedback Sign Out
Dashboard CID • Benote • Communities • CORE • Links • D&B • Administration/Tools • Self Service • CAR Dashboard Other Car(s)	Action(s) 👻
Dashboard 4Avantage Kentucky Alliance @ Reporting Dashboard	
Information Submit Quarterly Reports D&B F Locations Review Quarterly Submitsions Terriar State : Phone (Area Code) : Search Reset Indicator Compare Indicator Clients DUNS Nut Projects and Events @ Operating Outcomes Export : State Funding Partners @ Board of Directors State Funding Partners	CAR STATUS Reporting Survey Confirms FloridaMakes (2015-4) Rep.ElementsFunding Sources Board of Directors CAR Information Clients Locations Contacts Operating Outcomes Partners Progress Plan
Submissions Upcoming Events Knowledge Base Submissions Upcoming Events Upcoming Events Knowledge Base Submissions Upcoming Events Upcoming Events	CAR DOCUMENT FloridaMakes DnB Company File (22/4/2015)5 DocumentFunding Program (70) Common Disease Common Dis
🚳 📋 🔍 🖸 🙋 🚱 📲	▲ P C ♦ 2/2/2016

5. If the CAR displayed is not the CAR you wish to view, hover your mouse on the "Other CAR(s)" link just above the separator bar. A menu with all of the other CARs will be

displayed. Click on the Menu Icon \equiv to view data elements from any other CAR in the list. When you click on the Menu Icon, the reporting entities available to you from the other CAR are listed. Each of those items are links where you can drill down into data records.

VEP Enter	prise Information System		We	Velcome kcoffman Help Send Feedback	Sign C
nboard Dashbo	OIR = Papata = Soarch = Other Car(s)		Iminiatration Tools =		ion(s)
shboard	Advantage Kentucky Alliance	E			
D&B F Search B Compan indicator: Minorit JUNS Nui	Information ► Locations ► Locations ► Contacts ► <td>■ → Advantage Kentucky Alliance (238) ■ → Abbem Technology Network (165) ■ → Abbem Technology Network (165) ■ → Automa Commerce Authority (240) ■ → Automa Sumutacturing Solutions (173) ■ ← California Manufacturing Technology Consulting (168) ■ → Calebraic Technology Extension Program (155) ■ → Conversion for Manufacturing Excellence (Manus) (204) ■ → Delaware Valley Industrial Resource Center (175) ■ → Delaware Valley Industrial Resource Center (175) ■ → Enterprise Minnesota (155) ■ → Getberget ALLLANCE (178) ■ → Getberget ALLLANCE (178)</td> <td>A Michigan Manufacturing Technology Center (161) A Michigan Manufacturing Technology Center (161) A Missouri Enterprise (169) A Missouri Enterprise Extension Partnership (176) A Missouri Enterprise Extension Partnership (171) A Missouri Enterprise Extension Partnership (179) A Missouri Enterprise Manufacturing Extension</td> <td>CAR STATUS Survey Confin FordaMakes (2015-4) Rep.ElementsFunding Sour Board of Directors CAR Information Clients Locations Contacts Operating Outcomes Partners Progress Plan</td> <td></td>	■ → Advantage Kentucky Alliance (238) ■ → Abbem Technology Network (165) ■ → Abbem Technology Network (165) ■ → Automa Commerce Authority (240) ■ → Automa Sumutacturing Solutions (173) ■ ← California Manufacturing Technology Consulting (168) ■ → Calebraic Technology Extension Program (155) ■ → Conversion for Manufacturing Excellence (Manus) (204) ■ → Delaware Valley Industrial Resource Center (175) ■ → Delaware Valley Industrial Resource Center (175) ■ → Enterprise Minnesota (155) ■ → Getberget ALLLANCE (178) ■ → Getberget ALLLANCE (178)	A Michigan Manufacturing Technology Center (161) A Michigan Manufacturing Technology Center (161) A Missouri Enterprise (169) A Missouri Enterprise Extension Partnership (176) A Missouri Enterprise Extension Partnership (171) A Missouri Enterprise Extension Partnership (179) A Missouri Enterprise Manufacturing Extension	CAR STATUS Survey Confin FordaMakes (2015-4) Rep.ElementsFunding Sour Board of Directors CAR Information Clients Locations Contacts Operating Outcomes Partners Progress Plan	
→ ME 4 CP	Funding Programs Regional Offices Survey Sourcey Documents / Communications Enail Recipient	는 수의 Illinois Manufacturing Excellence Center - Chicagoland (164 는 수의 Illinois Manufacturing Excellence Center - Downstale (198) 는 수의 Impact Washington (211) 는 수의 Impact Manufacturing Excellence Center - Parimeting With By: Clara Asma	i) = -jai Northwest Pennsylvania Industrial Resource Center (179) = -jai Ohio Manufacturing Extension Partnership (219) = -jai Oklahoma Manufacturing Alliance (157) = -jai Oklahoma Manufacturing Alliance (157)	CAR DOCUMEN FloridaMakes DnB Company File (2/24/201 Document/Funding Program Document/Funding Program Document/Funding Program	5)원



- 6. Click on the appropriate Reporting Element (i.e. Clients, Contacts, etc.) link for the information you wish to view.
- 7. If you wish to submit information, hover over the reporting element link (i.e. Contacts, Staff, etc.) and a sub-menu will appear to the right displaying all options available for that reporting element. For detailed instructions on how to submit the information, refer to the relevant section in this document.

MEIS Dashboard

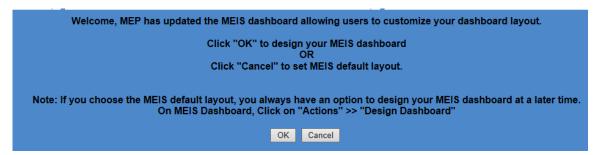
The MEIS Dashboard is a tool that allows users to customize their MEIS homepage. It is a widgetbased application. There are a variety of widgets to choose that will bring selected MEIS functionality to your home page.

- Widgets
 - CAR DATA Snapshot of CAR performance metrics
 - CAR DOCUMENTS Links to important CAR documents
 - CAR STATUS CAR Reporting and Survey Confirmation status
 - COMMUNITIES- Links to most recent MEIS Community postings
 - D&B RESEARCH Look up company information from D&B
 - MEP DOCUMENTS Links to important MEP documents
 - SEARCH Search all of MEIS
 - TOP VISITED URLS List of 10 recently visited URLs
- Configuring/Designing your MEIS Dashboard
 - Click on Actions, Design Dashboard
 - Click on green + buttons to add a widget
 - Click on red button to remove a widget
 - Use the arrows to move widget placement on the Dashboard
 - Click Actions, View Dashboard to see your Dashboard

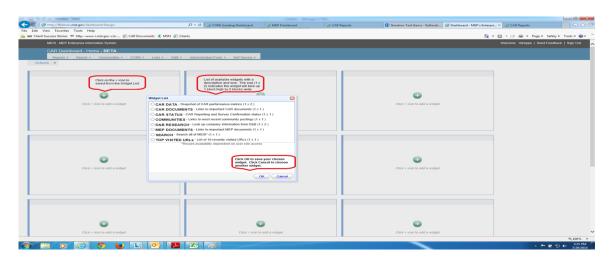
 Detailed Instructions can be found MEIS Help or <u>https://meis.nist.gov/_layouts/MEIS/userhelp.aspx</u>. Click on the MEIS Dashboard Setup PDF file.

Access to individual widgets is controlled by your assigned role. If you do not have access to a widget that you need access, please see your CAR's Reporting Contact to update your assigned role in MEIS.

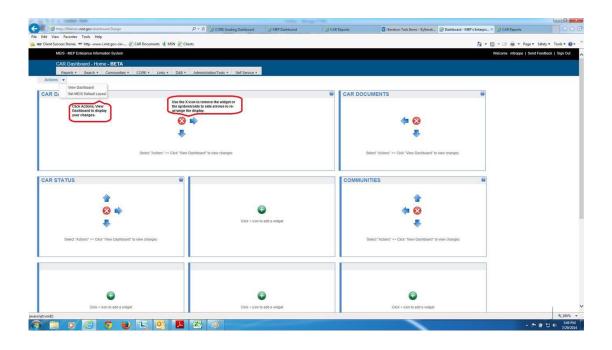
1. When you logon on, you will see the following message:



- 2. If you would like to use the default MEIS layout choose Cancel. Your MEIS Dashboard will be created for you based on your access to the widgets. You may change your MEIS Dashboard configuration at any time by following the instructions starting at Step 6.
- 3. If you want to design your MEIS Dashboard now, select OK to start design mode. The process should only take a minute or two.
- 4. Click on the + icon to select from the available Widget List. Click on the radio button next to the widget you wish to display. A brief description of the widget and its size are displayed. Click OK to Save or Cancel to start over. Once you have chosen a widget to display, it will be greyed out and cannot be chosen again. Please note ONLY the name of the widget will display in the box at the top left until you finish configuring your entire dashboard.



5. Within design mode, you can add/remove widgets using the + and X icons. You can change the placement of your widgets by physically moving the widget using the up/down/side to side arrows. When you have chosen the placement for all your widgets, click Actions, View Dashboard to see how your MEIS Dashboard looks.



11 N 0 8 1		Manufact, Spinster,								
→ 🖉 https://meis.nist.gov/dashboard	,O-≙¢ ⊡ 8	IG-IP logout page	5 B2B - All Documents	🯉 Da	shboard - MEP's	Enterpri ×				⊕ ☆
MEIS - MEP Enterprise Information System									Welcome kcoffman He	alp Send Feedback Sign Out
CAR Dashboard - Home										
CIP * Reports * Search * Communities * COP	C - Linke - D&B - Admi	Plies v stooT/notiertain	orize z							
Actions *	CT LINS T DOD T AUTI	Tibilatori Tools + 361 3	avice *							
PAGIO15 •										
- CAR DATA					- CAP	STATUS				
Advantage Kentucky Alliance					Reporting	Survey Confirmation				
	urvey Summary (2014-3)			^		e Kentucky Alliance (^	
	tesponse Rate : 64%	Clients Eligible : 11								
	New Sales Retained Sales	\$1,700,000 \$4,000,000		\$350,000 \$186,000	Board of I	nts\Funding Sources	CAR Submissions	MEP System N/A		
	New Jobs		New Investment	0100,000						
New Investment 3 Partnerships 14	Retained Jobs	298	New Products & Processes \$		CAR Info	mation		N/A		
	fop Challenges			\$800,000	Clients		•	N/A		
	Product Innovation development	57%		\$120,000 \$267,500	Locations			N/A		
	Ongoing Continuous Improvement/co Identifying growth opportunities	ist reduction strategies 57% 43%		\$267,500	Contacts		N/A			
Federal Funding \$488,456	identifying growth opportunities	45.0	Likely to recommend center	86%	Partners		N/A	•		
2	AR Projects (Top Projects by Subs	tance Codes (4 gtrs))	-	~	Progress	Plan	N/A		~	
	MediCeree							-		
D&B RESEARCH				0	0.45				6	
Search By : Search Criteria : Company Name V	State :	Phone (Area Code) :	Search Reset	1	Advantag	e Kentucky Alliance				
	hone Number City	State Parent	DUNS Ultimate DUNS		Fact Sheet	(3/11/2014 11:07:57 AM	δi			
DOWS Number Name Pr	none Number City	State Parent	DON'S Ordinate DON'S	sales (Mil 3)					_	
					Document/	unding Program MEP S	VB13H007)			
						Progress Plan (2014-4				
						Operating Plan (12/1/20				
- MEP DOCUMENTS	COMMUN	TIEC			SEARC				0	
					SEARC	Go				
CPR Reference			nowledge Base	^						
Center Progress Report Criteria		15 MEP Salesforce User's G								
Model CPR		Survey Results: 13 respond	ed of 1		Success					
Strategy-Based Review Training	By: Brenda Sto	ry ists offset by R&D Tax Credit				Documents 🔤				
Reporting/Survey/Evaluation		atasys and Black Line Group			U System	Documents 🗐 e: To limit the search, click	checkbox next to the eree	(e) to be searched		
	By: Clara Asma		Personal Sector		NO	e. To mill the Search, Click	checkbox next to the area	(s) to be searched		
CORE Scoring Methodology		stors Forum, DC March 10-1	2.2014							
Project Information File (PIF) Submission Template		University Startups and Glob	al 1000 M							
Reporting Guidelines 6.3	By: Clara Asma									
	How TDMI Cou	Id Have Helped This Small E	lusiness				_			
	▶ <i>ल</i>									- ► 🗑 🗇 🕂 11:51 AN

6. In the future, if you want to change the look of your MEIS Dashboard, click Actions, Design Dashboard and follow these instructions from Step 4.

Access Control for the MEIS Application

A strictly defined set of criteria has been developed to ensure that only those CAR employees' subrecipients and partners who need access to each section of the Web site are granted access. An employee (Project Manager or Reporting Contact) with the "Reporting Role" assigns other users in their CAR to the appropriate role.

Role	Description
Reporting	Ability to assign roles for the CAR users, submit NIST MEP quarterly reporting requirements, and add, edit, delete records as needed
Manager	Ability to view all CAR data and run reports.
Data Viewer	Ability to view some CAR data and run some reports.
Marketing	Ability to submit Success Stories.
Survey Confirmation	Ability to edit client/project records that are in survey confirmation each quarter.
Default (Not visible to CARs)	Default access to the site allowing all users to view general information about the CARs. Assigned at account creation.

- 1. From your browser go to <u>https://meis.nist.gov</u>.
- The MEP login screen will be shown. Read the security warning on the page and check the checkbox indicating that you have read and understand the warning and agree with the NIST MEIS Acceptable Use Policy.
- 3. Enter your username and password and click Sign In.
- Hover the cursor on CIP from the Top Navigation Bar, your default CAR should be displayed just under the separator line along with all of the reporting entities you have access.
- 5. If the CAR displayed is not the CAR you wish to view, hover your mouse on the "Other CAR(s)" link just above the separator bar. A menu with all of the other CARs will be displayed. Click on the Menu Icon = to view data elements from any other CAR in the list. When you click on the Menu Icon, the reporting entities available to you from the

other CAR are listed. Each of those items are links where you can drill down into data records.

- 6. Hover your mouse over the item labeled "Administration/Tools" on the menu bar. Menu choices will drop down.
- 7. From the menu, select "Manage CARs ". The list of CAR Roles will appear.
- 8. Click the View/Edit icon is for the appropriate Role that you want to Add/Remove Users. You will be taken to the CAR Role Management edit page. On the CAR Role Management page you will see an Existing Users section.
- Add Members: Using the list box of Staff Members (the list shown in the "Available" section), select the members to be added (use the CTRK + Click or SHIFT + Click key combination to select multiple list items).
- 10. Once staff is selected, click the top button in the middle column by to add them from the lefthand side of the column to the right-hand side of the column. Now the users are selected to be added to the Existing Users List.
- 11. Remove Users: In the "User" section, select the checkbox for users you wish to remove.
- 12. Click the "Remove Selected" link to remove users.
- 13. A dialog box appears asking for you to confirm. Click "OK" in the dialog box. The Users are then removed.
- 14. Click either of the "OK" buttons to finish editing CAR Roles and return to the CAR Role Management Page.

Note: A user need only be assigned to one role with the highest access necessary for the user to do their job. The **Users** grid will display the current users assigned to roles at your CAR. You will only be able to designate or change the roles for the CAR staff members who have registered to use MEIS.

Quarterly Data Submissions

NIST MEP will collect quarterly information and use it to generate standard sets of reports that will be used for CAR performance management, annual/panel reviews and reporting the program's performance to Congress. This collection of information also enables NIST MEP to comply with the Government Performance and Results Act (GPRA) mandate that all Federal agencies evaluate their program's outcomes. All quarterly reporting documents will be submitted according to the following schedule:

	Quarter 1	Quarter 2	Quarter 3	Quarter 4
Period :	January 1 – March 31	April 1 – June 30	July 1 – September 30	October 1 – December 31
Deadline:				
	April 30	July 31	October 31	January 31

Note: A CAR staff member submitting any reporting related data must be assigned the **Reporting** role before they will be able to submit data to NIST MEP due to the various access control levels in the MEIS application. Procedures for submitting NIST MEP Quarterly Reports are provided in the following sections. A comprehensive list of data fields is included in **Appendix F Business Entities**. In order to begin reporting, a few key concepts must be understood and are described below.

Key Concepts

NIST MEP as a program is growing, as new funds are made available, CAR reporting requirements may vary from funding agreement to funding agreement, the reporting requirements and procedures for the various funding awards are similar but different. The key concept to keep in mind is that a CAR **MUST** maintain separate reporting and accounting records for each funding agreement that they are the legal recipient. NIST MEP has a number of legislative and contractual requirements for collecting data and information from the MEP CARs. See the Reporting Elements by Award Type Chart below and each individual reporting element section below detailed information and instructions.

Reporting Element	Center	Job	MiiA	M-TAC	B2B
	Operations	Accelerat			Network
		or			
Board of Directors	Shared Acros	s All Awards	i		
CAR Information	Shared Acros	s All Awards	;		
Clients	Yes	Yes	Yes	Yes	
Contacts	Yes	Yes	Yes	Yes	
Locations	Shared Acros	s All Awards			
Partners	Yes	Yes			
Progress Plan	Yes	Yes	Yes	Yes	
Projects	Yes	Yes	Yes	Yes	
State Funding					
Partners	Yes	No			
Staff	Yes	Yes	Yes	Yes	
Sub-Recipient	No	Yes			
Success Stories	Yes		Not	Not	
		Not	Required	Required	

Reporting Elements by Award Type

CAR Information

CAR Information is intended to provide NIST MEP with general contact information such as address, telephone number, fax number, and e-mail address. MEP will use this information in communications with stakeholders and for publishing CAR information in marketing materials and web sites. A comprehensive list of data fields is included in Appendix G Business Entities – CAR Information.

Submitting and Reviewing CAR Information

1. From your browser go to <u>https://meis.nist.gov</u>.

- The MEP login screen will be shown. Read the security warning on the page and check the checkbox indicating that you have read and understand the warning and agree with the NIST MEIS Acceptable Use Policy.
- 3. Enter your username and password and click Sign In.
- Hover the cursor on CIP from the Top Navigation Bar, your default CAR should be displayed just under the separator line along with all of the reporting entities you have access.

K	- (=) 🥖 ht	tps://meis.nist.gov/dashboard	🔎 🖛 🖨 🖒 📋 FS Dynamic Webtop 🧭 Dashboard - MEP's Enterpri × 🚯 Iteration Task Items - NPR Items 🖉 Co	onnecticut State Technology 🛛 🟠 🎲
	• 🗟 • 🗆	🛚 🖶 💌 Page 🕶 Safety 💌 Tool	• @• \$ \$ \$	
ME	EIS - MEP Enter	rprise Information System	Welcome kc	offman Help Send Feedback Sign Out
	Dashboard	CID - Donorte - Coorel	Communities CORE Links D&B Administration/Tools Self Service	Action(s) 👻
C,	AR Dashbo	Other Car(s)		
		Advantage Kentucky Alliance		
	Dashboard	Reporting Dashboard		
		Information	Submit Quarterly Reports	
	D&B F		Review Quarterly Submissions	- CAR STATUS
	Search B		teria : State : Phone (Area Code) :	Reporting Survey Confirma
	Compan Indicators	Contacts	Employee Size (Establishment):	FloridaMakes (2015-4)
	Minorit	d Clients	Export Stand-alone Min: Max:	Rep.Elements\Funding Sources
	DUNS Nut	Projects and Events	Location Type Phone Number Address Employee Size Industry Type	Board of Directors
		@ Operating Outcomes	•	CAR Information
		🚮 Progress Plan	•	Locations
		📫 Partners	•	Contacts
		Board of Directors	•	Operating Outcomes
		State Funding Partners	•	Partners Progress Plan
		Y Success Stories	•	Progress Plan
	- ME	\$ Funding Programs	© COMMUNITIES ©	- CAR DOCUMENT
	A CP	Regional Offices	Submissions Upcoming Events Knowledge Base	FloridaMakes
		Survey	Submissions Opcoming Events Knowledge Base PSU asks MEP Centers to partner with SMEs on AM pr	DnB Company File (2/24/2015)
		Documents / Communications	Partnering with America Makes and MEP, Penn State8 By: Clara Asmail	
		🖶 Email Recipient	By: Clara Asmail USDA Ag Research Collaboration Webinar 2/16 2:30pm	Document/Funding Program (70
http	s://meis.nist.go	v/CIP/CAR/238		Brogross Disc.(20) ₹ 100% ▼
6	9	🔘 🔿 🔯		▲ 📭 🔐

5. If the CAR displayed is not the CAR you wish to view, hover your mouse on the "Other CAR(s)" link just above the separator bar. A menu with all of the other CARs will be

displayed. Click on the Menu Icon \equiv to view data elements from any other CAR in the list. When you click on the Menu Icon, the reporting entities available to you from the other CAR are listed. Each of those items are links where you can drill down into data records.

	🖶 💌 Page 🕶 Safety 🕶 Tool	ols 🕶 🌘)• 🤹 🚇 🍈 🖳				
IEP Enterpr	rise Information System					Welcome ko	coffman Help Send Feedback Sigr
					Administration/Tools =Colf Conviso =		Action(s)
board	CIP - Poporte - Soorel Other Car(s)	h w			Administration (Table = Calf Consise = Click on the pin icon next to a CAR to exclude its data from the Dashboard		Action(s)
ashbo			FloridaMakes (257)	accessite on mone,	Experience of the particulation of the exception of the basis of the b	^	
_	Advantage Kentucky Alliance				Click on the pin icon next to a CAR to include its data to the Dashboard.		
hboard	Reporting Dashboard		View active Car(s)) 🔿	Click on the pin icon next to a CAR to include its data to the Dashboard.		
	1 Information		Advantage Kentucky Alliance (23	8)	🗮 ᠠ Michigan Manufacturing Technology Center (161)		
	Locations	•	Alabama Technology Network (19	65)	Hid-America Manufacturing Technology Center (191)		- CAR STATUS
earch B	Staff	▶ ite	Arizona Commerce Authority (24)				Reporting Survey Confirma
Compan ndicator:	Contacts		Arkansas Manufacturing Solution	s (173)	Montana Manufacturing Extension Center (205)		FloridaMakes (2015-4)
Minorit (dients	► De	Harris California Manufacturing Technol	logy Consulting (168			Rep.Elements\Funding Sources
UNS Nui	Projects and Events	•	Catalyst Connection (172)				Board of Directors
	Operating Outcomes		= -₩ Connecticut State Technology Ex = -₩ Corporation for Manufacturing Ex	tension Program (15	 5) = -i ¹→ New Hampshire Manufacturing Extension Partnership (210 → -i ¹→ New Jersey Manufacturing Extension Program (180) 	0	CAR Information
	💣 Progress Plan		Corporation for Manufacturing Ex Delaware Technical and Communication	cellence (Manex) (2	14) ■ *** New Jersey Manufacturing Extension Program (180) ■ - □ New Mexico Manufacturing Extension Partnership (212)		Locations
	🙀 Partners		■ Pelaware Valley Industrial Resource		New Mexico Manufacturing Extension Partnership (212) New York Manufacturing Extension Partnership (176)		Contacts
	Board of Directors		= - Enterprise Minnesota (156)				Operating Outcomes
	😻 State Funding Partners		GENEDGE ALLIANCE (178)		= - North Dakota Manufacturing Extension Partnership (199)		Partners Progress Plan
	V Success Stories	•	≡ -⊯ Idaho TechHelp (201)		≡ 🖼 Northeastern Pennsylvania Industrial Resource Center (19	2)	1104(655)1 (d)
	\$ Funding Programs				d (164) = 🖓 Northwest Pennsylvania Industrial Resource Center (179)	0	- CAR DOCUMENT
⊿ CP	Regional Offices	•		Center - Downstate	(198) — Ohio Manufacturing Extension Partnership (219)		FloridaMakes
	🙆 Survey		Impact Washington (211)		Oklahoma Manufacturing Alliance (157)	~ - ^	DnB Company File (2/24/2015)
	Documents / Communications	5	- "H Indiana MED Durdua Technical A	By: Clara			Document/Funding Program (70
	Email Recipient				Research Collaboration Webinar 2/16 2:30pm		Document/Funding Program (70
	🖸 🗘 🔯		§ 💫 📲				- 🍽 🖬 🐠
	0 0 🔯						
interp			P ← 🔒 C 🗖 F5 Dynamic W	/ebtop	🍘 Dashboard - MEP's Enterpris × 🚯 heration Task Items - NPR	Items 🥝 Co	
2			P → 🔒 C 🔲 F5 Dynamic W	/ebtop	🍘 Dashboard - MEP's Enterpri × 🚯 Iteration Task Items - NPR	Items 🦽 Co	
5 × 🗆	ss://meis.nist.gov/dashboard		P → 🔒 C 🔲 F5 Dynamic W	/ebtop	Ø Dashboard - MEP's Enterpri × 1 Iteration Task Items - NPR		
S] ▼ □ IEP Enterpr	ns://meis.nist.gov/dashboard ∰ → Page → Safety → Tool rise Information System		P ~ ≜ C □ F5 Dynamic W • ♠ ₽ ⊕ ₽.	/ebtop	× · · ·		onnecticut State Technology
IEP Enterpr	ns://meis.nist.gov/dashboard		P ~ ≜ C □ F5 Dynamic W • ♠ ₽ ⊕ ₽.	/ebtop	Administration (Train = Put Pansion =	Welcome ko	onnecticut State Technology
IEP Enterpr	ns://meis.nist.gov/dashboard ∰ → Page → Safety → Tool rise Information System		ア・島C □ FS Dynamic W ・ ● 型 ② 型。 FloridaMakes	/ebtop	Administration/Tools =Oolf Operation = lick on the jin icon next to a CAR to exclude its data from the Deshboard	Welcome ko	onnecticut State Technology
	As://meis.nist.gov/dishboard		P • @ C ES Dynamic W • Ø Ø Ø Ø ES Dynamic W • Ø Ø Ø Ø ES Dynamic W • Ø Ø Ø Ø Ø • Ø Ø Ø Ø Ø • Ø Ø Ø Ø Ø • Ø Ø Ø Ø Ø • Ø Ø Ø Ø Ø • Ø Ø Ø Ø Ø • Ø Ø Ø Ø Ø • Ø Ø Ø Ø Ø • Ø Ø Ø Ø Ø • Ø Ø Ø Ø • Ø Ø Ø		Administration (Taolis =OAK Ponside = Ick on the jin icon next to a CAR to exclude its data from the Dashboard ≡ Ø Georgia Manufacturing Extension Partnership (167)	Welcome ko	onnecticut State Technology
1EP Enterpr board Dashbo	5x://meis.nist.gov/dashboard		P A C Is Dynamic W B FloridalMakes FloridalMakes Reporting Dashboard Information Locations Staff		Administration/Tools =Oolf Operation = lick on the jin icon next to a CAR to exclude its data from the Deshboard	Welcome ko	onnecticut State Technology
IEP Enterpr Iboard Dashbo hboard	As://meis.nist.gov/dishboard		P P P P P P P P P P P P P P P P P P P P P P P P P P P P P P P P P P P P P P P P P P P P P P P P P P P P P P P P P P P P P P P P P P P P P P P P P P P P P P P P P P P P P P P P P P P P P P P P P P P P P P P P P P P P P P P P P P P P P P P P P P P P P P P P P P P P P P P P P P P P P P P P P P P P P P P P P P P P P P P P P P P P P P P P P P P P P P P P P P P P P P P P P P P P P P P P P P P P P P P P P P P P P P P P P P P P P P P P P P P P P P P P P P P P P P P P P P P P P P P P P P P P P P P P P P P P P P P P P P P P P P P P P P P P P P P P P P P P P P P P P P P P P P P P P P P P P P P P P P P P P P P P P P P P P P P P P P P P P P P P P P P P P P P P P P P P P P P P P P P P		Administration (Taolis =OAK Ponside = Ick on the jin icon next to a CAR to exclude its data from the Dashboard ≡ Ø Georgia Manufacturing Extension Partnership (167)	Welcome ko	onnecticut State Technology
N V III	s://meis.nist.gov/dashboard		P A C Is Dynamic W B FloridalMakes FloridalMakes Reporting Dashboard Information Locations Staff		Administration (Tools - Cod Pondon - Code Code - Co	Welcome ko	onnecticut State Technology
AEP Enterprotocological de la construcción de la co	sc//meis.nist.gov/dashboard → Page × Safety • Tool rise Information System CHE = Denote = Concol Other Car(s) Advantage Kentucky Alliance ♦ Reporting Dashboard		Projects and Events		Administration (Table) Ook Pendon Rick on the pin ison next to a CAR to exclude its data from the Dashboard P Georgia Manufacturing Extension Patmenship (167) lick on the pin ison next to a CAR to include its data to the Dashboard. The Michigan Manufacturing Technology Center (161) Michaenics Manufacturing Technology Center (191) He Michaenics Manufacturing Technology Center (191) He Michaenics Manufacturing Technology Center (191) He Michaenics Manufacturing Technology Center (191)	Welcome ko	onnecticut State Technology
ACP Enterprotocological Action of the second	x://meis.nist.gov/dshbboard x://meis.nist.gov/dshbboard x:		P P P P P P P P P P P P P P P P P P P P P P P P P P P P P P P P P P P P P P P P P P P P P P P P P P P P P P P P P P P P P P P P P P P P P P P P P P P P P P P P P P P P P P P P P P P P P P P P P P P P P P P P P P P P P P P P P P P P P P P P P P P P P P P P P P P P P P P P P P P P P P P P P P P P P P P P P P P P P P P P P P P P P P P P P P P P P P P P P P P P P P P P P P P P P P P P P P P P P P P P P P P P P P P P P P P P P P P P P P P P P P P P P P P P P P P P P P P P P P P P P P P P P P P P P P P P P P P P P P P P P P P P P P P P P P P P P P P P P P P P P P P P P P P P P P P P		Administration (Teals - Oolf Constant lick on the pin Ison next to a CAR to exclude its data from the Deshboard Deshboard Constant of the CAR to include its data for the Deshboard CAR to include its data to include its data to the Deshboard CAR to include its data t	Welcome ko	Coffman Help Send Feedback Sign Coffman Help Send Feedback Sign Action(s) C CAR STATUS Reporting Survey Confirma
A C C C C C C C C C C C C C C C C C C C	Star/meis.nist.gov/dishboard Star/meis.nist.gov/dishboard Star Information System (ID = Depente Control (ID = Car(s) Advantage Kentucky Alliance Reporting Dashboard Information Locations Starf Contacts		P P P P P P P P P P P P P P P P P P P P P P P P P P P P P P P P P P P P P P P P P P P P P P P P P P P P P P P P P P P P P P P P P P P P P P P P P P P P P P P P P P P P P P P P P P P P P P P P P P P P P P P P P P P P P P P P P P P P P P P P P P P P P P P P P P P P P P P P P P P P P P P P P P P P P P P P P P P P P P P P P P P P P P P P P P P P P P P P P P P P P P P P P P P P P P P P P P P P P P P P P P P P P P P P P P P P P P P P P P P P P P P P P P		Administrateries (Fools - Cost Rescales - lick on the pin ison next to a CAR to exclude its data from the Dashboard P Georgia Manufacturing Extension Partnership (167) lick on the pin ison next to a CAR to include its data to the Dashboard. Final Michigan Manufacturing Technology Center (191) Final Michigan Manufacturing Extension Center (205) Final Michigan Manufacturing Extension Center (205) Final Michigan Manufacturing Extension Partnership (166)	Welcome ko	Connecticut State Technology Conne
Itep Enterprise	Star/meis.nist.gov/dishboard Star/meis.nist.gov/dishboard Star Information System (ID = Depente Control (ID = Car(s) Advantage Kentucky Alliance Reporting Dashboard Information Locations Starf Contacts		P P P P P P P P P P P P P P P P P P P P P P P P P P P P P P P P P P P P P P P P P P P P P P P P P P P P P P P P P P P P P P P P P P P P P P P P P P P P P P P P P P P P P P P P P P P P P P P P P P P P P P P P P P P P P P P P P P P P P P P P P P P P P P P P P P P P P P P P P P P P P P P P P P P P P P P P P P P P P P P P P P P P P P P P P P P P P P P P P P P P P P P P P P P P P P P P P P P P P P P P P P P P P P P P P P P P P P P P P P P P P P P P P P P P P P P P P P P P P P P P P P P P P P P P P P P P P P P P P P P P P P P P P P P P P P P P P P P P P P P P P P P P P P P P P P P P P P P P P P P P P P P P P P P P P P P P P P P P P P P P P P P P P P P P P P P P P P P P P P P P		Administration (Tools — Out Reaction) Ick on the pin kon next to a CAR to exclude its data from the Dashboard Decryla Manufacturing Extension Partnership (167) Ick on the pin kon next to a CAR to include its data to the Dashboard. Ick on the pin kon next to a CAR to include its data to the Dashboard. Ick on the pin kon next to a CAR to include its data to the Dashboard. Ick on the pin kon next to a CAR to include its data to the Dashboard. Ick on the pin kon next to a CAR to include its data to the Dashboard. Ick on the pin kon next to a CAR to include its data to the Dashboard. Ick on the pin kon next to a CAR to include its data to the Dashboard. Ick on the pin kon next to a CAR to include its data to the Dashboard. Ick on the pin kon next to a CAR to include its data to the Dashboard. Ick of the pin kon next to a CAR to include its data to the Dashboard. Ick of the pin kon next to a CAR to include its data to the Dashboard. Ick of the pin kon next to a CAR to include its data to the Dashboard. Ick of the pin kon next to a CAR to include its data to the Dashboard. Ick of the pin kon next to a CAR to include its data to the Dashboard. Ick of the pin kon next to a CAR to include its data to the Dashboard. Ick of the pin kon next to a CAR to include its data to the Dashboard. Ick of the pin kon next to a CAR to include its data to the Dashboard. Ick of the pin kon next to a CAR to include its data to the pin kon next to a to include its data to the pin kon next to include its data to the pin kon next to include its data to the pin kon next to include its data to the pin kon next to include its data to the pin kon next to include its data to the pin kon next to include its data to the pin kon next to include its data to the pin kon next to include its data to the pin kon next to include its data to the pin kon next to include its data to the pin kon next to include its data to the pin kon next to include its data to the pin kon next to include its data to the pin kon next to include its data	Welcome kc	Coffman Help Send Feedback Sign Coffman Help Send Feedback Sign Action(s) Coffman Kelp Send Feedback Sign Coffman Help Send
IEP Enterproved and a second and a second a seco	b://meis.nist.gov/dashboard b://meis.nist.gov/dashboard b:// Page* Safety* Tool fise Information System CID = Deporte @ Concel CID = Car(s) Advantage Kentucky Alliance Reporting Dashboard Advantage Kentucky Alliance Contracts Clamation Clama		Projects and Events Program Cutomes Program Program	- - - - - - - - - - - - - - - - - - -	A devialed attent (Context) = Codd Reaction = Rek on the pin Kon next to a CAR to exclude its data from the Deathboard = Ø Georgia Manufacturing Extension Partnership (167) lick on the pin kon next to a CAR to include its data to the Dashboard. = 44 Michigan Manufacturing Technology Center (161) = 44 Michanerick Amerikaturing Extension Partnership (166) = 44 Nordano Manufacturing Extension Partnership (166) = 44 Nordano Industry Excellence (209) = 44 New Hampshire Manufacturing Extension Partnership (210)	Welcome kc	Connecticut State Technology Conne
IEP Enterproved and a search B companing a search B search B companing a search B search B companing a search B se	sc://meis.nist.gov/dashboard → Page× Safety • Tool rise Information System CHE • Denote • Concel Other Car(s) Advantage Kentucky Alliance • Reporting Dashboard ↑ Information • Locations • Staff • Contarts • Clients • Clients • Projects and Events		Projects and Events Our of Directors State Funding Partners		Administration (160) Control C	Welcome kc	CAR STATUS Reporting Survey Confirma ForidaMakes (2015-4) Rep.Elements/Funding Sources Dard of Directors CAR Information
IEP Enterprint Aboard Aboard Aboard Aboard Aboard Aboard Aboard Aboard Aboard Aboard Aboard Aboard Aboard Aboard Aboard Aboard Aboard Aboard Aboard Aboard Aboard Aboard Aboard Aboard Aboard Aboard Aboard Aboard Aboard Aboard Aboard Aboard Aboard Aboard Aboard Aboard Aboard Aboard Aboard Aboard Aboard Aboard Aboard Aboard Aboard Aboard Aboard Aboard Aboard Aboard Aboard Aboard Aboard Aboard Aboard Aboard Aboard Aboard Aboard Aboard Aboard Aboard Aboard Aboard Aboard Aboard Aboard Aboard Aboard Aboard Aboard Aboard Aboard Aboard Aboard Aboard Aboard Aboard Aboard Aboard Aboard Aboard Aboard Aboard Aboard Aboard Aboard Aboard Aboard Aboard Aboard Aboard Aboard Aboard Aboard Aboard Aboard Aboard Aboard Aboard Aboard Aboard Aboard Aboard Aboard Aboard Aboard Aboard Aboard Aboard Aboard Aboard Aboard Aboard Aboard Aboard Aboard Aboard Aboard Aboard Aboard Aboard Aboard Aboard Aboard Aboard Aboard Aboard Aboard Aboard Aboard Aboard Aboard Aboard Aboard Aboard Aboard Aboard Aboard Aboard Aboard Aboard Aboard Aboard Aboard Aboard Aboard Aboard Aboard Aboard Aboard Aboard Aboard Aboard Aboard Aboard Aboard Aboard Aboard Aboard Aboard Aboard Aboard Aboard Aboard Aboard Aboard Aboard Aboard Aboard Aboard Aboard Aboard Aboard Aboard Aboard Aboard Aboard Aboard Aboard Aboard Aboard Aboard Aboard Aboard Aboard Aboard Aboard Aboard Aboard Aboard Aboard Aboard Aboard Aboard Aboard Aboard Aboard Aboard Aboard Aboard Aboard Aboard Aboard Aboard Aboard Aboard Aboard Aboard Aboard Aboard Aboard Aboard Aboard Aboard Aboard Aboard Aboard Aboard Aboard Aboard Aboard Aboard Aboard Aboard Aboard Aboard Aboard Aboard Aboard Aboard Aboard Aboard Aboard Aboard Aboard Aboard Aboard Aboard Aboard Aboard Aboard Aboard Aboard Aboard Aboard Aboard Aboard Aboard Aboard Aboard Aboard Aboard Aboard Aboard Aboard Aboard Aboard Aboard Aboard Aboard Aboard Aboard Aboard Aboard Aboard Aboard Aboard Aboard Aboard Aboard Aboard Aboard Aboard Aboard Aboard Aboard Aboard Aboard Aboard Aboard Aboard Aboard Aboard Aboard Aboard Aboard Aboard Aboard Aboard A	x://meis.nist.gov/dshbboard x - Page Safety Tool rise Information System All - Decente Control Advantage Kentucky Alliance Reporting Dashboard Advantage Kentucky Alliance Reporting Dashboard Information Locations Staff Contacts Clients Clients Clients Projects and Events Operating Outcomes		Projects and Events Operating Outcomes Progress Plan Progress Progress Plan Progress Plan P	- - - - - - - - - - - - - - - - - - -	Administration (Fools, Cost Resolution) Reckon the pin son next to a CAR to exclude its data from the Dashboard Decorption of the son set of the CAR to exclude its data from the Dashboard Decorption of the son next to a CAR to include its data to the Dashboard Decorption of the son next to a CAR to include its data to the Dashboard Decorption of the son next to a CAR to include its data to the Dashboard Decorption of the son next to a CAR to include its data to the Dashboard Decorption of the son next to a CAR to include its data to the Dashboard Decorption of the son next to a CAR to include its data to the Dashboard Decorption of the son next to a CAR to include its data to the Dashboard Decorption of the son next to a CAR to include its data to the Dashboard Decorption of the son next to a CAR to include its data to the Dashboard Decorption of the son next to a CAR to include its data to the Dashboard Decorption of the son next to a CAR to include its data to the Dashboard Decorption of the data to the Dashboard Decorption of the son next to a CAR to include its data to the Dashboard Decorption of the data to the da	Welcome kc	CAR STATUS Car State Technology CAR STATUS Reporting Survey Confirme FloridaMakes (2015-4) Rep.Elements/Funding Sources Dara of Directors CAR Information Clents Locations Contacts
IEP Enterprint Aboard Aboard Aboard Aboard Aboard Aboard Aboard Aboard Aboard Aboard Aboard Aboard Aboard Aboard Aboard Aboard Aboard Aboard Aboard Aboard Aboard Aboard Aboard Aboard Aboard Aboard Aboard Aboard Aboard Aboard Aboard Aboard Aboard Aboard Aboard Aboard Aboard Aboard Aboard Aboard Aboard Aboard Aboard Aboard Aboard Aboard Aboard Aboard Aboard Aboard Aboard Aboard Aboard Aboard Aboard Aboard Aboard Aboard Aboard Aboard Aboard Aboard Aboard Aboard Aboard Aboard Aboard Aboard Aboard Aboard Aboard Aboard Aboard Aboard Aboard Aboard Aboard Aboard Aboard Aboard Aboard Aboard Aboard Aboard Aboard Aboard Aboard Aboard Aboard Aboard Aboard Aboard Aboard Aboard Aboard Aboard Aboard Aboard Aboard Aboard Aboard Aboard Aboard Aboard Aboard Aboard Aboard Aboard Aboard Aboard Aboard Aboard Aboard Aboard Aboard Aboard Aboard Aboard Aboard Aboard Aboard Aboard Aboard Aboard Aboard Aboard Aboard Aboard Aboard Aboard Aboard Aboard Aboard Aboard Aboard Aboard Aboard Aboard Aboard Aboard Aboard Aboard Aboard Aboard Aboard Aboard Aboard Aboard Aboard Aboard Aboard Aboard Aboard Aboard Aboard Aboard Aboard Aboard Aboard Aboard Aboard Aboard Aboard Aboard Aboard Aboard Aboard Aboard Aboard Aboard Aboard Aboard Aboard Aboard Aboard Aboard Aboard Aboard Aboard Aboard Aboard Aboard Aboard Aboard Aboard Aboard Aboard Aboard Aboard Aboard Aboard Aboard Aboard Aboard Aboard Aboard Aboard Aboard Aboard Aboard Aboard Aboard Aboard Aboard Aboard Aboard Aboard Aboard Aboard Aboard Aboard Aboard Aboard Aboard Aboard Aboard Aboard Aboard Aboard Aboard Aboard Aboard Aboard Aboard Aboard Aboard Aboard Aboard Aboard Aboard Aboard Aboard Aboard Aboard Aboard Aboard Aboard Aboard Aboard Aboard Aboard Aboard Aboard Aboard Aboard Aboard Aboard Aboard Aboard Aboard Aboard Aboard Aboard Aboard Aboard Aboard Aboard Aboard Aboard Aboard Aboard Aboard Aboard Aboard Aboard Aboard Aboard Aboard Aboard Aboard Aboard Aboard Aboard Aboard Aboard Aboard Aboard Aboard Aboard Aboard Aboard Aboard Aboard Aboard Aboard Aboard Aboard Aboard Aboard Aboard A	x://meis.nist.gov/dshbboard → Page Safety Tool rise Information System CID - Bonote Cares Other Cares) Advantage Kentucky Alliance Reporting Dashboard Information Locations Staff Contacts Contac		P P P P P P P P P P P P P P P P P P P P P P P P P P P P P P P P P P P P P P P P P P P P P P P P P P P P P P P P P P P P P P P P P P P P P P P P P P P P P P P P P P P P P P P P P P P P P P P P P P P P P P P P P P P P P P P P P P P P P P P P P P P P P P P P P P P P P P P P P P P P P P P P P P P P P P P P P P P P P P P P P P P P P P P P P P P P P P P P P P P P P P P P P P P P P P P P P P P P P P P P P P P P P P P P P P P P P P P P P P P P P P P P P P P P P P P P P P P P P P P P P P P P P P P P P P P P P P P P P P P P P P P P P P P P P P P P P P P P P P P P P P P P P P P P P P P P	- - - - - - - - - - - - - - - - - - -	Administration (Tanh) Out Pendan Ikk on me pin kon next b a CAR to exclude its data from the Dashboard Decryption of the second seco	Welcome kc	CAR STATUS Reporting Survey Confirma Floridankes (2015-4) Reporting Survey Confirma Floridankes (2015-4) Rep.Elements/Funding Sources Baard of Directors CAR Information Clientis Locations Contactis Operating Outcomes
A Company A Company	Advantage Kentucky Alliance Roomston System CID Page Safety Conter Car(s) Advantage Kentucky Alliance Roomston Locations Staff Contacts Partners Contacts Progress Plan Partners		P P P P P P P P P P P P P P P P P P P P P P P P P P P P P P P P P P P P P P P P P P P P P P P P P P P P P P P P P P P P P P P P P P P P P P P P P P P P P P P P P P P P P P P P P P P P P P P P P P P P P P P P P P P P P P P P P P P P P P P P P P P P P P P P P P P P P P P P P P P P P P P P P P P P P P P P P P P P P P P P P P P P P P P P P P P P P P P P P P P P P P P P P P P P P P P P P P P P P P P P P P P P P P P P P P P P P P P P P P P P P P P P P P P P P P P P P P P P P P P P P P P P P P P P P P P P P P P P P P P P P P P P P P P P P P P P P P P P P P P P P P P P P P P P P P P P P P P P P P P P P P P P P P P P P P P P P P P P P P P P P P P P P P P P P P P P P P P P P P P P	- - - - - - - - - - - - - - - - - - -	Administration (Teolo Cold Reactor) Inck on the pin ison next to a CAR to exclude its data from the Dashboard Degraps Manufacturing Extension Partnership (167) lick on the pin ison next to a CAR to include its data to the Dashboard. The Michigan Manufacturing Technology Center (161) Michigan Manufacturing Technology Center (161) Michigan Manufacturing Technology Center (161) Michigan Manufacturing Extension Center (205) Michigan Manufacturing Extension Center (205) Michigan Manufacturing Extension Partnership (166) Michigan Manufacturing Extension Partnership (166) Michigan Manufacturing Extension Partnership (210) Michigan Manufacturing Extension Partnership (212) Michigan Manufacturing Extension Partnership (212) Michigan Manufacturing Extension Partnership (171) Michigan Manufacturing Extension Partnership (172) Michigan Manufacturing Extension Partnership (173) Michigan Manufacturing Extension Partnership (175) Michigan Manufacturing Michigan Manufacturing Manufactu	Welcome kc	CAR STATUS Car State Technology CAR STATUS Reporting Survey Confirme FloridaMakes (2015-4) Rep.Elements/Funding Sources Dara of Directors CAR Information Clents Locations Contacts
ICP Enterprise	x://meis.nist.gov/dshbboard x - Page Safety Tool rse Information System All - Booaste Context Advantage Kentucky Alliance Reporting Dashboard Information Locations Staff Contacts Clients Clients Projets and Events Operating Outcomes Progress Plan Patters Board of Directors Stafe Funding Patters Stafe Contacts Contacts Stafe Contacts Contacts Stafe Contacts Cont		Projects and Events Contacts Co	- - - - - - - - - - - - - - - - - - -	Administrateries (Fools,	Welcome kc	CAR STATUS Reporting Survey Confirma FioridaMakes (2015-4) Reporting Survey Confirma FioridaMakes (2015-4) Rep.Elements/Funding Sources Board of Directors CAR Information Clents Locations Contacts Operating Outcomes Partners
A ME	2://meis.nist.gov/dshbboard		Projects and Events Contacts Contacts Contacts Contacts Contacts Clients Projects and Events Contacts Clients Progress Plan Progress Plan Progress Plan State Funding Partners Success Stories Funding Programs Regional Offices Survey Documents / Communications	- - - - - - - - - - - - - - - - - - -	Advantational and the second	Welcome kc	CAR STATUS Reporting Survey Confirma FioridaMakes (2015-4) Reporting Survey Confirma FioridaMakes (2015-4) Rep.Elements/Funding Sources Board of Directors CAR Information Clents Locations Contacts Operating Outcomes Partners
Company Compa	ac//meis.nist.gov/dishboard ac//meis.nist.gov/dishboard ac//meis.nist.gov/dishboard cl/libro Page × Safety × Tool forse Information System Other Car(s) Advantage Kentucky Alliance • Reporting Dashboard • Information • Locations • Staff • Contacts • Operating Outcomes • Projects and Events • Operating Outcomes • Partners • Batte Funding Partners • State Funding Programs • Regional Offices		Projects and Events Programs Programs Clients Projects and Events Programs Progr	- - - - - - - - - - - - - - - - - - -	Administration (Tools - Colf Resolution) Ick on the jin kon next to a CAR to exclude its data from the Dashboard Deciginal Manufacturing Extension Partnership (167) Ick on the pin kon next to a CAR to include its data to the Dashboard distribution of the main strategin and the main strateging of the main strateging	Welcome kc	CAR STATUS Reporting Survey Confirma FondManton Chents Locations Carlos CAR information Chents Locations Canton Chents Locations Canton Chents Locations Contacts Operating Outcomes Partners Progress Plan
CP Enterprise	b://meis.nist.gov/dishboard b://meis.nist.gov/dishboard cell Page * Safety * Tool fee Information System Cher Car(s) Advantage Kentucky Alliance @ Reporting Dashboard @ Information © Locations @ Staff E Contacts @ Clients © Operating Outcomes # Progress Plan # Partners Y Stafe Funding Partners Y Stafe Funding Partners Y Survey	<pre>>> * * * * * * * * * * * * * * * * * *</pre>	Projects and Events Orards Projects and Events Orards Progress Plan Progress Plan Progress Plan Progress Plan Progress Plan Staff Progress Plan Progress Progress		Administration (Tools,	Welcome kc	Offman Help Send Feedback Sign coffman Help Send Feedback Sign Action(s) Action(s) CAR STATUS Rep.Elements/Funding Sources Board offsath Rep.Elements/Funding Sources Board offsath CAR Information Cheris Locations Contacts Operating Outcomes Partners Progress Plan CAR DOCUMENT FloridaMakes
CEP Enterprise board Daashbo hboard D&B F Search B Search B Search B Compan Minorit ↓ UNS Nut (UNS Nut) ↓	ac//meis.nist.gov/dishboard ac//meis.nist.gov/dishboard ac//meis.nist.gov/dishboard cl/libro Page × Safety × Tool forse Information System Other Car(s) Advantage Kentucky Alliance • Reporting Dashboard • Information • Locations • Staff • Contacts • Operating Outcomes • Projects and Events • Operating Outcomes • Partners • Batte Funding Partners • State Funding Programs • Regional Offices	<pre>>> * * * * * * * * * * * * * * * * * *</pre>	Projects and Events Programs Programs Clients Projects and Events Programs Progr		Administrateries (Facility - Oakl Resolution) Reckon the pin son next to a CAR to exclude its data from the Dashboard Exclose the pin son next to a CAR to exclude its data from the Dashboard Decision of the pin son next to a CAR to include its data to the Dashboard The pin son next to a CAR to include its data to the Dashboard The Mission Enterpine (165) The Mission Enterpine (166) The Mission Enterpine (166) The Mission Enterpine (167) The Mission Enterpine (167) The Mission Enterpine Statistical Pathership (166) The Mission Enterpine Manufacturing Extension Pathership (170) The Mission Manufacturing Extension Pathership (170) The Mission Manufacturing Extension Pathership (170) The Month Cardina Manufacturing Extension Pathership (170) The Month Cardina Manufacturing Extension Pathership (199) The Montherstern Pernsylvania Industrial Resource Center (179) The Mission Manufacturing Extension Pathership (219) The Mi	Welcome kc	CAR DOCUMENT CAR DOCUMENT

- 6. Ensure that you have the proper Reporting Period selected.
- 7. Verify that the CAR Information listed is current. If not, update the record as needed.
- 8. Click Action(s) \rightarrow Submit for Reporting Period
- 9. You are redirected to the CAR Dashboard. If you have successfully submitted CAR Information the Status Icon 🥏 will be green.

Updating CAR Information

- 1. From your browser go to <u>https://meis.nist.gov</u>.
- The MEP login screen will be shown. Read the security warning on the page and check the checkbox indicating that you have read and understand the warning and agree with the NIST MEIS Acceptable Use Policy.
- 3. Enter your username and password and click Sign In.
- 4. Hover the cursor on CIP from the Top Navigation Bar, your default CAR should be displayed just under the separator line along with all of the reporting entities you have access. If the CAR displayed is not the CAR you wish to view, hover your mouse on the "Other CAR(s)" link just above the separator bar. A menu with all of the other CARs will

be displayed. Click on the Menu Icon \equiv to view data elements from any other CAR in the list. When you click on the Menu Icon, the reporting entities available to you from the other CAR are listed. Each of those items are links where you can drill down into data records.

- 5. Click CIP →CAR Information → Submit Quarterly Reports or Click CIP →CAR Information. Your CAR information appears.
- 6. Fill in the required data.
- 7. Click the "OK" button to save the information. You will then be taken back to the CAR Information List Page.

Locations

Locations are physical addresses where CAR, sub-recipient, or partner staff are based or deliver services. The Locations are intended to provide NIST MEP with general contact information such as address and phone information. Some locations can be partner's service delivery locations. MEP will use this information to communicate our national coverage area with our various stakeholders. It is the CAR's responsibility to ensure all of its locations are included in the locations listing. A comprehensive list of data fields is included in Appendix G Business Entities – Locations.

Submitting and Reviewing Locations

- 1. From your browser go to <u>https://meis.nist.gov</u>.
- The MEP login screen will be shown. Read the security warning on the page and check the checkbox indicating that you have read and understand the warning and agree with the NIST MEIS Acceptable Use Policy.
- 3. Enter your username and password and click Sign In.
- 4. Hover the cursor on CIP from the Top Navigation Bar, your default CAR should be displayed just under the separator line along with all of the reporting entities you have access.

🗲 🛞 🦉 https://meis.nixt.gov/dashboard 🖉 🖓 着 🖒 📄 FS Dynamic Webtop 🧭 Dashboard - MEP's Enterpri X 🚯 Reration Task Rems - NPR Rems 🖉 Conr	necticut State Technology 🔐 🏠 🔅
🙀 🕶 🗔 👻 🖃 🖶 Page 🕶 Safety 🕶 Tools 🕶 🚱 📽 🌐 🕼	
MEIS - MEP Enterprise Information System Welcome kcoff	fman Help Send Feedback Sign Out
Dashbaard CIB Banade Control Communities CORE V Links V D&B V Administration/Tools V Self Service V CAR Dashba	Action(s) 🔻
Dashboard Advantage Kentucky Alliance @ Reporting Dashboard	
Information Submit Quarterly Reports Search Revew Quarterly Submissions Revew Quarterly Submissions Search Reset Employee Size (Establishment); Indicator Export Stand-alone Minicitator Export Stand-alone Polyeithan Submit Stand-alone Minicitator Polyeithan Submit Stand-alone Minicitator Polyeithan Submit Stand-alone Minicitator Polyeithan Submit Stand-alone Minicitator State Projects and Events Export Stand-alone Number Address Employee Size Industry Type State Industry Type Solorating Partners State Funding Partners	CAR STATUS Reporting Survey Confirms FiondaMakes (2015-4) Rep.Elements/Funding Sources Board of Directors CAR Information Clients Locations Contacts Operating Outcomes Partnes Progress Plan
Survey Survey	CAR DOCUMENT FloridaMakes DnB Company File (2:24/2015) ⁵ Document/Funding Program ME 7(5) 9(100% *
ntp://mes.nacgov/cP/cAv2se	▲ I III IIII IIII IIIIIIIIIIIIIIIIIIII

5. If the CAR displayed is not the CAR you wish to view, hover your mouse on the "Other CAR(s)" link just above the separator bar. A menu with all of the other CARs will be

displayed. Click on the Menu Icon \equiv to view data elements from any other CAR in the list. When you click on the Menu Icon, the reporting entities available to you from the other CAR are listed. Each of those items are links where you can drill down into data records.

_	🛛 🖶 🔻 Page 🕶 Safety 🕶 Tools 🕶	. ∰▲ 🎕 👘 🔅 mi				
MEP Enter	prise Information System		w	elcome ko	offman Help Send Feedback Sign C	Dut
hboard		0 III 0005 III 000			Action(s)	-
Dashbo	Other Car(s)	Click on the menu icon next to a CAR to access it's CIP menu	Click on the pin icon next to a CAR to exclude its data from the Dashboard.	1		
Dasnbo		E FloridaMakes (257)	E Georgia Manufacturing Extension Partnership (167)			
_	Advantage Kentucky Alliance					
shboard	Reporting Dashboard	Click on the menu icon next to a CAR to access it's CIP menu View active Car(s) View Inactive Car(s)	, Click on the pin icon next to a CAR to include its data to the Dashboard.			
_		= → Advantage Kentucky Alliance (238)				
D&B F	Information	= -□ Alabama Technology Network (165)	Mid-America Manufacturing Technology Center (101)		- CAR STATUS	
Search B	Sections	ite - Arizona Commerce Authority (240)	Missouri Enterprise (169)		- CAR STATUS	
Compan	🐁 Staff 🔹 🕨	Anzona Commerce Adulting (240)	Minisouri Enterprise (169) Extension Center (205)		Reporting Survey Confirma	
Indicator	Contacts	= - Arkansas Manufacturing Solutions (173) = - California Manufacturing Technology Consulting (168			FloridaMakes (2015-4)	
🗆 Minorit	🤹 Clients 🔹 🕨	= - Casilyst Connection (172)	Neoraska Manufacturing Extension Partnership (166) E - Mevada Industry Excellence (209)		Rep.Elements\Funding Sources	
DUNS Nui	Projects and Events				Board of Directors	
	Operating Outcomes	Connecticut State Technology Extension Program (19			CAR Information	
	Progress Plan	Corporation for Manufacturing Excellence (Manex) (2			Locations	
	M Partners	= → Delaware Technical and Community College (188) = →	Wew Mexico Manufacturing Extension Partnership (212)		Contacts	
	Board of Directors	Delaware Valley Industrial Resource Center (175)	-Wew York Manufacturing Extension Partnership (176)		Operating Outcomes	
	State Funding Partners	Enterprise Minnesota (156)			Partners	
	-	GENEDGE ALLIANCE (178)	= - North Dakota Manufacturing Extension Partnership (199)		Progress Plan	
	V Success Stories	→ = → Idaho TechHelp (201)	Human Northeastern Pennsylvania Industrial Resource Center (192)			
- ME	\$ Funding Programs		nd (164) - Worthwest Pennsylvania Industrial Resource Center (179)		- CAR DOCUMENT	
⊿ CP	Regional Offices	Illinois Manufacturing Excellence Center - Downstate			FloridaMakes	
-'	Survey	□ = - Impact Washington (211)	Cklahoma Manufacturing Alliance (157)	<u>/ ^</u>	DnB Company File (2/24/2015)	
	Documents / Communications	= - Judiana MER Rundua Technical Assistance Parmeting				
	😁 Email Recipient	By: Clara			Document/Funding Program (70)	
- E		USDA Ag	Research Collaboration Webinar 2/16 2:30pm		Drogroop Dian (20	00%

5 - 2	🛛 🖶 💌 Page 🕶 Safety 💌 Tools 💌	• 🚱 • 🐗 🚚 🔅 🖳	
MEP Enter	prise Information System	FloridaMakes	Welcome kcoffman Help Send Feedback Sign Out
shboard Dashbo ashboard	CID Bonote South Control Contr	Reporting Dashboard Anormation Locations Staff Contacts	Action(s) ← Action(s) ← Inck on the pin kon next to a CAR to exclude its data from the Dashboard. Action(s) ← Inck on the pin kon next to a CAR to include its data to the Dashboard. Action(s) ← Inck on the pin kon next to a CAR to include its data to the Dashboard. Action(s) ← Inck on the pin kon next to a CAR to include its data to the Dashboard. Action(s) ← Inck on the pin kon next to a CAR to include its data to the Dashboard. Include its data to the Dashboard.
D&B F Search B Compan Indicator: Minorit DUNS Nur	Locations Staff Contacts Clients Clients Clients Projects and Events Progress Plan Bartners Bard of Directors Staff Ending Partners Staff Ending Partners Success Stories	Clients Clien	CAR STATUS Armerica Manufacturing Technology Center (191) Armerica Manufacturing Technology Center (191) Armerica Manufacturing Extension Center (205) Armerica Manufacturing Extension Partnership (166) Armerica Manufacturing Extension Partnership (210) Arme
✓ ME	S Funding Programs Regional Offices Survey Documents / Communications C Final Recipient	Boodinents / communications Email Recipient The Impact Washington (211) Juni Indiana MED Rundua Tachnical Acc	164) = ¹ / ₂ ¹ Northwest Pennsylvania Industrial Resource Center (179) (iii) = ¹ / ₂ ¹⁰ Ohio Manufacturing Extension Partnership (219) = ¹ / ₂ ¹⁰ Okiahoma Manufacturing Alliance (157) = ¹ / ₂ ¹⁰ Okiahoma Manufacturing Alliance (157) Distance Alliance (157) = ¹ / ₂ ¹⁰ Okiahoma Manufacturing Alliance (157) Distance Alliance (157) = ¹ / ₂ ¹⁰ Okiahoma Manufacturing Alliance (157)

- 6. Click CIP →Locations → Submit Quarterly Reports
- 7. Ensure that you have the proper Reporting Period selected.
- 8. Verify that the Locations listed are current. If not, add or remove Locations as needed.
- 9. Click Action(s) \rightarrow Submit for Reporting Period
- 10. You are redirected to the CAR Dashboard. If you have successfully submitted Location information the Status Icon 📀 will be green.

Adding a New Location

- 1. From your browser go to <u>https://meis.nist.gov</u>.
- The MEP login screen will be shown. Read the security warning on the page and check the checkbox indicating that you have read and understand the warning and agree with the NIST MEIS Acceptable Use Policy.
- 3. Enter your username and password and click Sign In.
- 4. Hover the cursor on CIP from the Top Navigation Bar, your default CAR should be displayed just under the separator line along with all of the reporting entities you have access. If the CAR displayed is not the CAR you wish to view, hover your mouse on the "Other CAR(s)" link just above the separator bar. A menu with all of the other CARs will be displayed. Click on

the Menu Icon = to view data elements from any other CAR in the list. When you click on the Menu Icon, the reporting entities available to you from the other CAR are listed. Each of those items are links where you can drill down into data records.

- Click CIP →Locations → Submit Quarterly Reports or Click CIP →Locations. Note: Adding/removing records can be done either from the List or Submit Quarterly Reporting Forms.
- 6. Click Action(s) \rightarrow Add New
- 7. Fill in the required data.
- 8. Click the "OK" button to create the Location. You are then taken to the Location Edit Page.

Updating a Location

- 1. From your browser go to <u>https://meis.nist.gov</u>.
- The MEP login screen will be shown. Read the security warning on the page and check the checkbox indicating that you have read and understand the warning and agree with the NIST MEIS Acceptable Use Policy.
- 3. Enter your username and password and click Sign In.
- 4. Hover the cursor on CIP from the Top Navigation Bar, your default CAR should be displayed just under the separator line along with all of the reporting entities you have access. If the CAR displayed is not the CAR you wish to view, hover your mouse on the "Other CAR(s)" link just above the separator bar. A menu with all of the other CARs will be displayed. Click on

the Menu Icon \equiv to view data elements from any other CAR in the list. When you click on the Menu Icon, the reporting entities available to you from the other CAR are listed. Each of those items are links where you can drill down into data records.

- Click CIP →Locations → Submit Quarterly Reports or Click CIP →Locations. Note: Adding/removing records can be done either from the List or Submit Quarterly Reporting Forms.
- 6. Click the View/Edit icon is for the appropriate Location that you want to Edit. You will be taken to the Location Edit Page.
- 7. Fill in the required data.
- 8. Click the "OK" button to save the information. You will then be taken back to the Location List Page.

Removing a Location

- 1. From your browser go to <u>https://meis.nist.gov</u>.
- The MEP login screen will be shown. Read the security warning on the page and check the checkbox indicating that you have read and understand the warning and agree with the NIST MEIS Acceptable Use Policy.
- 3. Enter your username and password and click **Sign In**.
- 4. Hover the cursor on CIP from the Top Navigation Bar, your default CAR should be displayed just under the separator line along with all of the reporting entities you have access. If the

CAR displayed is not the CAR you wish to view, hover your mouse on the "Other CAR(s)" link just above the separator bar. A menu with all of the other CARs will be displayed. Click on

the Menu Icon \equiv to view data elements from any other CAR in the list. When you click on the Menu Icon, the reporting entities available to you from the other CAR are listed. Each of those items are links where you can drill down into data records.

- 5. Click CIP →Locations → Submit Quarterly Reports
- 6. Ensure that you have the proper Reporting Period selected
- 7. Click the checkbox in the "Archive" column for the Location you want to remove.
- 8. Click Action(s) \rightarrow Submit for Reporting Period
- 9. You are redirected to the CAR Dashboard. If you have successfully submitted Location information

 the Status Icon
 will be green.

Staff

The Staff submission is intended to provide the CAR a mechanism for reporting on its active workforce. Anyone devoted to the CAR, either as an employee or sub-recipient providing part of a partner's cash or in-kind contributions, as delineated in the CARs current operating plan, is considered part of the CARs staff and should be reported. CAR Staff members are automatically included in the staff listing when they register for access to the MEP MEIS. It is the CARs responsibility to ensure all of its members are included in the staff listing and associated with any Funding Agreements they are working on in any capacity (delivering services, project management, and administrative overhead). Please encourage staff members to register at https://meis.nist.gov.

The staff listing is a compilation of registered CAR staff users. NIST MEP requires that the staff listing is updated quarterly. Each CAR staff member is responsible for maintaining his or her own record. Personnel assigned the **Reporting Role** will be able to edit some data fields in their CAR staff's records.

Sub-recipients on funding agreements have to designate their staff as eligible to work on a prime's funding agreement. If you are the prime, and the sub-recipient in question is listed in MEIS as a sub-recipient to the funding agreement in question, (See Sub-recipients following this section) then you will need to contact the sub-recipient to have the staff member allocated to your Funding Agreement before the staff member will be listed in the Staff listing.

Submitting and Reviewing CAR Staff

- 1. From your browser go to <u>https://meis.nist.gov</u>.
- The MEP login screen will be shown. Read the security warning on the page and check the checkbox indicating that you have read and understand the warning and agree with the NIST MEIS Acceptable Use Policy.
- 3. Enter your username and password and click Sign In.
- 4. Hover the cursor on CIP from the Top Navigation Bar, your default CAR should be displayed just under the separator line along with all of the reporting entities you have access.

5 - 13	🖶 🔻 Page 🕶 Safety 💌 Tools 🖲	• 🕢 • 🦑 💯 🔅 🖳					
- MEP Enterp	orise Information System			w	elcome kcoffman Hel	p Send Feedback Sign	Out
ishboard Dashbo	CIP - Papate - Soareb - Other Car(s)	Continuinues + CONE + E	inks v D&B v Administration/Tools v	Self Service V		Action(s)	•
ashboard	Advantage Kentucky Alliance						
	🚮 Information	Submit Quarterly Reports					
D&B F	🎭 Locations 🔹	Review Quarterly Submissions			🙆 🗕 CA	R STATUS	
Search B	Staff •	Iteria :	State : Phone (Area Code)		Reportin	ng Survey Confirma	
Compan Indicator:	Contacts		Employee Size (Establishment):	Search Reset	FloridaMa	akes (2015-4)	
Minorit	🤞 Clients 🔹	Export Stand-alone	Min: Max:			ents\Funding Sources	
DUNS Nui	Projects and Events	Location Type Phone Nu	umber Address	Employee Size Industry Type		f Directors	
	Operating Outcomes				CAR Info Clients	ormation	
	Progress Plan				Location	19.	
	Partners				Contacts		
	Board of Directors				Operatin	ng Outcomes	
	State Funding Partners				Partners	3	
	Y Success Stories				Progress	s Plan	
- ME	\$ Funding Programs		COMMUNITIES		() - CA		
	Regional Offices		COMMONTIES				
▲ CP	Survey		Submissions Upcoming Events	Knowledge Base	FloridaN		
	Documents / Communications		PSU asks MEP Centers to partner with Partnering with America Makes and ME		DnB Com	npany File (2/24/2015)	
	B Email Recipient		By: Clara Asmail		Documen	t/Funding Program (70	

5. If the CAR displayed is not the CAR you wish to view, hover your mouse on the "Other CAR(s)" link just above the separator bar. A menu with all of the other CARs will be displayed. Click on the Menu

Icon \equiv to view data elements from any other CAR in the list. When you click on the Menu Icon, the reporting entities available to you from the other CAR are listed. Each of those items are links where you can drill down into data records.

_	Page Yage Yag	ls 🕶 🌘	Ø• @ ₩ © ₩	W	elcome ko	offman Help Send Feedback Sign Out
hboard	CIP Deports Second	h.₩ ►	Communities CODE Links DRD = Click on the menu icon next to a CAR to access it's CIP menu.	Administration (Tools = Coll Consists = Citle Consists = Citle Constants)]	Action(s) 🔻
Jashbo			= Ø FloridaMakes (257)	E Georgia Manufacturing Extension Partnership (167)		
shboard	Advantage Kentucky Alliance		View active Car(s) View Inactive Car(s)	Click on the pin icon next to a CAR to include its data to the Dashboard.		
	Information		Advantage Kentucky Alliance (238)			
D&BF	% Locations		Alabama Technology Network (165)	Hid-America Manufacturing Technology Center (191)		- CAR STATUS
Search B	& Staff	▶ ite	e = - Arizona Commerce Authority (240)			Reporting Survey Confirma
Compan	Contacts		Arkansas Manufacturing Solutions (173)	Montana Manufacturing Extension Center (205)		FloridaMakes (2015-4)
Indicator: Minorit	d Clients	• 10	a = → California Manufacturing Technology Consulting (168)			Rep.Elements/Funding Sources
	Projects and Events		Catalyst Connection (172)			Board of Directors
			= - Connecticut State Technology Extension Program (15	5) = - New Hampshire Manufacturing Extension Partnership (210)		CAR Information
	Operating Outcomes	•	= - Corporation for Manufacturing Excellence (Manex) (20	(4) How Jersey Manufacturing Extension Program (180)		Clients
	A Progress Plan	•	E - Delaware Technical and Community College (188)	New Mexico Manufacturing Extension Partnership (212)		Locations
(🙀 Partners	•	⊟ → Delaware Valley Industrial Resource Center (175)			Contacts
	Board of Directors	•	Enterprise Minnesota (156)	E - North Carolina Manufacturing Extension Partnership (171)		Operating Outcomes
	State Funding Partners		GENEDGE ALLIANCE (178)			Partners
	Y Success Stories		= -H Idaho TechHelp (201)			Progress Plan
- ME	\$ Funding Programs	-		(164) = 🖓 Northwest Pennsylvania Industrial Resource Center (179)		- CAR DOCUMENT
- IVIC	Regional Offices		= -III Illinois Manufacturing Excellence Center - Downstate			
⊿ CP	Survey			= -₩ Oklahoma Manufacturing Alliance (157)	~	FloridaMakes
()	Documents / Communications					DnB Company File (2/24/2015)
()	 Documents / Communications Email Recipient 		By: Clara A			Document/Funding Program (70)
		_	USDA Ag	vesearun oonaooranon webinar 200 2.30pm		Brogross Blas (20

5 - 5	🗄 🖶 💌 Page 💌 Safety 💌 Tools 💌	🛛 🕈 🥠 😳 🖳	
MEP Enter	rprise Information System	FloridaMakes	Welcome kcoffman Help Send Feedback Sign O
shboard Dashbo Ishboard	CIP = Penete = Coarch = Other Car(s) - Advantage Kentucky Alliance Reporting Dashboard	 Reporting Dashboard Information Locations Staff 	Automisistration (Tranks) Cert Previous Action(s) lick on the pin icon next to a CAR to acclude its data from the Dashboard. ■ ■ Ø Georgia Manufacturing Extension Partnership (167) Ick on the pin icon next to a CAR to include its data to the Dashboard.
D&B F Search B Compan Indicator: Minorit DUNS Nur	Contacts Contacts Clients Clients	Contacts Clents	
- ME		 Documents / Communications Email Recipient 	164) = 🖓 Northwest Pennsylvania Industrial Resource Center (179)
⊿ CP	Regional Offices Survey Communications Communications Communications	- Juai Indiana MER Durdua Technical Ase	Best → Dio Manufacturing Extension Partnership (219) B → Dickahoma Manufacturing Alliance (157) Diskahoma Manufacturing Alliance (157) Bry Clara Asmail USDA An Research Collaboration Webinar 2/16 2:30pm

- 6. Click CIP \rightarrow Staff \rightarrow Submit Quarterly Reports
- 7. Ensure that you have the proper Reporting Period selected.
- Verify that the Staff list is current and complete and that all staff are assigned to the appropriate funding agreements. If a staff member is not listed, you will need to request that they register for an account at <u>https://meis.nist.gov</u>.
- 9. To the right on the Staff grid, columns of checkboxes are visible for each Funding Agreement, click the checkbox for each Funding Agreement a staff member is working. Click the Help Icon @ to list detailed information about the Funding Agreement.
- 10. Click Action(s) \rightarrow Submit for Reporting Period
- 11. You are redirected to the CAR Dashboard. If you have successfully submitted Staff information the Status Icon
 will be half green/half yellow indicating the submission is "Passed Pending MEP Review".

Adding Staff – Prime Recipient

- 1. Staff can only be added by having the staff member register for a MEIS account at https://meis.nist.gov.
- 2. Click on the Register Here! Link.
- 3. Fill in the requested information. A comprehensive list of data fields is included in Appendix G Business Entities User Registration/Staff.
- 4. Click the **Preview Button** to review the information you submitted. If the information is not correct you will be able to edit and resubmit.
- 5. After registration information is confirmed, click on the **Submit** button.

Note: It should not take longer than two business days to receive your email confirmation to access the SFC. The delay is necessary to ensure only approved members of the system are provided access to the site.

Adding Staff – Sub-recipient

Sub-recipients on funding agreements have to designate their staff as eligible to work on a prime's funding agreement. If you are the prime and the sub-recipient in question is **NOT** listed in MEIS as a sub-recipient to the funding agreement in question (See Sub-recipients section), then you will need to contact the sub-recipient to have their staff member allocated to your Funding Agreement before the staff member will be listed in the Staff listing. (See Submitting and Reviewing CAR Staff above).

Removing Staff

- 1. From your browser go to <u>https://meis.nist.gov</u>.
- The MEP login screen will be shown. Read the security warning on the page and check the checkbox indicating that you have read and understand the warning and agree with the NIST MEIS Acceptable Use Policy.
- 3. Enter your username and password and click Sign In.
- 4. Hover the cursor on CIP from the Top Navigation Bar, your default CAR should be displayed just under the separator line along with all of the reporting entities you have access. If the CAR displayed is not the CAR you wish to view, hover your mouse on the "Other CAR(s)" link just above the separator bar. A menu with all of the other CARs will be displayed. Click on

the Menu Icon = to view data elements from any other CAR in the list. When you click on the Menu Icon, the reporting entities available to you from the other CAR are listed. Each of those items are links where you can drill down into data records.

- 5. Click CIP \rightarrow Staff \rightarrow Submit Quarterly Reports
- 6. Ensure that you have the proper Reporting Period selected.
- 7. Click the checkbox in the "Archive" column for the Staff member(s) you want to remove.
- 8. Click Action(s) \rightarrow Submit for Reporting Period
- 9. You are redirected to the CAR Dashboard. If you have successfully submitted Staff information the Status Icon 📀 will be green.

CARs may request that a staff member's account be removed from the list at any time (not just during quarterly reporting). The request to Archive requires an action by NIST MEP, please allow 1-2 business days for account removal.

Updating CAR Staff (Reporting Role)

- 1. From your browser go to <u>https://meis.nist.gov</u>.
- The MEP login screen will be shown. Read the security warning on the page and check the checkbox indicating that you have read and understand the warning and agree with the NIST MEIS Acceptable Use Policy.

- 3. Enter your username and password and click **Sign In**.
- 4. Hover the cursor on CIP from the Top Navigation Bar, your default CAR should be displayed just under the separator line along with all of the reporting entities you have access. If the CAR displayed is not the CAR you wish to view, hover your mouse on the "Other CAR(s)" link just above the separator bar. A menu with all of the other CARs will be displayed. Click on

the Menu Icon = to view data elements from any other CAR in the list. When you click on the Menu Icon, the reporting entities available to you from the other CAR are listed. Each of those items are links where you can drill down into data records.

- 5. Ensure that you have the proper Reporting Period and Funding Agreement ID selected.
- Click CIP → Staff → Submit Quarterly Reports or Click CIP → Staff. Note: Adding/updating/removing records can be done either from the List or Submit Quarterly Reporting Forms.
- 7. Click the View/Edit icon 🧼 for the appropriate Staff member that you want to Edit. You will be taken to the Staff Edit Page.
- 8. Fill in the required data.
- 9. Click the "OK" button to save the information. You will then be taken back to the Staff List Page.

Updating CAR Staff (User)

- 1. From your browser go to https://meis.nist.gov.
- The MEP login screen will be shown. Read the security warning on the page and check the checkbox indicating that you have read and understand the warning and agree with the NIST MEIS Acceptable Use Policy.
- 3. Enter your username and password and click **Sign In**.
- 4. Hover the cursor on CIP from the Top Navigation Bar, your default CAR should be displayed just under the separator line along with all of the reporting entities you have access. If the CAR displayed is not the CAR you wish to view, hover your mouse on the "Other CAR(s)" link just above the separator bar. A menu with all of the other CARs will be displayed. Click on

the Menu Icon = to view data elements from any other CAR in the list. When you click on the Menu Icon, the reporting entities available to you from the other CAR are listed. Each of those items are links where you can drill down into data records.

- 5. Click Self Service \rightarrow My Profile to update your contact information.
- 6. Click Self Service \rightarrow Update Username/Password to change your username and/or password.
- 7. Fill in the required data.
- 8. Click the "OK" button to save the information. You will then be taken back to the Staff List Page.

Contacts

Contacts are composed of CAR officials with specific duties for which there is the opportunity to correspond as a group. Information about contacts is intended to provide NIST MEP with the required information to effectively communicate with the correct CAR staff through mailing lists and working groups. Changes made to contacts will be immediate and automatically transferred to the appropriate MEP mailing lists that correspond to those positions. A comprehensive list of data fields is included in Appendix G Business Entities – Contacts.

Submitting and Reviewing Contacts

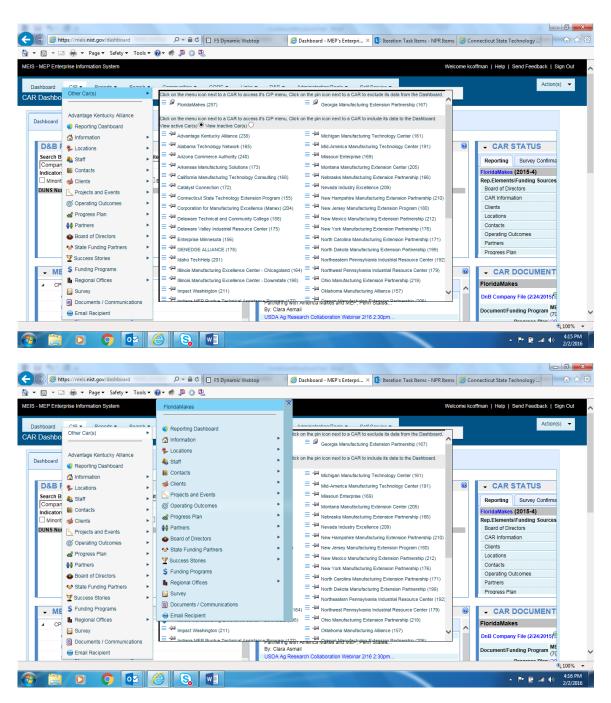
- 1. From your browser go to <u>https://meis.nist.gov</u>.
- The MEP login screen will be shown. Read the security warning on the page and check the checkbox indicating that you have read and understand the warning and agree with the NIST MEIS Acceptable Use Policy.
- 3. Enter your username and password and click Sign In.

4. Hover the cursor on CIP from the Top Navigation Bar, your default CAR should be displayed just under the separator line along with all of the reporting entities you have access.

B 14 Te-	0.		And a state of the	
(-)	https://meis.nist.gov/dashboard	,O → 🔒 🖒 🔲 F5 Dynamic	Webtop 🧔 Dashboard - MEP's Enterpri × 🚯 Iteration Task Items - NPR Items 🧔	Connecticut State Technology 🔐 🏠 🔅
☆ • ⊠ •	🖃 🖶 🔻 Page 🕶 Safety 🕶 Tools 🕶	• @ • # 💷 🔅 🔍		
MEIS - MEP En	terprise Information System		Welcome	kcoffman Help Send Feedback Sign Out
Dashboard CAR Dashb	Other Car(s)	Contraction Conte -	Links • D&B • Administration/Tools • Self Service •	Action(s) 🔻
Dashboard	Advantage Kentucky Alliance			
D&B Search Compa Indicate DUNS N	B Staff F an Contacts F rit S Clients	Submit Quarterly Reports Review Quarterly Submissions Teria : Export Stand-alone Location Type Phone M	State : Phone (Area Code) : Search Reset Employee Size (Establishment): Min: Max: Employee Size Industry Type	CAR STATUS Reporting Survey Confirma FioridaMakes (2015-4) Rep.Elements/Funding Sources Board of Directors CAR Information Cilents Locations Contacts
• M 4 c	Begional Offices			FloridaMakes DnB Company File (2/24/2015) ^S
	17		USDA Ag Research Collaboration Webinar 2/16 2:30pm	Drogroop Dian (20
https://meis.nist.g				€ 100% -
	🖸 🚺 🔤			▲ I III III III IIII IIII IIII IIIIIIII

6. If the CAR displayed is not the CAR you wish to view, hover your mouse on the "Other CAR(s)" link just above the separator bar. A menu with all of the other CARs will be displayed.

Click on the Menu Icon \equiv to view data elements from any other CAR in the list. When you click on the Menu Icon, the reporting entities available to you from the other CAR are listed. Each of those items are links where you can drill down into data records.



- 6. Click CIP → Contacts → Submit Quarterly Reports
- 7. Ensure that you have the proper Reporting Period and Funding Agreement ID selected.
- 8. Verify that the contacts listed are current. If not, add or remove contacts as needed.
- 9. Click Action(s) → Submit for Reporting Period
- 10. You are redirected to the CAR Dashboard. If you have successfully submitted Contact information the Status Icon 😔 will be green.

Adding/Removing Contacts

Adding Members to Contact Type

- 1. From your browser go to https://meis.nist.gov.
- The MEP login screen will be shown. Read the security warning on the page and check the checkbox indicating that you have read and understand the warning and agree with the NIST MEIS Acceptable Use Policy.
- 3. Enter your username and password and click **Sign In**.
- 4. Hover the cursor on CIP from the Top Navigation Bar, your default CAR should be displayed just under the separator line along with all of the reporting entities you have access. If the CAR displayed is not the CAR you wish to view, hover your mouse on the "Other CAR(s)" link just above the separator bar. A menu with all of the other CARs will be displayed. Click on

the Menu Icon = to view data elements from any other CAR in the list. When you click on the Menu Icon, the reporting entities available to you from the other CAR are listed. Each of those items are links where you can drill down into data records.

- 5. Click CIP → Contacts → Submit Quarterly Reports
- 6. Ensure that you have the proper Reporting Period and Funding Agreement ID selected.
- 7. Click the arrow to the left of the Contact Type. Any Contacts assigned to that Contact Type are displayed in the table.
- 8. Click the View/Edit icon for the Contact Type. You will be taken to the Contact Type edit page. On the Contact Type page, you'll see an Existing Members section.
- 9. Using the list box of Staff Members add staff to the Contact Type (you can use the CTRL + Click or SHIFT + Click key combinations to select multiple list items).
- 10. Once Staff are selected, click the top button in the middle column () to add them from the left-hand side of the column to the right-hand side of the column. These users are selected to be added to the Existing Members List.
- 11. Click the "Add" button to add the users to the Existing Members list.

Removing Members to Contact Type

- 1. In the "Existing Members" section, select the checkbox for the users to be removed.
- 2. Click the "Remove Selected" link, to remove the Members.
- 3. A dialog box appears asking for you to confirm. Click "OK" in the dialog box to remove the selected members.
- 4. Click either of the "OK" buttons to finish editing the Contact Type and return to the Contact Submission Page.

Contact Types

Field Name	Instructions	Example
	CAR Officials	
Center Director (Center Operations)	Choose the CAR Director's name from the list. Only those CAR staff members who are registered users of MEIS will be available in list.	Bonnie DelConte
Project Manager (AMJIAC, MiiA, M- TAC, and B2B Network)	Choose the CAR Lead's name from list. Only those CAR staff members who are registered users of MEIS will be available in list.	Dana Stone
Financial/Operations Manager (Center Operations, AMJIAC, MiiA, M- TAC, and B2B Network)	Choose the Financial/Operations Manager's name from list. Only those CAR staff members who are registered users of MEIS will be available in list.	Scott Sipe
MEP Scouts	Regional Make it in America (MiiA) Scout identified for doing MiiA Scouting for center	
Reporting Contact (Center Operations, AMJIAC, MiiA, M- TAC, and B2B Network)	Choose the name of person responsible for Reporting from list. This person will serve as the CAR contact for NIST MEP for reporting. Only those CAR staff members who are registered users of MEIS will be available in list.	Barb Forni
Survey Contact (Center Operations, AMJIAC, MiiA, M- TAC, and B2B Network)	Choose the name of person responsible for the Survey from list. This person will serve as the CAR contact for the survey house and NIST MEP for survey-related questions and issues. Only those CAR staff members who are registered users of MEIS will be available in list.	Rebekah McCarter
Marketing Manager (Center Operations)	Choose the name of person responsible for CAR Marketing from list. Only those CAR staff members who are registered users of MEIS will be available in list.	Deborah Nash
CAR Review	Person(s) at the CAR who receive the automatic notifications related to the Annual and Panel Reviews.	Jennifer Huffmon
Director Notification	Choose the name of person(s) to receive the notifications that Center Director receives	David Satterfield

Clients (Center Operations, AMJIAC, MiiA, and M-TAC, B2B Network)

Client information can be submitted to NIST MEP in two ways, either a single or batch submission. Both types of submissions are detailed below. The client file has two tabs – one contains the information that the CAR has provided for the client and the other contains information that is pulled from the mydnb.com database. A ! beside any field, means that the data that you entered differs from D&Bs data. You can hover over the ! and right click to accept the data if you believe it to be accurate. Or, if you believe what you entered is the most accurate, leave as is. A ! beside a NAICS Code should be a notice to you that you may not have the most appropriate NAICS Code for the client and MEIS will not accept the client.

A comprehensive list of data fields is included in Appendix F Business Entities – Clients.

Single or Batch Submission

The NIST MEP database must contain one record for each new client manufacturing establishment (CME) the CAR has worked with during the quarter. If you are working with a CME that has been previously submitted into the NIST MEP database, there is no need to update the client record unless information (address, phone number, NAICS, employee size, etc.) has changed since last reported.

If you are a consortium of CARs working with a sub recipient's client, you will need to submit the client as a new client associated with your organization and assign the client a unique CAR client ID number.

NOTE: A new NIST/MEP unique client ID will be assigned to the client. NIST/MEP will be using Dun and Bradstreet numbers to distinguish between firms and establishments resulting in a more accurate count of unique clients served within the entire MEP System.

NIST MEP uses client records for the purpose of conducting an in-house project impact survey measuring the realized impacts (sales, investment, employment, cost of goods sold, etc) of our services to our clients. Client information may also be used for other purposes such as market and industry research and the coordination of National Account activities.

In order to be successfully submitted into the NIST MEP database, clients must have valid manufacturing NAICS codes or be assigned NAICS Code 541711 or 541712 identifying the client as having a Research and Development function. Please see the list of current manufacturing NAICS codes, Sectors 31-33, at http://www.census.gov/manufacturing/numerical_list/.

Expansion of NAICs Codes effective April 1, 2014

- 423510 Metal Service Centers and Other Metal Merchant Wholesalers
- 488991 Packing and Crating
- 541330 Engineering Services
- 541380 Testing Laboratories
- 561910 Packaging and Labeling Services
- 811310 Commercial and Industrial Machinery & Equipment (except Automotive & Electronic) Repair & maintenance

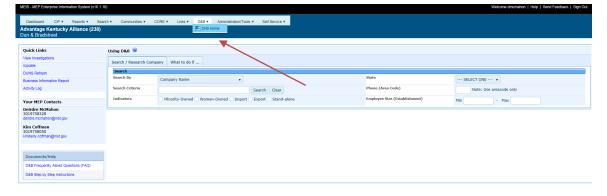
In order to be accepted into MEIS, clients must have a DUNS Number that corresponds with a manufacturing or Research and Development NAICS Code or one of the expanded NAICS Codes. NIST MEP through our relationship with Dun and Bradstreet has provided centers with a one-stop-shop

portal within MEIS for obtaining DUNS numbers and obtaining or adding manufacturing and Research and Development NAICS Codes. Please use the D&B Portal located within MEIS, <u>https://meis.nist.gov/_layouts/MEIS/Admin/DandB/dunshome.aspx</u>, for obtaining DUNS Numbers and NAICS Codes and researching your clients. If you do not have a username and password for MEIS, you can register at <u>https://meis.nist.gov</u>.

We realize that you may be providing technology deployment services to clients that may not be specifically identified with a manufacturing NAICS code. If the client is engaged in R&D in the physical, engineering, and life sciences, such as agriculture, electronics, environmental, biology, botany, biotechnology, computers, chemistry, food, fisheries, forests, geology, health, mathematics, medicine, oceanography, pharmacy, physics, veterinary, and other allied subjects, the 541711 and 541712 NAICS codes for Research and Development are acceptable.

Dun & Bradstreet Portal Instructions for Research and Investigations

You have the capability to research a company and also submit an Investigation for a company through the D&B portal in MEIS. From the home page, click on C&B and then DnB Home. See screenshots and instructions below. You can also customize your Dashboard to have access to the D&B portal.



Dun & Bradstreet Portal Instructions for Research and Investigations

For seastness using MEP's Comprise Mominton System (MED) passes contact MetGhaldfor and the MEP Regular SXI-875-675. MeD as a specy and U.S. Commins to Systemme to Seastness to Passar, Palary Marcel Moders (Accessing) Statement (Contemport) (SA) Contact (U.S. Information Country

Dashboard CIP v Reports v	Search • Communities •	CORE * Links * D&B * A	dministration/Tools Self Service								
dvantage Kentucky Alliance (23 un & Bradstreet	8)										
uick Links	Using D&B 🕺										
ew Investigations	Search / Research Con	npany What to do if									
ipdate		npany what to do if									
UNS Refresh	Search Search By					State		-		_	(
usiness Information Report	Search By	Company Name	¥			State		-	SELECT ONE I	•	
ctvity Log	Search Criteria	Center for Dairy Research	Search Clear			Phone (Area Code)		Note: Use are	acode only	
our MEP Contacts	Indicators	Minority-Owned Wom	vned 🗌 Import 🗌 Export 🗌 6tan	d-alone		Employee Size (E	stablishment)	м	n .	Мах	
eirdre McMahon	Search Results										
irdre.mcmahon@nist.gov	DUNS Number	r T Organization Name	T Location Type	Phone Number	T Address	T City T	State T	Employee Size	T Sales (Mil S)	T Industry T	
im Coffman								Employee size	T Sales (MILS)		
019758050 imberly.coffman@nist.gov	159717073	Center For Dairy Resea	rch Standalone	6082623268	1605 Linden Dr	Madison	WI			DAIRY PR	RODUCTS STORES
Documents/Help											
D&B Frequently Asked Questions (FAQ)											
D&B Step by Step Instructions											



Search/Research Companies/Organizations in D&B Database

- Click on Search/Research Clients
- You can search by DUNS Number, Company Name, or Keyword through the dropdown menu (Required Field)
- Enter Search Criteria (Require Field)
- Enter Area Code (Not Required)
- Enter State (Not Required)
- Click Search
- A list of companies matching your search criteria will appear below. NOTE: the more precise your search criteria is, the less likely you will find large numbers of results.
- If you are looking for a specific company, choose the correct company and open it by clicking on the View/Edit Icon to the left of the name. NOTE: If it is an existing client in the MEIS database, information will be displayed. No data will be displayed if it is not a client in the MEIS database. You will need to click on Actions, Refresh at the top right to update the D&B data.
- If you are looking for a list of companies in a specific state and use a Keyword such as steel, a list will appear that you can export to either excel or pdf format. Click on the Excel or pdf icons to export.

Start an Investigation Process to Update Missing Information

- Name
- Address

NAICS Code

Click on the Tab- What to do if...

Step 1 – Select the Investigation Type

- Company found, missing general portfolio information
- Company found, missing NAICS Codes or not listed as a manufacturer/R&D
- Company not found, client/organization portfolio not found
- Request a new DUNS Number for a client/organization

Step 2 – Search and Select Client/Organization within the MEIS database through the dropdown menu.

You can search by numerous criteria:

- Company Name
- CAR Client ID
- Client ID
- City
- Email
- DUNS Number
- MEP Client DUNS Number
- Ultimate DUNS Number
- Headquarters DUNS Number
- NAICS Code

To begin the Search:

- Click Search and a list of Companies will appear
- If your client appears, click on the radio button to the left, then click "Start Investigation".
- Information will be pulled in. You can revise information, make changes and additions.
- Click "Submit Request"
- If your client is not founds, then check the box "No client/organization information founds in MEIS database. This means that it is in D&B, but just not a MEP client.

Step 3 – Start the Investigation

Once you have selected your company, click on the **Start Investigation** button to complete the order form.

View Investigations

Once your Investigation has been submitted, you have the ability to monitor and view the progress of the Investigation.

- Click on View Investigations button under the Quick Links.
- A list of your various Investigations will appear with the person who initiated the Investigation and the Date initiated. Click on View/Edit Icon to look at the details of the Investigation and check status.
- You have the ability to export in excel or pdf format.

DUNS Number Refresh

You have the ability to refresh a company's DUNS Number

- Click on the DUNS Refresh button under Quick Links
- Enter the 9-digit DUNS Number in the field do not use dashes or spaces.
- Click Actions. Refresh.
- The client data will be updated and a page will appear with the client's name
- Click on the client's name and you will be sent to the client.

MEIS - MEP Enterprise Information System (v16.1.10)		Welcome dmcmahon Help Send Feedback Sign Out
Dashboard CIP • Reports • Search	h Y Communities Y CORE Y Links Y D&B Y Administration/Tools Y Self Service Y	
Advantage Kentucky Alliance (238) Dun & Bradstreet		
Duit à Diausticet		
Quick Links	Using D&B 😟	
View Investigations	Centre / Denearch Company What to do 2	
IUpdate		
DUNS Refresh	Step #1 : Select Investigation Type	
Business Information Report	Using D&& @ Search / Research Company What to do if To initiate the renores for ware cleans:	Start Investigation
Activity Log	OR	
Your MEP Contacts	Step #1 : Provide your client with the illodate link	
Deirdre McMahon	Step #2 : Clients must then fill out the form and work with D&B directly.	
3019758328 deirdre.mcmahon@nist.gov	Select Investigation Type	
Kim Coffman		Information in Dun & Bradstreet database,
3019758050 kimberly.coffman@nist.gov		Company found, missing general portfolio information
kindeny.commangenist.gov	Kenneller Han Ware	C Company found, missing NAICS Codes or not listed as manufacturer
	Tuxesultation (Abe	Company not found, client/organization portfolio not found
Documents/Help		Request a new DUNS number for a client/organization
D&B Frequently Asked Questions (FAQ)		
D&B Step by Step Instructions	Select Client/Organization in MEIS	
	Search By	Company Name 🔹
	Search Criteria	canmerica trading inc
	No Client Organization information found in MEIS database	
	T Client Id T CAR Client ID T	T DUNS Number T Organization Name T CAR Name T
	No records to display.	

For assistance using MEP's Enterprise Information System (MEIS), please contact webmapter or call the MEP HelpLine 301-875-4778.	
NIST is an agency stee U.S. Commerce Department	
For information on other federal programs, see USA gov	
Privacy Policy / Security Notice / Accessibility Statement Disclaimer FOIA Contact Us Information Quality	
https://meis.nist.gov/api/DnR/DataSourceClients1carda=2382searchBy=082searchCrRetai=0	🔍 100% 👻

MEIS - MEP Enterprise Information Syste	tem (v16.1.10)	Welcome dmcmahon Help Send Feedback Sign Out
Dashboard CIP T Reports	s v Search v Communities v CORE v Links v D&B v Administration/Tools v Self Service v	
Advantage Kentucky Alliance		
Investigations		
		Submit Request Close
CAR Name	Advantage Kentucky Alliance	
Investigation Type	Company found, missing NAICS Codes or not listed as manufacturer	T
Requestor Information		
Full Name	Deirdre McMahon	
Email	deirdre.mcmahon@nist.gov	
Phone	3019758328	
Company Information		
Duns Number		
Organization Name *		
Address *		
City *		
State *	··· SELECT ONE ··· •	
ZIP •		
Website		1
Primary Contact Information		
Note: D & B uses below contact	ct information, if required more details during the investigation process	
Salutation	SELECT ONE V	
First Name		
Last Name		
Email		
Phone	Extension	
NAICS Code		
NAICS Code	· ·	
Line Of Business	τ	
Investigation Detail		
Note: Provide investigation deta	italis up to 1000 characters	
Description		

C-Level Engagement (Decision Maker)

Centers will select "Yes" or "No" in the CIF to indicate if they are working with a high-level decision maker at the Client on a project. Please note that random spots may be done to verify the decision-maker engagement.

Yes: Indicates Center is working with high-level decision maker at Client

For local firm – Can include an Owner, Co-Owner, President, CEO, Founder, Co-Founder For National firm – Can also include a Plant Manager, Vice President

Additional titles may be accepted upon review.

No: Indicates not working with high-level decision maker at Client

No high-level decision maker is working with the Center on this project.

Transformation and Coaching

Centers will select "Yes" or "No" in the CIF to indicate if a project is considered to be an ongoing transformative relationship. If "Yes", fill in narrative to describe how the project supports the ongoing relationship.

Overall efforts to work with clients at a transformation and coaching level across the center's project portfolio should be described in the Progress Plan under the field "Transformation and Coaching."

Yes:

Indicates project is related to the establishment of long-term, coaching relationship with client that helps them transform.

• If **Yes**, indicate how the project supports the ongoing relationship in the narrative field titled "ongoing transformation description."

<u>No:</u>

Indicates project is not part of a long-term, coaching relationship with client.

Batch Submission – Client Information File (CIF)

The CIF must be submitted as an Extensible Markup Language (XML) file. The same CIF template can be used for all Client submissions and there is no need to keep the clients separate, as it is the projects that are assigned to Funding Agreement ID not the clients. Please pay attention to which fields are required for each award type.

XML is an open standard for describing data. It is an ideal solution for transferring structured data from server-to-client, server-to-server or application-to-application on any platform. It was designed to improve the functionality of the Web by providing more flexible and adaptable information identification.

XML is very simple, but the authoring of XML content can be difficult due to formatting requirements. To facilitate the authoring of XML files required for submissions, MEP has created an Excel spreadsheet template that contains a macro, which will allow for the quick and easy creation of XML files. The Excel template is intended to provide CARs with a tool to create the XML file if they do not have an information system capable of automatically generating the XML file format.

Instructions for using the template are included in the Excel file on the Help worksheet. These Excel templates can be downloaded from the MEIS website. In order to use the template provided Macros must be enabled in your Excel application.

Submitting the Client Information File

- 1. Create the CIF file by exporting information from your `information system or database. The CIF must be submitted in XML format.
- 2. From your browser go to https://meis.nist.gov.
- The MEP login screen will be shown. Read the security warning on the page and check the checkbox indicating that you have read and understand the warning and agree with the NIST MEIS Acceptable Use Policy.
- 4. Enter your username and password and click **Sign In**.
- 5. Hover the cursor on CIP from the Top Navigation Bar, your default CAR should be displayed just under the separator line along with all of the reporting entities you have access.

5 - 3	🖶 🔻 Page 🕶 Safety 🕶 Tools	• 🛛 • 🤹 🚇 🔅 🖳		
MEP Enter	prise Information System			Welcome kcoffman Help Send Feedback Sign Out
shboard Dashbo	Other Car(s)	Communities . CONC . E	nks v D&B v Administration/Tools v Self Service v	Action(s) 🔻
ashboard	Advantage Kentucky Alliance			
	삼 Information	Submit Quarterly Reports		
D&B F	🎭 Locations	Review Quarterly Submissions		CAR STATUS
Search B	🌯 Staff 🔹 🕨	iteria :	State : Phone (Area Code) : Search Reset	Reporting Survey Confirma
Compan Indicator:	Contacts		Employee Size (Establishment):	FloridaMakes (2015-4)
Minorit	🤞 Clients	Export Stand-alone	Min: Max:	Rep.Elements\Funding Sources
DUNS Nui	Projects and Events	Location Type Phone N	umber Address Employee Size Industry Type	Board of Directors
	Operating Outcomes			CAR Information
	A Progress Plan			Clients
	M Partners			Contacts
	We Board of Directors			Operating Outcomes
	State Funding Partners			Partners
	Y Success Stories			Progress Plan
	\$ Funding Programs		COMMUNITIES	
→ ME	Regional Offices		COMMUNITIES	
⊿ CP	Survey		Submissions Upcoming Events Knowledge Base	FloridaMakes
	Documents / Communications		PSU asks MEP Centers to partner with SMEs on AM pr Partnering with America Makes and MEP, Penn State&	DnB Company File (2/24/2015)
	Email Recipient		By: Clara Asmail USDA Ag Research Collaboration Webinar 2/16 2:30pm	Document/Funding Program ME

6. If the CAR displayed is not the CAR you wish to view, hover your mouse on the "Other CAR(s)" link just above the separator bar. A menu with all of the other CARs will be displayed. Click on the Menu

Icon \equiv to view data elements from any other CAR in the list. When you click on the Menu Icon, the reporting entities available to you from the other CAR are listed. Each of those items are links where you can drill down into data records.

	ps://meis.nist.gov/dashboard 			🏐 Dashboard - MEP's Enterpri 🗙 🚺 Iteration Task Items - NPR Iter		intectical state rectinology in	<u>ଲି</u> ସ
MEP Enter	prise Information System			w	elcome kco	offman Help Send Feedback Sigr	n Out
shboard	OID - Deports - Soor Other Car(s)			Administration/Tools =	1	Action(s)	-
Dashbo			Elick on the menu icon next to a CAR to access it's CIP menu, C FloridaMakes (257)	■ Ø Georgia Manufacturing Extension Partnership (167)			
ashboard	Advantage Kentucky Alliance			lick on the pin icon next to a CAR to include its data to the Dashboard.			
	A Information		Advantage Kentucky Alliance (238)	Hichigan Manufacturing Technology Center (161)			
D&B F	Sections	•	Alabama Technology Network (165)			- CAR STATUS	
Search B	Staff	► ite	Arizona Commerce Authority (240)			Reporting Survey Confirma	
Compan Indicator:	Contacts		Arkansas Manufacturing Solutions (173)	Montana Manufacturing Extension Center (205)		FloridaMakes (2015-4)	
Minorit	d Clients	► De	California Manufacturing Technology Consulting (168)	Nebraska Manufacturing Extension Partnership (166)		Rep.Elements\Funding Sources	
DUNS Nui	Projects and Events		Catalyst Connection (172)	Nevada Industry Excellence (209)		Board of Directors	
	@ Operating Outcomes		Connecticut State Technology Extension Program (155			CAR Information	
	Progress Plan		Corporation for Manufacturing Excellence (Manex) (204			Clients	
						Locations	
	Partners	•	☐ → Delaware Valley Industrial Resource Center (175)			Contacts	
	Board of Directors	- F	Enterprise Minnesota (156)	= 🕮 North Carolina Manufacturing Extension Partnership (171)		Operating Outcomes	
	🔶 State Funding Partners	- F	GENEDGE ALLIANCE (178)	-III North Dakota Manufacturing Extension Partnership (199)		Partners Progress Plan	
	Y Success Stories	-	≡ -⊯ Idaho TechHelp (201)	= - Northeastern Pennsylvania Industrial Resource Center (192)	\square	Progress Plan	
- ME	S Funding Programs	-		(164) = - Northwest Pennsylvania Industrial Resource Center (179)	0	- CAR DOCUMENT	
	Regional Offices						
⊿ CP	Survey		= - Impact Washington (211)	= - ^I Oklahoma Manufacturing Alliance (157)	^	FloridaMakes	
	-		= - Indiana MED Durdua Tachnical Acceletance Paratemy V			DnB Company File (2/24/2015)	
	Documents / Communication	ns -	By: Clara As	rdin America Makes'and MEP; Penn Statessamasanin (1921) mail esearch Collaboration Webinar 2/16 2:30pm		Document/Funding Program (70	
							100%

🔊 👻 📑 🖶 🔻 Page 🕶 Safety 🕶 Tools 🕶	Ø ▼	
MEP Enterprise Information System	FloridaMakes	Welcome kcoffman Help Send Feedback Sign O
Advantage Kentucky Alliance Other Car(s) Advantage Kentucky Alliance @ Reporting Dashboard Imformation Bash be Search B Icontacts Information Bash be Search B Icontacts Information Imformation Image Kentucky Alliance Image Kentucky Alliance <	Reporting Dashboard Information Locations Staff Contacts Co	Autoricitive (Facility - Out Provided Action(s) Inclusion Manufacturing Extension Pathership (177) Inclusion Manufacturing Extension Pathership (178) Image: State S

- 7. Click CIP →Clients→ Submit Quarterly Reports
- 8. Ensure that you have the proper Reporting Period and Funding Agreement ID selected.
- 9. In the Upload Section, click the "Select" button. A File Upload dialog box appears.
- 10. Locate and click on the CIF XML file that contains the client(s) you wish to load, click "Open" to add the file to the "Select" Box.
- 11. Click Action(s) → Submit for Validation. Any errors with the file are displayed. When a file is submitted for validation, the file is checked to ensure validity and consistency. Validation of client records is performed on a field or database level. Field level validation ensures that the data entered in all record fields are correct. However, this type of validation does not validate against client records already existing in the MEIS database. This is achieved through validation at the database level.
- 12. If the file fails with errors, the XML file will need to be corrected and re-uploaded using the same process. Repeat this process until the file passes with no errors. You will then need to submit for reporting.
- 13. Click Action(s) \rightarrow Submit to System. The information in the file is submitted to the MEIS database.
- 14. You are redirected to the CAR Dashboard. If you have successfully submitted Client information the Status Icon will be half green/half yellow indicating the submission is "Passed Pending MEP Review".

Note: CIF files may be tested for validation as many times as needed by clicking **Submit for Validation**, but in order for the submission to be finalized the file MUST be submitted as final by clicking **Submit to System.** Clients must be in the NIST MEP database before projects and events can be submitted and associated with the client records.

Single Submission

Clients can also be submitted individually by directly composing Client records within the system.

- 1. From your browser go to https://meis.nist.gov.
- The MEP login screen will be shown. Read the security warning on the page and check the checkbox indicating that you have read and understand the warning and agree with the NIST MEIS Acceptable Use Policy.
- 3. Enter your username and password and click **Sign In**.
- 4. Hover the cursor on CIP from the Top Navigation Bar, your default CAR should be displayed just under the separator line along with all of the reporting entities you have access. If the CAR displayed is not the CAR you wish to view, hover your mouse on the "Other CAR(s)" link just above the separator bar. A menu with all of the other CARs will

be displayed. Click on the Menu Icon \equiv to view data elements from any other CAR in the list. When you click on the Menu Icon, the reporting entities available to you from the other CAR are listed. Each of those items are links where you can drill down into data records.

- 5. Click CIP →Clients→ Submit Quarterly Reports or CIP →Clients. Note: Adding records can be done either from the List or Submit Quarterly Reporting Forms
- 6. Select Action(s) \rightarrow Add New.
- 7. Fill in the required data.
- 8. Click the "OK" button to create the Client. You are then taken to the Clients List Page.

Viewing and Updating Client Information

Client information can be viewed or updated at any time through the Client list.

- 1. From your browser go to <u>https://meis.nist.gov</u>.
- The MEP login screen will be shown. Read the security warning on the page and check the checkbox indicating that you have read and understand the warning and agree with the NIST MEIS Acceptable Use Policy.
- 3. Enter your username and password and click **Sign In**.
- 4. Hover the cursor on CIP from the Top Navigation Bar, your default CAR should be displayed just under the separator line along with all of the reporting entities you have access. If the CAR displayed is not the CAR you wish to view, hover your mouse on the "Other CAR(s)" link just above the separator bar. A menu with all of the other CARs will

be displayed. Click on the Menu Icon \equiv to view data elements from any other CAR in the list. When you click on the Menu Icon, the reporting entities available to you from the other CAR are listed. Each of those items are links where you can drill down into data records.

- 5. Click CIP \rightarrow Clients \rightarrow Submit Quarterly Reports or CIP \rightarrow Clients.
- 6. Select the client to be viewed or updated by using the Search facility.
- 7. Enter your Search criteria in the box. See the examples below:

Click the "Search" button to display all CAR Client records.

Company Name - "Big* to list all clients with "big" in their Company Name.

Client ID - "917" to list all clients with "917" in their Client ID

MEIS ID - "891" to list all clients with "891" in their MEIS ID

City - "Gaithersburg" to list all clients located within "Gaithersburg"

- 8. Click the View/Edit icon is for the appropriate Client that you want to edit/view. You will be taken to the Client Edit Page.
- 9. Fill in the required data.
- 10. Click the "OK" button to save the changes to the Client. You are then taken to the Clients List Page.

Projects/Events

Project/Event information can be submitted to NIST MEP in two ways, as either a single or batch submission. Both types of submissions are detailed below. A comprehensive list of data fields is included in Appendix G Business Entities – Projects and Events.

Single or Batch Submission

The NIST MEP database must contain one record for each project or event conducted with a client manufacturing establishment (CME). Each Project/Event will be directly associated to one of your Funding Agreement Ids. Projects are reported with a single Client ID and Events have multiple Client IDs per record. Clients must be in the system before submitting projects.

Project/Event information is collected for the purpose of conducting an in-house project impact survey measuring the realized impacts (sales, investment, employment, cost of goods sold, etc) of services to our clients. Surveys are conducted six months after the completion of the project. All projects and events reported to NIST MEP will be surveyed.

In order to be accepted into MEIS, Center Operations projects must be associated with clients that have a DUNS Number that corresponds with a manufacturing or Research and Development NAICS Code or one of the expanded NAICS Codes. NIST MEP through our relationship with Dun and Bradstreet has provided centers with a one-stop-shop portal within MEIS for obtaining DUNS numbers and obtaining or adding manufacturing and Research and Development NAICS Codes. Please use the D&B Portal located within MEIS, https://meis.nist.gov/layouts/MEIS/Admin/DandB/dunshome.aspx, for obtaining DUNS Numbers and NAICS Codes and researching your clients. If you do not have a username and password for MEIS, you can register at https://meis.nist.gov/.

See Survey Schedule below.

	Quarter 1	Quarter 2	Quarter 3	Quarter 4
Period	January 1 – March 31	April 1 - June 30	July 1 – September 30	October 1 – December 31
Start Date	April 17	July 17	October 17	January 17
End Date	May 14	August 14	November 14	February 14

Projects/Events should only be submitted if the interaction was substantive which means the project or event facilitated measurable changes in a U.S. based manufacturing firm's operations that affected the firm's performance and had measurable impact.

Each individual project/event reported on the PIF must be assigned a unique project/event identifier. This unique id will identify each interaction. The project/event id is not the same as a service identifier, used by the CAR to uniquely identify services.

CARs should be careful when reporting the number of hours for an event. The total number of hours for the event should be reported without multiplying the number of hours by the number of clients or attendees.

Project Value

The Project Value is the calculated value of CAR + 3rd Party + Other. The total should be a reasonable approximation of the value of the project/service to the client from all parties involved in the delivery and funding.

CAR Value	3 rd Party Value	Other Value	Total Project Value
The portion of the total project	The portion of the total project	The portion of the total	The calculated value of
value delivered by the CAR.	value delivered by the 3 rd Party.	project value funded by	CAR + 3 rd Party +
This value could include in-	This value could be a sub-	an Other party. This	Other. The total should
house delivery, co-delivery	recipient or 3 rd Party contributor.	value could be a state	be a reasonable
with a third party and/or other	Any 3 rd party organization that is	government grant	approximation of the
organization or in-house	helping deliver services must	program or government	value of the
project management for work	also be listed/detailed in the	economic subsidy.	project/service to the
provided by a 3 rd party.	CAR Partners including the		client from all parties
	types of services provided,		involved in the delivery
	organization type, and NGS		and funding.
	rationale.		

Project Hours

The Project Hours is the calculated hours of CAR + 3rd Party + Other. The total should be a reasonable approximation of the hours spent on the project (project management, analysis, processing, and delivery) of the project/service to the client from all parties involved.

CAR Hours	3 rd Party Hours	Other Hours	Total Project Value
The portion of the total project hours delivered by the CAR. These hours could include in-house delivery, co-delivery with a	The portion of the total project hours delivered by the 3 rd Party. These hours could be a sub-recipient or 3 rd Party contributor. Any 3 rd	The portion of the total project hours funded by an Other party. These hours could be a state government grant	The calculated hours of CAR + 3 rd Party + Other. The total should be a reasonable approximation of the
third party and/or other organization or in-house project management for work provided by a 3 rd party.	Party organization that is helping deliver services must also be listed/detailed in the CAR Partners including the types of services provided, organization type, and NGS rationale.	program or government economic subsidy.	hours of the project/service to the client from all parties involved in the delivery and funding.

Example 1 – CAR delivers an ISO to a client CAR Delivery – Chuck Spangler CAR Hours – 35 CAR Value - \$15,000

3rd Party – ABC Company 3rd Party Hours – 30 3rd Party Value - \$20,000

Example 2 – CAR is provided an economic grant from the state of Oklahoma to provide service to a client in workforce development. CAR Deliver – Jerry Isaacs

CAR Hours – 15 CAR Value – 0

Other – DEF Corporation Other Hours – 10 Other Value - \$10,000

Example 3 – CAR uses 3rd party Provider to deliver Family Business Advisor CAR Delivery – Chuck Spangler CAR Hours – 1 CAR Value - \$120

3rd party – GHI LLC 3rd Party Hours – 16 3rd party Value - \$5,000

Substance Codes for Projects/Events – Required field as of July 1, 2014 – 2014-2 Reporting Period.

CARs have many different kinds of contact with the client manufacturing firms in their regions. Since no two CARs are identical or have identical service delivery mechanisms. NIST MEP has created definitions to standardize how CARs report their performance in serving manufacturers. Some projects may cross multiple substance codes. In these cases, choose the substance code that best characterizes the nature of the overall engagement. Each of these classifications is defined in the table below:

Substance Code Descriptions

Cod	le Title	Definition	Examples
23	<u>Lean Product</u> <u>Suite</u>	Projects in this category are those that move beyond a general orientation or introduction to lean principles, and focus on the actual implementation of tools and practices. These tools and practices help companies produce more with existing resources by eliminating and reducing incidental work or non value-added activities Lean product development projects are NOT included here—they are included under the Technology Services/Product Development Suite.	Projects in this category include but are not limited to value stream mapping, Cycle-time Reductions, Inventory Reductions, Throughput Time Reductions, Order-to-Ship Lead Time Reductions, Operating Cost Reductions, Lean Office, Cycle-time Reductions, Fixed Overhead Cost Reductions, Variable Overhead Cost Reductions, improving capacity/Throughput, Physical Flow Improvements, set up production, total production maintenance, simulations, kaizen blitzes, kan-ban, cellular design, 5S, and lean office applications.
24	<u>Quality Product</u> <u>Suite</u>	Projects that assist client firms with the implementation of management systems that help them achieve a defined industry-specific or general quality certification or standard.	Projects in this category include but are not limited to ISO, QS, AS, and Six Sigma; other recognized industry standards; and prizes such as Shingo or Baldrige.
25	<u>Growth</u> <u>Services</u> <u>Product Suite</u>	Projects that provide client firms with the tools and methods to systematically identify and target opportunities to develop new products, new markets, new services, or new customers. The actual development of new products or prototypes, and the identification of new technologies are NOT included here—they are categorized under the Technology Services Suite.	Examples include ExporTech, supplier scouting, market diversification, E!WW, and seven thinking hats.

Cod	le Title	Definition	Examples
26	<u>Sustainability</u> <u>Services Suite</u>	Projects that provide clients with the tools and techniques to increase the environmental- friendliness of their operations.	Activities within this category include but are not limited to assistance in developing environmental management systems, improving energy efficiency, identifying alternative sources of energy, reducing waste, material selection, recycling, ISO 14000, and the Waste to Profit Network.
27	Strategic/Business Management/Plann ing Services Suite	Projects that provide clients with assistance in developing strategic planning; succession planning; as well as HR manuals; job classification; organizational management; assistance on focusing on the general direction, and future of the business.	Projects include leadership development; corporate culture; enterprise transformation; Continuation of Operations Plans (COOP); disaster recovery planning; and sustaining improvement and business change efforts.
28	<u>Technology</u> <u>Services/Produc</u> <u>t Development</u> <u>Suite</u>	Projects that involve working with clients to identify, develop, and diffuse technology and new products within their company.	Projects in this category include identifying technologies for client companies (tech scouting), working with federal or university resources to identify technologies needed by specific client companies, working with SBIR awardees to develop new products and technologies, developing and prototyping new products, lean product development, dealing with intellectual property (IP) issues, patents, and licensing.
29	Financial Analysis/Assist- ance Services Suite	Projects that provide clients with services to help them better understand and identify their costs and financial situation.	Activities in this category include but are not limited to activity-based costing, helping clients manage and control costs, and projects that assist clients in identifying and accessing new financial resources, and writing grants.

Cod	e Title	Definition	Examples
30	Sales/Marketing/ Business Development Services Suite	Projects that assist clients in improving their <u>EXISTING</u> sales, marketing, and business development opportunities. Website design and e-	. Activities include market research, industrial marketing services, competitor analysis, and developing marketing materials
		commerce activities are NOT included here—they are included under IT Services. Activities that support <u>NEW</u> products and <u>NEW</u> markets go under Technology Services/Product Development Suite.	
31	Engineering Services/Plant Layout	Projects that involve specific manufacturing process engineering or plant layout issues	Activities in this category help clients with equipment design, plant design and layout, tooling, implementation of OSHA- related requirements and procedures, and other engineering-related issues
32	Information Technology (IT) Services	Projects that involve working with clients to develop, implement, and deploy IT systems, or update and modernize existing IT systems.	Projects within this category include development and installation of new information technology hardware or software products, accounting systems, CAD/CAM, customized IT solutions, MRP (Material Requirements Planning), ERP (Enterprise Resource Planning), and the creation and maintenance of web sites and e-commerce portals for clients.
33	<u>Workforce</u>	Projects that involve working with clients to recruit, retain, and/or develop human resources	Projects within this category might include: training and education partnerships, regional collaborations for workforce development and job growth, gathering labor market information about skill demands, identifying valuable skill credentials, providing apprenticeships and internships.

Project Mode

Project Mode: Projects with clients are complex interactions that will frequently not fit neatly into the three categories below, however, it is important that we begin to understand the balance of centers' work across these delivery modes. For each project, select the mode that best characterizes your interaction with the client. The following guidance may be helpful:

- If the project is substantial enough that there were discreet phases to the interaction, you may want to break these up into separate projects. For example:
 - A half day assessment that was then followed up with 12 hours to implement improvements based on the results of the assessment might be broken up into two projects.
- If it does not make sense to describe the interaction above as two projects, then the ultimate result of the interaction delivery of 12 hours of expert consulting should probably be the mode selected, or in this case Implementation
- Differentiating between Implementation and Training may also be challenging. In general, the
 distinction is that Implementation provides improvements to a client's business practices
 without necessarily developing any new capabilities within the client, while Training is focused
 on the development of new capabilities that the client will then utilize to improve their own
 business practices. In cases where there is a blend of these two modes, a determination of
 the predominant mode should be used for coding.

Code	Title	Definition	Examples
A	<u>Assessment</u>	A project that provides a client with an evaluation of their business practices, either in whole or in part	Examples might include: Energy Audit, Security Assessment, CORE Value Tool
I	Implementation	A project that involves direct work with the client to improve their business practices through a consultation and/or delivery approach.	Examples might include: ISO Certification, Lean Product Development
Т	<u>Training</u>	A project that is intended to develop new capabilities for a client through the delivery of training or development services	Examples might include: Lean 101, general workshops, ISO training, HAZMAT Training

Submitting the Project Information File (PIF)

- Create the PIF file by exporting information from your information system or database. The PIF must be submitted in XML format. If you have multiple awards, you can use the same PIF for uploading. You **MUST** make sure that you associate the correct Funding Agreement Number in the Funding Agreement field.
- 2. From your browser go to <u>https://meis.nist.gov</u>.

- The MEP login screen will be shown. Read the security warning on the page and check the checkbox indicating that you have read and understand the warning and agree with the NIST MEIS Acceptable Use Policy.
- 4. Enter your username and password and click Sign In.
- 5. Hover the cursor on CIP from the Top Navigation Bar, your default CAR should be displayed just under the separator line along with all of the reporting entities you have access.

• •	🛚 🖶 🔻 Page 🕶 Safety 🕶 Too	ls • 🕢 • 🦸 💭 🔅 🖳		
MEP Enter	rprise Information System			Welcome kcoffman Help Send Feedback Sign Out
shboard Dashbo	CIP - Poporte - Soore Other Car(s)	Communities ▼ CORE ▼	inks ▼ D&B ▼ Administration/Tools ▼ Self Service ▼	Action(s) 🔻
shboard	Advantage Kentucky Alliance			
D0.D.1	🚮 Information	 Submit Quarterly Reports 		
D&B F	% Locations	 Review Quarterly Submissions 	State : Phone (Area Code) :	CAR STATUS
Search B Compan	Staff Staff	iteria :	State : Phone (Area Code) : Search Reset	Reporting Survey Confirma
Indicator		•	Employee Size (Establishment):	FloridaMakes (2015-4)
Minorit		Export Stand-alone	Min: Max:	Rep.Elements\Funding Sources
DUNS Nui	Projects and Events	Location Type Phon	umber Address Employee Size Industry Type	Board of Directors CAR Information
	Operating Outcomes	•		Clients
	A Progress Plan	+		Locations
	🙀 Partners	+		Contacts
	Board of Directors	•		Operating Outcomes
	1 State Funding Partners	•		Partners
	Y Success Stories	•		Progress Plan
→ ME			COMMUNITIES	
⊿ CP	Regional Offices	•	Submissions Upcoming Events Knowledge Base	FloridaMakes
	Survey		PSU asks MEP Centers to partner with SMEs on AM pr	DnB Company File (2/24/2015)
	Documents / Communications		Partnering with America Makes and MEP, Penn State&	
	🗃 Email Recipient		By: Clara Asmail USDA Ag Research Collaboration Webinar 2/16 2:30pm	Document/Funding Program (70

5. If the CAR displayed is not the CAR you wish to view, hover your mouse on the "Other CAR(s)" link just above the separator bar. A menu with all of the other CARs will be displayed. Click on the Menu

Icon \equiv to view data elements from any other CAR in the list. When you click on the Menu Icon, the reporting entities available to you from the other CAR are listed. Each of those items are links where you can drill down into data records.

	rprise Information System)• 🧶 💭 🍈 🖳			Welcome k	coffman Help Send Feedback Sign O
shboard	OID	ch w			Administration Tools - Colf Consist -	-	Action(s)
Dashbo	Other Car(s)		Click on the menu icon next to a CAR to access E PloridaMakes (257)	s it's CIP menu, Cli	ck on the pin icon next to a CAR to exclude its data from the Dashbos Georgia Manufacturing Extension Partnership (167)	ird.	
	Advantage Kentucky Alliance						
ashboard	Reporting Dashboard		Click on the menu icon next to a CAR to access View active Car(s) View Inactive Car(s)		ick on the pin icon next to a CAR to include its data to the Dashboard.		
	Information		≡ - Advantage Kentucky Alliance (238)				
D&B F			∃ - Alabama Technology Network (165)				- CAR STATUS
Search B	- Locations	ite	Arizona Commerce Authority (240)		= -₩ Missouri Enterprise (169)		
Compan			≡ -₩ Arkansas Manufacturing Solutions (17)	73)			Reporting Survey Confirma
Indicator:	Clients	I.	≡ 🖼 California Manufacturing Technology C		≡ ⊣⊯ Nebraska Manufacturing Extension Partnership (166)		FloridaMakes (2015-4) Rep.Elements\Funding Sources
	Projects and Events						Board of Directors
	Operating Outcomes		Connecticut State Technology Extensio	ion Program (155)	Extension Partnership (2	10)	CAR Information
	Progress Plan		Corporation for Manufacturing Exceller				Clients
	A Partners		Delaware Technical and Community C July		Hum New Mexico Manufacturing Extension Partnership (212) Lini		Contacts
	Board of Directors		= -₩ Delaware Valley Industrial Resource C = -₩ Enterprise Minnesota (156)	Jenter (175)			Operating Outcomes
	State Funding Partners		Enterprise Minnesota (156)		Worth Carolina Manufacturing Extension Partnership (17 Worth Dakota Manufacturing Extension Partnership (199)	1)	Partners
	Y Success Stories		GENEDGE ALLIANCE (178)		Worth Dakota Manufacturing Extension Partnership (199) Section 2010 Partnership (199) Wortheastern Pennsylvania Industrial Resource Center ()		Progress Plan
- ME	-	-		ter - Chicagoland ((64) = +P Northwest Pennsylvania Industrial Resource Center (175)		- CAR DOCUMENT
	Regional Offices	+			8) = -III Ohio Manufacturing Extension Partnership (219)		FloridaMakes
⊿ CP	Survey		= -Im Impact Washington (211)			~ ^	
	Documents / Communications	s	= - H Indiana MED Durdue Technical Accieta		in America Makes allo Merty Pen Estates		DnB Company File (2/24/2015)
	😁 Email Recipient			By: Clara Asr	nail search Collaboration Webinar 2/16 2:30pm		Document/Funding Program (70)
					South and the second second		
	tps://meis.nist.gov /dashboard		P → 🗎 C 📄 F5 Dynamic Webto	yp 🎉	🖗 Dashboard - MEP's Enterpri 🗙 🚯 Reration Task Items - NF	'R Items 🧔 (· • • • • 2/2
			P → 🗎 C 📄 F5 Dynamic Webto	n E	🖇 Dashboard - MEP's Enterpri 🗙 🚯 Iteration Task Items - NF		· • • • • 2/2
	tps://meis.nist.gov/dashboard 1		アー論で 🗆 FS Dynamic Webto	<u>ع</u> مر ۲			Connecticut State Technology
MEP Enter	tps://meis.nist.gov/dashboard ■ Page = Safety = Too prise Information System CID = Denote = Ocen		アー論で 🗆 FS Dynamic Webto	¥	Administration/Tools = Cod Consise =	Welcome k	Connecticut State Technology
MEP Enter	tps://meis.nist.gov/dashboard		ア・自ぐ ES Dynamic Webto ・ の 見 の 見 FloridaMakes	¥	Administration (Table - Call Occide -	Welcome k	Connecticut State Technology
MEP Enter	tps://meis.nist.gov/dashboard		P * a C F5 Dynamic Webton • • • • • • • • • • • • • • • • • • •	×	Administrative (Table 2) Call Decisio 2 Ekon he pin icon next to a CAR to exclude its data from the Dashboo E Ø Georgia Manufacturing Extension Partnership (157)	Welcome k	Connecticut State Technology
MEP Enter	tps://meis.nist.gov/dashboard		P + a C □ F5 Dynamic Webto • ● B B FloridaMakes ● Reporting Dashboard ▲ Information	×	Administration (Table - Call Occide -	Welcome k	Connecticut State Technology
MEP Enter Ashboard Dashbo	tp://meis.nist.gov/dashboard tp://meis.nist.gov/dashboard tp:seInformation System CID © Donote © Soore Other Car(s) Advantage Kentucky Alliance @ Reporting Dashboard		ア ア ア S Dynamic Webto Florida/Makes Reporting Dashboard A Information Locations	×	Administrative (Table 2) Call Decisio 2 Ekon he pin icon next to a CAR to exclude its data from the Dashboo E Ø Georgia Manufacturing Extension Partnership (157)	Welcome k	Connecticut State Technology
MEP Enter Ashboard Dashbo	tp://meis.nist.gov/dashboard		P C P P P P P P P P P P P P P P P P P P P P P P P P P P P P P P P P P P P P P P P P P P P P P P P P P P P P P P P P P P P P P P P P P P P P P P P P P P P P P P P P P P P P P P P P P P P P P P P P P P P P P P P P P P P P P P P P P P P P P P P P P P P P P P P P P P P P P P P P P P P P P P P P P P P P P P P P P P P P P P P P P P P P P P P P P P P P P P P P P P P P P P P P P P P P P P P P P P P P P P P P P P P P P P P P P P P P P P P P P P P P P P P P P P P P P P P P P P P P P P P P P P P P P P P P P P P P P P P P P P P P P P P P P P P P P P P P P P P P P P P P P P P P P P P P P P	×	Administration (Tanto – Colf Condition – Eck on the pin icon next to a CAR to exclude its data from the Dashbood E D Georgia Manufacturing Extension Partnership (167) sk on the pin icon next to a CAR to include its data to the Dashboord. E 4 Michigan Manufacturing Technology Center (161) E 4 Michigan Manufacturing Technology Center (161)	Welcome k	Connecticut State Technology
Ashboard Dashboard Dashboard Dashboard D&B F Search B	tps://meis.nist.gov/dashboard		Projects and Events	×	Administration (Tanks - Ookt Pension - Control Pension - Control Pension - Control Pension Partnership (167) Ek on the pin ikon next to a CAR to include its data to the Dashboard = 4ª Michigan Manufacturing Technology Center (161) = 4ª Michigan Manufacturing Technology Center (191) = 4ª Michigan (169)	Welcome k	CAR STATUS
- MEP Enter - MEP Enter - MEP Enter - MEP Enter - MEP Enter - MEP Enter - MEP Enter - MEP Enter - MEP Enter - MEP Enter - MEP Enter - MEP Enter - MEP Enter - MEP Enter - MEP Enter - MEP Enter - MEP Enter - MEP Enter - MEP Enter - MEP Enter - MEP Enter - MEP Enter - MEP Enter - MEP Enter - MEP Enter - MEP Enter - MEP Enter - MEP Enter - MEP Enter - MEP Enter - MEP Enter - MEP Enter - MEP Enter - MEP Enter - MEP Enter - MEP Enter - MEP Enter - MEP Enter - MEP Enter - MEP Enter - MEP Enter - MEP Enter - MEP Enter - MEP Enter - MEP Enter - MEP Enter - MEP Enter - MEP Enter - MEP Enter - MEP Enter - MEP Enter - MEP Enter - MEP Enter - MEP Enter - MEP Enter - MEP Enter - MEP Enter - MEP Enter - MEP Enter - MEP Enter - MEP Enter - MEP Enter - MEP Enter - MEP Enter - MEP Enter - MEP Enter - MEP Enter - MEP Enter - MEP Enter - MEP Enter - MEP Enter - MEP Enter - MEP Enter - MEP Enter - MEP Enter - MEP Enter - MEP Enter - MEP Enter - MEP Enter - MEP Enter - MEP Enter - MEP Enter - MEP Enter - MEP Enter - MEP Enter - MEP Enter - MEP Enter - MEP Enter - MEP Enter - MEP Enter - MEP Enter - MEP Enter - MEP Enter - MEP Enter - MEP Enter - MEP Enter - MEP Enter - MEP Enter - MEP Enter - MEP Enter - MEP Enter - MEP Enter - MEP Enter - MEP Enter - MEP Enter -	tps://meis.nist.gov/dashboard		Projects and Events Oreating Outcomes	×	Administration (Tanta CAR) Construints (CAR) Con	Welcome k	CAR STATUS Reporting Survey Confirms
- MEP Enter - MEP Enter - MEP Enter - MEP Enter - MEP Enter - MEP Enter - MEP Enter - MEP Enter - MEP Enter - MEP Enter - MEP Enter - MEP Enter - MEP Enter - MEP Enter - MEP Enter - MEP Enter - MEP Enter - MEP Enter - MEP Enter - MEP Enter - MEP Enter - MEP Enter - MEP Enter - MEP Enter - MEP Enter - MEP Enter - MEP Enter - MEP Enter - MEP Enter - MEP Enter - MEP Enter - MEP Enter - MEP Enter - MEP Enter - MEP Enter - MEP Enter - MEP Enter - MEP Enter - MEP Enter - MEP Enter - MEP Enter - MEP Enter - MEP Enter - MEP Enter - MEP Enter - MEP Enter - MEP Enter - MEP Enter - MEP Enter - MEP Enter - MEP Enter - MEP Enter - MEP Enter - MEP Enter - MEP Enter - MEP Enter - MEP Enter - MEP Enter - MEP Enter - MEP Enter - MEP Enter - MEP Enter - MEP Enter - MEP Enter - MEP Enter - MEP Enter - MEP Enter - MEP Enter - MEP Enter - MEP Enter - MEP Enter - MEP Enter - MEP Enter - MEP Enter - MEP Enter - MEP Enter - MEP Enter - MEP Enter - MEP Enter - MEP Enter - MEP Enter - MEP Enter - MEP Enter - MEP Enter - MEP Enter - MEP Enter - MEP Enter - MEP Enter - MEP Enter - MEP Enter - MEP Enter - MEP Enter - MEP Enter - MEP Enter - MEP Enter - MEP Enter - MEP Enter - MEP Enter - MEP Enter - MEP Enter - MEP Enter - MEP Enter - MEP Enter - MEP Enter - MEP Enter - MEP En	tps://meis.nist.gov/dashboard		P P P P P P P P P P P P P P P P P P P P P P P P P P P P P P P P P P P P P P P P P P P P P P P P P P P P P P P P P P P P P P P P P P P P P P P P P P P P P P P P P P P P P P P P P P P P P P P P P P P P P P P P P P P P P P P P P P P P P P P P P P P P P P P P P P P P P P P P P P P P P P P P P P P P P P P P P P P P P P P P P P P P P P P P P P P P P P P P P P P P P P P P P P P P P P P P P P P P P P P P P P P P P P P P P P P P P P P P P P P P P	×	Administration (Table) Out Desire (Ekon the pin kon next to a CAR to exclude its data from the Dashbood Georgia Manufacturing Extension Partnership (167) ekon the pin kon next to a CAR to include its data to the Dashboard.	Welcome k	Connecticut State Technology Conne
	tp://meis.nist.gov/dashboard		P P P P P P P P P P P P P P P P P P P P P P P P P P P P P P P P P P P P P P P P P P P P P P P P P P P P P P P P P P P P P P P P P P P P P P P P P P P P P P P P P P P P P P P P P P P P P P P P P P P P P P P P P P P P P P P P P P P P P P P P P P P P P P P P P P P P P P P P P P P P P P P P P P P P P P P P P P P P P P P P P P P P P P P P P P P P P P P P P P P P P P P P P P P P P P P P P P P P P P P P P P P P P P P P P P P P P P P P P P P P P P P P P P P P P P P P P P P P P P P P P P P P P P P P P P P P P P P P P P P P P P P P P P P P P P P P P P P P P P P P P P P P P P P P P P P P P P P P P P P P P P P P P P P P P P P P P P P	×	Administration (Factor - Out Constant) Eck on the pin icon next to a CAR to exclude its data from the Dashbood Georgia Manufacturing Extension Partnership (167) the one the pin icon next to a CAR to include its data to the Dashbood	vekome k	Connecticut State Technology Conne
	tps://meis.nist.gov/dashboard		P C C FS Dynamic Webto G C FS Dynamic Webto C FordaMakes	×	Administration (Table Cold Reaction Ext on the pin icon next to a CAR to exclude its data from the Dashboost Georgia Manufacturing Extension Partnership (167) ick on the pin icon next to a CAR to include its data to the Dashboost	vekome k	Connecticut State Technology Connecticut State Technology Connecticut State Technology Confirman Help Send Feedback Sign O Action(s) Confirmation Confirmatio Confirmatio Confir
	tp://meis.nist.gov/dashboard tp://meis.nist.gov/dashboard tp://meis.nist.gov/dashboard (III - Denote - Seen Other Car(s) Advantage Kentucky Alliance CReporting Dashboard Information Locations Staff Contacts		P P P P P P P P P P P P P P P P P P P P P P P P P P P P P P P P P P P P P P P P P P P P P P P P P P P P P P P P P P P P P P P P P P P P P P P P P P P P P P P P P P P P P P P P P P P P P P P P P P P P P P P P P P P P P P P P P P P P P P P P P P P P P P P P P P P P P P P P P P P P P P P P P P P P P P P P P P P P P P P P P P P P P P P P P P P P P P P P P P P P P P P P P P P P P P P P P P P P P P P P P P P P P P P P P P P P P P P P P P P P P P P P P P P P P P P P P P P P P P P P P P P P P P P P P P P P P P P P P P P P P P P P P P P P P P P P P P P P P P P P P P P P P P P P P P P P	×	Administration (Tanlo – Ockf Reaction – Control Rea	vekome k	Connecticut State Technology Conne
	tps://meis.nist.gov/dashboard		P ~ A C P S Dynamic Webto P S D	×	Administration (Table) Call Decision (Ekon the pin kon next to a CAR to exclude its data from the Dashbood Georgia Manufacturing Extension Partnership (167) ekon the pin kon next to a CAR to include its data to the Dashboard.	vekome k	Connecticut State Technology Connecticut State Technology Connecticut State Technology Connecticut State Technology Context C
	tps://meis.nist.gov/dashboard		P P P P P P P P P P P P P P P P P P P P P P P P P P P P P P P P P P P P P P P P P P P P P P P P P P P P P P P P P P P P P P P P P P P P P P P P P P P P P P P P P P P P P P P P P P P P P P P P P P P P P P P P P P P P P P P P P P P P P P P P P P P P P P P P P P P P P P P P P P P P P P P P P P P P P P P P P P P P P P P P P P P P P P P P P P P P P P P P P P P P P P P P P P P P P P P P P P P P P P P P P P P P P P P P P P P P P P P P P P P P P P P P P P P P P P P P P P P P P P P P P P P P P P P P P P P P P P P P P P P P P P P P P P P P P P P P P P P P P P P P P P P P P P P P P P P P	×	Administration (Fonlo) Out Constant (Constant) Ekon the pin kon mext to a CAR to exclude its data from the Dashbood Ekon the pin kon mext to a CAR to include its data from the Dashbood data (Constant) exclusion of the pin kon mext to a CAR to include its data to the Dashbood data (Constant) exclusion of the pin kon mext to a CAR to include its data to the Dashbood data (Constant) exclusion of the pin kon mext to a CAR to include its data to the Dashbood data (Constant) exclusion of the pin kon mext to a CAR to include its data to the Dashbood data (Constant) exclusion of the pin kon mext to a CAR to include its data to the Dashbood data (Constant) data (Constant)	Wetcome k	Connecticut State Technology Conne
	tp://meis.nist.gov/dashboard		P P P P P P P P P P P P P P P P P P P P P P P P P P P P P P P P P P P P P P P P P P P P P P P P P P P P P P P P P P P P P P P P P P P P P P P P P P P P P P P P P P P P P P P P P P P P P P P P P P P P P P P P P P P P P P P P P P P P P P P P P P P P P P P P P P P P P P P P P P P P P P P P P P P P P P P P P P P P P P P P P P P P P P P P P P P P P P P P P P P P P P P P P P P P P P P P P P P P P P P P P P P P P P P P P P P P P P P P P P P P P P P P P P P P P P P P P P P P P P P P P P P P P P P P P P P P P P P P P P P P P P P P P P P P P P P P P P P P P P P P P P P P P P P P P P P P	×	Administration (Table) Call Decision (Ekon the pin kon next to a CAR to exclude its data from the Dashbood Georgia Manufacturing Extension Partnership (167) ekon the pin kon next to a CAR to include its data to the Dashboard.	Welcome k	Connecticut State Technology
	tps://meis.nist.gov/dashboard		Projects and Events Projects and Events Projects and Events Progress Plan Progress Progress Pla	×	Administration (Table Cold Decision Cold De	Welcome k	Connecticut State Technology Conne
A EP Enter MEP Enter bashboard Dashboard Dashboard Company Company Minorit DUNS Nur	tp://meis.nist.gov/dashboard		Projects and Events Clients Projects and Events Projects Proverse Proverse	×	Administration (Fonlo) Out Constant (Constant) Ekon the pin kon next to a CAR to exclude its data from the Dashbood Decogia Manufacturing Extension Partnership (167) and the pin kon next to a CAR to include its data to the Dashbood decogia Manufacturing Technology Center (161) decogia Manufacturing Technology Center (161) decogia Manufacturing Technology Center (161) decogia Manufacturing Extension Center (205) decogia Manufacturing Extension Center (205) decogia Montae Manufacturing Extension Partnership (166) decogia New Hampahire Manufacturing Extension Partnership (166) decogia New Hampahire Manufacturing Extension Partnership (176) decogia New Hampahire Manufacturing Extension Partnership (176) decogia New Monto Manufacturing Extension Partnership (176) decogia North Carolina Manufacturing Extension Partnership (176) decogia Northesetter Pennsylvania Industrial Resource Center (176) decogia Decogia Decogia Manufacturing Extension Partnership (176) decogia Northesetter Pennsylvania Industrial Resource Center (176) decogia Decogia Decogi	Welcome k	Connecticut State Technology Connecticut Sta
	tp://meis.nist.gov/dashboard		Projects and Events Projects Provers	×	Adeitidatetilies (Table - Oolf Results - Cit Results - Cit Results - Cit R	Welcome k	Connecticut State Technology Connecticut Sta
MEP Enter MEP Enter Mer Enter Mashboard D&Shboard D&Shboard D&Shboard D&Shboard Minorit DUNS Nui	tp://meis.nist.gov/dashboard		Projects and Events Clients Projects and Events Projects Proverse Proverse		Administration (Table Cold Resolution) Ekk on the pin icon next to a CAR to exclude its data from the Dashbood Georgia Manufacturing Extension Partnership (167) ick on the pin icon next to a CAR to include its data to the Dashbood display the term of the term of the term of the Dashbood display the term of the term of the Dashbood (197) display the term of the term of the Dashbood (197) display the term of the term of the Dashbood (197) display term of term of the Dashbood (197) display term of term of terms of term	Welcome k	CAR STATUS Reporting Survey Confirms FindiaMakes Contacts Con
MEP Enter MEP Enter Mer Enter Mashboard D&Shboard D&Shboard D&Shboard D&Shboard Minorit DUNS Nui	tp://meis.nist.gov/dashboard		Projects and Events Projects Provers		Administration (Factor Court Resolution) Ekon the pin icon next to a CAR to exclude its data from the Dashbood Georgia Manufacturing Extension Partnership (167) ck on the pin icon next to a CAR to include its data to the Dashboard. Georgia Manufacturing Technology Center (191) Georgia Manufacturing Technology Center (191) Georgia Manufacturing Extension Center (205) Georgia Montana Manufacturing Extension Partnership (166) Georgia New Jangshire Manufacturing Extension Partnership (212) Georgia New Vork Manufacturing Extension Partnership (212) Georgia New Vork Manufacturing Extension Partnership (195) Georgia New Vork Manufacturing Extension Partnership (195) Georgia New Vork Manufacturing Extension Partnership (195) Georgia New Nexico Manufacturing Extension Partners	Welcome k	CAR STATUS Rep-Time Survey Confirms Foriadkack (2015-4) Rep-Time Survey Confirms Foriadkack (2015-4) Rep-Time Survey Confirms Foriadkack (2015-4) Rep-Time Survey Confirms CAR Information Cleints Locations Contacts Operating Outcomes Partners Process Plan • CAR DOCUMENT

- 6. Click CIP \rightarrow Projects and Events \rightarrow Submit Quarterly Reports
- 7. Ensure that you have the proper Reporting Period and Funding Agreement ID is selected.
- 8. In the Upload Section, click the "Select" button. A File Upload dialog box appears.
- 9. Locate and click on the PIF XML file that contains the Projects and Events you wish to load, click "Open" to add the file to the "Select" Box.
- 10. Click Action(s) → Submit for Validation. Any errors with the file are displayed. When a file is submitted for validation, the file is checked to ensure validity and consistency. Validation of client

records is performed on a field or database level. Field level validation ensures that the data entered in all record fields are correct. However, this type of validation does not validate against client records already existing in the MEIS database. This is achieved through validation at the database level.

- 11. If the file fails with errors, the XML file will need to be corrected and re-uploaded using the same process. Repeat this process until the file passes with no errors. You will then need to submit for reporting.
- 12. Click Action(s) \rightarrow Submit to System. The information in the file is submitted to the MEIS database.
- 13. You are redirected to the CAR Dashboard. If you have successfully submitted Project and Event information the Status Icon
 will be half green/half yellow indicating the submission is "Passed Pending MEP Review".

Common Errors

- Date format
- Cutting and pasting into project description strange characters
- Project value fields only accept whole values no decimals
- Staff name in delivery or sales fields it must be ID number
- Incorrect email format

Note: PIF files may be tested for validation as many times as needed by clicking **Submit for Validation**, but in order for the submission to be finalized the file MUST be submitted as final by clicking **Submit to System.** Clients must be in the NIST MEP database before projects & events can be submitted and associated with the client records.

Single Submission

Projects/Events can also be submitted individually by directly composing project/event records within the system.

- 1. From your browser go to <u>https://meis.nist.gov</u>.
- The MEP login screen will be shown. Read the security warning on the page and check the checkbox indicating that you have read and understand the warning and agree with the NIST MEIS Acceptable Use Policy.
- 3. Enter your username and password and click Sign In.
- 4. Hover the cursor on CIP from the Top Navigation Bar, your default CAR should be displayed just under the separator line along with all of the reporting entities you have access. If the CAR displayed is not the CAR you wish to view, hover your mouse on the "Other CAR(s)" link just above the separator bar. A menu with all of the other CARs will

be displayed. Click on the Menu Icon \equiv to view data elements from any other CAR in the list. When you click on the Menu Icon, the reporting entities available to you from the

other CAR are listed. Each of those items are links where you can drill down into data records.

- Click CIP → Projects and Events → Submit Quarterly Reports or CIP → Projects and Events.
 Note: Adding records can be done either from the List or Submit Quarterly Reporting Forms
- 6. Select Action(s) \rightarrow Add New.
- 7. Fill in the required data.
- 8. Click the "OK" button to create the Project and Event. You are then taken to the Project and Event List Page.

Viewing Project/Event Information

Project/event information can be viewed at any time through the **Project and Event** list. The easiest way to find projects is to drill down through clients.

- 1. From your browser go to https://meis.nist.gov.
- The MEP login screen will be shown. Read the security warning on the page and check the checkbox indicating that you have read and understand the warning and agree with the NIST MEIS Acceptable Use Policy.
- 3. Enter your username and password and click **Sign In**.
- 4. Hover the cursor on CIP from the Top Navigation Bar, your default CAR should be displayed just under the separator line along with all of the reporting entities you have access. If the CAR displayed is not the CAR you wish to view, hover your mouse on the "Other CAR(s)" link just above the separator bar. A menu with all of the other CARs will

be displayed. Click on the Menu Icon $\stackrel{=}{=}$ to view data elements from any other CAR in the list. When you click on the Menu Icon, the reporting entities available to you from the other CAR are listed. Each of those items are links where you can drill down into data records.

- 5. Click CIP \rightarrow Projects and Events.
- 6. Select the Client from the dropdown list that was provided the service (Project or Event).
- 7. Click the View/Edit icon 🧼 for the Project or Event that you want to view. You will be taken to the Project and Event View Page.
- 8. View the data.
- 9. Click the "Back" button. You are then taken to the Projects and Events List Page.

Project and Event fields are not editable after they have been submitted to NIST MEP. If you need to modify data for a field that is not editable contact the NIST MEP Reporting Contact (refer to the MEP Contacts section for the appropriate contact name and address).

CIF and PIF Uploading Tips

- Upload the CIF first
- Download TextPad at <u>www.textpad.com</u>
- Check your templates to make sure that the macros are enabled
- Be extra careful when cutting and pasting into the text fields such as Project Description
- Make sure you are using the correct Funding Agreement Number
- Use your Stationery Code, i.e. NY3, NY4, NY5 and Center ID, i.e. 176
- Take advantage of the advice on the Help Tab of the excel template for CIF and PIF

Common CIF and PIF Error Message – Object Reference Not Set to an Instance of an Object

If you receive this message, your template is not formatted properly. It should look like the template directly below.

		04	,	, he	орегацина Аззеззшени							
	1	A	В	С	D	E	F	G	Н		J	К
1		#	ID	Client Ids	Title	Project Description	Start Date	End Date	Delivery Mode	C_Level Engagement	Transformation	Transformation Description
						The project description						
2		1	12)3 845	Operational Assessment	belongs here	09/30/2013	09/30/2013	Р			
					The project title belongs	The project description						
3		2	11	90 1148	here	belongs here	09/17/2013	09/30/2013	P			
4												
5												
6												
7												

The two templates below are not correct.	Check column A for numbering and macro enabled.
	· · · · · · · · · · · · · · · · · · ·

	F14		•	Jx	JX .								
	Α		В	С	D	E	F	G	Н		J	K	
1	#	ID		Client Ids	Title	Project Description	Start Date	End Date	Delivery Mode	C_Level Engagement	Transformation	Transformation Description	
						The project description							
2	1	L	1203	845	Operational Assessment	belongs here	09/30/2013	09/30/2013	Р				
					Cluster introductory								
					meeting with Client to	The project description							
3	2	2	1190	1148	discuss services	belongs in this space.	09/17/2013	09/30/2013	P				
4													
5													
6													
7													
8													
9													
10													
11		_											

		A	В	С	D	E	F	G	Н		
1		#	ID	Client Ids	Title	Project Description	Start Date	End Date	Delivery Mode	C_Level Engagement	
2		1	ABC123	244	Project title goes here	Project description	03/18/2013	09/30/2013	Р		
3		2	DEF123	123	Project title goes here	Project description	09/24/2013	09/26/2013	Р		
4	#	###	HIF123	456	Project title goes here	Project description	03/18/2013	09/30/2013	Р		
5	#	###	LMN123	789	Project title goes here	Project description	07/08/2013	08/16/2013	Р		
6	#	###	QRS123	101	Project title goes here	Project description	07/01/2013	09/30/2013	Р		
7	#	###	DEF123	121	Project title goes here	Project description	06/06/2013	07/17/2013	Р		
	7			,		• • • • • • • • • • • • • • • • • • • • • •					

Common CIF and PIF Error Message - An unusual character is detected by MEIS. This error message can occur from cutting and pasting data into the fields – usually the description fields where there is narrative. Use TextPad to find the exact line and position.



 Error: an unexpected error has occurred Invalid character in the given encoding. Line 217, position 51.

	陶 🛍 🗅 오 🖄 澤 育 😂 ¶ 🚫 🎔 斜 😡 😨 🕸 🙀 🔸 🗤 → 🚦 Find incrementally リ 计 🗋 Match case 🖕
File Edit Search View Tool	ls Macros Configure Window Help
Document Selector 4 ×	projects_events_submission_10-21 × 🗸 🗸
projects_events_submission_10-21-2	<pre><car_hours>2</car_hours> <thirdparty qonganization="" qongatizationno="" staffing<="" thirdparty="" vacancy=""> <thirdparty gongatizationno="" qonganization="" staffing<="" thirdparty="" vacancy=""> <thirdparty fourct="" value="">/THIRDPARTY ROUEST_VALUE> <thirdparty chirdparty="" foursis="" hours=""> <other_ordery contact=""> <other_ordery contact=""> <other_ordery chirdparty="" hours=""> <ther_enders <ther_enders="" bourss="" chirdparty="" hours=""> <ther_enders chirdparty="" humber="">/THIRDPARTY HUMBER> <thestorhallaccount> <ther_enders chirdparty="" humber="">/THIRDPARTY HUMBER> <thestorhallaccount> <thereformers chirdparty="" humber="">/THIRDPARTY HUMBER> <thestorhallaccount> <thenders chirdparty="" humber="">/THIRDPARTY HUMBER> <thestorhallaccount> <thestorhallaccount>/TRANSTORMALTON> <thenders chirdparty="" hors=""> <thenders chir<="" td=""></thenders></thenders></thenders></thenders></thenders></thenders></thenders></thenders></thenders></thenders></thenders></thenders></thenders></thenders></thenders></thenders></thenders></thestorhallaccount></thestorhallaccount></thestorhallaccount></thestorhallaccount></thestorhallaccount></thestorhallaccount></thestorhallaccount></thestorhallaccount></thestorhallaccount></thestorhallaccount></thestorhallaccount></thestorhallaccount></thestorhallaccount></thestorhallaccount></thestorhallaccount></thestorhallaccount></thestorhallaccount></thenders></thestorhallaccount></thereformers></thestorhallaccount></ther_enders></thestorhallaccount></ther_enders></ther_enders></ther_enders></ther_enders></ther_enders></ther_enders></ther_enders></ther_enders></ther_enders></ther_enders></ther_enders></ther_enders></ther_enders></ther_enders></ther_enders></ther_enders></ther_enders></ther_enders></ther_enders></ther_enders></other_ordery></other_ordery></other_ordery></thirdparty></thirdparty></thirdparty></thirdparty></pre>
🙀 Search Results 🦉 Tool Output	
For Help, press F1	217 39 Read Ovr Block Sync Rec Caps

Common Error Message for Center Operations Project with a Client that Does Not Have a Manufacturing or R&D NAICS Code

Errors	
	Clorox - Lean Simulation Workshop Manex Sep. 27, 2013 (13-09-30-935)
8	 The Funding Agreement selected requires that the client have a Dun & Bradstreet with a valid manufacturing NAICS code.

Progress Plan - Quarterly or Semi-Annually Based on Cooperative Agreement

The Progress Plan includes the following sections:

- Progress Narrative Operating Outcomes
- Progress Data
- Operating Plan
- SF425 Federal Financial Report

Progress Narrative

The Operating Outcomes is a text-based submission that provides NIST MEP with qualitative information on the following:

Center Operations

Operating Outcomes

CAR Client Activity Levels by Type of Company

- o Client activity levels with a focus on very small, rural, start up and mid-sized
- Client activity levels with transformational clients

Top and Bottom Line Growth

- o Engagements in Top-Line Growth
- Engagements in Bottom-Line Growth

Making New Technologies Available

Other Key Initiatives

Board Development

Performance Measures

Performance Levels

Budget View

Budget Narrative

Background Information/Operating Outcomes

Financial Data

- Supplemental Funding
- o Financial Plan Quality

Job Accelerator (AMJIAC)

Project Progress

Market Intelligence

- Planned Activities
- Activities Completed

- Activity Results
- Next Quarter Plan

Outreach

- Planned Activities
- Activities Completed
- Activity Results
- Next Quarter Plan

Technical Assistance

- Planned Activities
- Activities Completed
- Activity Results
- Next Quarter Plan

Tracking and Measurement

- Planned Activities
- Activities Completed
- Activity Results
- Next Quarter Plan

Risk to Project Plan

Percent of Funds Expended

Progress towards annual project completion (cumulative)

Making it in America (MiiA)

Quarterly Overview

M-TAC

Progress Data

The Progress Data part of the Progress Plan collects quantifiable data for the award Including Total Expenses both cash and in-kind and fees collected for service. In addition, there will be two cumulative lists of CAR staff and technical assistance providers that have been trained (organization, and staff

name) and a list of CARs (name only) that have shown an interest in adopting the tool, service or product.

The data is used by NIST MEP to generate standard reports used by NIST MEP and CARs to do the following:

- Report on program output
- Make management decisions
- Monitor CAR performance
- Track CAR activity against operating plan goals and objectives

Center Operations

- Fees from Projects and Events
- Expenses Total Cash/Total In-Kind
- FTES (Technical, Sales, Management, Other)
- CMEs served over the past 12 months

Job Accelerator (AMJIAC)

- Fees from Projects/Events
- Total expenses per quarter

Make it in America (MiiA)

Does not apply

M-TAC

Operating Plan

The CARs Operating Plan must be reviewed and updated quarterly if changes are needed. The Operating Plan provides NIST MEP and NIST Grant's Office with information about the operations of the CAR. Only one plan may be in effect for a given period of time.

The Operating Plan is required by the terms and conditions of the CAR's cooperative agreement. Operating plans will be updated and submitted to NIST MEP annually. The Operating Plan will be reviewed quarterly and updated if needed. Quarterly verification that the Operating Plan is being followed, officials identified in Operating Plan and there is not a significant deviation from the proposed budget is required.

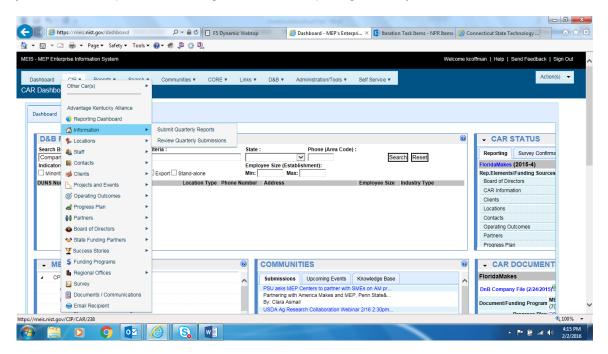
SF425 Federal Financial Report

The SF425 must be reviewed and updated quarterly if changes are needed. The SF425 provides NIST MEP and NIST Grant's Office with information about the operations of the CAR. Only one report may be in effect for a given period of time.

A comprehensive list of data fields is included in Appendix G Business Entities - Progress Plan

Submitting a Progress Plan

- 1. From your browser go to <u>https://meis.nist.gov</u>.
- The MEP login screen will be shown. Read the security warning on the page and check the checkbox indicating that you have read and understand the warning and agree with the NIST MEIS Acceptable Use Policy.
- 3. Enter your username and password and click Sign In.
- 4. Hover the cursor on CIP from the Top Navigation Bar, your default CAR should be displayed just under the separator line along with all of the reporting entities you have access.



5. If the CAR displayed is not the CAR you wish to view, hover your mouse on the "Other CAR(s)" link just above the separator bar. A menu with all of the other CARs will be displayed. Click on the Menu

Icon = to view data elements from any other CAR in the list. When you click on the Menu Icon, the reporting entities available to you from the other CAR are listed. Each of those items are links where you can drill down into data records.

) (t ps ://meis. nist.gov /dashboard	,O → 🚔 C 📄 F5 Dynamic Webtop	Ø Dashboard - MEP's Enterpri × S Iteration Task Items - NPR Iter	ms <i>(</i> Co		
• 🔊 • 🗆	🛾 🖶 👻 Page 🕶 Safety 🕶 Tools	is * 🔞 * 🐗 🐌 🔅 🖳				
S - MEP Enter	rprise Information System		W	elcome kco	offman Help Send Feedback Sig	gn Out
Dashboard	OID - Poporte - Soorch Other Car(s)		Administration (Tools - Colf Convince - Click on the pin icon next to a CAR to exclude its data from the Dashboard,	7	Action(s) -
R Dashbo	Advantage Kentucky Alliance	FloridaMakes (257)	■ Ø Georgia Manufacturing Extension Partnership (167) Click on the pin icon next to a CAR to include its data to the Dashboard.			
Dashboard	Reporting Dashboard	View active Car(s) View Inactive Car(s)	Citick on the pin icon next to a CAR to include its data to the Dashboard.			
	A Information	Advantage Kentucky Alliance (238)				
D&B I	Sections	Alabama Technology Network (165)	Hid-America Manufacturing Technology Center (191)		- CAR STATUS	
Search B		▶ ite = - Arizona Commerce Authority (240)			Reporting Survey Confirma	
Compan Indicator:		Arkansas Manufacturing Solutions (173)	Montana Manufacturing Extension Center (205)		FloridaMakes (2015-4)	
Minorit		 E - California Manufacturing Technology Consulting (168) 			Rep.Elements\Funding Sources	
DUNS Nui	Projects and Events	Catalyst Connection (172)			Board of Directors	
	@ Operating Outcomes	Connecticut State Technology Extension Program (15			CAR Information	
	Progress Plan	Corporation for Manufacturing Excellence (Manex) (20			Clients	
	A Partners	E - Delaware Technical and Community College (188)	- Im New Mexico Manufacturing Extension Partnership (212)	1 1	Contacts	
	Board of Directors	E - Delaware Valley Industrial Resource Center (175)	- Im New York Manufacturing Extension Partnership (176)		Operating Outcomes	
	State Funding Partners	Enterprise Minnesota (156)	-Im North Carolina Manufacturing Extension Partnership (171)		Partners	
		► = -₩ GENEDGE ALLIANCE (178)	-Im North Dakota Manufacturing Extension Partnership (199)		Progress Plan	
	Y Success Stories	▶ - = -₩ Idaho TechHelp (201)	Northeastern Pennsylvania Industrial Resource Center (192) Lea			
→ ME		Illinois Manufacturing Excellence Center - Chicagolance Illinois Manufacturing Excellence Center - Downstate (d (164) = -Im Northwest Pennsylvania Industrial Resource Center (179)		- CAR DOCUMENT	
⊿ CP	Regional Offices	Illinois Manufacturing Excellence Center - Downstate (Impact Washington (211)	198) = -III Ohio Manufacturing Extension Partnership (219) = -III Oklahoma Manufacturing Alliance (157)	~	FloridaMakes	
	Survey	Impact Washington (211) Indiana MED Durdue Technical Assistance Britishington			DnB Company File (2/24/2015)	
	Documents / Communications	By: Clara A	with Avmenca Makes allower, pentristates	-	Document/Funding Program (70	
	Email Recipient		Research Collaboration Webinar 2/16 2:30pm		Drogross Disp (20	
					•	100% 🔻
	0 0 🔯				() lin. 🖞 🕶 🔺	4:15 PM 2/2/2016
			Landard Ref. Land			
\leftarrow) (a) Attps://meis.nist.gov/dash	ihboard $ ho \star \widehat{\square} c$ 🗄 F5 Dynamic Webtop	🖉 Dashboard - MEP's Enterpri 🗙 🚺 Iteration Task Ite	ems - NPR I	ltems 🩆 Connecticut State Technolo	gy
🟠 ·	💌 🔝 💌 📑 🗮 💌 Page 🕶 Sa	afety 🕶 Tools 🕶 🔞 🕶 🌼 💭 🌼 🖳				
MEIS	3 - MEP Enterprise Information Syste	EloridaMakes	× .		Welcome kcoffman Help Send Fe	eedback S
D	Dashboard CIP - Poporte -	Search Reporting Dashboard	Administration/Tools =Oalf Convise =			Action(s
	Cther Car(s)		lick on the pin icon next to a CAR to exclude its data from the			
en d		🚮 Information	E Deorgia Manufacturing Extension Partnership (167)		
	Advantage Kentucky	/ Alliance	lick on the pin icon next to a CAR to include its data to the Da	shboard.		
	Cashboard C Reporting Dashbo					
	A Information	Contacts	Michigan Manufacturing Technology Center (16			

- 5. Click CIP → Progress Plan → Submit Quarterly Reports
- 6. Ensure that you have the proper Reporting Period and Funding Agreement ID selected.
- 7. Click the "Start Submission" button. A new Progress Plan screen is shown.
- 8. Fill in the required data.

-

9. If you are not ready to submit the Progress Plan as final, however, you do want to save your work, Click Action(s) → Save Draft.

× ☆ ∰

- 10. If you are ready to submit the Progress Plan as final, Click Action(s) → Submit for Reporting Period
- 11. **NOTE:** There are 3 boxes that need to be checked indicating that you have reviewed and if necessary, initiated the process to change your budget information as submitted to NIST Grants Office. The Progress Plan will not be saved to MEIS unless all 3 boxes are checked.
 - a. Box at the top of the Narrative
 - b. Box by the SF425
 - c. Box by the Operating Plan
- 12. You are redirected to the CAR Dashboard. If you have successfully submitted Progress Plan the Status Icon will be half green/half yellow indicating the submission is "Passed Pending MEP Review".
- 13. An automatic notification is sent to the NIST Grants Specialist with the Progress Plan report attached at the time NIST MEP accepts the final report.

NOTES:

NIST MEP encourages CARs to create the narrative portions of the Progress Plan report using a word processing program and then cut and paste the information into the online form. It is generally not a good idea to compose long narratives on the Web, since a network problem could cause you to lose information before you have saved your work.

If corrections are needed after the Progress Plan has been submitted to NIST MEP, contact the NIST MEP Reporting Administrator

Viewing and Updating Progress Plans (Save Draft)

Progress Plans can be modified until the report is submitted to NIST MEP as final.

- 1. From your browser go to <u>https://meis.nist.gov</u>.
- The MEP login screen will be shown. Read the security warning on the page and check the checkbox indicating that you have read and understand the warning and agree with the NIST MEIS Acceptable Use Policy.
- 3. Enter your username and password and click **Sign In**.
- 4. Hover the cursor on CIP from the Top Navigation Bar, your default CAR should be displayed just under the separator line along with all of the reporting entities you have access. If the CAR displayed is not the CAR you wish to view, hover your mouse on the "Other CAR(s)" link just above the separator bar. A menu with all of the other CARs will be displayed. Click on

the Menu Icon = to view data elements from any other CAR in the list. When you click on the Menu Icon, the reporting entities available to you from the other CAR are listed. Each of those items are links where you can drill down into data records.

5. Click CIP \rightarrow Progress Plan \rightarrow Submit Quarterly Reports

- 6. Ensure that you have the proper Reporting Period and Funding Agreement ID selected.
- 7. Click the View/Edit icon 🤍 for the appropriate Progress Plan that you want to View or Edit. You will be taken to the Progress Plan Edit Page.
- 8. Fill in the required data and confirm that the attached Operating Plan and SF425 are current.
- If you are not ready to submit the Progress Plan as final, however, you do want to save your work, Click Action(s) → Save Draft.
- 10. If you are ready to submit the Progress Plan as final, $Click Action(s) \rightarrow Submit$ for Reporting Period
- 11. You are redirected to the CAR Dashboard. If you have successfully submitted Progress Plan the Status Icon 📀 will be half green/half yellow indicating the submission is "Passed Pending MEP Review".
- 12. Your FPO and RMST are automatically notified that the Progress Plan has been submitted. The FPO reviews and accepts the submission and the SF425.
- 13. An automatic notification is sent to the NIST Grants Specialist with the Progress Plan report attached at the time NIST MEP accepts the final report.
- 14. CARs can print their reports by clicking on the "Print Progress Plan Report" link.

Viewing Progress Plans (Finalized)

- 1. From your browser go to <u>https://meis.nist.gov</u>.
- The MEP login screen will be shown. Read the security warning on the page and check the checkbox indicating that you have read and understand the warning and agree with the NIST MEIS Acceptable Use Policy.
- 3. Enter your username and password and click **Sign In**.
- 4. Hover the cursor on CIP from the Top Navigation Bar, your default CAR should be displayed just under the separator line along with all of the reporting entities you have access. If the CAR displayed is not the CAR you wish to view, hover your mouse on the "Other CAR(s)" link just above the separator bar. A menu with all of the other CARs will

be displayed. Click on the Menu Icon \equiv to view data elements from any other CAR in the list. When you click on the Menu Icon, the reporting entities available to you from the other CAR are listed. Each of those items are links where you can drill down into data records.

- 5. Click CIP → Progress Plan
- 6. Ensure that you have the proper Reporting Period and Funding Agreement ID selected.
- 7. Click the View/Edit icon is for the appropriate Progress Plan that you want to View. You will be taken to the Progress Plan View Page.
- 8. Click the "Back" button. You are then taken to the Progress Plan List Page.

Partners

The Partner submission provides the CAR a readily available mechanism for reporting on its formal and informal relationships with other organizations.

A Partner is defined as an organization that contributes or aligns resources (human and/or monetary) through a long-term formal or informal agreement. There are various ways a partner may help the CAR such as: provide cash or in-kind contributions to meet cost share, deliver services to clients, provide office space and equipment, and/or provide staff time to perform MEP type activities for the CAR.

There are three types of Partners:

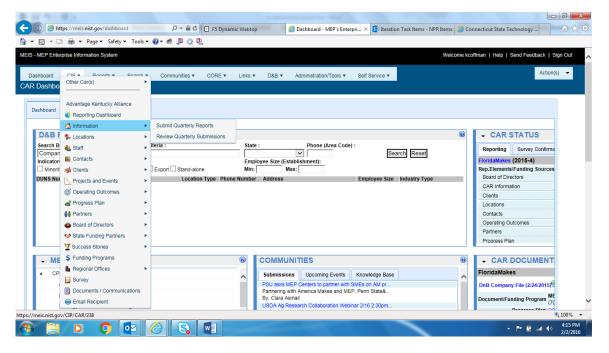
- 1. **Sub-recipient** most easily recognized. A sub-recipient is explicitly identified in a CARs Cooperative Agreement.
- 2. **Third-party Contributors**. There is a formal agreement and the Partner performs one or more of the services listed :
 - a. Helps deliver services to SMEs
 - b. Helps sell CAR services
 - c. Helps market services
 - d. Helps develop products and services
 - e. Helps train personnel
 - f. Makes referrals
 - g. Provides market/trend information and analysis
 - h. Provides administrative or accounting support
 - i. Provides office space
 - j. Bills clients for work performed with the CAR
 - k. Provides financial resources to the CAR (e.g., Cost Share)
 - I. Provides financial resources to clients (e.g., underwrites project cost)
 - m. Helps with advocacy/stakeholder visibility
 - n. Strategic planning
- 3. **Other Partners** there is not a formal agreement, however the CAR wants to list the Partner as a resource.

The list of CAR sub-recipients will be maintained by NIST MEP. If you mark the organization as a service delivery location and/or check one or more of the boxes for the type of help (office space, provides accounting support, bills clients) provided by the organization, the system will automatically designate the Partner as a Third-party Contributor. All other will be designated as Partners.

The importance of knowing a CARs Partners is to show the extent of a CARs reach beyond its own resources. This information is used to show that MEP CARs are working with partner organizations to deliver the best possible services and products to its clients through formal and informal agreements. A comprehensive list of data fields is included in Appendix G Business Entities – Partners.

Submitting and Reviewing Partners

- 1. From your browser go to https://meis.nist.gov.
- The MEP login screen will be shown. Read the security warning on the page and check the checkbox indicating that you have read and understand the warning and agree with the NIST MEIS Acceptable Use Policy.
- 3. Enter your username and password and click Sign In.
- 4. Hover the cursor on CIP from the Top Navigation Bar, your default CAR should be displayed just under the separator line along with all of the reporting entities you have access.



5. If the CAR displayed is not the CAR you wish to view, hover your mouse on the "Other CAR(s)" link just above the separator bar. A menu with all of the other CARs will be displayed. Click on the Menu

Icon = to view data elements from any other CAR in the list. When you click on the Menu Icon, the reporting entities available to you from the other CAR are listed. Each of those items are links where you can drill down into data records.

MEP Enter	prise Information System	ols 🕶 🌘				Welcome H	coffman Help Send Feedback Sign (
	prise merination system					T Cloomer	
hboard		nh w			Administration/Tools = Calf Conving =		Action(s)
Dashbo	Other Car(s)			ess it's CIP menu,	Click on the pin icon next to a CAR to exclude its data from the Dashboa	rd.	
			E PioridaMakes (257)		Georgia Manufacturing Extension Partnership (167)		
shboard	Advantage Kentucky Alliance		Click on the menu icon next to a CAR to acc	ess it's CIP menu	Click on the pin icon next to a CAR to include its data to the Dashboard.		
	🌏 Reporting Dashboard	-	View active Car(s) View Inactive Car(s) View Inactive Car(s) Advantage Kentucky Alliance (238)				
DODI	Information	•	Advantage Kentucky Alliance (238)		Michigan Manufacturing Technology Center (161) June Mid-America Manufacturing Technology Center (191)		
D&B F	Locations	•	Alabama Technology Network (165)		Mid-America Manufacturing Technology Center (191) Hissouri Enterprise (169)		- CAR STATUS
Search B Compan	🗞 Staff	•	anzona Commerce Authonity (240) ∃ -₩ Arkansas Manufacturing Solutions (Missouri Enterprise (169) Hendrick (169) Hendrick (169) Hendrick (169)		Reporting Survey Confirma
Indicators	Contacts	•	■ Arkansas Manufacturing Solutions (= - ¹ California Manufacturing Technolog) = P Nebraska Manufacturing Extension Partnership (166)		FloridaMakes (2015-4)
	d Clients	•		ly consuling (100	= - Nevada Industry Excellence (209)		Rep.Elements\Funding Sources Board of Directors
DUNS Nui	Projects and Events	-		nsion Program (15		0)	CAR Information
	Operating Outcomes	•	≡ -₩ Corporation for Manufacturing Exce			,	Clients
	💣 Progress Plan	- 14	⊟ - Palaware Technical and Community		≡ -₩ New Mexico Manufacturing Extension Partnership (212)		Locations
	Nartners	•			= → New York Manufacturing Extension Partnership (176)		Contacts
	Board of Directors	•	Enterprise Minnesota (156)		= 🔎 North Carolina Manufacturing Extension Partnership (17)	Operating Outcomes Partners
	😻 State Funding Partners	•			= -PA North Dakota Manufacturing Extension Partnership (199)		Partners Propress Plan
	Success Stories		≡ -⊯ Idaho TechHelp (201)		= 🖓 Northeastern Pennsylvania Industrial Resource Center (1	92)	Frogress Flat
- ME	\$ Funding Programs		= 🖼 Illinois Manufacturing Excellence Ce	enter - Chicagolan	d (164) = 🗝 Northwest Pennsylvania Industrial Resource Center (179		- CAR DOCUMENT
⊿ CP	h Regional Offices		≡ -₩ Illinois Manufacturing Excellence Ce	enter - Downstate	(198) 🗮 🖼 Ohio Manufacturing Extension Partnership (219)		FloridaMakes
a (F	Survey				Cklahoma Manufacturing Alliance (157)	~ ^	
	B Documents / Communications	IS .	= - Indiana MED Durdua Tachnical Ace	^{ist} err n Parnnerm ó	Twith America Wares allowers, penfirstates	_	DnB Company File (2/24/2015)
	🗃 Email Recipient			By: Clara	Asmail Research Collaboration Webinar 2/16 2:30pm		Document/Funding Program (70)
		_		USDAN	Research Collaboration Webinar 2/10 2.30pm		Brogross Dian /20
					Charles Mill' family . Restored to have	B home	4 2/ 0 (1) 11. (1) - 2/
	tps://meis.nist.gov/dashboard		P - C Dynamic Web	btop	🍠 Dashboard - MEP's Enterpri × 🚯 Iteration Task Items - NP	R Items 🧔 (
	tps://meis.nist.gov/dashboard 1		P ~ ≜ C □ F5 Dynamic Web • Ø 0 0 0 0 0 0 0 0 0 0 0 0 0 0 0 0 0 0	btop	Dashboard - MEP's Enterpri × D Iteration Task Items - NP		Connecticut State Technology
	tps://meis.nist.gov/dashboard		P - C Dynamic Web	btop	Ø Dashboard - MEP's Enterpri × 🚯 Iteration Task Items - NP		
MEP Enter	tps://meis.nist.gov/dashboard @ ~ Page ~ Safety ~ Tod prise Information System		・ 会 C C F5 Dynamic Wet	btop	×		Connecticut State Technology
MEP Enter	tps://meis.nist.gov/dashboard 1		P ~ ≜ C □ F5 Dynamic Web • Ø 0 0 0 0 0 0 0 0 0 0 0 0 0 0 0 0 0 0	btop	Administration(Track =	Welcome H	Connecticut State Technology
MEP Enter	tps://meis.nist.gov/dashboard		P - A C F5 Dynamic Wet FordaMakes Reporting Dashboard Information	btop	Administration (Table = Onli Posicio = Internet to a CAR to exclude its data from the Dashboa	Welcome H	Connecticut State Technology
MEP Enter hboard Dashbo	tp://meis.nist.gov/dashboard		P - A C F5 Dynamic Wet S FondaMakes Reporting Dashboard Information Locations	btop	Administration (Tash $=$ 0 of Density $=$ lick on the pin icon next to a CAR to exclude its data from the Dashboa $\equiv \mathscr{D}$ Georgia Manufacturing Extension Partnership (167)	Welcome H	Connecticut State Technology
MEP Enter	tp://meis.nist.gov/dashboard		P - A C F5 Dynamic Wet FordaMakes Reporting Dashboard Information	btop • • •	Administration (Table = Onli Posicio = Internet to a CAR to exclude its data from the Dashboa	Welcome H	Connecticut State Technology
MEP Enter hboard Dashbo	tp://meis.nist.gov/dashboard tp://meis.nist.gov/dashboard tp:e.information System CID Donote Correct Other Car(s) Advantage Kentucky Alliance Reporting Dashboard		P P P P P P P P P P P P P P P P P P P P P P P P P P P P P P P P P P P P P P P P P P P P P P P P P P P P P P P P P P P P P P P P P P P P P P P P P P P P P P P P P P P P P P P P P P P P P P P P P P P P P P P P P P P P P P P P P P P P P P P P P P P P P P P P P P P P P P P P P P P P P P P P P P P P P P P P P P P P P P P P P P P P P P P P P P P P P P P P P P P P P P P P P P P P P P P P P P P P P P P P P P P P P P P P P P P P P P P P P P P P P P P P P P P P P P P P P P P P P P P P P P P P P P P P P P P P P P P P P P P P P P P P P P P P P P P P P P P P P P P P P P P P P P P P P P P P	btop k k k k k	Administration (Tash $=$ 0 of Density $=$ lick on the pin icon next to a CAR to exclude its data from the Dashboa $\equiv \mathscr{D}$ Georgia Manufacturing Extension Partnership (167)	Welcome H	Connecticut State Technology
MEP Enter hboard Dashbo	tps://meis.nist.gov/dashboard		P - A C F5 Dynamic Wet Soft	btop	Administration (Tach = Colf Condos lick on the pin icon next to a CAR to exclude its data from the Dashboo E Ø Georgia Manufacturing Extension Partnership (167) lick on the pin icon next to a CAR to include its data to the Dashboard.	Welcome H	Connecticut State Technology
MEP Enter hboard Dashbo shboard D&B F Search B	tps://meis.nist.gov/dashboard		P P P P P P P P P P P P P P P P P P P P P P P P P P P P P P P P P P P P P P P P P P P P P P P P P P P P P P P P P P P P P P P P P P P P P P P P P P P P P P P P P P P P P P P P P P P P P P P P P P P P P P P P P P P P P P P P P P P P P P P P P P P P P P P P P P P P P P P P P P P P P P P P P P P P P P P P P P P P P P P P P P P P P P P P P P P P P P P P P P P P P P P P P P P P P P P P P P P P P P P P P P P P P P P P P P P P P P P P P P P P P P P P P P P P P P P P P P P P P P P P P P P P P P P P P P P P P P P P P P P P P P P P P P P P P P P P P P P P P P P P P P P P P P P P P P P P	btop	Administration (Table — Colf Condos — Exk on the pin kom next to a CAR to exclude its data from the Dashboar $\equiv \mathscr{D}$ Georgia Manufacturing Extension Pathership (167) lick on the pin kon next to a CAR to include its data to the Dashboard $\equiv 44$ Michigan Manufacturing Technology Center (161) $\equiv 44$ Michaneica Manufacturing Technology Center (191) $\equiv 44$ Micsouri Enterprise (169)	Welcome H	Connecticut State Technology
MEP Enter hboard Dashbo shboard D&B F Search B Compan	tp://meis.nist.gov/dashboard		P - @ C FS Dynamic Web S FondaMakes FondaMakes Reporting Dashboard Information Locations Staff Contacts Clients	500p	Administration (Tracks _ CAR De exclude its data from the Dashboar $\equiv \mathscr{D}$ Georgia Manufacturing Extension Partnership (167) lick on the pin icon next to a CAR to include its data to the Dashboard. $\equiv \stackrel{\leftarrow}{\rightarrow}$ Michigan Manufacturing Technology Center (161) $\equiv \stackrel{\leftarrow}{\rightarrow}$ Mid-America Manufacturing Technology Center (191) $\equiv \stackrel{\leftarrow}{\rightarrow}$ Mid-America Manufacturing Technology Center (205) $\equiv \stackrel{\leftarrow}{\rightarrow}$ Michane Manufacturing Technology Center (205)	Welcome H	Connecticut State Technology Car Status Connecticut State Technology Car Status Action(s) Car Status Reporting Survey Confirma
MEP Enter hboard Dashbo shboard D&B F Search B Compan Indicators	tp://meis.nist.gov/dashboard		P + @ C FS Dynamic Wet ForidaMakes Reporting Dashboard Information Locations Staff Contacts Clients Projects and Events	btop	Administration (Table Conf Concise Conf Concise Conf Concise Conf Concise Conf Conf Conf Conf Conf Conf Conf Conf	Welcome H	Connecticut State Technology Connecticut State Technology Connecticut State Technology CAR STATUS Reporting Survey Confirms FloridaMakes (2015-4)
MEP Enter hboard Dashbo shboard shboard D&B F Search B Compan Indicator	tp://meis.nist.gov/dashboard		P • a C F5 Dynamic Wet FordsMakes FordsMakes Reporting Dashboard Information Locations Staff Contacts Clants Clants Projects and Events @ Operating Outcomes	btop	Administration/Tasks	velcome H	Connecticut State Technology Car Status Connecticut State Technology Car Status Action(s) Car Status Reporting Survey Confirma
MEP Enter hboard Dashbo shboard shboard D&B F Search B Compan Indicator	tp://meis.nist.gov/dashboard		Progress Plan Progress Plan Progress Plan	btop	Administration (Teach — Coal Position — Exception of the activity of the activ	velcome H	Connecticut State Technology
MEP Enter hboard Dashbo shboard bboard D&B F Compan indicators Minorit	tp://meis.nist.gov/dashboard		P P P P P P P P P P P P P P P P P P P P P P P P P P P P P P P P P P P P P P P P P P P P P P P P P P P P P P P P P P P P P P P P P P P P P P P P P P P P P P P P P P P P P P P P P P P P P P P P P P P P P P P P P P P P P P P P P P P P P P P P P P P P P P P P P P P P P P P P P P P P P P P P P P P P P P P P P P P P P P P P P P P P P P P P P P P P P P P P P P P P P P P P P P P P P P P P P P P P P P P P P P P P P P P P P P P P P P P P P P P P P P P P P P P P P P P P P P P P P P P P P P P P P P P P P P P P P P P P P P P P P P P P P P P P P P P P P P P P P P P P P P P P P P P P P P P P P P P P P P P P P P P P P P P P P P P P P P P P P P P P P P P P P P P P P P P P P P P P P P P P	btop	Administration (Table	velcome H	Connecticut State Technology
MEP Enter hboard Dashbo shboard bboard D&B F Compan indicators Minorit	tp://meis.nist.gov/dashboard		P P P P P P P P P P P P P P P P P P P P P P P P P P P P P P P P P P P P P P P P P P P P P P P P P P P P P P P P P P P P P P P P P P P P P P P P P P P P P P P P P P P P P P P P P P P P P P P P P P P P P P P P P P P P P P P P P P P P P P P P P P P P P P P P P P P P P P P P P P P P P P P P P P P P P P P P P P P P P P P P P P P P P P P P P P P P P P P P P P P P P P P P P P P P P P P P P P P P P P P P P P P P P P P P P P P P P P P P P P P P P P P P P P P P P P P P P P P P P P P P P P P P P P P P P P P P P P P P P P P P P P P P P P P P P P P P P P P P P P P P P P P P P P P P P P P P	btop	Administration (Table) Conf Concision (Reconfiction (Table) Conf Concision (Reconfiction (Reconfiction) (Reconficti	velcome H	Connecticut State Technology
MEP Enter hboard Dashbo shboard bboard D&B F Compan indicators Minorit	tp://meis.nist.gov/dashboard		Projects and Events Programs Plan P	btop	Administration (Teals) Conf Consistence Exc on the pin ison next to a CAR to exclude its data from the Dashboar Decorption of the CAR to exclude its data from the Dashboard Decorption of the CAR to include its data to the Dashboard decorption of the CAR to include its data to the Dashboard decorption of the CAR to include its data to the Dashboard decorption of the CAR to include its data to the Dashboard decorption of the CAR to include its data to the Dashboard decorption of the CAR to include its data to the Dashboard decorption of the CAR to include its data to the Dashboard decorption of the CAR to include its data to the Dashboard decorption of the CAR to include its data to the Dashboard decorption of the CAR to include its data to the Dashboard decorption of the Dashboard decorption of the CAR to include its data to the Dashboard decorption of the Das	Wetcome t	Connecticut State Technology
MEP Enter hboard Dashbo shboard bboard D&B F Compan indicators Minorit	tp://meis.nist.gov/dashboard		Projects and Events Progress Plan Progress Progress Plan Progress Plan Progress Plan Progre	btop	Administration Technology Center (161) Eck on the pin icon next to a CAR to acclude its data from the Dashboos Decryption of the CAR to acclude its data from the Dashboosed Decryption of the CAR to include its data to the Dashboosed disconnection acceleration of the CAR to include its data to the Dashboosed disconnection of the CAR to include its data to the Dashboosed disconnection of the CAR to include its data to the Dashboosed disconnection of the CAR to include its data to the Dashboosed disconnection of the CAR to include its data to the Dashboosed disconnection of the CAR to include its data to the Dashboosed disconnection of the CAR to include its data to the Dashboosed disconnection of the CAR to include its data to the Dashboosed disconnection of the CAR to include its data to the Dashboosed disconnection of the CAR to include its data to the Dashboosed disconnection of the CAR to include its data to the Dashboosed disconnection of the CAR to include its data to the Dashboosed disconnection of the CAR to include its data to the Dashboosed disconnection of the CAR to include its data to the Dashboosed disconnection of the CAR to include its data to the Dashboosed disconnection of the CAR to include its data to the Dashboosed disconnection of the CAR to CA	Welcome f	Connecticut State Technology C Connecticut State Technology C confiman Help Send Feedback Sign (Action(s) Connecticut State Technology C Action(s) Califormation Califormation Collents Locations Contacts
MEP Enter hboard Dashbo shboard bboard D&B F Compan indicators Minorit	tp://meis.nist.gov/dashboard tp://meis.nist.gov/dashboard tp://meis.nist.gov/dashboard tp://meis.nist.gov/dashboard tp://meis.nist.gov/dashboard tp://meis.nist.gov/dashboard Advantage Kentucky Alliance Reporting Dashboard Advantage Kentucky Alliance Reporting Dashboard Locations Sataff Contacts Contac		Progress Plan Progress Progres Progress Progress	btop	Administration (Teals Court Co	Welcome F	Connecticut State Technology
MEP Enter hboard Dashbo Dashbo D&B F Compan indicator: Minorit	tp://meis.nist.gov/dashboard tp://meis.nist.gov/dashboard Page > Safety > Too prise Information System Other Car(s) Advantage Kentucky Alliance Reporting Dashboard Advantage Kentucky Alliance Reporting Dashboard Locations Safarf Contacts Contac		Profest and Events Contacts Con	btop	Administration (Table) Cost Pointing Administration (Table) Cost Pointing (Table) Cost Pointing (Table) Pointing (Tabl	Welcome F	Connecticut State Technology
MEP Enter hboard Dashbo shboard bboard D&B F Compan indicators Minorit	tp://meis.nist.gov/dashboard		Projects and Events Contacts Clents Projects and Events Clents Projects and Events Clents Projects and Events Clents Staff Projects and Events Clents Staff Projects and Events Staff Progress Plan Progress Plan Progress Plan Regional Offices Stafe Funding Partners Stafe Funding Partners	btop	Administration (Teals) Conf Consider a Reck on the pin ison next to a CAR to exclude its data from the Dashboard Decorption of the CAR to exclude its data from the Dashboard Decorption of the CAR to exclude its data to the Dashboard decorption of the CAR to include its data to the Dashboard decorption of the CAR to include its data to the Dashboard decorption of the CAR to include its data to the Dashboard decorption of the CAR to include its data to the Dashboard decorption of the CAR to include its data to the Dashboard decorption of the CAR to include its data to the Dashboard decorption of the CAR to include its data to the Dashboard decorption of the CAR to include its data to the Dashboard decorption of the CAR to include its data to the Dashboard decorption of the CAR to include its data to the Dashboard decorption of the CAR to include its data to the Dashboard decorption of the CAR to include its data to the Dashboard decorption of the CAR to include its data to the Dashboard decorption of the CAR to include its data to the Dashboard decorption of the Dashboard to include its data to the Dashboard decorption of the CAR to include its data to the Dashboard decorption of the CAR to include its data to the Dashboard decorption of the CAR to include its data to the Dashboard decorption of the Dashboard to include its data to the Dashboard decorption of the CAR to the Dashboard to include its decorption of the Dashboard decorption of the Dashboard to include its decorption of the Dashboard decorption of the Dashboard to the Dashboard to the Dashboard to include its decorption of the Dashboard to the	Welcome F	Connecticut State Technology
MEP Enter hboard Dashbo Dashbo D&B F Compan indicator: Minorit	tp://meis.nist.gov/dashboard tp://meis.nist.gov/dashboard Page Safety Too prise Information System CID Pactors Advantage Kentucky Alliance Conter Car(s) Advantage Kentucky Alliance Contracts Contracts Contacts Con		P + @ C F5 Dynamic Web P - @ C F5 Dynamic Web © - [- @ C - @ C - @ C - @ C - @ C - @ C - @ C - @ C - @ C - @ C - @ C - @ C - @ C - @ C - @ C - @ C - @ C - @ C - @ C - @ C - @ C - @ C - @ C - @ C - @ C - @ C - @ C - @ C - @ C - @ C - @ C - @ C - @ C - @ C - @ C - @ C - @ C - @ C - @ C - @ C - @ C - @ C - @ C - @ C - @ C - @ C - @ C - @ C - @ C - @ C - @ C - @ C - @ C - @ C - @ C - @ C - @ C - @ C - @ C - @ C - @ C - @ C - @ C - @ C - @ C - @ C - @ C - @ C - @ C - @ C - @ C - @ C - @ C - @ C - @ C - @ C - @ C - @ C - @ C - @ C - @ C - @ C - @ C - @ C - @ C - @ C - @ C - @ C - @ C - @ C - @ C - @ C - @ C - @ C - @ C - @ C - @ C - @ C - @ C - @ C - @ C - @ C - @ C - @ C - @ C - @ C - @ C - @ C - @ C - @ C - @ C - @ C - @ C - @ C - @ C - @ C - @ C - @ C - @ C - @ C - @ C - @ C - @ C - @ C - @ C - @ C - @ C - @ C - @ C - @ C - @ C - @ C - @ C - @ C - @ C - @ C - @ C - @ C - @ C - @ C - @ C - @ C - @ C - @ C - @ C - @ C - @ C - @ C - @ C - @ C - @ C - @ C - @ C - @ C - @ C - @ C - @ C - @ C - @ C - @ C - @ C - @ C - @ C - @ C - @ C - @ C - @ C - @ C - @ C - @ C - @ C - @ C - @ C - @ C - @ C - @ C - @ C - @ C - @ C - @ C - @ C - @ C - @ C - @ C - @ C - @ C - @ C - @ C - @ C - @ C - @ C - @ C - @ C - @ C - @ C - @ C - @ C - @ C - @ C - @ C - @ C - @ C - @ C - @ C - @ C - @ C - @ C - @ C - @ C - @ C - @ C - @ C - @ C - @ C - @ C - @ C - @ C - @ C - @ C - @ C - @ C - @ C - @ C - @ C - @ C - @ C - @ C	btop	Administration (Table) Colf Checking L Rek on the pin kon next to a CAR to exclude its data from the Dashboos Decryption (Colf Colf Checking Colf Checking Colf Colf Colf Colf Colf Colf Colf Colf	Welcome F	Connecticut State Technology
MEP Enter hboard Dashbo Dashbo D&B F Search B Search B Compan Indicator: Minorit Wins Nur	tp://meis.nist.gov/dashboard	ools • (Programs Program Pro		Administrative (Taolo) Administrative (Taol	Welcome F	Connecticut State Technology
MEP Enter hboard Dashbo Dashbo D&B F Search B Search B Compan Indicator: Minorit Wins Nur	tp://meis.nist.gov/dashboard tp://meis.nist.gov/dashboard Page Safety Too prise Information System CID Pactors Advantage Kentucky Alliance Conter Car(s) Advantage Kentucky Alliance Contracts Contracts Contacts Con	ools • (P + @ C F5 Dynamic Web P - @ C F5 Dynamic Web © - [- @ C - @ C - @ C - @ C - @ C - @ C - @ C - @ C - @ C - @ C - @ C - @ C - @ C - @ C - @ C - @ C - @ C - @ C - @ C - @ C - @ C - @ C - @ C - @ C - @ C - @ C - @ C - @ C - @ C - @ C - @ C - @ C - @ C - @ C - @ C - @ C - @ C - @ C - @ C - @ C - @ C - @ C - @ C - @ C - @ C - @ C - @ C - @ C - @ C - @ C - @ C - @ C - @ C - @ C - @ C - @ C - @ C - @ C - @ C - @ C - @ C - @ C - @ C - @ C - @ C - @ C - @ C - @ C - @ C - @ C - @ C - @ C - @ C - @ C - @ C - @ C - @ C - @ C - @ C - @ C - @ C - @ C - @ C - @ C - @ C - @ C - @ C - @ C - @ C - @ C - @ C - @ C - @ C - @ C - @ C - @ C - @ C - @ C - @ C - @ C - @ C - @ C - @ C - @ C - @ C - @ C - @ C - @ C - @ C - @ C - @ C - @ C - @ C - @ C - @ C - @ C - @ C - @ C - @ C - @ C - @ C - @ C - @ C - @ C - @ C - @ C - @ C - @ C - @ C - @ C - @ C - @ C - @ C - @ C - @ C - @ C - @ C - @ C - @ C - @ C - @ C - @ C - @ C - @ C - @ C - @ C - @ C - @ C - @ C - @ C - @ C - @ C - @ C - @ C - @ C - @ C - @ C - @ C - @ C - @ C - @ C - @ C - @ C - @ C - @ C - @ C - @ C - @ C - @ C - @ C - @ C - @ C - @ C - @ C - @ C - @ C - @ C - @ C - @ C - @ C - @ C - @ C - @ C - @ C - @ C - @ C - @ C - @ C - @ C - @ C - @ C - @ C - @ C - @ C - @ C - @ C - @ C - @ C - @ C - @ C - @ C - @ C - @ C - @ C - @ C - @ C - @ C - @ C - @ C - @ C - @ C - @ C - @ C - @ C - @ C - @ C - @ C - @ C - @ C - @ C - @ C - @ C - @ C - @ C - @ C - @ C - @ C		Administration (Table) Cost Pointing Administration (Table) Cost Pointing (Table) Cost P	Welcome F	Connecticut State Technology

- 5. Click CIP →Partners → Submit Quarterly Reports
- 6. Ensure that you have the proper Reporting Period and Funding Agreement ID selected.
- 7. Verify that the Partners listed are current. If not, add or remove Partners as needed.
- 8. Click Action(s) \rightarrow Submit for Reporting Period
- 9. You are redirected to the CAR Dashboard. If you have successfully submitted Partner information

 the Status Icon
 will be green.

Adding Partners

- 1. From your browser go to https://meis.nist.gov.
- The MEP login screen will be shown. Read the security warning on the page and check the checkbox indicating that you have read and understand the warning and agree with the NIST MEIS Acceptable Use Policy.
- 3. Enter your username and password and click Sign In.
 - 4. Hover the cursor on CIP from the Top Navigation Bar, your default CAR should be displayed just under the separator line along with all of the reporting entities you have access. If the CAR displayed is not the CAR you wish to view, hover your mouse on the "Other CAR(s)" link just above the separator bar. A menu with all of the other CARs will be displayed. Click on the Menu Icon ≡ to view data elements from any other CAR in the list. When you click on the Menu Icon, the reporting entities available to you from the other CAR are listed. Each of those items are links where you can drill down into data records.
- 5. Ensure that you have the proper Reporting Period and Funding Agreement ID selected.
- Click CIP →Partners → Submit Quarterly Reports or Click CIP →Partners. Note: Adding/removing records can be done either from the List or Submit Quarterly Reporting Forms.
- 7. Click Action(s) \rightarrow Add New
- 8. Fill in the required data.
- 9. Click the "OK" button to create the Partner. You are then taken to the Partner Edit Page.

Updating a Partner

- 1. From your browser go to <u>https://meis.nist.gov</u>.
- The MEP login screen will be shown. Read the security warning on the page and check the checkbox indicating that you have read and understand the warning and agree with the NIST MEIS Acceptable Use Policy.
 - 3. Enter Hover the cursor on CIP from the Top Navigation Bar, your default CAR should be displayed just under the separator line along with all of the reporting entities you have access. If the CAR displayed is not the CAR you wish to view, hover your mouse on the "Other CAR(s)" link just above the separator bar. A menu with all of the other CARs will be

displayed. Click on the Menu Icon \equiv to view data elements from any other CAR in the list. When you click on the Menu Icon, the reporting entities available to you from the other CAR are listed. Each of those items are links where you can drill down into data records.

- 4. Ensure that you have the proper Reporting Period and Funding Agreement ID selected.
- Click CIP → Partners → Submit Quarterly Reports or Click CIP → Partners. Note: Adding/removing records can be done either from the List or Submit Quarterly Reporting Forms.

- 6. Click the View/Edit icon 🧼 for the appropriate Partner that you want to Edit. You will be taken to the Partner Edit Page.
- 7. Fill in the required data.
- 8. Click the "OK" button to save the information. You will then be taken back to the Partner List Page.

Removing a Partner

- 1. From your browser go to <u>https://meis.nist.gov</u>.
- The MEP login screen will be shown. Read the security warning on the page and check the checkbox indicating that you have read and understand the warning and agree with the NIST MEIS Acceptable Use Policy.
- 3. Enter your username and password and click **Sign In**.
 - 4. Hover the cursor on CIP from the Top Navigation Bar, your default CAR should be displayed just under the separator line along with all of the reporting entities you have access. If the CAR displayed is not the CAR you wish to view, hover your mouse on the "Other CAR(s)" link just above the separator bar. A menu with all of the other CARs will

be displayed. Click on the Menu Icon \equiv to view data elements from any other CAR in the list. When you click on the Menu Icon, the reporting entities available to you from the other CAR are listed. Each of those items are links where you can drill down into data records.

- 5. Click CIP → Partners → Submit Quarterly Reports
- 6. Ensure that you have the proper Reporting Period and Funding Agreement ID selected.
- 7. Click the checkbox in the "Archive" column for the Partner you want to remove.
- 8. Click Action(s) \rightarrow Submit for Reporting Period
- 9. You are redirected to the CAR Dashboard. If you have successfully submitted Partner information

 the Status Icon
 will be green.

Board of Directors

Information contained in the Board of Directors section is intended to provide NIST MEP with general information about the Board and Board members. NIST MEP will use this information in the day-to-day role as a consultant to the CAR.

A CAR may have two types of Boards – a fiduciary board and/or an advisory board. A fiduciary board exists for all freestanding non-profit organizations. A fiduciary board will have a charter document and/or bylaws describing the duties and terms of the board members. Characteristics of a fiduciary board typically include:

Involvement in making policy decisions related to the CAR;

- Responsibility for hiring and firing the Director/President/CEO;
- Involvement in the CAR's planning and operations; and
- Some level of legal liability for all aspects of CAR performance.

In contrast, an advisory board is usually a less formal body, and can be affiliated with any type of organization. The roles and responsibilities of advisory boards may be similar to fiduciary boards, or they may be more focused on areas such as client needs. A comprehensive list of data fields is included in Appendix G Business Entities – Board of Directors.

Submitting and Reviewing Board of Directors

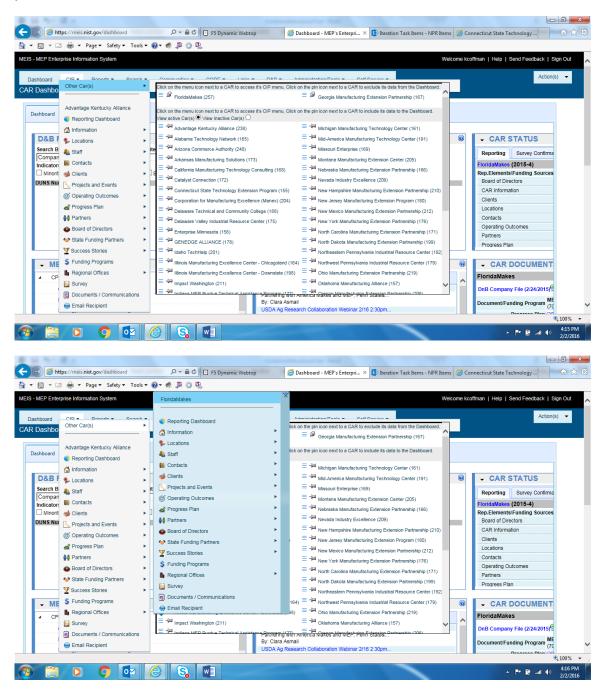
- 1. From your browser go to <u>https://meis.nist.gov</u>.
- The MEP login screen will be shown. Read the security warning on the page and check the checkbox indicating that you have read and understand the warning and agree with the NIST MEIS Acceptable Use Policy.
- 3. Enter your username and password and click **Sign In**.
- Hover the cursor on CIP from the Top Navigation Bar, your default CAR should be displayed just under the separator line along with all of the reporting entities you have access.

- MEP Enter	prise Information System							Welcome kco	offman Help S	Send Feedback Sigr
ashboard R Dashbo	Other Car(s)	•	Communities 🔻 CORE 🔻	Links	▼ D&B ▼ A	dministration/Tools 🔻	Self Service v			Action(s)
Dashboard	Advantage Kentucky Alliance									
	Information	•	Submit Quarterly Reports							
D&B F	Securitions	•	Review Quarterly Submissions						- CAR S	STATUS
Search B	🌯 Staff	$\left \cdot \right $	iteria :	Stat		Phone (Area Code			Reporting	Survey Confirma
Compan Indicator:	Contacts	•		Emu	oloyee Size (Establi		Search Reset		FloridaMakes	(2015-4)
	🥩 Clients	•	Export Stand-alone	Min					Rep.Elements	Funding Sources
DUNS Nui	E Projects and Events		Location Type Phone	Numbe	r Address		Employee Size Industry Type		Board of Dire	
	Operating Outcomes								CAR Informa	tion
	Progress Plan								Clients	
	A Partners								Contacts	
	Board of Directors								Operating Ou	utcomes
	State Funding Partners								Partners	
	Y Success Stories								Progress Pla	n
- ME	S Funding Programs				COMMUNI	150		0	0401	DOCUMENT
	Regional Offices			-	COMMONT	IES		U		
▲ CP	Survey			~	Submissions	Upcoming Events	Knowledge Base	^	FloridaMake	IS .
	Documents / Communications					Centers to partner with merica Makes and ME			DnB Company	y File (2/24/2015)
	B bocanicino / bonninanications				By: Clara Asmai		, remotated		Document/Fu	nding Program (70

5. If the CAR displayed is not the CAR you wish to view, hover your mouse on the "Other CAR(s)" link just above the separator bar. A menu with all of the other CARs will be displayed. Click on the Menu

Icon = to view data elements from any other CAR in the list. When you click on the Menu Icon, the

reporting entities available to you from the other CAR are listed. Each of those items are links where you can drill down into data records.



- 5. Click CIP → Board of Directors → Submit Quarterly Reports
- 6. Ensure that you have the proper Reporting Period selected.
- 7. Verify that the Board and Member information listed is current. If not, add, update or remove information as needed.
- 8. Click Action(s) \rightarrow Submit for Reporting Period

 You are redirected to the CAR Dashboard. If you have successfully submitted Board of Director information – the Status Icon
 will be green.

Adding a New Board

- 1. From your browser go to <u>https://meis.nist.gov</u>.
- The MEP login screen will be shown. Read the security warning on the page and check the checkbox indicating that you have read and understand the warning and agree with the NIST MEIS Acceptable Use Policy.
- 3. Enter your username and password and click **Sign In**.
- 4. Hover the cursor on CIP from the Top Navigation Bar, your default CAR should be displayed just under the separator line along with all of the reporting entities you have access. If the CAR displayed is not the CAR you wish to view, hover your mouse on the "Other CAR(s)" link just above the separator bar. A menu with all of the other CARs will

be displayed. Click on the Menu Icon \equiv to view data elements from any other CAR in the list. When you click on the Menu Icon, the reporting entities available to you from the other CAR are listed. Each of those items are links where you can drill down into data records.

- Click CIP →Board of Directors → Submit Quarterly Reports or Click CIP →Board of Directors. Note: Adding/removing records can be done either from the List or Submit Quarterly Reporting Forms.
- 6. Click Action(s) \rightarrow Add New
- 7. Fill in the required data.
- 8. Click the "OK" button to create the Board. You are then taken to the Board Edit Page. From here you can add additional information and manage Board Members.

Updating a Board

- 1. From your browser go to <u>https://meis.nist.gov</u>.
- The MEP login screen will be shown. Read the security warning on the page and check the checkbox indicating that you have read and understand the warning and agree with the NIST MEIS Acceptable Use Policy.
- 3. Enter your username and password and click Sign In.
- 4. Hover the cursor on CIP from the Top Navigation Bar, your default CAR should be displayed just under the separator line along with all of the reporting entities you have access. If the CAR displayed is not the CAR you wish to view, hover your mouse on the "Other CAR(s)" link just above the separator bar. A menu with all of the other CARs will

be displayed. Click on the Menu Icon = to view data elements from any other CAR in the list. When you click on the Menu Icon, the reporting entities available to you from the other CAR are listed. Each of those items are links where you can drill down into data records.

- Click CIP →Board of Directors → Submit Quarterly Reports or Click CIP →Board of Directors. Note: Adding/removing records can be done either from the List or Submit Quarterly Reporting Forms.
- 6. Click the View/Edit icon is for the appropriate Board that you want to Edit. You will be taken to the Board Edit Page.
- 7. Fill in the required data.
- 8. Click the "OK" button to save the information. You will then be taken back to the Board List Page.

Removing a Board

- 1. From your browser go to https://meis.nist.gov.
- The MEP login screen will be shown. Read the security warning on the page and check the checkbox indicating that you have read and understand the warning and agree with the NIST MEIS Acceptable Use Policy.
- 3. Enter your username and password and click Sign In.
- 4. Hover the cursor on CIP from the Top Navigation Bar, your default CAR should be displayed just under the separator line along with all of the reporting entities you have access. If the CAR displayed is not the CAR you wish to view, hover your mouse on the "Other CAR(s)" link just above the separator bar. A menu with all of the other CARs will be displayed. Click on

the Menu Icon = to view data elements from any other CAR in the list. When you click on the Menu Icon, the reporting entities available to you from the other CAR are listed. Each of those items are links where you can drill down into data records.

- 5. Click CIP → Board of Directors → Submit Quarterly Reports
- 6. Ensure that you have the proper Reporting Period selected
- 7. Click the checkbox in the "Archive" column for the Board you want to remove.
- 8. Click Action(s) \rightarrow Submit for Reporting Period
- 9. You are redirected to the CAR Dashboard. If you have successfully submitted Board of Director information the Status Icon 🔎 will be green.

Adding a Board Member

- 1. From your browser go to <u>https://meis.nist.gov</u>.
- The MEP login screen will be shown. Read the security warning on the page and check the checkbox indicating that you have read and understand the warning and agree with the NIST MEIS Acceptable Use Policy.
- 3. Enter your username and password and click **Sign In**.

4. Hover the cursor on CIP from the Top Navigation Bar, your default CAR should be displayed just under the separator line along with all of the reporting entities you have access. If the CAR displayed is not the CAR you wish to view, hover your mouse on the "Other CAR(s)" link just above the separator bar. A menu with all of the other CARs will

be displayed. Click on the Menu Icon = to view data elements from any other CAR in the list. When you click on the Menu Icon, the reporting entities available to you from the other CAR are listed. Each of those items are links where you can drill down into data records.

- Click CIP →Board of Directors → Submit Quarterly Reports or Click CIP →Board of Directors. Note: Adding/removing records can be done either from the List or Submit Quarterly Reporting Forms.
- 6. Click the View/Edit icon is for the appropriate Board that you want to Add Members. You will be taken to the Board Edit Page.
- 7. In the "Members" Section of the Board Edit Page, select Action(s) \rightarrow Add New.
- 8. Fill in the required data.
- Click the checkbox for "Create Account" if you want the Board Member to have an MEP MEIS Account. An automatic notification will go out to the Board Member with login and account information.
- 10. Click the "OK" button to create the Board Member. You are then taken to the Board Edit Page.

Creating a MEIS Account for a Board Member Who is Without an Account

- 1. From your browser go to <u>https://meis.nist.gov</u>.
- The MEP login screen will be shown. Read the security warning on the page and check the checkbox indicating that you have read and understand the warning and agree with the NIST MEIS Acceptable Use Policy.
- 3. Enter your username and password and click **Sign In**.
- 4. Hover the cursor on CIP from the Top Navigation Bar, your default CAR should be displayed just under the separator line along with all of the reporting entities you have access. If the CAR displayed is not the CAR you wish to view, hover your mouse on the "Other CAR(s)" link just above the separator bar. A menu with all of the other CARs will

be displayed. Click on the Menu Icon = to view data elements from any other CAR in the list. When you click on the Menu Icon, the reporting entities available to you from the other CAR are listed. Each of those items are links where you can drill down into data records..

Click CIP →Board of Directors → Submit Quarterly Reports or Click CIP →Board of Directors.
 Note: Adding/removing records can be done either from the List or Submit Quarterly Reporting Forms.

- 6. Click the View/Edit icon is for the appropriate Board that you want to edit. You will be taken to the Board Edit Page.
- 7. In the "Members" grid, click the Checkbox to the left of the Member account.
- 8. Select Click Action(s) → Create Account. A user account is created for the Board Member.
- **9.** Click the "OK" button to create the User Account for the Board Member. You are returned to the Board List Page.

Updating a Board Member

- 1. From your browser go to <u>https://meis.nist.gov</u>.
- The MEP login screen will be shown. Read the security warning on the page and check the checkbox indicating that you have read and understand the warning and agree with the NIST MEIS Acceptable Use Policy.
- 3. Enter your username and password and click **Sign In**.
- 4. Hover the cursor on CIP from the Top Navigation Bar, your default CAR should be displayed just under the separator line along with all of the reporting entities you have access. If the CAR displayed is not the CAR you wish to view, hover your mouse on the "Other CAR(s)" link just above the separator bar. A menu with all of the other CARs will

be displayed. Click on the Menu Icon = to view data elements from any other CAR in the list. When you click on the Menu Icon, the reporting entities available to you from the other CAR are listed. Each of those items are links where you can drill down into data records.

- Click CIP →Board of Directors → Submit Quarterly Reports or Click CIP →Board of Directors. Note: Adding/removing records can be done either from the List or Submit Quarterly Reporting Forms.
- 6. Click the View/Edit icon is for the appropriate Board that you want to edit. You will be taken to the Board Edit Page.
- 7. Click the View/Edit icon 🧼 for the appropriate Board Member you want to edit. You will be taken to the Board Member Edit Page.
- 8. Fill in the required data.
- **9.** Click the checkbox for "Create Account" if you want the Board Member to have an MEP MEIS Account. An automatic notification will go out to the Board Member with login and account information. You may want to inform the Board Member to be on the lookout for an email from MEIS.
- 10. Click the "OK" button to save the changes to the Board Member. You are then taken to the Board Edit Page.

Removing a Board Member

- 1. From your browser go to https://meis.nist.gov.
- The MEP login screen will be shown. Read the security warning on the page and check the checkbox indicating that you have read and understand the warning and agree with the NIST MEIS Acceptable Use Policy.
- 3. Enter your username and password and click **Sign In**.
- 4. Hover the cursor on CIP from the Top Navigation Bar, your default CAR should be displayed just under the separator line along with all of the reporting entities you have access. If the CAR displayed is not the CAR you wish to view, hover your mouse on the "Other CAR(s)" link just above the separator bar. A menu with all of the other CARs will

be displayed. Click on the Menu Icon \equiv to view data elements from any other CAR in the list. When you click on the Menu Icon, the reporting entities available to you from the other CAR are listed. Each of those items are links where you can drill down into data records.

- Click CIP →Board of Directors → Submit Quarterly Reports or Click CIP →Board of Directors.
 Note: Adding/removing entities can be done either from the List or Submit Quarterly Reporting Forms.
- 6. Click the View/Edit icon is for the appropriate Board that you want to edit. You will be taken to the Board Edit Page.
- 7. Click the Remove link X in the right-most column for the Board Member you wish to remove.
- 8. The Board Member is removed.
- 9. Click "OK", you will remain on the Board Edit Page.
- 10. Click "OK" again you will return to the Board List Page

State Funding Partners

The State Funding Partners entries are intended to provide the CAR a readily available mechanism for reporting on its relationships with State and Local Government Officials. State Funding Partners are the primary funding decision officials for the program within the state or local government for the CAR. All State Funding Partners must relate back to a Partner organization that is reported in the Partners reporting element.

A comprehensive list of data fields is included in Appendix G Business Entities – State Funding Partners.

Submitting and Reviewing State Funding Partners

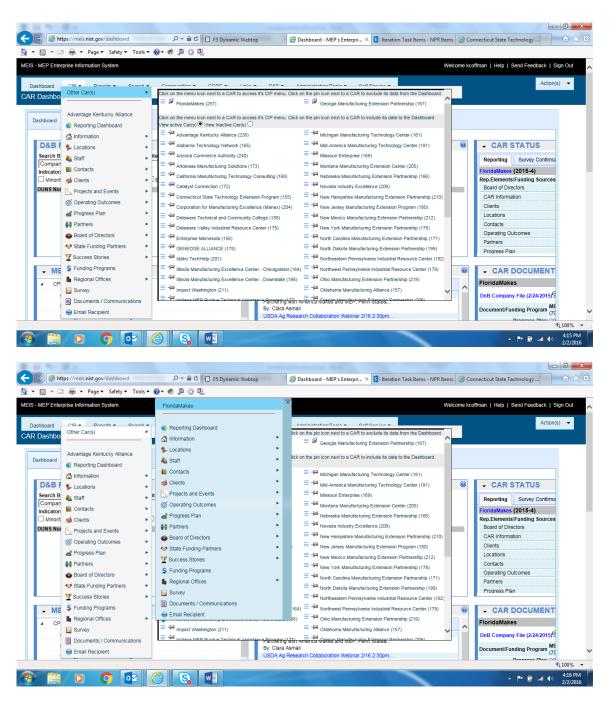
- 1. From your browser go to <u>https://meis.nist.gov</u>.
- The MEP login screen will be shown. Read the security warning on the page and check the checkbox indicating that you have read and understand the warning and agree with the NIST MEIS Acceptable Use Policy.

- 3. Enter your username and password and click Sign In.
 - 4. Hover the cursor on CIP from the Top Navigation Bar, your default CAR should be displayed just under the separator line along with all of the reporting entities you have access.

1 v 🛛 v 🕻	nttps://meis.nist.gov/dashboard ⊐		ic Webtop 🧭 Dashboard - MEP's Enterpri 🗙 🚯 Iteration Ta	k Items - NPR Items 🧭 Connecticut State Technology 💿 🗭 😒 Welcome kcoffman Help Send Feedback Sign Out
Dashboard CAR Dashbo	CID = Poporte = Coarch	Communities CORE	Links V D&B V Administration/Tools V Self Service V	Action(s) 👻
D&B Search I Compa Indicato Miniori DUNS No	Cleanors Contacts Co	Submit Quarterly Reports Review Quarterly Submissions retria: Export Stand-alone Location Type Phone	State : Phone (Area Code) : Search Employee Size (Establishment): Min: Max: Phone (Area Code) : Search Min: Max: Employee Size Ind	FioridaMakes (2015-4) Rep.Elements/Funding Sources
+ M	Regional Offices Survey Documents / Communications Reginal Recipient		COMMUNITIES Submissions Upcoming Events Knowledge Base PSU asks MEP. Centers to partner with SMEs on AM pr Partnering with America Makes and MEP, Penn State& By: Clara Asmail USDA Ag Research Collaboration Webinar 2/16 2:30pm	CAR DOCUMENT FloridaMakes DnB Company File (2/24/2015) Document/Funding Program

5. If the CAR displayed is not the CAR you wish to view, hover your mouse on the "Other CAR(s)" link just above the separator bar. A menu with all of the other CARs will be displayed. Click on the Menu

Icon \equiv to view data elements from any other CAR in the list. When you click on the Menu Icon, the reporting entities available to you from the other CAR are listed. Each of those items are links where you can drill down into data records.



- 5. Click CIP → State Funding Partners → Submit Quarterly Reports
- 6. Ensure that you have the proper Reporting Period and Funding Agreement ID selected.
- 7. Verify that the State Funding Partners listed are current. If not, add or remove State Funding Partners as needed.
- 8. Click Action(s) \rightarrow Submit for Reporting Period
- You are redirected to the CAR Dashboard. If you have successfully submitted State Funding Partner information – the Status Icon
 will be green.

Adding State Funding Partners

- 1. From your browser go to <u>https://meis.nist.gov</u>.
- The MEP login screen will be shown. Read the security warning on the page and check the checkbox indicating that you have read and understand the warning and agree with the NIST MEIS Acceptable Use Policy.
- 3. Enter your username and password and click Sign In.
 - 4. Hover the cursor on CIP from the Top Navigation Bar, your default CAR should be displayed just under the separator line along with all of the reporting entities you have access. If the CAR displayed is not the CAR you wish to view, hover your mouse on the "Other CAR(s)" link just above the separator bar. A menu with all of the other

CARs will be displayed. Click on the Menu Icon \equiv to view data elements from any other CAR in the list. When you click on the Menu Icon, the reporting entities available to you from the other CAR are listed. Each of those items are links where you can drill down into data records.

- 5. Ensure that you have the proper Reporting Period and Funding Agreement ID selected.
- Click CIP → State Funding Partners → Submit Quarterly Reports or Click CIP → State Funding Partners. Note: Adding/removing records can be done either from the List or Submit Quarterly Reporting Forms.
- 7. Click Action(s) \rightarrow Add New
- 8. Fill in the required data.
- 9. Click the "OK" button to create the Partner. You are then taken to the State Partner Edit Page.

Updating a State Funding Partner

- 1. From your browser go to <u>https://meis.nist.gov</u>.
- The MEP login screen will be shown. Read the security warning on the page and check the checkbox indicating that you have read and understand the warning and agree with the NIST MEIS Acceptable Use Policy.
- 3. Enter your username and password and click Sign In.
 - 4. Hover the cursor on CIP from the Top Navigation Bar, your default CAR should be displayed just under the separator line along with all of the reporting entities you have access. If the CAR displayed is not the CAR you wish to view, hover your mouse on the "Other CAR(s)" link just above the separator bar. A menu with all of

the other CARs will be displayed. Click on the Menu Icon \equiv to view data elements from any other CAR in the list. When you click on the Menu Icon, the reporting entities available to you from the other CAR are listed. Each of those items are links where you can drill down into data records..

5. Ensure that you have the proper Reporting Period and Funding Agreement ID selected.

- 6. Click CIP →State Funding Partners→ Submit Quarterly Reports or Click CIP →State Funding Partners. Note: Adding/removing records can be done either from the List or Submit Quarterly Reporting Forms.
- 7. Click the View/Edit icon is for the appropriate State Funding Partner that you want to Edit. You will be taken to the Partner Edit Page.
- 8. Fill in the required data.
- 9. Click the "OK" button to save the information. You will then be taken back to the State Funding Partner List Page.

Removing a State Funding Partner

- 1. From your browser go to <u>https://meis.nist.gov</u>.
- The MEP login screen will be shown. Read the security warning on the page and check the checkbox indicating that you have read and understand the warning and agree with the NIST MEIS Acceptable Use Policy.
- 3. Enter your username and password and click **Sign In**.
- 4. Hover the cursor on CIP from the Top Navigation Bar, your default CAR should be displayed just under the separator line along with all of the reporting entities you have access. If the CAR displayed is not the CAR you wish to view, hover your mouse on the "Other CAR(s)" link just above the separator bar. A menu with all of the other CARs will be displayed. Click on

the Menu Icon = to view data elements from any other CAR in the list. When you click on the Menu Icon, the reporting entities available to you from the other CAR are listed. Each of those items are links where you can drill down into data records.

- 5. Click CIP → State Funding Partners → Submit Quarterly Reports
- 6. Ensure that you have the proper Reporting Period and Funding Agreement ID selected.
- 7. Click the checkbox in the "Archive" column for the State Funding Partner you want to remove.
- 8. Click Action(s) \rightarrow Submit for Reporting Period
- You are redirected to the CAR Dashboard. If you have successfully submitted State Funding Partner information – the Status Icon e will be green.

Success Stories (Center Operations Only)

Success Stories describe assistance projects undertaken by CAR in a variety of industries and geographic locations across the country. These stories reflect the variety and depth of these projects, as well as the actual impacts companies are realizing as a result. New stories are added on an ongoing basis. CARs should choose stories that best describe the value and quality of their services to clients. The stories will include background information on the entire scope of each assistance project

including the company information, industry type, the specific challenges faced by the client, the impact of the assistance provided by the CARs and client testimonial, if available.

Research and experience tell us that Success Stories are one of the most effective ways to communicate the value of MEP services. Success Stories are used to share experiences, and to communicate the value of MEP's services to stakeholders and potential clients, and are often used as part of presentations for the budgeting process to demonstrate the effectiveness of the system and how it operates. In addition, NIST and MEP create promotional materials using Success Stories that best describe the value and quality of their services to potential clients.

CARS are responsible for the quality of all Success Stories. The basic process for submitting Success Stories will be as follows:

- 1. Each time the CAR submits a Success Story; a NIST MEP staff person will review the material. A story may be accepted or rejected. A story is accepted if it meets all of the requirements and if it is well written. A story will be rejected if it is missing required information, or if it is not well written.
- 2. If the story is rejected, the CAR staff person that submitted the story, the Marketing Contact and the CAR Director will be notified by e-mail within 15 days of submission and given the reason(s) for rejection. The CAR will then edit the story online from the CAR Information Page and submit it again. If the story is accepted, the CAR staff person assigned the CAR Reporting Role will be notified of the acceptance by e-mail within 15 days of submission
- 3. There will be two separate versions of a Success Story. One will be submitted to the CAR Information Page, which will serve as a record that the CAR met its reporting requirements. The second copy will become the working copy that will be edited by NIST MEP for Success Story publication. After a story has been edited, the two copies will not match. CARs will not be allowed to directly edit a story from the CAR Information Page after it has been accepted.
- NIST MEP will review and edit the story if necessary. The story will be showcased after acceptance and made available in MEIS (<u>https://meis.nist.gov</u>) and on the MEP Public Site (<u>http://nist.gov/mep</u>).

Each CAR is required to submit one (1) Success Story per quarter and a CAR may submit more than one story per quarter if desired. Before submitting a Success Story for public use, the CAR must obtain the client's written approval to release the information contained in the story. Client approval will give the CAR permission to release information about the client company to the public. Therefore, all stories submitted will be used without requiring a follow-up approval by the CAR.

Success Stories will be based on projects or events that were completed with small manufacturing establishments. The project cannot be over 3 years old. The primary NAICS codes of the SMEs must be between 311 and 339. Stories with clients in NAICS Code 541711 and 541712 will also be accepted. In addition, the following NAICS Codes are accepted as of April 1, 2014:

- 423510 Metal Service Centers and Other Metal Merchant Wholesalers
- 488991 Packing and Crating
- 541330 Engineering Services
- 541380 Testing Laboratories

- 561910 Packaging and Labeling Services
- 811310 Commercial and Industrial Machinery & Equipment (except Automotive & Electronic) Repair & maintenance

A comprehensive list of data fields is included in Appendix G Business Entities.

Submitting a Success Story

1. From your browser go to https://meis.nist.gov.

2. The MEP login screen will be shown. Read the security warning on the page and check the checkbox indicating that you have read and understand the warning and agree with the NIST MEIS Acceptable Use Policy.

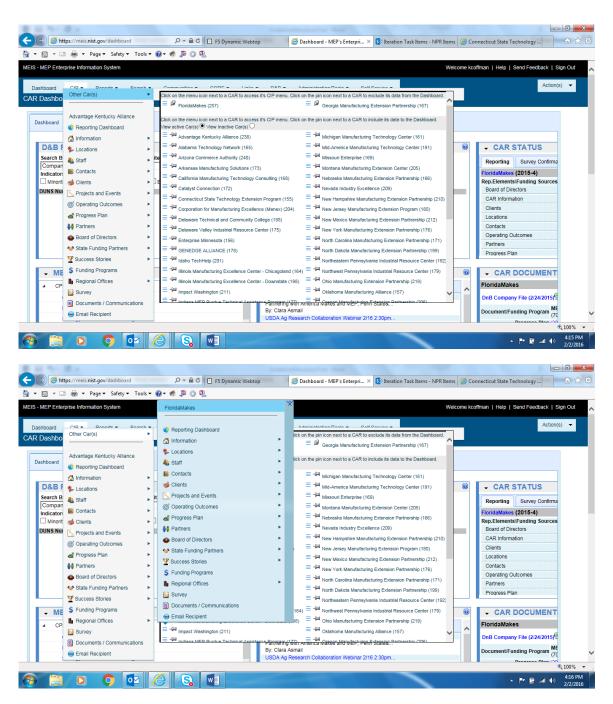
3. Enter your username and password and click Sign In.

4. Hover the cursor on CIP from the Top Navigation Bar, your default CAR should be displayed just under the separator line along with all of the reporting entities you have access.

¢) 🌔 🏉 ht	tps://meis.nist.gov/dashboard	P * 畠 ぴ 🔲 FS Dynamic Webtop 🧭 Dashboard - MEP's Enterpri × 🚯 Reration Task Items - NPR Items 🧭 C	Connecticut State Technology	
	• 🗟 • 🗆	🛚 🖶 🔻 Page 🕶 Safety 🕶 Tools	· 🛛 🛪 🧶 💭		
ME	IS - MEP Enter	rprise Information System	Welcome k	coffman Help Send Feedback Sign Out	~
	Dashboard	OID - Donorte - Soarek Other Car(s)	Communities • CORE • Links • D&B • Administration/Tools • Self Service •	Action(s) 🔻	
	Dashboard	Advantage Kentucky Alliance			
		Information	Submit Quarterly Reports		
	D&B F	% Locations	Review Quarterly Submissions	- CAR STATUS	
	Search B Compan	Staff	iteria : State : Phone (Area Code) : Search Reset	Reporting Survey Confirma	
	Indicators	Contacts	Employee Size (Establishment):	FloridaMakes (2015-4)	
	🗌 Minorit	· · · · · · · · · · · · · · · · · · ·	Export Stand-alone Min: Max:	Rep.Elements\Funding Sources	
	DUNS Nu	Projects and Events	Location Type Phone Number Address Employee Size Industry Type	Board of Directors CAR Information	
		@ Operating Outcomes		Clients	
		💣 Progress Plan		Locations	
		📫 Partners		Contacts	
		Board of Directors		Operating Outcomes	
		State Funding Partners		Partners	
		Y Success Stories		Progress Plan	
	- ME	\$ Funding Programs		- CAR DOCUMENT	
		Regional Offices		FloridaMakes	
	▲ CP	Survey	Submissions Upcoming Events Knowledge Base		
		Documents / Communications	PSU asks MEP Centers to partner with SMEs on AM pr Partnering with America Makes and MEP, Penn State&	DnB Company File (2/24/2015)	
		🖶 Email Recipient	By: Clara Asmail USDA Ag Research Collaboration Webinar 2/16 2:30pm	Document/Funding Program (70	~
https	://meis.nist.go	v/CIP/CAR/238	USDA Ay Research Collaboration Weblinar 2nd 2.30pm	Brogross Blan (20	•
6		00		▲ 🍽 🔐 .atl 🕪 4:15 PM 2/2/201	м

5. If the CAR displayed is not the CAR you wish to view, hover your mouse on the "Other CAR(s)" link just above the separator bar. A menu with all of the other CARs will be displayed. Click on the Menu

Icon \equiv to view data elements from any other CAR in the list. When you click on the Menu Icon, the reporting entities available to you from the other CAR are listed. Each of those items are links where you can drill down into data records.



- 5. Click CIP → Success Stories → Submit Quarterly Reports
- 6. Ensure that you have the proper Reporting Period selected.
- 7. Click Action(s) \rightarrow Add New
- 8. Fill in the required data.

9. If you are not ready to submit the Success Story as final, however, you do want to save your work, Click Action(s) \rightarrow Save Draft.

10. If you are ready to submit the Success Story as final, Click Action(s) \rightarrow Submit for Reporting Period

11. You are redirected to the CAR Dashboard. If you have successfully submitted a Success Story the Status Icon
will be half green/half yellow indicating the submission is "Passed Pending MEP Review".

12. An automatic notification is sent to the NIST MEP Success Story Administrator indicating a Success Story is ready for review.

13. The Success Story Administrator either Accepts or Rejects the Success Story and email is sent to the person who submitted the story, the Marketing Contact, and the CAR Director informing of the status.

14. If the Success Story was rejected, you will be able to edit the Success Story as needed and resubmit for reporting.

NOTES:

NIST MEP encourages CARs to create the narrative portions of the Success Story report using a word processing program and then cut and paste the information into the online form. It is generally not a good idea to compose long narratives on the Web, since a network problem could cause you to lose information before you have saved your work.

If corrections are needed after the Success Story has been submitted to NIST MEP, contact the NIST MEP Success Story Administrator

Viewing and Updating a Success Story (Save Draft)

Success Stories can be modified until the report is submitted to NIST MEP as final.

- 1. From your browser go to <u>https://meis.nist.gov</u>.
- The MEP login screen will be shown. Read the security warning on the page and check the checkbox indicating that you have read and understand the warning and agree with the NIST MEIS Acceptable Use Policy.
- 3. Enter your username and password and click Sign In.
- 4. Hover the cursor on CIP from the Top Navigation Bar, your default CAR should be displayed just under the separator line along with all of the reporting entities you have access. If the CAR displayed is not the CAR you wish to view, hover your mouse on the "Other CAR(s)" link just above the separator bar. A menu with all of the other CARs will be displayed. Click

on the Menu Icon \equiv to view data elements from any other CAR in the list. When you click on the Menu Icon, the reporting entities available to you from the other CAR are listed. Each of those items are links where you can drill down into data records.

- 5. Click CIP → Success Stories → Submit Quarterly Reports
- 6. Click the View/Edit icon 🤍 for the appropriate Progress Plan that you want to View. You will be taken to the Success Story Edit Page.

- 7. Fill in the required data.
- 8. If you are not ready to submit the Success Story as final, however, you do want to save your work, Click Action(s) → Save Draft.
- If you are ready to submit the Success Story as final, Click Action(s) → Submit for Reporting Period
- 10. You are redirected to the CAR Dashboard. If you have successfully submitted a Success Story the Status Icon
 will be half green/half yellow indicating the submission is "Passed Pending MEP Review".
- 11. An automatic notification is sent to the NIST MEP Success Story Administrator indicating a Success Story is ready for review.
- 12. The Success Story Administrator either Accepts or Rejects the Success Story and email is sent to the person who submitted the story, the Marketing Contact, and the CAR Director informing of the status.
- 13. If the Success Story was rejected, you will be able to edit the Success Story as needed and resubmit for reporting.

Viewing Success Stories

1. From your browser go to https://meis.nist.gov.

2. The MEP login screen will be shown. Read the security warning on the page and check the checkbox indicating that you have read and understand the warning and agree with the NIST MEIS Acceptable Use Policy.

3. Enter your username and password and click Sign In.

10. Hover the cursor on CIP from the Top Navigation Bar, your default CAR should be displayed just under the separator line along with all of the reporting entities you have access. If the CAR displayed is not the CAR you wish to view, hover your mouse on the "Other CAR(s)" link just above the separator bar. A menu with all of the other CARs will be displayed. Click on

the Menu Icon = to view data elements from any other CAR in the list. When you click on the Menu Icon, the reporting entities available to you from the other CAR are listed. Each of those items are links where you can drill down into data records..

5. Click CIP → Success Stories

6. Click the View/Edit icon is for the appropriate Success Story that you want to View. You will be taken to the Success Story View Page.

7. Click the "Back" button. You are then taken to the Success Story List Page.

Funding Agreements and Sub-recipients

Funding Agreement information is maintained by NIST MEP and is viewable by CAR staff. Though information in this section is not a required reporting element, NIST MEP does ask that you periodically review this information for accuracy. This section details the following information:

- Funding Agreements
- Sub-recipients
- Periods of Performance (a current period of performance is required for a CAR to submit NIST Quarterly Reports)
 - Start/End Dates
 - Federal Funding Level
 - Operating Plans
 - Project Metrics
- Yearly Financials (used in numerous calculations)
 - o Federal Dollars by Quarter
 - Unexpended Federal Dollars
 - Cost Share (Actual and Estimated)
- NIST and NIST MEP Contacts

It is important that this information is accurate and complete as much of this information is used in performance reports and NIST MEP Quarterly Reporting.

Survey (CAR Operations, and AMJIAC)

The Survey House

The survey contractor, Fors Marsh, was awarded the contract to conduct the survey in a competitive bidding process. They are highly experienced in conducting surveys of business establishments and bring modern survey related technology to this survey.

Overview of the Survey Methodology

CAR Operations

The survey is client based and asks respondents to consider the entire set of services a CAR has provided through projects and to comment on how their business performance has been affected in the past 12 months as a result of these projects. This survey approach was designed to be easy for the

client and also to be aligned with NIST MEP's strategic emphasis on long-term relationships designed to truly transform client firms.

Surveys are conducted with each client once a year. Repeat clients will be surveyed at the same time every year until a year has passed in which no further services are received, or if the client has been designated as having long-term impact projects.

The survey contractor uses one of two methods of surveying clients – web-based survey and the client calling in or the center scheduling a time for the contractor to call the client. Surveys are conducted in English by default regardless of the method used. The survey focuses on the many different types of impacts and changes that firms make to improve their businesses and competitiveness. It also has a series of questions designed to measure the intermediate changes in the client firm as well as those affecting the firm's overall performance.

A copy of the survey is located in Appendix D – CAR Operations Survey.

AMJIAC Surveys

A project-based survey is conducted six-months after a project is completed. The survey asks respondents to consider how the project and/or service have impacted the client. The client should comment on how their business performance has been affected in the past 12 months as a result of the project. The survey is conducted by phone with the client either calling the third-party survey vendor or the center scheduling a time for the third-party survey vendor to call the client. The surveys are located in Appendix E.

Making the Survey Work for Your CAR

CARs have a great deal of control over whether the survey process works well or not. Taking responsibility for ensuring that each step the CAR's roles and responsibilities in the survey are carried out is important to ensuring a successful survey process. CARs can affect the success of the survey process in the following ways:

- Identify the best respondent;
- Take advantage of the data confirmation process by ensuring data is current and accurate;
- Brief CAR staff; and
- Educate the client on the survey and survey concepts.

Each of these strategies is discussed in detail below.

Use the CIF & PIF Wisely

Careful and accurate reporting of clients, projects, and events is the survey's foundation and its importance to the success of the survey cannot be overstated.

Ensuring that client identifiers are assigned and reported correctly is crucial. If more than one client is assigned the same ID, only one of the clients will be surveyed. If more than one ID is assigned to a client, the client will be surveyed more than one time per year and possibly more than one time per quarter. Client identifiers should not change, but if changes are unavoidable, NIST MEP should be contacted in advance of any changes so that problems with the survey are taken care of before they

arise. Once a client is assigned an identifier they should keep that identified forever. Some rules to keep in mind:

- If a client goes out of business, the ID should be retired and not be reused;
- If a client changes its name, the ID must not change;
- If the company has multiple locations, assign different IDs to each location. The name can be the same, or to avoid confusion append the location to the name if possible. Like "XYZ Company - Smithville";
- If a company splits into two or more subsidiaries, make sure a new ID is assigned to the new subsidiaries when they split. The parent can keep the old ID;
- If a client is bought out by another client, the ID of client that was bought should be retired.

Identify the Best Respondent

Experience shows that identifying the most appropriate respondent makes a crucial difference in the success of the survey. In many cases the most appropriate respondent may not be the individual at the client firm who worked most closely with the CAR to implement the project. Rather, the most appropriate respondent may be someone at a higher level in the client firm who is in a better position to assess the project's impact on the firm's overall performance. Frequently, the best respondent is the CEO or company President. This is almost always the case in smaller firms, as the president may be the only individual with a true understanding of the firm's financial performance. Staff level engineers or shop floor supervisors frequently do not have enough understanding of the firm's financial picture to be able to respond effectively to the survey.

CAR field staff may need to ask their primary contact at the client firm to arrange a meeting with a more senior official so that issues regarding project impacts and how a project fits into the client's overall business strategy can be discussed. Such a meeting is useful in ensuring that the project is aligned with the client's overall strategy and can also serve as a way of identifying future projects with the client. It also provides an opportunity to ask the more senior official to participate in the survey.

Most clients appreciate the fact that MEP CARs are asked to demonstrate the impact they have on client firms. It is entirely appropriate for field staff to ask their primary contact at the client firm to provide guidance in identifying the best potential survey respondent. The primary contact can also help make sure the identified respondent is fully aware of the work done by the CAR, its possible impacts, and the upcoming survey.

Take Advantage of the Data Confirmation Process

CIF & PIF records are submitted well before the survey occurs. The data confirmation process is an opportunity to update information needed to conduct the survey and ensure that the materials sent to the client appear as professional as possible. The survey uses both current and historic project information. Thus, it is important that the complete project list that will be seen by each client be reviewed carefully. Project descriptions submitted on a CIF & PIF in the past may never have been intended to be viewed by the client. Most CARs will want to involve their field staff in the review process since it is the field staff that are most aware of changes in the client firm, and will be knowledgeable about what project titles will serve as effective reminders for the client.

Brief CAR Staff

If all appropriate CAR staff are aware of the survey and their role in it, they can be allies and teammates in ensuring that the survey works well. CARs that shield field staff from having to deal with the survey usually find that they do themselves a disservice. CARs that fully brief their field staff on survey issues have historically had much better experiences with the survey. Once briefed, field staff can do a much better job in gaining client agreement to participate in the survey. They also provide helpful data for the CIF & PIF.

CAR Directors, Field Staff, Legislative Liaisons, Marketing Managers, and other CAR staff should be familiar with the survey and the survey process. The table below lists briefing points for CAR Directors and other senior managers, Field Staff, and Marketing Managers and Legislative Liaisons.

Briefing Points for CAR Directors and Other Senior Managers

Overview of the survey process.

Familiarization with the type of data to be returned on the survey summary report and sCOREcard metrics.

General familiarity with the survey schedule.

Understanding that letters with pre-survey notification packages will be sent to clients on CAR stationery with signature of CAR official.

Understanding that email pre-survey notifications will be sent from a designated email address from the survey vendor

Familiarization with importance of survey data in the CAR review process.

Understanding of the data confirmation process and the need to involve field staff in this process, with a strong understanding of firmness of the deadline.

Understanding of the need for field staff to make clients aware of survey during service delivery. Understanding that no matter what efforts are made, not all clients will be reached. Field staff can become very disappointed if their best clients miss being surveyed. Expectations need to be managed in this regard.

Briefing Points for Field Staff

Overview of the survey process.

Familiarization with the survey questions.

Discussion of the survey timing.

Discussion of how to identify the best respondent, how and when to make them aware of the survey and gain the respondent's agreement to participate.

Understanding that the clients will receive a letter or an email announcing the survey in advance.

Solid understanding of the data confirmation process and the important opportunity it provides to update client contact information, along with a very strong understanding of the firmness of the deadline.

Briefing Points for CAR Directors and Other Senior Managers

Understanding that no matter what efforts are made, not all clients will be reached. Field staff can become very disappointed if their best clients miss being surveyed. Expectations need to be managed in this regard.

Understanding that the information provided on the CIF & PIF will be used exactly as reported on the CIF & PIF and that careful proofreading and attention to detail are necessary to present the most professional image to clients.

Briefing Points for Marketing Managers and Legislative Liaisons

Overview of the survey process.

Familiarization with the type of data to be returned on the survey summary report and sCOREcard.

General familiarity with the survey schedule and availability of data.

"Prepare" the Client for Survey

There are several ways that a CAR can interact with the client that can help make the survey successful, but it is important never to cross the line towards putting words in the client's mouth or compromising the integrity of the survey process. Any actions that could in any way be interpreted as pressuring a client to provide inaccurate or exaggerated responses to the survey are unacceptable and unethical, and if made public, would have disastrous consequences for the program. Clients frequently become quite attached to the field staff who provide service to them and conceivably might themselves voluntarily seek to "help out their buddy at the CAR" by providing an exaggerated, glowing report of the staff person's work.

CARs can best serve themselves and the entire national system by stressing to their clients that the survey seeks honest feedback and that what is desired more than anything else is truthful information about the real effects of the CAR's work. The table below lists the do's and don'ts to follow when preparing clients for survey.

Do	Do Not
Let the client know up-front that she or he will be asked to participate in the survey. Clients are taxpayers too and are often glad to know that the CAR takes its mission seriously and attempts to measure whether services are successful. CARs can make sure that the client knows the survey will take less than 15 minutes and should consider trying to "close" the sale up-front by asking the client to agree to participate.	Pressure a client to report quantified impacts if the client is uncomfortable making such estimates.
Ask the client to let their receptionist or secretary know to expect the call.	Call the client immediately prior to the survey and have a long conversation regarding how the client will respond to the survey questions.
Mention the survey again at the close of the project and again requesting that the client be willing to spend a few	Fill-out a copy of the survey and leave it with the client.

minutes providing honest feedback when the survey interviewer calls.	
Take a quantitative, cost/benefit approach to selling the services. Helping clients understand the quantifiable benefit and costs of a project is not only an important selling tool: it can be an important way to role model good business decision making. Field staff can help the client think about quick, back-of-the-envelope methods of tracking project benefits and can touch base with the client periodically during the course of service delivery to see if projected benefits are on track.	Send the client a copy of a projected benefits form filled out during service delivery immediately prior to the survey, unless specifically requested by the client.
Contacting the client during the data confirmation process to make sure that the contact person is still there and that the phone number and address have not changed. This contact should be relatively brief but can include a friendly inquiry regarding whether the project impacts are still on track and whether the clients has any other needs the CAR might meet with a future project.	Leave a copy of a projected benefit form with a client at the close of the project unless the client is specifically asked to re-think those figures prior to responding to the survey and only to report benefits that have actually occurred.

NOTES:

CARs should stress the importance of the survey notification package. This package contains important information clients need to respond to the survey such as Web survey url, interview login name and password and deadline for completing the survey.

Remind the client that paper or email copies of the survey should not be mailed to you or the survey contractor.

The survey is administered four times a year (quarterly). No client will be surveyed more than once in any twelve-month period. Clients receiving only a single project from a CAR will be assigned for survey during the quarter falling 2 quarters after the close of their single project. Repeat clients will be assigned for survey during the quarter falling six months after the close of their first project. Repeat clients will be surveyed every year during that same quarter until a year passes in which they have no new projects close. Clients with projects designated as long-term impact projects will continue to be surveyed in their given quarter for the number of years specified by the CAR during reporting.

AMJIAC

The survey is administered four times a year (quarterly). Clients receiving a project from an AMJIAC will be assigned for survey during the quarter falling 2 quarters after the close of their project. If the client is taking part in multiple projects, the client will be individually surveyed for each project completed. Projects will not be combined.

Six-Month Survey Schedule for AMJIAC Only

Example	Clients with Projects Closing During:	Will be Surveyed During:
1	Quarter 1 2015 (January 1, 2015 – March 31, 2015)	Quarter 3 2015
2	Quarter 2 2015 (April 1, 2015 – June 30, 2015)	Quarter 4 2015

3	Quarter 3 2015 (July 1, 2015 – September 30, 2015)	Quarter 1 2016
4	Quarter 4 2015 (October 1, 2015 – December 31, 2015	Quarter 2 2016

Overview of the Survey Process

There are five steps in the survey process:

- 1) Submission of Client Information File (CIF) and Project Information File (PIF) records to NIST MEP;
- 2) Survey Confirmation process;
- 3) Survey letters and emails are generated;
- 4) Survey occurs; and
- 5) Data is returned to NIST, very large/small impacts are verified and data is made available to CARs.

Submission of Client and Project/Event Information Files (CIF and PIF)

Each CAR submits client information and project/event information (CIF & PIF) records quarterly.

The Data Confirmation Process

Each quarter, NIST MEP will use the client and project information to select clients for survey. The client unique identifier will be used to identify the clients that will be surveyed as well as the associated Projects and Events that will appear on the project list. Clients and project/events are selected using the criteria below:

After the clients and projects/events are selected, CARs will then be able to confirm and correct the data before the survey begins. This confirmation process is discussed in the next section.

One month prior to the survey occurring, CARS will review and confirm the information that will be shared with their clients and used in conducting the survey. CARs can use this opportunity to edit the following fields:

- Client information such as: name, address, and phone number.
- Client primary and secondary contact information such as: salutation, first name, last name, position, phone, and email.

Envisioning how each field of data will be used and how the fields fit together in the survey process is not easy. Some fields such as the project title, the client contact name and address are mail merged verbatim onto the written project list and letter that will be seen by the clients. Typographical errors, misspellings, inappropriate use of capitalization or informal, imprecise project titles would present an unprofessional image to the client.

CARs should take advantage of the data confirmation process to ensure every piece of information that will be seen by the client presents a professional image.

In many cases, CARs may want to involve field staff in reviewing the information and appropriate arrangements should be made to ensure that field staff understand the process and are able to complete it in the time allotted. Data confirmation should entail a quick phone call or email back to the client to confirm that the contact person is still there, prepare the contact for the survey, and to touch base regarding whether the client may have any other needs for CAR services.

The basic confirmation process will be as follows:

- 1. CARs will be given one month immediately prior to the survey to review their information and make changes.
- 2. CAR staff assigned the reporting role will receive an email message announcing that the information is ready for review on the MEIS Website, <u>https://meis.nist.gov</u>.
- 3. The appropriate CAR staff person(s) will log into MEIS and review the information as listed above.

Step	Survey Quarter 1 (January 1 – March 31)	Survey Quarter 2 (April 1 – June 30)	Survey Quarter 3 (July 1 – September 30)	Survey Quarter 4 (October 1 – December 31)
1. Confirmation period begins on:	March 1	June 1	September 1	December 1
2. Confirmation period closes on:	March 31	June 30	September 30	December 31
3. Letters are mailed to clients on:	April 13	July 13	October 13	January 13
4.Emails are sent to clients on:	April 17	July 17	October 17	January 17
4. Survey begins on:	April 17	July 17	October 17	January 17
5. Survey closes on:	May 14	August 14	November 14	February 14
6. Survey data is available from MEP on:	July 1	October 1	January 1	April 1

The schedule for the confirmation process is shown in the table below.

THE CONFIRMATION DEADLINE IS FIRM

Because of the nature of the survey production process, data that are not confirmed by the deadline cannot be changed later. All client records with a valid NAICS Codes (see approved list in Clients and Success Story sections) will be moved to the next stage of the survey process immediately after the deadline regardless of whether the CAR has completed the confirmation process.

Viewing and Updating Client Survey Confirmation s

- 1. From your browser go to <u>https://meis.nist.gov</u>.
- The MEP login screen will be shown. Read the security warning on the page and check the checkbox indicating that you have read and understand the warning and agree with the NIST MEIS Acceptable Use Policy.
- 3. Enter your username and password and click Sign In.
- 4. Your default CAR should be displayed at the top. If the CAR displayed is not the CAR you wish to view, click on the "Magnifying Glass" \checkmark icon to list available CARS and select the appropriate CAR name.
- 5. Click CIP → Survey → Survey Confirmation
- 6. Click the View/Edit icon is for the appropriate Client Survey Confirmation record that you want to View. You will be taken to the Client Survey Confirmation Edit Page.
- 7. Fill in the required data.
- 8. Click the "OK" button to save the information. You will then be taken back to the Client Survey Confirmation List Page

Survey Notification Package Emailed

Clients will receive an email prior to the survey with a pre-notification package announcing that the survey will occur. Emails will arrive to the contact from a designated email address, <u>info@mepsurvey.com</u>. CAR staff should make the client contact aware of this email address in order to avoid the notification email getting caught in a SPAM filter.

The emailed survey letter will be a simple email with a link to the survey and the necessary login information.

CARs can also log in to the survey contractor portal and generate reminder emails to clients.

Survey Occurs

The surveys will occur over the web over the designated period.

The client is able to log onto the survey website and respond to the survey anytime day or night. Clients need to have the survey id (password) and Web address, which are given in the notification email. Clients may stop the Web interview at any time and resume at a later date. When the interview has been completed the record is locked and cannot be re-entered. If a client experiences problems with the Web interview, they must contact NIST MEP for help.

Use the third-party survey vendor portal, <u>www.mepclientsurvey.com</u>, to send emails and check response rates.

Survey Large/Small Impact Verification

CAR Operations

NIST MEP will examine the survey responses to identify survey results requiring verification, also known as outliers. All survey responses with a total quantified dollar impact amount of \$5 million or more, and/or total job impact of 250 or more, and those with a total quantified dollar impact of \$100 or less will require verification. CARs with survey responses that require follow-up will be notified by NIST MEP staff with an online list of the outliers, along with the deadline for submitting verifications. Please note that the deadline is strict and any impacts that require verification that have not been verified by the deadline will be deleted (zeroed out). When submitting verifications, you must include the following:

- 1. Client name, and MEIS ID
- 2. Name of CAR staff person who verified the impact
- 3. How the impact was verified (call/email to client, compared results to CAR's project close-out survey for the client, etc.)
- 4. If the total dollar impact is \$25 million or greater, provide a brief paragraph or two explaining how the results were achieved

Validating and Submitting Client Survey Outliers

- 1. From your browser go to <u>https://meis.nist.gov</u>.
- The MEP login screen will be shown. Read the security warning on the page and check the checkbox indicating that you have read and understand the warning and agree with the NIST MEIS Acceptable Use Policy.
- 3. Enter your username and password and click Sign In.
- Your default CAR should be displayed at the top. If the CAR displayed is not the CAR you wish to view, click on the "Magnifying Glass" P icon to list available CARS and select the appropriate CAR name.
- 5. Click CIP \rightarrow Survey \rightarrow Survey Outliers
- 6. Click the View/Edit icon 🧼 for the appropriate Client Survey Outlier record that you want to View. You will be taken to the Client Survey Outlier Edit Page.
- 7. Fill in the required data.
- 8. Click the "OK" button to save the information. You will then be taken back to the Client Survey Outlier List Page

Survey Results Made Available to CARs

Once required verifications are complete, CAR's survey results data files will be available for download from their CAR Browser.

In addition to making the raw data files available to CARs, NIST MEP will load the data files into a database for permanent storage. Output reports derived from this database will be available to CARs under the security of their CAR Browser on the MEIS Web Site. To run the report:

1. From your browser go to <u>https://meis.nist.gov</u>.

- The MEP login screen will be shown. Read the security warning on the page and check the checkbox indicating that you have read and understand the warning and agree with the NIST MEIS Acceptable Use Policy.
- 3. Enter your username and password and click Sign In.
- Your default CAR should be displayed at the top. If the CAR displayed is not the CAR you wish to view, click on the "Magnifying Glass" P icon to list available CARS and select the appropriate CAR name.
- 5. Click Reports →CAR Reports
- 6. Click the Survey Results (Quarter) Report and input your selection criteria.
- 7. Click View Report
- 8. Click Export Icon ➡→Excel to save the data in Excel format. Please note that other export file formats are available that may be more useful depending on your data needs.

Appendix A -- Contacts

Contact information will provide CAR staff members with the appropriate contact person at NIST MEP in the event that questions arise. The following table lists the person to contact for each subject area.

Торіс	Contact Information
General Site Help or feedback for MEIS	Send an email message to <u>mepinfo@nist.gov</u> Or call the Help Desk at 301 975-4778
Quarterly Reporting Client Impact Survey	Dede McMahon National Institute of Standards and Technology Manufacturing Extension Partnership 100 Bureau Drive, Stop 4800 Gaithersburg, MD 20899-4800 Phone: (301) 975-8328 Fax: (301) 963-6656 email: <u>deirdre.mcmahon@nist.gov</u>
Success Stories	Zara Brunner National Institute of Standards and Technology Manufacturing Extension Partnership 100 Bureau Drive, Stop 4800 Gaithersburg, MD 20899-4800 Phone: (301) 975-2001 Fax: (301) 963-6656 email: <u>zara.brunner@nist.gov</u>

Торіс	Contact Information
 CAR Review and Analysis: Cooperative Agreement Renewals Annual Reviews Operating Plans 	Bill KinserNational Institute of Standards and TechnologyManufacturing Extension Partnership 100 Bureau Drive, Stop 4800Gaithersburg, MD 20899-4800Phone: (301) 975-3983Fax: (301) 963-6656email: william.kinser@nist.govOrRegional Manager for Strategic Development (RMST)/Federal Program Officer (FPO) National Institute of Standards and Technology
	Manufacturing Extension Partnership 100 Bureau Drive, Stop 4800 Gaithersburg, MD 20899-4800 Refer to your Funding Agreement Contacts in MEIS for your RMST's or FPO's name.
 Cooperative Agreement Administration: Forms for Cooperative Agreements Status of Requests for Reimbursement 	NIST Grants Specialist National Institute of Standards and Technology Grants Office 100 Bureau Drive, Stop 3573 Gaithersburg, MD 20899-3573 Refer to your Funding Agreement Contacts in MEIS for your Grants Officer or Grants Specialist name.

Appendix B -- Output Reports

One important feature of the CAR Browser is the ability for CARs to view and print Output Reports created by NIST MEP based on the data submitted by the CARs and from the Client Survey. NIST MEP will use these reports in preparation for reviews and other discussions with the CAR. CARs may find these reports useful when preparing for a review or as a way to monitor CAR operations.

Reports are available through a Report Browser. The Report Browser will include links to every report available through the system.

Appendix C -- Definitions

MEP Terminology

Business Liaison Specialist (BLS) - NIST/MEP staff assigned to support your CAR in managing the various aspects of the Federal relationship with your organization. The BLS is responsible for administrative aspects such as cooperative agreement renewals and helping the FPO.

CAR – Competitive Award Recipient is an organization managed or tasked by the recipient of a NIST MEP cooperative agreement or a memorandum of understanding to fulfill the terms of that agreement by performing substantive interactions with client manufacturing establishments with the goal of generating positive impact on that establishment. CARs are further defined by the recipient or the state border, whichever area is the smallest.

Case Study - is an in-depth story on a client engagement or product/tool deployment. One Case Study is required yearly These studies are maintained and published by NIST MEP.

Client Served - A client may be considered served by the CAR if the interaction between the CAR and the client results in access to services that improve their global competitiveness by providing information, decision support and/or implementation assistance in adopting new, more advanced manufacturing technologies, techniques and business best practices.

Client Manufacturing Establishment (CME) - a single manufacturing establishment, plant, or facility that receives substantive aide from and is a client of the CAR.

Event - a substantive interaction or set of substantive interactions undertaken with a group of CMEs that pertain to the same type and substance.

Federal Program Officer (FPO) - NIST/MEP staff assigned to support your CAR in managing the various aspects of the Federal relationship with your organization. The FPO is responsible for business and technical areas such as performance monitoring and CAR reviews.

Grants Specialist - NIST/MEP staff assigned to support your CAR in managing the various aspects of the Federal relationship with your organization. The Grants Specialist is responsible for all official approvals regarding your cooperative agreement.

MEP System - is the network of organizations with the common mission of increasing the global competitiveness of U.S. small- and medium-sized manufacturers. This definition includes the MEP CARs, their partners, and their recipient and NIST MEP.

Net Promoter Score (NPS) - is a management tool that can be used to gauge the loyalty of a firm's customer relationships. It serves as an alternative to traditional customer satisfaction research. NPS is based on a direct question: *How likely is it that you would recommend our company/product/service to a friend or colleague?* The scoring for this answer is based on a 0 to 10 scale⁻

Promoters are those who respond with a score of 9 or 10 and are considered loyal enthusiasts. Detractors are those who respond with a score of 0 to 6 - unhappy customers. Scores of 7 and 8 are passives, and they will only count towards the total number of respondents, but not directly

affect the formula. NPS is calculated by subtracting the percentage of customers who are Detractors from the percentage of customers who are Promoters.

New Client – a manufacturing establishment that received substantive aide from the CAR for the first time ever or has had a gap in assistance of more than 3 years.

NIST MEP - a program of the U.S. Department of Commerce created under statutory authority to increase the global competitiveness of U.S. small- and medium-sized manufacturers. This organization provides strategic direction, technical resources, and management oversight of the MEP system.

Non-substantive Interaction - an interaction in which the primary objective of CAR services is to build CAR-client relationships or market CAR services.

Partner - an organization that contributes or aligns resources (human and/or monetary) and participates in the management of a portion of the efforts to achieve common CAR objectives.

Project - a substantive interaction or set of substantive interactions of the same type and substance undertaken with a single CME.

Recipient - an organization that plays more than a purely financial role in the CARs operations, "houses" a CAR, and has a signed cooperative agreement with NIST.

Regional Manager for Strategic Transformation (RMST) - NIST/MEP staff assigned to support your CAR in managing the various aspects of the Federal relationship with your organization. The FPO is responsible for business and technical areas such as performance monitoring and CAR reviews.

Repeat Client - a manufacturing establishment that received assistance from the CAR in the past 3 years.

Small Manufacturing Establishment (SME) - a single manufacturing plant or facility with 500 or fewer employees. It may or may not be part of a larger firm that operates other establishments.

Stakeholder - an organization with interests in and influence on CAR and/or partner decisions, and whose wellbeing is affected by the CARs degree of success in achieving NIST MEP objectives.

State Funding Partner - a state government organization that provides funds to a CAR.

Substance Code - refers to one of the substance codes that describe the topic area that is the main target of services.

Substantive Interaction - an interaction in which the primary objective of CAR services is to facilitate changes in a U.S.-based manufacturing firm's operations, which affect the firm's performance.

Appendix D – CAR Operations Survey

Our organization is committed to evaluating success based on the effect we have on our clients. Please help us provide you with more effective services in the future by sharing your feedback with us.

Your participation is greatly appreciated. Thank you for your time.

As you respond, please keep these projects in mind. Ongoing or recently closed projects may not be listed. Please keep those in mind as well.

Project	Our Project Manager(s)	Other Service Provider (if any)	Dates

To better assist you and other clients in the future, we need your feedback to evaluate the effectiveness and impact of the services we provided to your company. Your participation is voluntary and your responses are held entirely in confidence.

This survey is underwritten by the Manufacturing Extension Partnership at the National Institute of Standards and Technology (NIST), which provides funding for local manufacturing extension programs throughout the United States and Puerto Rico. Your comments provide us with important information to judge the quality and usefulness of our services.

This questionnaire contains collection of information requirements subject to the Paperwork Reduction Act (PRA). Notwithstanding any other provisions of the law, no person is required to respond to, nor shall any person be subject to penalty for failure to comply with, a collection of information subject to the requirements of the PRA, unless that collection of information displays a currently valid OMB Control Number. The estimated response time for this questionnaire is 8 minutes. The response time includes the time for reviewing instructions, searching existing data sources, gathering and maintaining the data needed, and completing and reviewing the collection of information.

The OMB Control No. 0693-0021

Expiration Date 10/31/1

- 1. What were the *two* most important factors for your firm choosing to work with the Center X?
 - Center/staff Expertise
 - □ Cost/price of services
 - Fair and unbiased advice/services
 - Reputation for results
 - □ Knowledge of your industry
 - Specific services not available from other providers
 - Lack of other providers nearby
 - Other (specify)
 - Don't know
 - Refused to answer
- 2. In addition to Center X, has your company used any other external resources/providers to address business performance issues over the past 12 months?

1 Yes 2 No 8 Don't know 9 Refused to answer

- 3. As you look forward over the next 3 years, what do you see as your company's **three** most important strategic challenges?
 - Product innovation/development
 - Lentifying growth opportunities
 - Ongoing continuous improvement/cost reduction strategies
 - Employee recruitment and retention
 - Financing
 - Exporting/Global engagement
 - Sustainability in products and processes
 - Managing partners and suppliers
 - Technology needs
 - Other (specify)
 - Don't know
 - Refused to answer
- 4 Did the services you received directly lead to an increase in sales at your establishment over the past 12 months?

1	Yes	How much? \$	
2	No	8 Don't know	9 Refused to answer

- 5 Over the past 12 months, did the services you received directly lead you to retain sales that would have otherwise been lost?
 - 1 Yes How much? \$_____
 - 2 No 8 Don't know 9 Refused to answer
- 6 Did the services you received directly lead you to create any jobs over the past 12 months?

1 Yes How many? _____

			2	No	8	Don't know	9	Refused to answer
7	Did the	service	s you rea	ceiveo	d lead yo	ou to retain an	ıy jobs over	the past 12 months?
			1	Yes	s Ho	ow many?		_
			2	No	8	Don't know	9	Refused to answer
8								labor, materials, energy, en spent in the past 12 months?
			1	Yes	s Ho	ow much? \$_		
			2	No	8	Don't know	9	Refused to answer
9		sult of th t 12 mo		es yo	u receiv	ed, has your e	establishme	ent increased its investment over
	a.	New p	roducts	or pro	cesses	?		
		1	Yes	Ho	w Much	? \$		
		2	No	8	Don't k	now	9 Refuse	d to answer
	b.	Plant o	or equipn	nent?				
		1	Yes	Ho	w Much	? \$		
		2	No	8	Don't k	now	9 Refuse	d to answer
	c.	Inform	ation sys	stems	or softv	vare?		
		1	Yes	Ho	w much	? \$		
		2	No	8	Don't k	now	9 Refuse	d to answer
	d.	Workfo	orce prac	ctices	or empl	oyee skills?		
		1	Yes	Ho	w much	? \$		
		2	No	8	Don't k	now	9 Refuse	d to answer
	e.	Other	areas of	busin	ess?			
		1	Yes	Ho	w much	? \$		
		2	No	8	Don't k	now	9 Refuse	ed to answer
10						ed, did your e ents in the pas		nt avoid any unnecessary s?
		1.	Yes	Ho	w much	was saved/av	voided? \$_	· · · · · · · · · · · · · · · · · · ·
		2.	No	8	Don't k	now	9 Refuse	ed to answer

11 Based on the benefits that resulted from the services provided, how likely would you be to recommend this MEP **C**enter to other companies, assuming **they** are not direct competitors?

1. (Not at all Likely) ♦----- 5 ♦----- (Very Likely) 10

If you did not give a score of "10" what one thing could the MEP Center have done to improve their score?

12 Do you have any suggestions or comments for the Center?

13 For analytical purposes, we would like to verify who completed this survey.

What is your job title? What is your name?

Appendix E – AMJIAC Survey

National Institute of Standards and Technology (NIST) Manufacturing Extension Partnership (MEP) Program Advanced Manufacturing Jobs and Innovation Accelerator Challenge (AMJIAC) Survey

The Advanced Manufacturing Jobs and Innovation Accelerator Challenge (AMJIAC) is a partnership among five federal agencies: the U.S. Department of Commerce's Economic Development Administration and the National Institute of Standards and Technology, the U.S. Department of Energy, the U.S. Department of Labor's Employment and Training Administration, the U.S. Small Business Administration, and the National Science Foundation.

The services you received from one of these agencies are part of the ten AMJIAC nationwide projects that will help to grow regional clusters, industries and businesses.

To better assist you and other clients in the future, we need your feedback to evaluate the effectiveness and impact of the services we provided to your company. Your participation is voluntary.

This survey is underwritten by the Manufacturing Extension Partnership at the National Institute of Standards and Technology (NIST), which provides funding for local manufacturing extension programs throughout the United States and Puerto Rico. Your comments provide use with important information to judge the quality and usefulness of the services you received.

This collection of information contains Paperwork Reduction Act (PRA) requirements approved by the Office of Management and Budget (OMB). Notwithstanding any other provisions of the law, no person is required to respond to, nor shall any person be subject to a penalty for failure to comply with, a collection of information subject to the requirements of the PRA unless that collection of information displays a currently valid OMB control number. Public reporting burden for this collection is estimated to be 15 minutes per response, including the time for reviewing instructions, searching existing data sources, gathering and maintaining the data needed and completing and reviewing the collection of information. Send comments regarding this burden estimate or any aspect of this collection of information, including suggestions for reducing this burden, to the National Institute of Standards and Technology, Attn: Dede McMahon, <u>deirdre.mcmahon@nist.gov</u> or 301-975-8328.

The OMB Control No. 0693-0068 Expiration Date: 10/31/2016

- 1. What do you see as your company's three most important challenges over the next three years?
 - Keeping up with technology changes in my industry
 - Recruitment and retention of a skilled and diverse workforce.
 - Financing
 - Supply chain management
 - Effectively engaging IT systems to support my business
 - Growing exports
 - Strategic partnership management

- Other (specify) _____
- 2. Did the services you received directly lead to an increase in sales at your establishment over the past 12 months?

1 Yes	How much? \$
-------	--------------

- 3 No 8 Don't know 9 Refused to answer
- 3. Did the services you received directly help your establishment (check all that apply)?
 - Acquire new customers
 - Enter new markets
 - Create new products
 - Create new services
- 4. What percentage of the New Sales amount that you indicated in Question 2 is attributable to new customers, new markets, new products, or new services? _____%
- 5. Over the past 12 months, did the services you received directly lead you to retain sales that would have otherwise been lost?
 - 1 Yes How much? \$_____
 - 2 No 8 Don't know 9 Refused to answer
- 6. Did the services you received directly lead you to create any FTE jobs over the past 12 months?
 - 1 Yes How many? \$_____
 - 2 No 8 Don't know 9 Refused to answer
- 7. How many of the FTE Jobs created were:

Entry Level	
Mid Level	
Upper Level	

- 8. Did the services you received lead you to retain any FTE jobs over the past 12 months?
 - 1 Yes How many? _____
 - 2 No 8 Don't know 9 Refused to answer
- 9. How many of the FTE Jobs retained were:

Entry Level	
Mid Level	
Upper Level	

10. Did the services you received directly result in cost savings in the following areas over what would otherwise have been spent in the past 12 months?

Energy – Energy Cost Savings include any implemented improvements in your facility or technology that results in a percent (%) reduction in energy intensity (or energy usage) that correlates to a cost savings (\$/year)

- 1 Yes How much? \$_____
- 2 No 8 Don't know 9 Refused to answer

Materials

- 1 Yes How much? \$_____
- 2 No 8 Don't know 9 Refused to answer

Labor, overhead or other areas

- 1 Yes How much? \$_____
- 2 No 8 Don't know 9 Refused to answer
- 11. As a result of the services you received, has your establishment increased its investment over the past 12 months in:

1 New products, materials or processes?

	1	Yes	How Much? \$				
			If Yes, how much (if any) was for energy efficient or advanced manufacturing products, materials or processes? \$				
	2	No	8 Don't know 9 Refused to answer				
2	Plant o	or equipr	nent?				
	1	Yes	How Much? \$				
			If Yes, how much (if any) was for energy efficient or advanced manufacturing equipment or improvements? \$				
	2	No	8 Don't know 9 Refused to answer				
3 Information systems or software?							
	1	Yes	How much? \$				
	2	No	8 Don't know 9 Refused to answer				
4	Workfo	orce pra	ctices or employee skills?				
	1	Yes	How much? \$				
	2	No	8 Don't know 9 Refused to answer				
5 Other areas of business? (specify)							
	1	Yes	How much? \$				
	2	No	8 Don't know 9 Refused to answer				
12. As a result of the services you received, is your establishment planning on making any additional investments in the areas listed in question 11 in the next 12 to 24 months?							
1	Yes						
W	hich Area	a – dropd	own with:				
	1	New p	oducts, materials or processes - \$				
	2	Plant o	r equipment - \$				

- 3 Information systems or software \$_____
- 4 Workforce practices or employee skills \$_____

5 Other areas of business (specify) - \$ No 8 Don't Know 2 9 Refused to Answer 13. As a result of the services you received, did your establishment avoid any unnecessary investments or save on any investments in the past 12 months? 1 Yes How much was saved/avoided? \$ 2 No 8 Don't know 9 Refused to answer 14. As a result of the services you received, is your company currently deploying new technologies that require additional skills training? 1 Yes 2 No 8 Don't know 9 Refused to answer 15. If yes to Question 14, how many of your employees received additional skills training as a result of the new technologies. # 16. Has your company increased wages for those employees that acquired new skills? 1 Yes 2 No 8 Don't know 9 Refused to answer 17. As a result of the services you received, did your establishment participate in any of the activities listed below? **Project Collaboration** 1 Yes How many were with: 1. Small Businesses (under 500 employees) 2. Large businesses (over 500 employees) 3. Universities or research institutions Other organizations _____ 2 No 8 Don't know 9 Refused to answer **Joint Development** 1 Yes How many were with: 1. Small Businesses 2. Large businesses 3. Universities or research institutions 4. Other organizations ____ 2 No 8 Don't know 9 Refused to answer **Sourcing Agreements** 1Yes How many were with: 1. Small Businesses 2. Large businesses 3. Universities or research institutions

		4. Other organizations
2	No	8 Don't know 9 Refused to answer
Licensing		
	1Yes	How many were with:
		1. Small Businesses
		2. Large businesses
		3. Universities or research institutions
		4. Other organizations
	2	No 8 Don't know 9 Refused to answer
Joint Vent	ures	
		1Yes How many were with:
		1. Small Businesses
		2. Large businesses
		3. Universities or research institutions
		4. Other organizations
	2	No 8 Don't know 9 Refused to answer
Others (sp	ecify)	
		1Yes How many were with: 1. Small Businesses
		2. Large businesses
		 2. Large businesses 3. Universities or research institutions
		 Other organizations
		2 No 8 Don't know 9 Refused to answer

- 18. As a result of the services provided, did your firm accomplish any of the following: (Check all that apply)
 - Start-up operations
 - Write a revised or new business plan
 - Write a revised marketing strategy/marketing plan
 - Obtain new financing
 - Export products and/or services
 - File one or several patent(s)
 - Receive award of one or several patent(s)
 - Develop technology internally
 - Deploy new technology, developed internally
 - License technology from an external source
 - Deploy licensed technology
 - Produce a functional prototype

- Develop and implement a production plan
- Produce new products
- Participate in industry supply chain
- Collaborate with other businesses and/or organizations in your region of operation
- Collaborate with other businesses and/or organizations outside your region of operation
- Other (please specify below)
- 19. Based on the benefits that resulted from the services provided, how likely would you be to recommend this organization to other companies, assuming they are not direct competitors?

0 (Not at all Likely) $\leftarrow ----- \rightarrow 5 \leftarrow ----- \rightarrow$ (Very Likely) 10

- 20. Do you have any suggestions or comments about the quality of services received?
- 21. For analytical purposes, we would like to verify who completed this survey.

What is your name?

What is your job title?

Appendix F – Business Entities

See CARBusinessEntities.xlsx file attached to Community posting.

Appendix G – Survey Results Output File Description

Field Name	Survey Question	Colum n in Excel	Data Type	Valid Responses
CAR Name	-	A	Text	Name of Competitive Award Recipient
Period	-	В	Text	Period Survey was Conducted
Client Survey ID	-	С	Text	NIST MEP system id for this survey.
Outcome	-	D	Text	Successfully Completed Surveys: 401 = completed online Web survey Non-Completed Surveys:
Survey Conducted	-	E	Date	049= Will complete via Web MM/DD/YYYY
CAR Client ID	-	F	Text	CAR assigned code that uniquely identifies the client.

Field Name	Survey Question	Colum n in Excel	Data Type	Valid Responses
Client ID	-	G	Text	NIST MEP system id for this client.
Stationery Code	-	н	Text	A valid stationery code (Michigan)
Stationery Description	-	I	Text	Name of the CAR Office with a separate stationery code
Client Name	-	J	Text	Name of client
Project Description - ID(s)	-	К	Text	CAR assigned code that uniquely identifies the projects or event
Project Description - Title(s)	-	L	Text	CAR assigned project title(s)
Respondent Name	13b	М	Text	Name of person completing the survey
Respondent Title	13a	N	Text	Title of person completing the survey
Factors_Staff Expertise	1	0	Text	1 = Yes, 2 = No, 8 = Don't Know
Factors_Cost of Service	1	Р	Text	1 = Yes, 2 = No, 8 = Don't Know
Factors_Refused to Answer	1	Q	Text	1 = Yes, 2 = No, 8 = Don't Know
Factors_Do Not Know	1	R	Text	1 = Yes, 2 = No, 8 = Don't Know
Factors_Fair Advice	1	S	Text	1 = Yes, 2 = No, 8 = Don't Know
Factors_Reputation Of Results	1	Т	Text	1 = Yes, 2 = No, 8 = Don't Know
Factors_Knowledge	1	U	Text	1 = Yes, 2 = No, 8 = Don't Know
Factors_Specific Services	1	V	Text	1 = Yes, 2 = No, 8 = Don't Know
Factors_Lack of Providers	1	W	Text	1 = Yes, 2 = No, 8 = Don't Know
Factors_Other Factors	1 Narrative	Х	Text	1 = Yes, 2 = No, 8 = Don't Know
Ext_Providers	2	Y	Text	1 = Yes, 2 = No, 8 = Don't Know
Challenges_Product Dev	3	Z	Text	1 = Yes, 2 = No, 8 = Don't Know
Challenges_Growth Opportunity	3	AA	Text	1 = Yes, 2 = No, 8 = Don't Know
Challenges_Refused To Answer	3	AB		
Challenges_Do Not Know	3	AC		
Challenges_Cost Reduction	3	AD	Text	1 = Yes, 2 = No, 8 = Don't Know
Challenges_Employee Recruitment	3	AE	Text	1 = Yes, 2 = No, 8 = Don't Know

Field Name	Survey Question	Colum n in Excel	Data Type	Valid Responses
Challenges_Financing	3	AF	Text	1 = Yes, 2 = No, 8 = Don't Know
Challenges_Exporting	3	AG	Text	1 = Yes, 2 = No, 8 = Don't Know
Challenges_Sustainability	3	AH	Text	1 = Yes, 2 = No, 8 = Don't Know
Challenges_Manage Partners	3	AI	Text	1 = Yes, 2 = No, 8 = Don't Know
Challenges_Tech Needs	3	AJ	Text	1 = Yes, 2 = No, 8 = Don't Know
Challenges_Other	3 Narrative	AK	Text	1 = Yes, 2 = No, 8 = Don't Know
Inc Sales	4	AL	Text	1 = Yes, 2 = No, 8 = Don't Know
Inc Sales Amt	4 Quantified	AM	Number	Quantified Dollar Amount, Null
Emp Creation	5	AN	Text	1 = Yes, 2 = No, 8 = Don't Know
Emp Creation Amt	5 Quantified	AO	Number	Quantified Amount, Null
Rtn Sales	6	AP	Text	1 = Yes, 2 = No, 8 = Don't Know
Rtn Sales Amt	6 Quantiified	AQ	Number	Quantified Dollar Amount, Null
Emp Retention	7	AR	Text	1 = Yes, 2 = No, 8 = Don't Know
Emp Retention Amt	7 Quantified	AS	Number	Quantified Amount, Null
Cost Savings	8	AT	Text	1 = Yes, 2 = No, 8 = Don't Know
Cost Savings Amt	8 Quantified	AU	Number	Quantified Dollar Amount, Null
Plant Equipment	9A	AV	Text	1 = Yes, 2 = No, 8 = Don't Know
Plant Equipment Amt	9A Quantified	AW	Number	Quantified Dollar Amount, Null
Info Sys	9B	AX	Text	1 = Yes, 2 = No, 8 = Don't Know
Info Sys Amt	9B Quantified	AY	Number	Quantified Dollar Amount, Null
Workforce Practices	9C	AZ	Text	1 = Yes, 2 = No, 8 = Don't Know
Workforce Practices Amt	9C Quantified	BA	Number	Quantified Dollar Amount, Null
Other Areas	9D	BB	Text	1 = Yes, 2 = No, 8 = Don't Know
New Products/Processes				
Other Areas Amt	9D Quantified	BC	Number	Quantified Dollar Amount, Null
Sve Investments	10	BD	Text	1 = Yes, 2 = No, 8 = Don't Know
Sve Investment Amt	10 Quantified	BE	Number	Quantified Dollar Amount, Null
Recommend other companies	11	BF	Number	0 – 10
If not 10, why			Text	
Suggestions or comments	12	BG	Text	-
	•		•	

Appendix H – Survey Sample Communications

Center Operations Sample Hard Copy Letter

DATE

Dear «PrimaryTitle» «PrimaryFirstName» «PrimaryLastName»,

Thank you once again for giving «CARName» the opportunity to lend our business skills and technical assistance to help you achieve your company's goals. So that we may continuously improve our ability to serve you and other clients in the future, we are asking that you help us gauge the success of the services we have provided to your company in the past.

You will be able to evaluate the quality and usefulness of our services and the impact our assistance has had on your business. By taking our brief survey, you will be able to evaluate the quality and usefulness of our services and the impact our assistance has had on your business. The survey is conducted on behalf of the Manufacturing Extension Partnership, our national affiliate and funding partner.

The survey should take about 15 minutes to complete. To make it easier to prepare, we have provided the survey questions at the bottom of this letter for your reference as well as a list of projects we have completed with you. Your participation is voluntary and your responses will be held in confidence.

Please complete the survey as soon as possible. It can be accessed on July 17, 2014 via the web. The survey is available 24 hours a day until August 14, 2014.

Please use one of the following options:

- Survey is emailed to client from info@mepclientsurvey.com . Click on the embedded url and complete survey.
- If you prefer, you may call **855-652-9011** between 8:00 a.m. and 8:00 p.m. EST to complete the survey by telephone. This is a toll-free number.

You may report technical difficulties with the survey to our helpdesk at 855-652-9011.

Your feedback is valuable to us, and your participation is greatly appreciated.

Sincerely,

«DirectorName», «CARName»

Collection of your feedback is underwritten by the Manufacturing Extension Partnership at the National Institute of Standards and Technology (NIST), which provides funding for local manufacturing extension programs throughout the United States and Puerto Rico. Information is used to improve the delivery of high impact extension services to manufacturers. Completing the survey should take about fifteen minutes of your time. Your participation is voluntary and your responses are held entirely in confidence. No agency may conduct, and no person is required to respond to, an information collection that does not display a valid OMB control number. The OMB control number for this information collection is 0693-0021, exp. 12/31/2014.

Dear FIRSTNAME LASTNAME,

Thank you once again for giving (CAR name) the opportunity to lend our business skills and technical assistance to help you achieve your company's goals. So that we may improve our ability to serve you and other clients in the future, we ask that you gauge the success of the services we provided to your company.

By taking our brief survey, you will be able to evaluate the quality and usefulness of our services and the impact our assistance has had on your business. The survey is conducted on behalf of the Manufacturing Extension Partnership, our national affiliate and funding partner.

The survey should take about 15 minutes to complete. To make it easier to prepare, we have provided the survey questions at the bottom of this email for your reference as well as a list of projects we have completed with you. Your participation is voluntary and your responses will be held in confidence.

Please complete the survey as soon as possible. It can be accessed immediately via the web. The survey is available 24 hours a day until May14, 2014.

Please use one of the following options:

- Please click through or type the following URL into your web browser: <LINK APPEARS HERE>
- If you prefer, you may call 855-652-9011 between 8:00 a.m. and 8:00 p.m. EST to complete the survey by telephone. This is a toll-free number.

You may report technical difficulties with the survey to our helpdesk at 855-652-9011.

Your feedback is valuable to us, and your participation is greatly appreciated.

Sincerely,

Director Name

CAR Name

Collection of your feedback is underwritten by the Manufacturing Extension Partnership at the National Institute of Standards and Technology (NIST), which provides funding for local manufacturing extension programs throughout the United States and Puerto Rico. Information is used to improve the delivery of high impact extension services to manufacturers. Completing the survey should take about fifteen minutes of your time. Your participation is voluntary and your responses are held entirely in confidence. No agency may conduct, and no person is required to respond to, an information collection that does not display a valid OMB control number. The OMB control number for this information collection is 0693-0021, exp. 10/31/2017.

Appendix I – CIF and PIF Sample XML

The purpose of these sample files is only to show XML tags and not required data based on funding agreement type.

Client Information File (CIF)

<?xml version="1.0" encoding="UTF-8"?>

<CLIENT_SUBMISSION>

<DATE_PREPARED>5/12/2014</DATE_PREPARED>

<TIME_PREPARED>4:35 PM</TIME_PREPARED>

<CLIENT>

<ID>DBJDJBGD</ID>

<NAME>Company Training Client 0</NAME>

<ADDRESS_1>500 Beacon Parkway West</ADDRESS_1>

<ADDRESS_2 />

<CITY>Birmingham</CITY>

<STATE>AL</STATE>

<COUNTY>Winston</COUNTY>

<ZIP>35209</ZIP>

<NAICS_CODE>212210</NAICS_CODE>

<NUMBER_OF_EMPLOYEES>20</NUMBER_OF_EMPLOYEES>

<SIZE_COMMENT />

<DUN_AND_BRADSTREET_NUMBER>144073243</DUN_AND_BRADSTREET_NUMBER>

<STATIONERY_CODE />

<CONTACT_SALUTATION>Mr.</CONTACT_SALUTATION>

<CONTACT_LAST_NAME>Rick</CONTACT_LAST_NAME>

<CONTACT_FIRST_NAME>Laster</CONTACT_FIRST_NAME>

<CONTACT_POSITION>Owner</CONTACT_POSITION>

<PRIMARY_CONTACT_PHONE>246-313-4980</PRIMARY_CONTACT_PHONE>

<PRIMARY_CONTACT_PHONE_EXTENSION />

<PRIMARY_CONTACT_FAX>236-599-0081</PRIMARY_CONTACT_FAX>

<PRIMARY_CONTACT_EMAIL>First165@CompanyTrainingClient0.com</PRIMARY_CONTACT_E MAIL>

<SECONDARY_CONTACT_SALUTATION>Mrs.</SECONDARY_CONTACT_SALUTATION>

<SECONDARY_CONTACT>Joan Smith</SECONDARY_CONTACT>

<SECONDARY_CONTACT_POSITION>CTO</SECONDARY_CONTACT_POSITION>

<SECONDARY_CONTACT_PHONE>934-270-3534</SECONDARY_CONTACT_PHONE>

<SECONDARY_CONTACT_PHONE_EXTENSION />

<SECONDARY_CONTACT_FAX>868-399-7910</SECONDARY_CONTACT_FAX>

<SECONDARY_CONTACT_EMAIL>smith@165CompanyTrainingClient0.com</SECONDARY_CON TACT_EMAIL>

<CENTER_ID>165</CENTER_ID>

<C_LEVEL_ENGAGEMENT>Y</C_LEVEL_ENGAGEMENT>

<TRANSFORMATION>N</TRANSFORMATION>

<TRANSFORMATION_DESCRIPTION></TRANSFORMATION_DESCRIPTION>

</CLIENT>

</CLIENT_SUBMISSION>

Project Information File (PIF)

<?xml version="1.0" encoding="UTF-8"?>

<PROJECT_EVENT_SUBMISSION>

<DATE_PREPARED>5/12/2014</DATE_PREPARED>

<TIME_PREPARED>4:35 PM</TIME_PREPARED>

<PROJECT_EVENT>

<ID>IDGBABGB</ID>

<CLIENT_IDS>

<CLIENT_ID>DBJDJBGD</CLIENT_ID>

</CLIENT_IDS>

<TITLE>165 Company Training Project 0</TITLE>

<PROJECT_DESCRIPTION>Description Description Description Description Description Description Description

<START_DATE>10/12/2014</START_DATE>

<END_DATE>3/12/2015</END_DATE>

<DELIVERY_MODE>E</DELIVERY_MODE>

<SUBSTANCE>31</SUBSTANCE>

<PROJECT_MODE_TYPE>T</PROJECT_MODE_TYPE>

<PRIMARY_STRATEGIC_AREA>Technology Acceleration</PRIMARY_STRATEGIC_AREA>

<BASELINE_SALES>907980</BASELINE_SALES>

<BASELINE_COGS>58</BASELINE_COGS>

<BASELINE_EMPLOYMENT>195</BASELINE_EMPLOYMENT>

<CAR_SALES_STAFF>2345</CAR_SALES_STAFF>

<CAR_PROJECT_VALUE>50000</CAR_PROJECT_VALUE>

<CAR_DELIVERY_STAFF>681</CAR_DELIVERY_STAFF>

<CAR_HOURS>320</CAR_HOURS>

<THIRDPARTY_ORGANIZATION>Consultants Inc</THIRDPARTY_ORGANIZATION>

<THIRDPARTY_CONTACT>Joe Consult</THIRDPARTY_CONTACT>

<THIRDPARTY_PROJECT_VALUE>2000</THIRDPARTY_PROJECT_VALUE>

<THIRDPARTY_HOURS>16</THIRDPARTY_HOURS>

<OTHER_ORGANIZATION>Oklahoma EDA</OTHER_ORGANIZATION>

<OTHER_CONTACT>Mary Sisk</OTHER_CONTACT>

<OTHER_PROJECT_VALUE>5000</OTHER_PROJECT_VALUE>

<OTHER_HOURS>1</OTHER_HOURS>

<NATIONAL_ACCOUNT>DE01</NATIONAL_ACCOUNT>

<FUNDING_AGREEMENT_NUMBER>70NANB10H316</FUNDING_AGREEMENT_NUMBER>

<EIS_YEARS>1</EIS_YEARS>

</PROJECT_EVENT>

</PROJECT_EVENT_SUBMISSION>