Budget Systems: Formulation to Reporting

May 19, 2017

Rachel Blanco, Budget Analyst

U.S. Census Bureau

U.S. Census Bureau Budget Formulation, Execution & Reporting Systems & Tools

COBRA

(COnsolidated Budget Reporting Application)

CBS
(Commerce Business
System)



COBRA

(COnsolidated Budget Reporting Application)

What is COBRA?

COBRA is the financial planning and budgeting application used by the U.S. Census Bureau.

Create, update, & maintain PL, OPs, PDs, and BPDs

COBRA acts as the central repository for the PL, OPs, PDs, and BPDs and allows users to actively make changes as the fiscal environment changes.

Integration with CBS

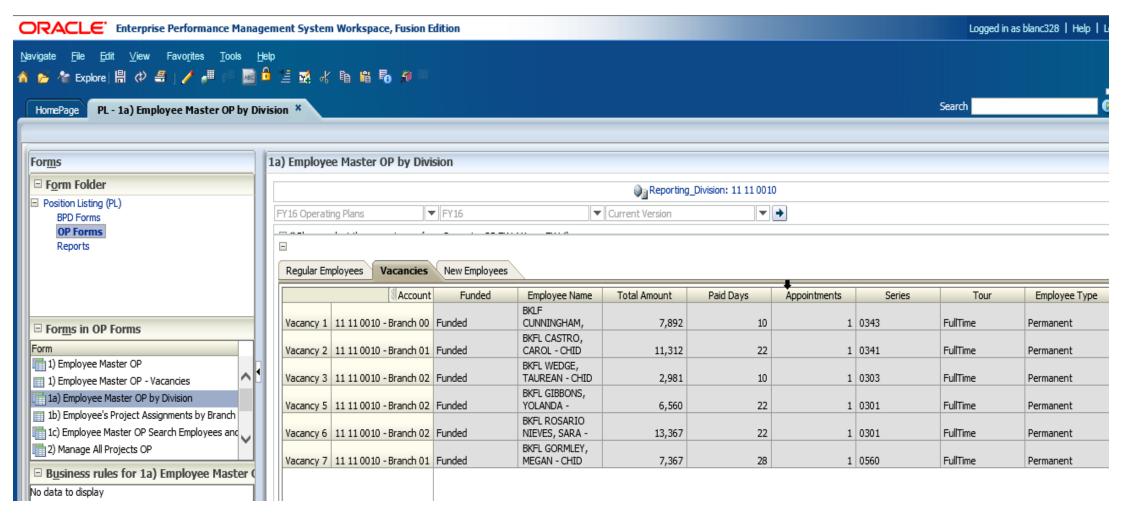
Approved OPs are fed to the Census Bureau's financial management system, where they are recorded as allotments in the General Ledger (GL).

Ongoing Monitoring & Reporting in COBRA & FIAT

COBRA, CBS, and the Financial Investments Analysis Tool (FIAT) provide budget division and mission area budget analysts with variance reports comparing budgetary plans with actual expenses. These reports are a necessary input for monitoring and control of budgets and operating plans during the execution year.



COBRA: Position Listing (PL)



COBRA: Operating Plan (OP)

| 3.02 - OP Input TABS | | | | | | | | | | | | | | |
|--|--------------|--------------|----------------|------------|----------------|---------|---------|---------|---------|---------------|---------|---------|---------|-----------|
| _ | | | | | | | | | | | | | | |
| ⊟ | | | | | | | | | | | | | | |
| FY16 Operating Plans ▼ Current | T 11 | 11 0010_0331 | 000 - Bureau 0 | over 🔻 CC_ | 01 - Estimates | | ₹ → | | | | | | | |
| Review Input Input (Expanded) Search | | | | | | | | | | | | | | |
| aper aper (aper) | | | | | | | | | | | | | | |
| (a) | | FY16 | | | | | | | | | | | | |
| | Time Periods | Oct | Nov | Dec | ↓ Jan | Feb | Mar | Apr | May | Jun 45 700 | Jul | Aug | Sep | YearTotal |
| 11 10 20 00 - FP SENIOR EXECUTIVE SERVICE | CurrentRev | 14,295 | 12,996 | 15,595 | 13,823 | 13,823 | 15,139 | 13,823 | 13,165 | 15,798 | 13,823 | 15,139 | 14,481 | 171,900 |
| 11 10 30 00 - 1131 FP GENERAL SCHEDULE | CurrentRev | 119,459 | 108,888 | 132,613 | 111,232 | 114,051 | 125,113 | 142,626 | 140,921 | 189,075 | 165,442 | 181,195 | 172,859 | 1,703,474 |
| ☐ 11 10 - FULL-TIME PERMANENT | CurrentRev | 133,754 | 121,884 | 148,208 | 125,055 | 127,874 | 140,252 | 156,449 | 154,086 | 204,873 | 179,265 | 196,334 | 187,340 | 1,875,374 |
| 11 51 00 00 - OVERTIME | CurrentRev | 549 | 1,348 | 198 | 60 | 507 | | | | | | | | 2,662 |
| 11 54 00 00 - 0264 CASH AWARDS | CurrentRev | | | 16,658 | 12,768 | | | | | | | | | 29,426 |
| □ 11 33 + 11 50s - Intermittent & Cash Awards | CurrentRev | 549 | 1,348 | 16,856 | 12,828 | 507 | | | | | | | | 32,088 |
| ☐ 11 - Personnel Compensation | CurrentRev | 134,303 | 123,232 | 165,064 | 137,883 | 128,381 | 140,252 | 156,449 | 154,086 | 204,873 | 179,265 | 196,334 | 187,340 | 1,907,462 |
| ☐ Personnel Compensation | CurrentRev | 134,303 | 123,232 | 165,064 | 137,883 | 128,381 | 140,252 | 156,449 | 154,086 | 204,873 | 179,265 | 196,334 | 187,340 | 1,907,462 |
| 12 10 12 01 - 0371 BENEFITS PLAN - FULL | CurrentRev | 38,789 | 35,346 | 42,980 | 36,266 | 37,083 | 40,673 | 45,370 | 44,685 | 59,413 | 51,987 | 56,937 | 54,329 | 543,858 |
| 12 10 12 02 - 0372 BENEFITS PLAN - PARTIAL | CurrentRev | 44 | 108 | 1,348 | 1,026 | 41 | | | | | | | | 2,567 |
| ☐ 12 - Civilian Personnel Benefits | CurrentRev | 38,833 | 35,454 | 44,328 | 37,292 | 37,124 | 40,673 | 45,370 | 44,685 | 59,413 | 51,987 | 56,937 | 54,329 | 546,425 |
| 21 01 00 00 - 2110 COMMON CARRIER | CurrentRev | 1,584 | | | | 331 | | | | | | | | 1,915 |
| 21 02 00 00 - 2120 MILEAGE ALLOWANCE | CurrentRev | 13 | | | | | | | | | | | | 13 |
| 21 03 00 00 - 2130 PER DIEM ALLOWANCE | CurrentRev | 2,477 | 251 | | | 52 | | | | | | | | 2,780 |
| 21 05 00 00 - 2150 COMMERCIAL CAR RENTAL | CurrentRev | 212 | | | | 0 | | | | | | | | 212 |
| 21 07 00 00 - 2170 ESTIMATED TRAVEL | CurrentRev | | | | | | 3,802 | 5,078 | 5,083 | 5,083 | 5,083 | 5,083 | 5,083 | 34,295 |
| 21 08 00 00 - 2190 OTHER TRAVEL | CurrentRev | 1,840 | | | | | | | | | | | | 1,840 |
| 21 11 00 00 - GOV'T TRAVEL TICKET EXPENXE | CurrentRev | 340 | | | | | | | | | | | | 340 |
| ☐ 21 - Travel and Transportation of Persons | CurrentRev | 6,466 | 251 | | | 383 | 3,802 | 5,078 | 5,083 | 5,083 | 5,083 | 5,083 | 5,083 | 41,395 |
| 22 02 00 00 - 2220 OTHER TRANSPORTATION OF THINGS | CurrentRev | | | | | | 120 | | - | | _ | | | 120 |
| □ 22 - Other Transporation | CurrentRev | | | | | | 120 | | | | | | | 120 |
| 23 10 00 00 - 2310 FEDERAL BUILDINGS FUND RENT (GSA) | CurrentRev | | | 56,704 | 56,300 | 28,581 | 32,241 | 28,971 | 28,971 | 28,971 | 28,971 | 28,971 | 28,971 | 347,652 |
| ☐ 23 - Rent, Communications, and Utilities | CurrentRev | | | 56,704 | 56,300 | 28,581 | 32,241 | 28,971 | 28,971 | 28,971 | 28,971 | 28,971 | 28,971 | 347,652 |
| 25 10 04 00 - TRAINING, PRIVATE SECTOR, BUREAU MISSION | CurrentRev | | | - | | 0 | 12,250 | 9,250 | 9,250 | 9,250 | 9,250 | 15,500 | - | 64,750 |
| | CurrentRev | | | | | | 7,500 | | | | | | | 7,500 |
| 25 20 03 00 - 2580 OTHER SERVICES (NON-GOV'T) | CurrentRev | | | | | | 538,506 | 9,000 | | | | | | 547,506 |
| 25 40 00 00 - 2550 OPERATION & MAIN, OF FACILITIES | CurrentRev | | | 9,536 | 4,767 | 6,600 | 7,393 | 4,716 | 4,716 | 4,716 | 4,716 | 4,716 | 4,716 | 56,592 |
| □ 25 - Other Contractual Services | CurrentRev | | | 9,536 | 4,767 | 6,600 | 565,649 | 22,966 | 13,966 | 13,966 | 13,966 | 20,216 | 4,716 | 676,348 |
| 26 01 00 00 - ADMINISTRATIVE, OTHER SUPPLIES | CurrentRev | 870 | | 5,902 | 1,574 | -, | , | 12,000 | , | , | , | | .,. 20 | 20,346 |
| ☐ 26 - Supplies and Materials | CurrentRev | 870 | | 5,902 | 1,574 | | | 12,000 | | | | | | 20,346 |



FINANCIAL AND ADMINISTRATIVE SYSTEMS

Full Menu

CBS Navigation Menu

▲ Applications

Application Search

Census Developed Applications

- - Data Warehouse Census Developed Financial Reports
 - DW Data Warehouse Application
 - Budget and Expenditures
 - DWFM001 Budget and Expenditures Query
- Description Commerce Financial System

News Favorites History Webinar

News

CPCS Users: Please reconcile by COB, 5/25/2017. Sweep will occur after this time.

CBS is Single Sign On. CBS uses your Network password. To change your Network password please go to Enterprise Password Self Service to reset.

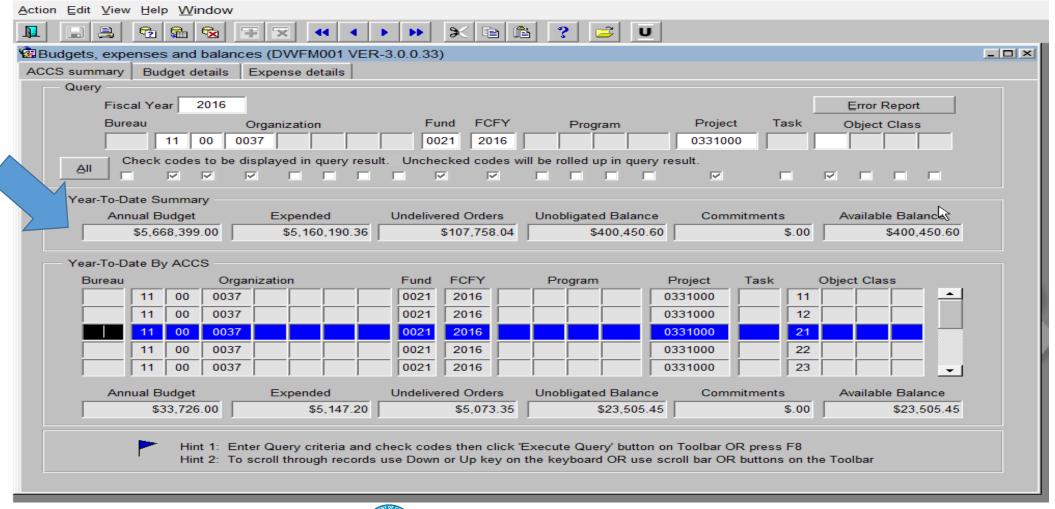
If you have an @ symbol , ' (apostrophe), " (quotation marks), or space in your Network password, you will need to change it in order to access CBS applications.



▶ Reports



■ CBS: Budget, Expenses and Balances





"Vehicle to Savings and Efficiency"

Existing FIAT Functionality

Prebuilt Reports

- FIAT provides a web interface through which users can log in and view a gallery of prebuilt reports.
- These reports can be static OR interactive in nature, and allow users to slice, dice and drill down on the information provided.

User Created Reports

- FIAT provides extensive tools which allow users to create new reports that fit their specific needs
- These reports may contain sophisticated visualizations as well as data, and are easily shared with others.

Sophisticated Analysis

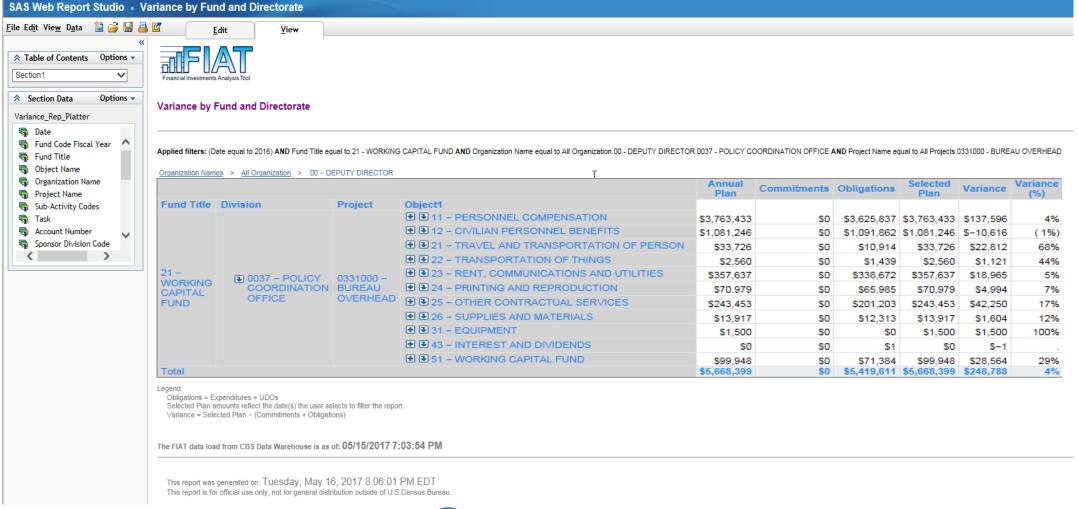
 FIAT is a complete SAS 9.4 BI installation, and exposes complex modeling and forecasting tools to power users.

Continuous Feedback and Inclusion

Current data source is CBS. Plan to integrate COBRA and personnel data in the future.



■ FIAT: Variance Reporting





Census Budget System Recap

Budget Formulation

(BPDs, PLs, OPs)

COBRA

Budget Execution

(Payroll, Travel, Contracts)

CBS

Budget Reporting

(Variances, Analysis & Decision Making)

FIAT



Questions?

