
Device-to-Device System for Public Safety (DDPS)

NATIONAL INSTITUTE OF STANDARDS AND TECHNOLOGY PUBLIC SAFETY INNOVATION ACCELERATOR PROGRAM (PSIAP)

Contact: Dr. Richard C. Lau Chief Scientist & Perspecta Labs Fellow Tel: (732) 898-8476 Email: clau@perspectalabs.com





© 2019 Perspecta Labs

DISCLAIMER

This presentation was produced by guest speaker(s) and presented at the National Institute of Standards and Technology's 2019 Public Safety Broadband Stakeholder Meeting. The contents of this presentation do not necessarily reflect the views or policies of the National Institute of Standards and Technology or the U.S. Government.

Posted with permission

Agenda



Team

Goals and targeted applications Achievements

Service continuity scenario

DDPS software development


DDPS software components Off-network support UE-to-network relay operation support

DDPS demonstration

Indoor testbed setup Outdoor testbed setup Field demo









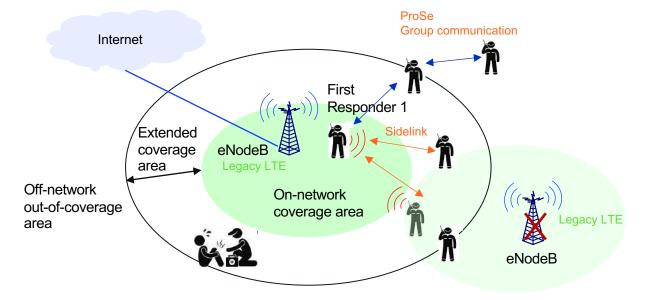
DDPS team

- Perspecta Labs
 - -Richard Lau (Lead)
 - -Members: Stephanie Demers, Eric Becks, Heechang Kim
- EURECOM
 - -Raymond Knopp (Lead)
 - -Panagiotis Matzakos
 - -Mohit Vyas



DDPS scenarios for first responder application

ProSe: Discovery \rightarrow Sidelink data \rightarrow Relay \rightarrow group \rightarrow multiple groups



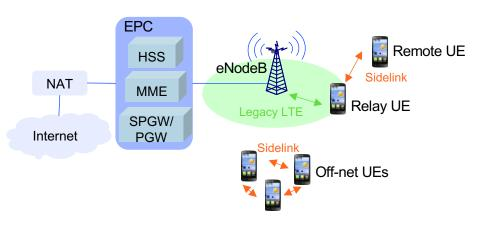
DDPS goals are to build open source platform for ProSe:

- Supports on-net, off-net, and partial coverage
- Demo D2D 1:N (group) and 1:1 (direct) private communications
- Applications: push-to-talk, image transfer, and text message



DDPS achievements (1/2)

- Build a complete ProSe protocol stack in software
 - Extend OpenAirInterface[™] (OAI) implementation to support D2D services on- and off-network based on 3GPP Rel-14 specifications
 - Help create an ecosystem that can ultimately lead to a small form factor platform
- Create test bed and demonstrate a full ProSe network prototype on SDR platform
- Extend OAI code to solve complex service continuity challenges
- Solve open issues related to resource allocation and time synchronization:
 - New scheduling algorithms for autonomous resource allocation to minimize collision probability.
 - Novel multi-antenna-based synchronization techniques to achieve significant improvement in UE autonomous synchronization



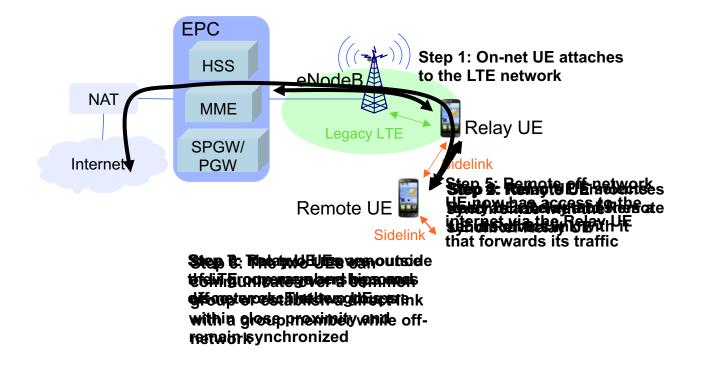


DDPS achievements (2/2)

- D2D software stack implementation in OAI including sidelink channel implementation with:
 - RRC: SIBs 18 and 19, and SidelinkUEInformation handling
 - PDCP: PC5-S and PC5-U traffic for Sidelink
 - MAC: SL-DCH, SL-SCH
 - PHY: PSDCH, PSSCH, PSCCH, SLSS
- Create a Technology Transfer Package
 - Merge DDPS code into the OAI main branch
 - OAI user guide for D2D implementation
 - Explore synergy with other organization of interest
 - Building the code and supporting **Off-net** sidelink scenarios :
 <u>https://gitlab.eurecom.fr/oai/openairinterface5g/blob/LTE-sidelink/d2d_emulator_setup.txt</u>
 - Additional instructions to support **On-net** sidelink scenarios: <u>https://gitlab.eurecom.fr/oai/openairinterface5g/blob/LTE-sidelink/targets/DOCS/D2D-on-net-and-relay-setup-instructions.pdf</u>




Service continuity scenario





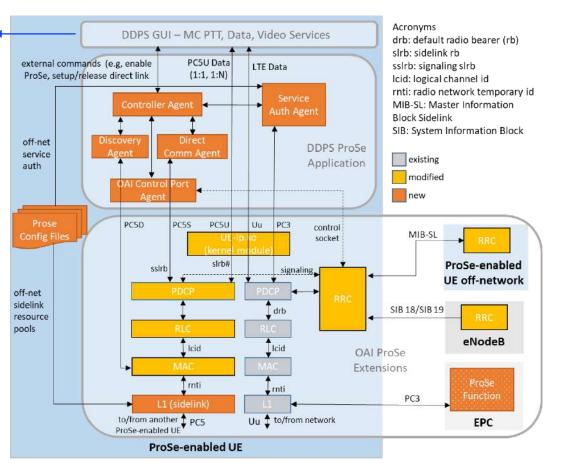






DDPS software components

Control Comm	
Proximity Services Status Information	Enable Prose
9 Basic Information	
Oiscovered Group Members	Create One to-Dire Private Connection
Group: 101 [ALL]	
∼user_id: 5	Create Helay Connection
sd_rstp: 0.0	(Contraction
time_last_discovered: 1559219992	Terminale Balay Connection
user_ld:5	
user_info: 4661	
> Group: 102 (FIRE)	
Discovered Network Relays	
✓ ServiceCode: 200	
∼ relay_idt 5	
announcer_info: 22136	
relay_id: 5	
ad_rarp.0.0	
status_indicator: 1	
time_last_discovered 1559219989	
> One-to-Many Group Connections	
One-to-One Private Connections	
Relay Connection	





Off-network support (1/2)

- Service authorization is done via toggle switch on the UE's GUI for ease of testing/demoing
- Synchronization
 - A SyncRef UE is manually configured as an input command argument for ease of testing/demoing
 - The SyncRef UE transmits Sidelink Synchronization Signal (SLSS) and the MasterInformationBlock-SL (MIB-SL) message on the frequency used for sidelink discovery
 - SLSS and MIB-SL for synchronization in time and frequency have been implemented, as well as the SL-BCH (Sidelink Broadcast Channel) and the Physical Sidelink Broadcast Channel (PSBCH)
- Group member discovery announcement and monitoring implemented
 - Model A Group Member Direct Discovery for Public Safety Use was implemented
 - List of discovered groups and group members are displayed on each UE's DDPS GUI

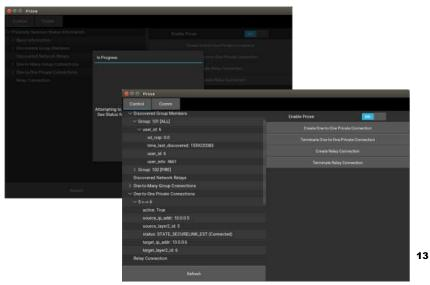




Off-network support (2/2)

- One-to-many group communication
 - A discovered group can be selected on the UE's DDPS GUI to start a 1:N communication with the members of that group over Sidelink Traffic Channel (STCH)
- One-to-one direct communication
 - A discovered group member can be selected on the UE's DDPS GUI and a direct secure link can be established with that group member over the PC5 control plane
 - Once is a secure direct link is established, exchange of traffic over STCH is possible
 - The direct link can be released when not needed anymore

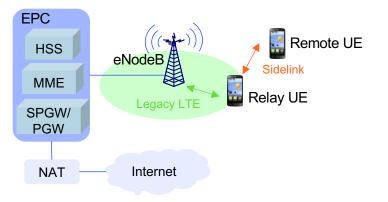


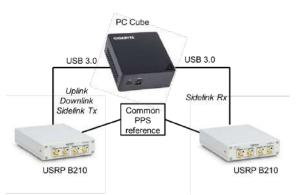




UE-to-network relay operation support (1/2)

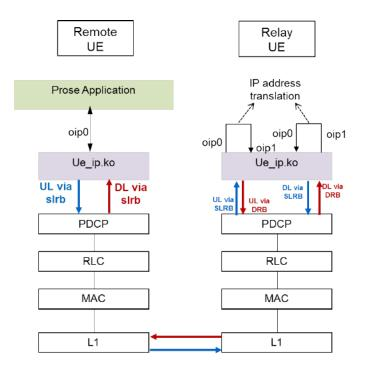
- System information broadcast (SIB)
 - eNodeB was extended to broadcast SIB18 (sidelink comm related resource config info) and SIB19 (sidelink discovery related resource configuration info)
- Relay UE discovery announcement and remote UE monitoring
 - Model A UE-to-Network Relay Discovery procedure was implemented
 - List of discovered relay UEs are displayed on each remote UE's DDPS GUI
- Simultaneous support of LTE and sidelink in Relay UE
 - Two separate USRB B210s are connected to the PC where the relay UE resides. First USRP is used for LTE UL/DL and sidelink tx. Second USRP is used for the sidelink rx






UE-to-network relay operation support (2/2)

- Link setup/release between relay and remote UE
 - A discovered relay UE can be selected on the remote UE's DDPS GUI and a direct secure link can be established with that relay
- Routing extension to support traffic relaying
 - At the relay UE, UL traffic is forwarded from sidelink (oip0) to LTE (oip1) interface based on ip table rules and ue_ip.ko driver extensions. UL traffic is also masked with the oip1 IP address of the relay UE as source IP and transferred to the core network using the relay existing PDN connection.
 - At the relay UE, DL traffic is received at the oip1 interface of the relay UE and recognized as remote UE traffic based on the applied NAT routing rule. Then, it is forwarded to the sidelink interface (oip0) with the original IP address of the remote UE and eventually received at the remote UE.












Indoor RF service continuity testbed

- Indoor RF testbed includes
 - eNodeB connected to a USRP and two antennas
 - UE-to-network relay UE
 - Off-network UE that acts as a remote UE connected to one USRP and two antennas to transmit and receive over the sidelink channel
 - On-network UE that acts as relay UE and attaches to the eNodeB and serves as the source synchRef for the remote UE. It has two USRPs and three antennas to communicate over LTE UL/DL and transmit and receive over sidelink
 - One laptop is used for the EPC (HSS, MME, and S/PGW), which is wired to the eNodeB. The EPC is also connected to a NAT machine



· Used to test and demo successfully the service continuity scenario

Outdoor RF testbed

- Three carts are used for the eNodeB, relay UE, and remote UE respectively
- Each cart consists of the following components:
 - A tub cart, 36" high x 35" wide x 18" deep on 5" locking wheels.
 - SDR electronics, consisting of a laptop computer, one or two B210 SDR transceivers, with optional National Instruments Octoclock and/or analog front end electronics.
 - An (steel) plate for magnetic mount antennas, accommodating two antennas (Wilson 311125 magnetic mount antennas) and a GPS antenna.
 - One or more rechargeable Lithium batteries for "portable" operation
- Used to field demo off-network D2D operation
 perspecta



Schematics

perspecta

577 VZ Analog Front-End Hardware LNA Legacy downlink Rx filter Rx (RF A) Legacy Tx uplink & Sidelink Tx TX (RF A) Rx (RF B) Tx (RF B) T/R PA filter Switch USB3 GPIO 10 MHz Dell Laptop 3.8V PPS TX/Rx Ant Ettus B210 Sidelink Rx Rx (RF A) -Tx (RF A) 230 WH 10 MHz Voltage Rechargeable Rx (RF B) Tx (RF B) Regulation Battery USB3 1 PPS 10 MHz Required Equipment PPS Ettus 230 WH **Optional Equipment** Octoclock Ettus B210 Rechargeable Battery

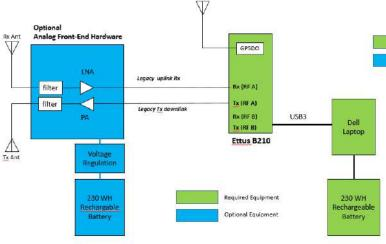
GPS Ant

Rx Ant

Optional

Relay UE Schematic


Remote UE and eNodeB Schematic



GPS Ant

Outdoor field demo

perspecta





Most images sent were received perfectly



At 20 meters distance, one image was received distorted

- 50 PRBs, 0dBm transmit power, sidelink Band 14 used
- Distance between off-net UEs: 5, 10, 15, and 20 meters

Outdoor field demo

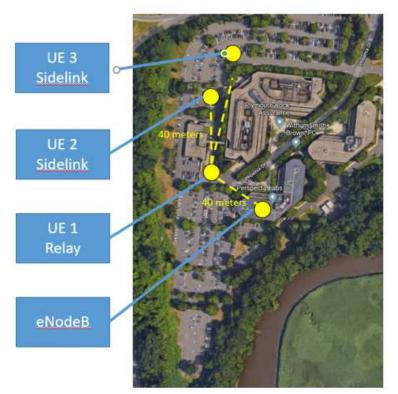
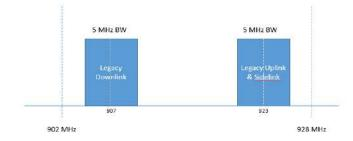




Figure 25: Proposed Service Continuity Test Area

Measured 915 MHz ISM band occupancy





Indoors, 8 dB roof to lab coax loss Mar 7 2019 18:58

> -70 + 8 = -62 dBm Expected Interference Level Measured in lab



Feb 22, 2019

Outdoors Vertical Polarization Butler Building Ground Level

-50 dBm Interference Level Measured at Antenna output

22


Estimated operational distance – ISM interference environment

PRBs, Subcarriers, BW	Power Amplifier, 16 dBm	Power Amplifier, 23 dBm
25, 300, 5 MHz	53.3 dB path loss	60.3 dB path loss
P.1411 distance (meters)	25 meters	40 meters
50, 600, 10 MHz	50.2 dB path loss	57.2 dB path loss
P.1411 distance (meters)	20 meters	34 meters

The above calculation is: Transmit Subcarrier Power (dBm) - -62 dBm, Receiver Subcarrier Power = Allowable Path Loss (dBm)









Conclusion


- Despite standardization, there is no mature LTE D2D when cellular communication fails
- DDPS is an effort to facilitate the development of an LTE D2D ecosystem based on ProSe
- The key DDPS technologies include building a complete ProSe stack for Mission Critical Voice by extending the OAI implementation and solving key related problems
- DDPS testbed demonstrates feasibility of ProSe for first responder applications
- Challenges
 - Synchronization, resource allocation, service continuity
 - Testbed implementation, frequency agility including Band 14 and ISM band
 - Current SDR platform sufficient for demo of ProSe, but more computationally powerful platform and smaller form factor hardware are needed for deployment





Thank you






#PSCR2019

Come back for the

A

Next Session 4:20 PM







DDPS achievements – details (1/2)

- D2D software stack implementation in OAI including sidelink channel implementation with:
 - RRC: SIBs 18 and 19, and SidelinkUEInformation handling
 - PDCP: PC5-S and PC5-U traffic for Sidelink
 - MAC: SL-DCH, SL-SCH
 - PHY: PSDCH, PSSCH, PSCCH, SLSS
- Sidelink synchronization between off-network UEs and between Relay and Remote UEs
- Relay UE support with 2 USRPs (USRP1: LTE UL/DL + sidelink Tx; USRP 2: sidelink Rx)
- · Group members and UE-to-Network relay discovery announcement and monitoring
- Group members registration and authentication
- Creation/Rrelease of direct link between off-net UEs and between Relay and Remote UEs
- D2D 1:N (group) comm and 1:1 (direct) private comm and traffic exchange over group and direct link via GUI, including push-to-talk, image transfer, and text message
- Tested and demoed over cabled and wireless testbed indoor and outdoor

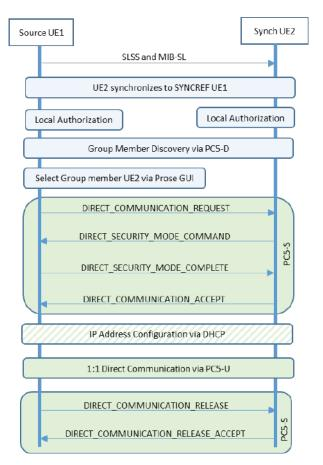


DDPS achievements details (2/2)

- Synchronization study
 - Simulated the VL "Array-Assisted Cross-Ambiguity Function (AACAF)" synchronization algorithm on MatLab for D2D indoor and outdoor environments
 - Compared the performance of multiple synchronization search algorithms including three variants of AACAF and four variants of direct correlation detector, under the variables of frequency offset, Gaussian noise, and pedestrian multipath channel conditions
 - Showed feasibility with respect to stringent SNR and frequency offset
- Resource management study
 - Investigated methods for reducing collision rates for off-net D2D operations
 - Proposed new algorithms and compared performance with the baseline 3GPP D2D resource assignment procedure.
 - Studied two variants of the resource assignment algorithm. Both achieved an improvement of ~25% reduction in collision rate. Further study will compare implementation complexity.

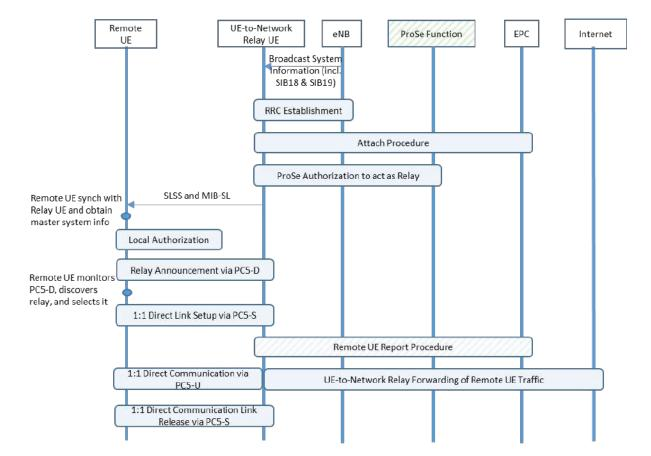


Off-network call flow





Service continuity Ccall flow





OAI RAN and CN additional extensions (in progress)

