### Semantic Conformance Testing Methodology and intial Results for Fingeprint Minutia Encoding

#### Christoph Busch

Fraunhofer IGD / Hochschule Darmstadt, Germany

joint work with:
Dana Hejtmankova, Elham Tabassi, Patrick Grother
Wolfgang Krodel, Lars Neumann, Thimo Ruhland,
Michal Dolezel, Ulrike Korte














# Properties of Finger Minutiae Detectors

### **Encoding the Minutia Format**



When a ISO 19794-2 compliant feature extractor processes a biometric fingerprint image he generates a minutiae template.

We will find the location for the core and for the delta

Christoph Busch


Semantic Conformance Testing

IBPC-2010

and for many other minutiae.

:


### Deficiencies of the Minutia Encoder



Unfortunately sometimes a feature extractor does not detect a landmark and thus relevant information is missing in the minutiae template.


(sandstorm problem)

### Deficiencies of the Minutia Encoder



In other cases a
feature extractor fails to
properly detect a landmark
and thus encodes
the feature at a dis-located
position in the template.
(fata morgana problem)

### Deficiencies of the Minutia Encoder



Furthermore some
feature extractor does
not concentrate to the region
of interest and thus detect
spurious minutiae out of area
or at the border of the imprint
(globalisation problem)

#### Conformance Testing Methodology of Finger Minutiae Detectors

Christoph Busch

**Semantic Conformance Testing** 

IBPC-2010

-

### **Conformance Testing**

Conformance testing is defined in a dedicated standard

- ISO/IEC IS 29109-1 Information technology Conformance testing methodology for biometric data interchange formats defined in ISO/IEC 19794 — Part 1: Generalized conformance testing methodology
- ISO/IEC FDIS 29109-2 Information technology Conformance testing methodology for biometric data interchange formats defined in ISO/IEC 19794 - Part 2: Finger minutiae data
- ISO/IEC 29109-1 formulates the relevant test type "A":
  - ▶ attesting that a unit is generating conformant biometric data interchange records.
  - ▶ in the case of fingerprint data this tests will verify that a unit (e.g. a minutia extraction algorithm) can create finger minutiae data records (templates) from appropriate fingerprint image data.

Christoph Busch

### **Level of Conformance Testing**

#### There are various level of conformance tests:

- Level 1 Basic Data Field Testing:
  - ▶ all data fields exist properly (e.g.in the correct encoding.)
- Level 2 Internal Consistency Testing:
  - ▶ all data fields are filled with meaningful values and the fields are internally consistent.
- Level 3 Semantic Testing:
  - a semantic test to verify that a generated biometric data interchange record is a faithful representation of the initial digital representation.


### **Semantic Conformance Testing**

#### For fingerprint minutiae data

- template consists of automatically generated minutiae (agm)
  - ▶ agm's are encoded by an implementation under test (IUT)
- semantic test to be covered by ISO/IEC 29109-2 AMD1
- semantic conformance is assessed by three rates:
  - ▶ 1.) Test for the sandstorm and the fata morgana problem:
    - Is the for every ground truth minutia (*gtm*) in the vicinity an automatically generated minutia (*agm*) in the template?
  - ▶ 2.) Test for the out-of-area problem (false minutia):
    - How many automatically generated minutiae (*agm*) are placed outside or at the border of a fingerprint area?
  - ▶ 3.) Test for spurious minutiae in the fingerprint area:
    - How many automatically generated minutiae (agm) do not have a mate in the gtm-set

### **Proposed Testing Methodology**

- Sandstorm and fata morgana gtm-test:
  - ightharpoonup The gt-minutiae assertion test yields a first conformance rate  $cr_{\it gtm}$ 
    - indicating the proportion of elements
      in the set of gt-minutiae for which a corresponding minutia exists
      in the set of automatically generated minutiae,
    - such that values can be compared for each data field and differences can be measured.
    - the assertion requires the corresponding minutia to be in the vicinity.



bifurcation detected dislocated as ridge ending

### **Proposed Testing Methodology**

- Sandstorm and fata morgana gtm-test:
  - > An exclusive gt-minutiae assertion test yields a first conformance rate  ${
    m cr}_{qtm}$

$$cr_{gtm} = \frac{\sum_{i=1}^{ngtm} mcs_i}{ngtm}$$

- where *ngtm* is the number of elements in the *gtm* set
- and  $mcs_i$  is the minutia conformance score for the i-th gt-minutia that indicates the similarity between a gtm and the nearest minutia from the automatically generated minutiae set.
- ▶ The mcs is non-zero, if the distance d between the minutiae positions is within the tolerance bounds  $tol_d$ .

### **Proposed Testing Methodology**

Minutia conformance score

$$mcs = \begin{array}{ccc} 0 & & \text{if } d & tol_d \\ 1 & p & \text{otherwise} \end{array}$$

$$tol_d = \frac{W}{4}$$

- ullet where  $oldsymbol{\mathrm{p}}$  is a potential punishment ullet  $oldsymbol{\mathrm{p}}$  ullet ul
  - dissimilarity in angle


$$p = \frac{|_{gtm} - _{agm}| \cdot 0,5}{2}$$


dissimilarity in minutia type


$$p_{t} = \begin{array}{cc} 0,25 & \text{if } t_{gtm} = t_{agm} \\ 0 & \text{otherwise} \end{array}$$

# **Proposed Testing Methodology**

- Out-of-area agm-test:
  - identify the number of outside false minutiae (false minutiae)
  - ▶ an inside-of-area agm-minutiae assertion test is yielding a second conformance rate cr<sub>agm</sub> that is indicating the proportion of elements in the set of agm that are inside or at the borderline of the fingerprint area.







# **Proposed Testing Methodology**

- Inside-of-area agm-test assertion:
  - ightharpoonup second conformance rate  $cr_{agm}$

$$cr_{agm} = \frac{\sum_{i=1}^{nagm} mps_i}{nagm}$$

- ▶ where nagm is the number of elements in the agm set and mps<sub>i</sub> is the minutia position score for the i-th ag-minutia that indicates the homogenious distribution of ag-minutia with respect to the fingerprint area.
- metric will reflect a "punishment" for those agm that are on the borderline or outside the fingerprint area according

0 if agm is outside the fingerprint area mps = 0, 5 if agm is at the borderline


1 otherwise

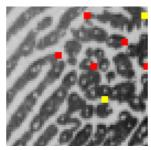
### **Proposed Testing Methodology**

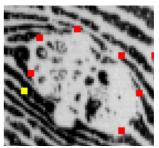
- Spurious agm-test:
  - The set of agm minutiae may contain spurious minutiae that are located in the fingerprint area
    - scars, bent skin, skin disease, dirt, etc.
  - third conformance rate cr<sub>amf</sub>

$$\operatorname{cr}_{amf} = 1 \quad \frac{niagm}{nagm}$$

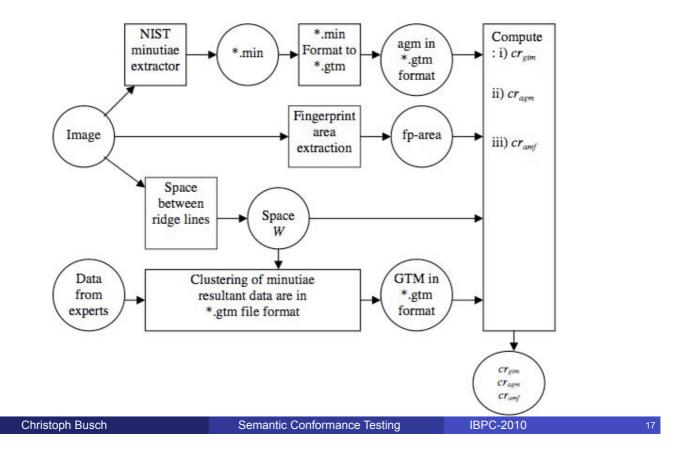
 where niagm is the number of focused agm inside the fingerprint area, which does not correspond to any gtm.







# **Testing Methodology Process Flow**



Composing
Ground Truth Fingerprint Minutiae
Database

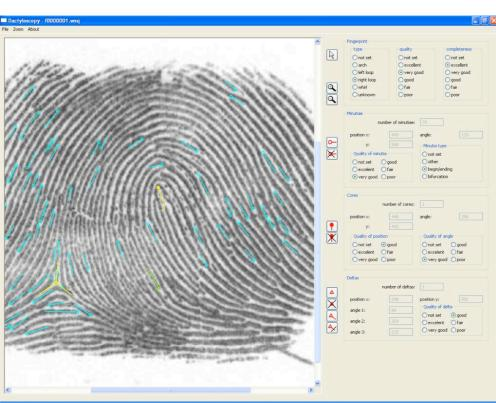
### **Semantic Conformance Testing**

### Challenge for implementing Semantic Testing:

- What is the "real minutia coordinate"?
- need for ground truth database (gtd) with minutiae data
  - need for public available fingerprint image data that is not restricted by privacy regulations
    - NIST special databases:
       SD14 rolled data and mostly ink with few live scanned images
       SD29 flat data /plain impression but all ink
  - need for dactyloscopic experts that define the truth!
    - Germany: Federal Criminal Police Office (BKA)
    - Australia: CrimeTrac (Andrew Wall)
    - Czech Republic: Criminalistic institute Prague
    - further volunteers?

# Graphical User Interface

#### Ground Truth Minutia - GUI



### Composing a Ground Truth Database

#### Ground Truth Minutia - data records

Data fields in italics are defined in correspondance to ISO 19794-2:2005

Data field	Description		
Pattern type	1st Level classification according to the following Classification		
	Codes: A = Arch; L = Left Loop; R = Right Loop; W = Whir		
	U = Unknown.		
Sample quality level	The level of difficulty to analyze the fingerprint is assessed as		
	sample quality level according NFIQ[2] ranging from 1 "excel-		
	lent", 2 "very good", 3 "good", 4 "fair" down to 5 "poor".		
Sample completeness level	The level of completeness of the finger pattern.		
Minutia type	The type can be ridge ending, ridge bifurcation or other (unde-		
	termined).		
Minutia Position	The coordinates of the minutia (horizontal X and vertical Y).		
Minutia Angle	Absolute angle of the minutia.		
Minutia Quality	The quality figure for both position and angle.		
Number of Cores	The number of core points represented.		
Core Position	The coordinates of the core.		
Core Position Quality	The quality (accuracy) figure.		
Core Angle	The angle of the core is recorded.		
Core Angle Quality	The quality (accuracy) figure.		
Number of Deltas	The number of delta points represented.		
Delta Position	The coordinates of the delta.		
Delta Angle	The three angle attributes of the delta.		
Delta Quality	The quality figure for both position and angle.		

### Composing a Ground Truth Database

#### **Database Segments**

- GTD-1: NIST SD14/SD29 selection
  - progress at BKA operation
    - Team of 11 dactyloscopic experts working partime on the Ground Truth Database
    - Approx. 1500 fingerprint images with 3 opinions as of January 15, 2010
- GTD-2: Latent fingerprints from crime scenes
  - operation to be started in April 2010
  - based on ELFT-EFS latent data
- GTD-3: Live prints
  - preparation work

#### Benefit of a Ground Truth Minutiae Database

Christoph Busch

**Semantic Conformance Testing** 

IBPC-2010

25

### Benefit of a Ground Truth Database

#### Database can serve for many purposes

- providing the ground for development of a semantic conformance test methodology
- providing the ground for semantic conformance tests according ISO 29109-2 AMD1
- providing the ground for development and calibration of fingerprint image sample quality metrics
  - NFIQ2-development and training
- providing the ground for dactyloscopic training software

**Technical Challenges** 

Christoph Busch

Semantic Conformance Testing

IBPC-2010

25

# **Technical Challenges**

Strong impact on conformance rate by two factors


- minutiae clustering method
- fingerprint area definition

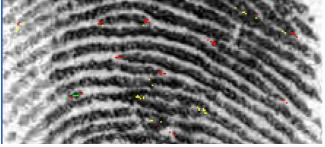
# **Technical Challenges**

### **Clustering Minutiae Data**

- Fusion of expert markup is a non-trivial taks
  - ▶ the number of clusters (minutiae) is unkown
  - the number of experts contributing to one clusteris also unkown.







Christoph Busch

Semantic Conformance Testing

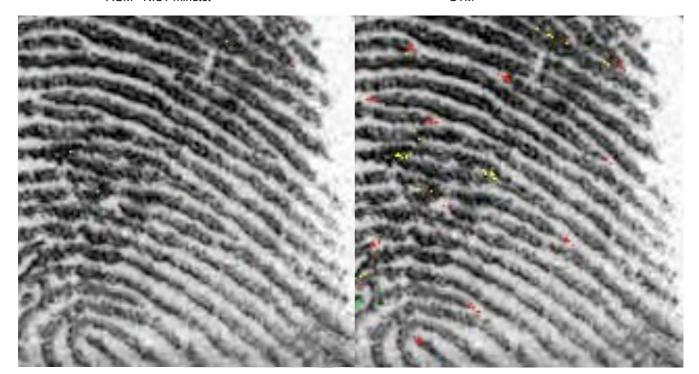
IBPC-2010

27

# **Clustering Minutiae Data**

### Automated Generated Minutia vs. Ground Truth Minutia

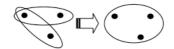
AGM - NIST mindtct GTM

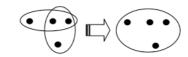


### **Clustering Minutiae Data**

#### Identify cluster members

- Minutiae pairs, where:
  - ▶ Each minutiae has been placed by different expert.
  - ▶ The distance between minutiae is less or equal than W/2 (minutiae inside a circle with radius W/4).
- Triplets from minutiae pairs, where:
  - ▶ Pairs have one same (joint) minutiae + prev. cond.
  - Until n-tuples (n is number of experts).





# **Clustering Minutiae Data**

### Identify consensus

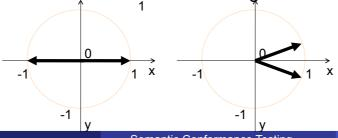
• Average position  $X_{GTM}=rac{\sum_{i=1}^{ngtm}x_i}{ngtm}, \ Y_{GTM}=rac{\sum_{i=1}^{ngtm}y_i}{ngtm}$ 







- Average type UNKOWN, if less than 2/3 consensus
- Average angle
  - ▶ Conversion of angles into coordinates.
  - ▶ Computation of average coordinates.
    - Less than 1/3 of length means UNKNOWN.
  - Conversion of coordinates into angle.




### **Clustering Minutiae Data**

### Identifying Reliable Minutiae Clusters


 How many experts identified this minutiae and how confident are they (quality of minutiae)?

$$q_{cl} = \frac{\sum_{i=1}^{ncl} q_i}{nexp}$$


• where  $q_i$  is the minutiauality of the *i*-th minutia in the cluster, ncl is the number of minutia in that cluster and nexp is number of experts processing this image.



gtm from 11 experts



All cluster centers

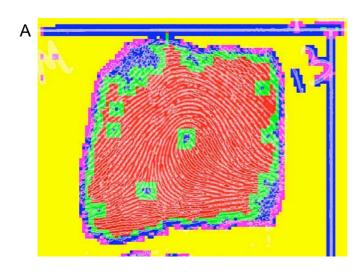


Most reliable cluster centers

### **Fingerprint Area Detection**

#### Currently semi-automatic procedure

- A) segmentation according area quality of mindtct
- B) segmentation based on block-based gabor filter response
  - ▶ Shen et al. Quality Measures of Fingerprint Images
  - Alonso-Fernandez et al. An Enhanced Gabor Filter-Based Segmentation Algorithm for Fingerprint Recognition Systems

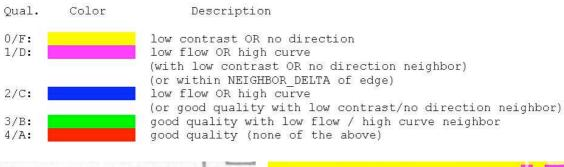





# Fingerprint Area Detection

### Currently semi-automatic procedure

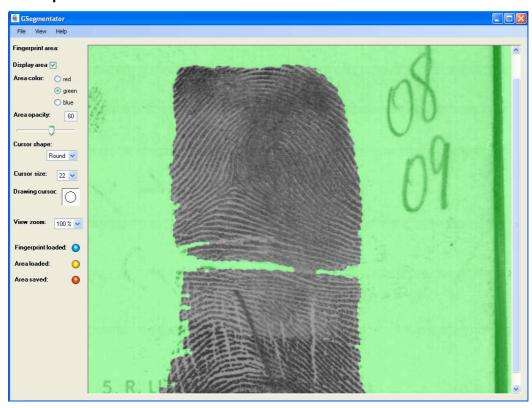
segmentation according area quality of mindtct





### **Fingerprint Area Detection**

### Manual inspection



#### **Organisation Challenges**

### Challenges for the Ground Truth Database

#### Issues

- Synchronize work with progress of ISO 29109-2 AMD1
- Ground-Truth Database (gtd)
  - Identify more institutions from various dactyloscopic cultures contributing to the entire set
  - Keep the ground truth data confidential
    - NDAs with contributing institutions
    - The public fraction should contain approx. 30 percent of the total data and will be available in the public domain.
    - The sequester fraction will be provided under strong restriction to testing institution only
  - ▶ ISO/IEC JTC1 SC37 WG3 need to establish a procedure to autorize testing institution to receive a copy of the sequester database.

#### **Initial Test Results**

Christoph Busch

Semantic Conformance Testing

IBPC-2010

37

### **Test Results**

#### Results BIOSIG 2009

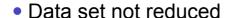
- 17 images, max 11 experts each
- average ngtm: 59
- average *agm*: 100 (for NIST mindtct)

conformance rates	Cr <sub>gtm</sub>	Cr <sub>agm</sub>	Cr <sub>amf</sub>
average	0,353	0,885	0,662
std. deviation	0,179	0,066	0,178

### **Test Results**

#### Results BioKey 2010

- Available ground truth data approx. 1000 images
- Dependency of the database
  - ightharpoonup cr = f(minutiae-extractor, db, ct-methodology)
- Data set reduced (filtered) in cases
  - when less then 3 experts markups were available
  - where images showed archive artifacts
  - with two imprints in the image



- where images showed second phalanx
  - second phalanx is considered as part of the fingerprint area





### **Test Results**

#### Results BioKeyS 2010

- 3 experts opinions each for 975 images (733 used)
  - ▶ SD14: 486 images / SD29: 247 images
- SD14 average ngtm: 76 (min 7 / max 174)
- SD14 average *agm*: 201 (min 87 / max 366) (NIST mindtct)

conformance rates	Cr <sub>gtm</sub>	Cr <sub>agm</sub>	Cr <sub>amf</sub>
average	0,464	0,857	0,645
std. deviation	0,092	0,063	0,123

 Generating this result was kindly supported by the German BSI under the BioKeyS-Pilot-DB project

### Open Issues

#### Other deficiencies of extractors

- How to deal with Failure-to-eXtract
  - ▶ contribution with a cr=0

### Respecting the minutia type

• if minutia type is "other" we should not analyze the orientation

Christoph Busch

Semantic Conformance Testing

**IBPC-2010** 

41

### Conclusion

- Conformance testing essential step in system selection
- Semantic conformance testing requires ground truth data
- Further datyloscopic experts groups welcome
- Testing methodology under development
  - fusion of conformance rates
  - thresholds for the conformance rate
- Further data segments addressed soon

### **Further Information**

#### on Semantic Conformance Testing

- On March 5, at 11:30 a session on fingerprint feature markup and testing will be held.
  - This workshop will discuss work in this area, interoperability, reference datasets, and the possibilities for semantic conformance testing.
- Publications:
  - ▶ C. Busch, D. Lodrova, E. Tabassi, W. Krodel: "Semantic Conformance Testing for Finger Minutiae Data", in Proceedings of the IEEE International Workshop on Security and Communication Networks (IWSCN), Trondheim, ISBN 978-82-997105-1-0, pages 17-23, (2009)
  - D. Lodrova, C. Busch, E. Tabassi, W. Krodel, M. Drahansky: "Semantic Conformance Testing Methodology for Finger Minutiae Data", in Proceedings BIOSIG 2009, (2009)
- Website with information on the topic
  - http://www.igd.fraunhofer.de/~busch/gtd

Christoph Busch Semantic Conformance Testing IBPC-2010 45

Thank you for your attention and many thanks to the dactyoloscopic experts contributing to the ground truth database

# Contact



Prof. Dr. Christoph Busch

Department Security Technology Fraunhoferstrasse 5
64283 Darmstadt, Germany
Phone: +49-6151-155-536
christoph.busch@igd.fraunhofer.de
www.igd.fraunhofer.de/~busch