In vain have you acquired knowledge if you have not imparted it to others. Deuteronomy Rabbah, (c.900, commentary on the Book of Deuteronomy)

In today's environment, hoarding knowledge ultimately erodes your power. If you know something very important, the way to get power is by actually sharing

it. Joseph L. Badaracco, *1948, professor of Business ethics at Harvard Business School

Effective On the Job Training

Desire + Knowledge +Tools

Share your knowledge.
It's a way to achieve immortality.

Dalai I ama

Dalai Lama (1357-1419, high lama of Tibetan Buddhism) Often, we are too slow to recognize how much and in what ways we can assist each other through sharing expertise and knowledge.

Owen Arthur, *1949, Barbadian politician

2017 04 20

Design and Implementation of OJT

Analysis

Needs Assessment

Who is the Audience?

- Staff who need OJT
- Management who wants to verify progress and competency

What is the overall expected outcome of the session (big picture)?

What are the constraints? Is there a budget? How much time do we have? Analyze the tasks involved!

Is there a curriculum or PLAN for 2017 all tasks and procedures fign and Implementation of OJT

When

- During probation
- During orientation
- When implementing a new procedure or measurement area
- When refresher training is need or updates occur

_	 _	 	_	_	_	_	

Design

Establish Learning Objectives – Bloom's Taxonomy

Break procedures down to the level of observable tasks and steps

Evaluate and Select "Best" Delivery (Teaching Methods) and Techniques (Activities)


Evaluate – what is "best" approach to meet objectives? (Assessment)

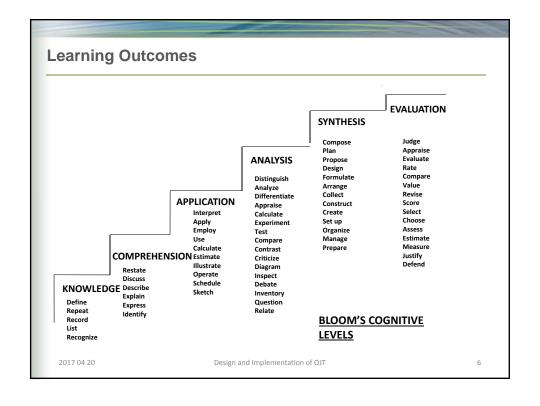
What knowledge and skills are critical for staff? Plan? Curriculum?

What can be taught best as OJT? Task Break Down Methods

2017 04 20

Design and Implementation of OJT





Learning Objectives

Definition: A statement in specific and measurable terms that describes what the learner will know or be able to do as a result of engaging in a learning activity.

- 1. Must be learner centered
- Select a ______ for performing the task (action).
 Determine if the *verb* you have chosen best describes the type of behavior that the learners need to display after training (see <u>Bloom's Taxonomy</u>).
- 3. Under what conditions (resources) must the task be performed?
- 4. Determine to what standards (quality) the task must be performed.

Example:

 Using the presented procedure, you will accurately <u>list</u> at least three characteristics that are required in the uncertainty analysis and reporting process.

2017 04 20

Design and Implementation of OJT

7

VERBS..... Avoid generic "Know" and "Understand"

Know

 describe, identify, recall, arrange, define, duplicate, label, list, memorize, name, order, recognize, reproduce state.

Comprehend

 comprehend, give example, classify, describe, discuss, explain, express, identify, indicate, locate, recognize, report, restate, review, select, translate,

Apply

 apply, change, construct, compute, choose, demonstrate, dramatize, employ, illustrate, interpret, operate, practice, schedule, sketch, solve, use, write.

Analyze

 analyze, break down, relate, appraise, calculate, categorize, compare, contrast, criticize, differentiate, discriminate, distinguish, examine, experiment, question, make inferences, find evidence, test.

Synthesize

 summarize, arrange, combine, categorize, assemble, collect, compose, construct, create, design, develop, formulate, manage, organize, plan, prepare, propose, set up, write.

Evaluate

appraise, interpret, argue, assess, attach, compare, defend, estimate, judge, predict, rate, core, select, support, value, evaluate, prove, deduct.

2017 04 20

Design and Implementation of OJT

Learning Objectives

Elements:

- 1. Learner centered
- 2. Verb (action)
- 3. Conditions (resources)
- 4. Standards (quality)



2017 04 20

Design and Implementation of OJT

10

Activity – What do you want (your employee) to know or do? Is there an SOP or EPO to follow?



Example VERBS:

- Read (the SOP or EPO)
- Pour (water)
- Demonstrate (for another staff or manager)
- Evaluate (against tolerance)
- Read (a meniscus)
- Measure (temperature)
- Measure (weight)
- Calculate (volume)
- Calculate (density)
- Evaluate (ID)
- Test (coefficient of cubical expansion)
- Identify (material)
- Assess design (vs specifications)

2017 04 20

Design and Implementation of OJT

Activity – What do you want (your employee) to know or do?

At the end of this session, you will be able to:



Reminder:

- 1. Learner centered ☑
- 2. Verb (action)
- 3. Conditions (resources)
- 4. Standards (quality)

2017 04 20

Design and Implementation of OJT


12

Alignment is Critical. Best Methods are Critical.

Learning Outcome	Instructional Method (Activity)	Assessment Method And Feedback			
Participants will be	Reading?	Quiz?			
able to use the	Video?	Q&A?			
references provided in this lecture, to	Lecture?	Observations?			
successfully Perform	Demonstration?	Essay?			
this SOP/EPO	Perform?				
Measurement SKILL	Read, Demonstrate, Observe, Independent	??			
Measurement SKILL	SO DO TO	??			

2017 04 20

Design and Implementation of $\ensuremath{\mathsf{OJT}}$



Develop Materials for SKILLS Training

Develop Content (PowerPoint slides??? Checklist???)

- Document objectives and expectations
- Develop a skills checklist for observations
- Student handouts
- Case studies, resources, props, logistics for hands-on
- Additional learning tools and aids

Evaluate and assess - will it achieve objectives?

Convert technical content (e.g., an EPO or an SOP) - difficult? Easy?

Two more models 4-step Skills Method SO-DO-TO

2017 04 20

Design and Implementation of OJT

mplement

Logistics - based on location

Facility

Equipment & standards – maintenance, updating, shipping

Presenting or facilitating the OJT– mentor/trainer development (key Knowledge, Skill, Attitude: KSA)

- Know the technical content (latest and greatest) OR __
- Be able to develop objectives, select strategies
- Be able to present and interact effectively and provide feedback (positive and corrective)
- Focus on objectives
- Care
- Patience

2017 04 20

Design and Implementation of OJT

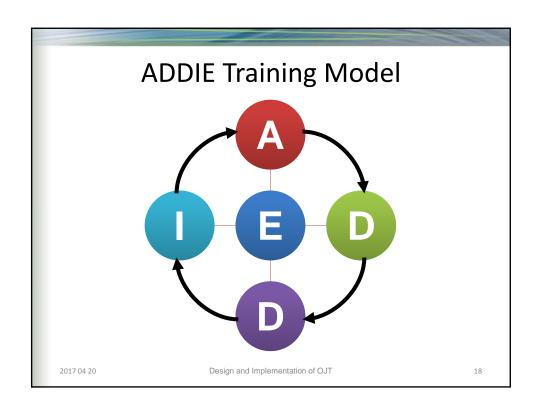
16

Evaluate

- Evaluate all steps in the ADDIE processes
- Evaluate learning at all stages (student assessments)
- Conduct Evaluation of OJT Facilitator and Content

2017 04 20

Design and Implementation of OJT



OJT Resource job aids

Skill Assessment – *think* through the tasks Task Break-down

4-Step Process for OJT

See One, Do One, Teach One

OJT Planning and Documentation – document the plan, document the observations, provide feedback, maintain evidence

More information: NCSLI Recommended Practice 17

2017 04 20

Design and Implementation of $\ensuremath{\mathsf{OJT}}$

4-Step Skills Training Method

- 1. Prepare the worker.
- 2. Demonstrate and Explain the operation.
- 3. Give the learner Practice.
- 4. Follow up.

2017 04 20

Design and Implementation of OJT

20

See One, Do One, Teach One (3 steps ---- over time)

See One (Step 2 in the 4 step process)

Do One (Step 3 in the 4 step process)

Teach One (Taking it a step further!!!) – the critical concept is that "you only really learn something once you have to teach others"

2017 04 20

Design and Implementation of OJT