

# Standards for Quantitative CT and PET Imaging

Lisa R. Karam, Ph.D.
Chief, Ionizing Radiation Division
NIST



Do you see it? What is it? Where is it?
Has it changed? What's it up to?
Just how much radiation do I have to get???

Quantitative imaging needed for treatment planning, patient evaluation, drug development, clinical trials







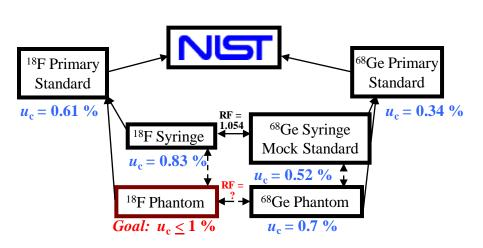
### NIST's Response

### National Institute of Standards and Technology

U.S. Department of Commerce

- Small (cm) devices, usable for calibrating medical CT
- Measurement traceability of radioactivity for instrument calibrations
  - New National standards, different geometries
  - Developing anthropomorphic phantoms





## National Institute of

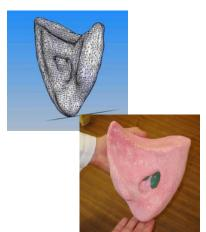
Standards and Technology

U.S. Department of Commerce

- Redesigned CT phantom\* (looking to evaluate in clinical trial using CT)
- Assessment of dose calibrators in clinical setting\*\*
- Anthropomorphic phantoms for PET and CT to establish a "virtual calibration phantom library" \* \* \*









### NST Collaboration Opportunities

### National Institute of Standards and Technology

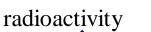
U.S. Department of Commerce

- Planned expansion (DXA, PET/MRI, personalized nuclear medicine, and change analysis)
- Interactions with other agencies and stakeholders to address clinical needs (FDA, NIH, NCI, CIRMS)



- Guest researcher opportunities (visiting scientist)
- Technical discussions, combined "problem solving"
- Cooperative research ("CRADA")
- Measurement traceability and SRMs in-place
- Planned acquisition of PET/CT scanner
- Long-standing international interactions







contrast





"closing the loop"



#### For further information contact:

Lisa Karam, Ionizing Radiation Division

Physics Laboratory, NIST

100 Bureau Dr. MS 8460

Gaithersburg, MD 20899-8460

301-975-5561 (tel.)

301-869-7682 (Fax)

lisa.karam@nist.gov

http://physics.nist.gov/Divisions/Div846/div846.html