1	
2	NIST Special Publication 1108R3
3	
4	
5	NIST Framework and Roadmap for
6	Smart Grid Interoperability
7	Standards,
8	Release 3.0
9	
10	Smart Grid and Cyber-Physical Systems Program Office
11	and Energy and Environment Division,
12 13	Engineering Laboratory
13 14	in collaboration with
15	Physical Measurement Laboratory
16	and
17	Information Technology Laboratory
18	
19	
20	NGT National Institute of Standards and Technology • U.S. Department of Commerce
21	

22	NIST Special Publication 1108R3
23	
24	
25	NIST Framework and Roadmap for
26	Smart Grid Interoperability
27	Standards,
28	Release 3.0
29	
30	Smart Grid and Cyber-Physical Systems Program Office
31	and Energy and Environment Division,
32	Engineering Laboratory
33	
34	in collaboration with
35 36	Physical Measurement Laboratory and
30	Information Technology Laboratory
38	Information Teenhology Laboratory
39	
40	
41 42	
43	May 2014
44	
45	UT OF Q
46 47	Sarment of company
48	
49	
50	to states of anti-
51 52	U.S. Department of Commerce
53	Penny Pritzker, Secretary
54	
55 56	National Institute of Standards and Technology Patrick D. Gallagher,
57	Acting Deputy Secretary of Commerce,
58	and Director of NIST

Table of Contents

60 61		ve Summary
62	1.1.	Overview and Background
63	1.2.	Use of this Framework
64	1.3.	Key Concepts
65	1.3	.1. Definitions
66	1.3	.2. Applications and Requirements: Nine Priority Areas
67	1.4.	Framework Content Overview
68	2. Sn	nart Grid Visions
69	2.1.	Overview of Smart Grid: Definitions, Costs, Benefits, and Standards
70	2.2.	Importance to National Energy Policy Goals
71	2.3.	International Smart Grid Standards
72	2.4.	International Efforts to Align Architectures
73	2.5.	Key AttributesStandards and Conformance
74	3. Sn	nart Grid Interoperability Panel (SGIP 50
75	3.1.	Overview
76	3.2.	Pre-SGIP: 2008 and 2009 50
77	3.3.	SGIP, the Public-Private Partnership: 2010 - 2012
78	3.4.	SGIP, the Industry-Led Non-Profit Organization: 2013 - Ongoing
79	3.5.	SGIP Catalog of Standards
80	4. St	andards Identified for Implementation
81	4.1.	Guiding Principles and Process Used for Identifying Interoperability Standards
82	4.2.	Overview of the Standards Identification Process
83	4.3.	Current List of Standards Identified by NIST
84	4.4.	Process of Future Smart Grid Standards Identification
85	5. Aı	chitectural Framework
86	5.1.	Introduction
87	5.2.	Architectural Goals for the Smart Grid
88	5.3.	Smart Grid Architecture Methodology
89	5.3	.1. Overview – Conceptual Domain Model
90	5.3	.2. Description of Smart Grid Architecture Methodology (SGAM)

91 92	5.3.3. Description of Legacy Logical Application Types within the Context of the Conceptual Domains	146
93	5.4. Use Cases	
94	5.5. Ongoing Work of the Smart Grid Architecture Committee (SGAC)	
95	5.5.1. Conceptual Business Services	151
96	5.5.2. Architecture Development Working Party	152
97	5.5.3. Standards Review by the SGAC	153
98	6. Cybersecurity Strategy	156
99	6.1. Cybersecurity in the Smart Grid	156
100	6.2. NIST's Role in Smart Grid Cybersecurity	158
101	6.3. Progress to Date	160
102 103	6.3.1. Release of National Institute of Standards and Technology Interagency Report (NISTIR) 7628 and Companion Documents	
104	6.3.2. Standards Reviews	162
105	6.3.3. Risk Management Framework	162
106	6.3.4. Cyber-Physical System Research	163
107	6.3.5. Advanced Meter Upgradeability Test Guidance	164
108	6.4. Future Activities	164
109	7. Framework for Smart Grid Interoperability Testing and Certification	166
110	7.1. NIST Role in Smart Grid Testing and Certification	166
111	7.2. NIST-Initiated Efforts Supporting the Framework Development	166
112	7.2.1. Testing and Certification Framework Development Guide	167
113	7.2.2. Assessment of Existing Smart Grid Standards Testing Programs	168
114	7.3. SGTCC Framework Development Activities	169
115	7.3.1. Interoperability Process Reference Manual (IPRM)	170
116	7.4. SGTCC Progress since Framework 2.0	173
117	7.4.1. IPRM Version 2	173
118	7.4.2. Engagement with ITCAs, Labs, Certifiers, and Accreditors	174
119	7.4.3. SGTCC Input for SGIP CoS Review	176
120	7.5. Current Smart Grid Testing Initiatives	177
121	7.5.1. Prioritization of Test Programs – Gaps/Opportunities	177
122	7.5.2. Outreach	178
123	7.6. Future Directions	179
124	7.6.1. Incubation of New Testing Initiatives via Priority Action Plans	179
125	7.6.2. Catalog of Test Programs	179

126	7.6.3. IPRM Version 3	
127	7.6.4. International Engagement	
128	8. Cross-Cutting and Future Issues	
129	8.1. Introduction	
130	8.1.1. Electromagnetic Disturbances and Interference	
131	8.1.2. Definitions of Reliability and Resiliency of the Grid	
132 133	8.1.3. Implementability, Safety, Reliability, Resiliency, and Impact of Framework Standards	
134	8.1.4. The Smart Grid Community Effort to Further Define R&D Needs	191
135	8.2. Framework Updates	
136	Appendix A: List of Acronyms and Abbreviations	193
137	Appendix B: Specific Domain Diagrams	
138	Appendix C: Smart Grid Service Orientation and Ontology	221
139	Appendix D: SGIP Committees, Domain Expert Working Groups (DEWGs), and	Priority Action
140	Plans (PAPs)	233

141	
142	
143	DISCLAIMER
144	
145 146 147 148 149	This document (including any preliminary discussion drafts) has been prepared by the National Institute of Standards and Technology (NIST) and describes standards research coordination activities in support of its mandate under the Energy Independence and Security Act of 2007 (EISA) and its smart grid standards and technology research program.
149 150 151 152 153	Certain commercial entities, equipment, or materials may be identified in this document in order to describe a concept adequately. Such identification is not intended to imply recommendation or endorsement by the National Institute of Standards and Technology, nor is it intended to imply that these entities, materials, or equipment are necessarily the best available for the purpose.

Executive Summary 156

157 Background

- 158 Since the release of the last edition of the NIST Smart Grid Framework and Roadmap for
- 159 Interoperability Standards (Release 2.0), in February 2012, advances in smart grid infrastructure
- have been implemented. Examples include the widespread deployment of wireless-160
- 161 communication power meters, the availability of customer energy usage data through the Green
- Button initiative, remote sensing for determining real-time transmission and distribution status, 162
- and protocols for electric vehicle charging, supported by standards development across the entire 163
- 164 smart grid arena. This release updates NIST's ongoing efforts to facilitate and coordinate smart
- 165 grid interoperability standards development and smart grid-related measurement science and
- 166 technology, including the evolving and continuing NIST relationship with the Smart Grid
- 167 Interoperability Panel (SGIP).
- 168 A list of acronyms and abbreviations appears in Appendix A.
- 169 Congress and the Administration have outlined a vision for the smart grid and have laid the
- 170 policy foundation upon which it is being built. The Energy Independence and Security Act of
- 2007 (EISA) made it the policy of the United States to modernize the nation's electricity 171
- 172 transmission and distribution system to create a smart electric grid.¹ The American Recovery and
- 173 Reinvestment Act of 2009 (ARRA) accelerated the development of smart grid technologies,
- 174 investing \$4.5 billion for electricity delivery and energy reliability activities to modernize the
- 175 electric grid and implement demonstration and deployment programs (as authorized under Title
- XIII of EISA).^{2 3} President Obama, in his 2011 and 2012 State of the Union Addresses, reiterated 176
- his vision for a clean energy economy,⁴ and he underscored the Administration's commitment in 177 the "Blueprint for a Secure Energy Future."⁵ In June 2011 and February 2013, the White House
- 178
- 179 released reports by the Cabinet-level National Science and Technology Council (NSTC) entitled

¹ Energy Independence and Security Act of 2007 [Public Law No: 110-140].

² The White House, "American Recovery and Reinvestment Act: Moving America Toward a Clean Energy Future." Feb. 17, 2009. See http://www.whitehouse.gov/assets/documents/Recovery Act Energy 2-17.pdf

³ "Economic Impact of Recovery Act Investments in the Smart Grid", April 2013. See http://www.smartgrid.gov/sites/default/files/doc/files/Smart%20Grid%20Economic%20Impact%20Report.pdf

⁴ The White House, Office of the Press Secretary, "Remarks by the President in State of the Union Address." January 25, 2011 and January 24, 2012. See http://www.whitehouse.gov/the-press-office/2011/01/25/remarkspresident-state-union-address and http://www.whitehouse.gov/the-press-office/2012/01/24/remarks-president-stateunion-address

⁵ The White House, "Blueprint for a Secure Energy Future." March 30, 2011. See http://www.whitehouse.gov/sites/default/files/blueprint_secure_energy_future.pdf

- 180 "A Policy Framework for the 21st Century Grid: Enabling Our Secure Energy Future" and "A
- 181 Policy Framework for the 21st Century Grid: A Progress Report."⁶
- 182 Several recent reports from the Department of Energy (DOE) and the Federal Energy Regulatory
- 183 Commission (FERC) further document the progress, with specific mention of the positive role
- 184 played by the National Institute of Standards and Technology and the Smart Grid Interoperability
- 185 Panel. DOE released reports in May 2013 ("Economic Impact of Recovery Act Investments in
- 186 Smart Grid"⁷) and October 2013 ("Smart Grid Investment Grant, Progress Report II⁸). A report
- 187 from FERC, "Assessment of Demand Respond & Advanced Metering, Staff Report," was also
- 188 released in October 2013.⁹
- 189 The advanced power grid is relevant to a number of scientific and technological topics. These
- 190 include power quality, reliability, and resilience; widespread integration of grid-tied renewables
- along with attendant large-scale storage; widespread deployment of grid sensors; and secure
- 192 cyber-based communication within the grid. The smart grid will also ameliorate climate change
- through the reduction of energy waste in homes, businesses, and factories, and the
- accommodation of millions of electric vehicles (EVs) through innovative approaches to battery
- 195 charging.^{10 11}
- 196 The federal government maintains an effort to facilitate development and deployment of a secure
- 197 cyber-physical electric power grid.¹² In his 2013 State of the Union address, the president
- ¹⁹⁸ indicated that more attention must be paid to the cyber security of the national power grid.¹³
- 199 Two documents relating to critical infrastructure protection, Executive Order 13636 (*Improving*
- 200 Critical Infrastructure Cybersecurity) and Presidential Policy Directive (PPD)-21(Critical
- 201 Infrastructure Security and Resilience), were signed by the president in February 2013, and these
- 202 documents articulate the federal government's commitment toward improving cyber-based
- 203 infrastructure security and the ability to recover from all disasters and damage to grid
- 204 infrastructure.^{14 15}

¹⁰ "The President's Climate Action Plan", June 2013. See <u>http://www.whitehouse.gov/sites/default/files/image/president27sclimateactionplan.pdf</u>

¹¹http://energy.gov/sites/prod/files/Presentation%20to%20the%20EAC%20-%20Impact%20of%20Smart%20Grid%20Projects%20Funded%20by%20ARRA%20-%20Joe%20Paladino.pdf

 $^{^{6}} See NSTC reports at http://www.whitehouse.gov/sites/default/files/microsites/ostp/nstc-smart-grid-june2011.pdf . and http://www.whitehouse.gov/sites/default/files/microsites/ostp/nstc-smart-grid-june2011.pdf . and http://www.whitehouse.gov/sites/default/files/microsites/ostp/2013_nstc_grid.pdf .$

⁷ See report at <u>http://www.smartgrid.gov/document/economic impact recovery act investments smart grid</u>

⁸ See report at <u>http://www.smartgrid.gov/sites/default/files/doc/files/SGIG_progress_report_2013.pdf</u>

⁹ See report at <u>http://www.ferc.gov/legal/staff-reports/2013/oct-demand-response.pdf</u>

¹² See <u>http://energy.gov/sites/prod/files/Presentation%20to%20the%20EAC%20-</u> %20Impact%20of%20Smart%20Grid%20Projects%20Funded%20by%20ARRA%20-%20Joe%20Paladino.pdf

¹³ See full text at <u>http://www.nytimes.com/2013/02/13/us/politics/obamas-2013-state-of-the-union-address.html?pagewanted=all</u>

¹⁴ See full text at <u>http://www.gpo.gov/fdsys/pkg/FR-2013-02-19/pdf/2013-03915.pdf</u>

- 205 The critical role of standards for the smart grid is articulated in EISA and in the June 2011 and
- 206 February 2013 NSTC reports, which advocate the development and adoption of standards to
- ensure that today's investments in the smart grid remain valuable in the future; to catalyze
- 208 innovations; to support consumer choice; to create economies of scale to reduce costs; to
- 209 highlight best practices; and to open global markets for smart grid devices and systems.
- 210

211 Role and Response of the National Institute of Standards and Technology (NIST)

- EISA assigns to the National Institute of Standards and Technology (NIST) the "primary
- responsibility to coordinate development of a framework that includes protocols and model
- standards for information management to achieve interoperability¹⁶ of smart grid devices and
- 215 systems...."¹⁷
- In response to the urgent need to establish interoperability standards and protocols for the smartgrid, NIST developed an initial (now completed) three-phase plan:
- 218 1) To accelerate the identification and consensus on smart grid standards
- 2192)To establish a robust Smart Grid Interoperability Panel (SGIP) that sustains the
development of the many additional standards that will be needed
- 221 3) To create a conformity testing and certification infrastructure
- Beginning in 2008 and continuing throughout 2009, NIST convened workshops and meetings
- that brought together experts and a diverse group of stakeholders to begin the implementation of
- the three-phase plan. By the end of 2009, significant progress and consensus had been achieved
- in developing a roadmap and identifying an initial set of standards (Phase I of the NIST plan).
- 226 The publication in January 2010 of the *NIST Framework and Roadmap for Smart Grid*
- *Interoperability Standards, Release 1.0* (Release 1.0)¹⁸ represented an important milestone and
- documented the progress made up to that time. This publication was updated in February 2012
 by NIST Framework and Roadmap for Smart Grid Interoperability Standards, Release 2.0.¹⁹
- 220 Deleges 1.0 of the NIST Framework described a bigh level concentral reference model for the
- Release 1.0 of the NIST Framework described a high-level conceptual reference model for the
- smart grid, identified 37 Smart Grid-relevant standards in the SGIP Catalog of Standards (CoS),
 and an additional 61 standards for further review by the SGIP, specified high-priority gaps and
- harmonization issues for which new or revised standards and requirements are needed,
 - narmonization issues for which new or revised standards and requirements are needed,

¹⁶ "Interoperability" refers to the capability of two or more networks, systems, devices, applications, or components to exchange and readily use information—securely, effectively, and with little or no inconvenience to the user.

- ¹⁸ http://www.nist.gov/public affairs/releases/upload/smartgrid interoperability final.pdf
- ¹⁹ See <u>http://www.nist.gov/smartgrid/upload/NIST_Framework_Release_2-0_corr.pdf</u>

¹⁵ For extended press release, see <u>http://www.whitehouse.gov/the-press-office/2013/02/12/presidential-policy-directive-critical-infrastructure-security-and-resil</u>

¹⁷ Energy Independence and Security Act of 2007 [Public Law No: 110-140], Sec. 1305

- 234 documented action plans with aggressive timelines by which designated standards development
- organizations (SDOs) and standards-setting organizations (SSOs) will address these gaps, and
- 236 described the strategy to establish requirements and standards to help ensure smart grid
- 237 cybersecurity.
- 238 Release 2.0 of the NIST Framework updated and expanded the lists of standards and described
- advanced-stage progress made since the establishment of the SGIP in November 2009, in Phases
- 240 2 and 3 of NIST's three-phase plan.
- 241 The SGIP was established to further the development of consensus-based smart grid
- 242 interoperability standards. NIST staff hold key technical positions in the SGIP. These include
- 243 Chair or NIST Lead of two committees, Smart Grid Cybersecurity Committee (SGCC), and the
- 244 Testing and Certification Committee (TCC), and several domain expert working groups
- 245 (DEWGs), including the Building-to-Grid (B2G), Industrial-to-Grid (I2G), Home-to-Grid
- 246 (H2G), Transmission and Distribution (TnD), Vehicle-to-Grid (V2G), Business and Policy
- 247 (BnP), and Distributed Renewables, Generation, and Storage (DRGS) groups. NIST personnel
- also serve on almost all of the 23 Priority Action Plans (PAPs). NIST leadership on these
- committees and working groups provides strong support for the acceleration of the standards
- 250 necessary for the safe, secure, and reliable smart grid.
- In January 2013, the SGIP transitioned to an industry-led incorporated non-profit organization
- 252 (sometimes referred to as SGIP 2.0), in which NIST continues to serve in a technical leadership
- role. NIST also continues to provide financial support for the SGIP through a cooperative
- agreement. The new version of the SGIP also raises funding through membership dues. As of
- 255 October 2013, SGIP 2.0 had over 200 members, and 56 standards accepted into the SGIP
- 256 Catalog of Standards (CoS). See Chapter 3 for a detailed discussion of the evolution of the SGIP.

257 Content of Framework Release 3.0

- 258 This document, Release 3.0 of the *NIST Framework and Roadmap for Smart Grid*
- 259 Interoperability Standards, updates progress made during 2012 and 2013, and discusses the
- achievements and direction of the SGIP during this period of transition to an industry-led
- organization. In Release 3.0, smart grids are seen from the perspective of the more general topic
- 262 of cyber-physical systems (CPS)—hybridized systems that combine computer-based
- 263 communication, control, and command with physical equipment to yield improved performance,
- reliability, resiliency, and user and producer awareness.
- 265 Major deliverables have been produced in the areas of smart grid architecture, cybersecurity, and
- testing and certification. The list of standards, Table 4-1, has been updated and expanded.
 Additional smart grid standards that have emerged from the SGIP Priority Action Plans (PAPs),
- filling gaps identified in Release 2.0, were added to the list of identified smart grid standards.
- The listed standards have undergone an extensive vetting process and are expected to stand the
- 270 "test of time" as useful building blocks for companies producing devices and software for the
- smart grid, as well as for utilities, regulators, academia, and other smart grid stakeholders. The
- sections below entitled "What's Included in Release 3.0" and "What's New in Release 3.0"
- 273 provide additional summary information about the contents of this document.

274 The reference model, standards, gaps, and action plans described in this document provide a

- solid foundation for a secure, interoperable smart grid. They are consistent with the president's
- 276 executive order on improving critical infrastructure cybersecurity.²⁰ However, the smart grid will
- continually evolve as new requirements and technologies emerge. The processes established by
 the SGIP, engaging the diverse community of smart grid stakeholders, provide a robust ongoing
- mechanism to develop requirements to guide the standardization efforts now spanning more than
- 280 25 standards-development organizations (SDOs) and standards-setting organizations (SSOs).²¹

281 The results of NIST's ongoing work on standards for the smart grid reflected in this framework

document provide input to industry utilities, vendors, academia, regulators, integrators and

developers, and other smart grid stakeholders. The stakeholder groups who may find this Release
 3.0 document most useful include:

- Utilities and suppliers concerned with how best to understand and implement the smart grid (especially Chapters 4, 5, and 6)
- Testing laboratories and certification organizations (especially Chapter 7)
- Academia (especially Section 5.1 and Chapter 8)
- Regulators (especially Chapters 1, 4, and 6, and also Section 3.5)

290 Cross-Cutting and Future Issues

291 Execution of the Priority Action Plans (PAPs) presently under way will continue until their

292 objectives to fill identified gaps in the standards portfolio have been accomplished. As new gaps

and requirements are identified, the SGIP will continue to initiate PAPs to address them. Many

- of the U.S. Department of Energy (DOE) Smart Grid Investment Grant projects, funded by
- ARRA as mentioned above, are reaching their end. In their proposals, awardees were required to
- describe how the projects would support the NIST Framework. As experience with new smart
- 297 grid technologies is gained \underline{from} these projects, NIST and the SGIP will use these "lessons
- learned" to further identify the gaps and shortcomings of the standards upon which these
- technologies are based.²² NIST and the SGIP will work with SDOs, SSOs, and other
 stakeholders to fill the gaps and improve the standards that form the foundation of the smart grid.
- soo suitenoiders to fin the gups and improve the standards that form the foundation of the smart grid.
- 301 Work on the SGIP Catalog of Standards will continue to fully populate the Catalog and ensure
- 302 robust architectural and cybersecurity reviews of the standards. The cybersecurity guidelines will
- 303 be kept up to date to stay ahead of emerging new threats. Efforts will continue to establish
- 304 partnerships with the private sector for the creation of testing and certification programs
- 305 consistent with the SGIP testing and certification framework. This work will also ensure

²⁰ Executive Order: "Improving Critical Infrastructure Cybersecurity", February 12, 2013. See <u>http://www.whitehouse.gov/the-press-office/2013/02/12/executive-order-improving-critical-infrastructure-cybersecurity</u>

²¹ <u>http://www.sgiclearinghouse.org/standards?page=1</u>

²² "Economic Impact of Recovery Act Investments in the Smart Grid", April 2013, p.9. See <u>http://www.smartgrid.gov/sites/default/files/doc/files/Smart%20Grid%20Economic%20Impact%20Report.pdf</u>

306 coordination with related international smart grid standards efforts, maintaining U.S. leadership307 going forward.

- 308 NIST will continue to support the needs of regulators as they address standardization matters in 309 the regulatory arena. Under EISA, the Federal Energy Regulatory Commission (FERC) is 310 charged with instituting rulemaking proceedings to adopt the standards and protocols as may be 311 necessary to ensure smart grid functionality and interoperability once, in FERC's judgment, the NIST-coordinated process has led to sufficient consensus.²³ FERC obtained public input through 312 two Technical Conferences on Smart Grid Interoperability Standards in November 2010²⁴ and 313 January 2011,²⁵ and through a supplemental notice requesting comments in February 2011.²⁶ As 314 315 a result, FERC issued an order in July 2011 stating that while there was insufficient consensus 316 for it to institute a rulemaking at that time, FERC "encourages stakeholders to actively 317 participate in the NIST interoperability framework process to work on the development of
- interoperability standards and to refer to that process for guidance on smart grid standards."²⁷
- 319
- 320 State and local regulators play important roles in establishing the regulatory framework for the
- 321 electrical industry. Broad engagement of smart grid stakeholders at the state and local levels is
- 322 essential to ensure the consistent voluntary application of the standards being developed, and
- both NIST and SGIP leaders have met frequently with this stakeholder group. The National
- 324 Association of Regulatory Utility Commissioners (NARUC) has indicated its support for the
- 325 SGIP process, stating that "When evaluating smart grid investments, State commissions
- 326 should consider how certified smart grid interoperability standards may reduce the cost and
- 327 improve the performance of smart grid projects and encourage participation in the Smart
- 328 Grid Interoperability Panel, a public-private partnership that is coordinating and accelerating 329 the development of interoperability standards for the smart grid."²⁸
- 330
- 331 Currently, many states and their utility commissions are pursuing smart grid-related projects.
- 332 Ultimately, state and local projects will converge into fully functioning elements of the smart
- 333 grid "system of systems." Therefore, the interoperability and cybersecurity standards developed
- under the NIST framework and roadmap must support the role of the states in modernizing the
- nation's electric grid. The NIST framework can provide a valuable input to regulators as they
- consider the prudency of investments proposed by utilities.

24

²⁵http://ferc.gov/EventCalendar/EventDetails.aspx?ID=5571&CalType=%20&CalendarID=116&Date=01/31/2011 &View=Listview

- ²⁷ <u>http://www.ferc.gov/EventCalendar/Files/20110719143912-RM11-2-000.pdf</u>
- ²⁸ <u>http://www.naruc.org/Resolutions/Resolution%20on%20Smart%20Grid%20Principles.pdf</u>

²³ Energy Independence and Security Act of 2007 [Public Law No: 110-140], Sec. 1305.

http://ferc.gov/EventCalendar/EventDetails.aspx?ID=5505&CalType=&CalendarID=116&Date=11/14/2010&View =Listview

²⁶ <u>http://ferc.gov/EventCalendar/Files/20110228084004-supplemental-notice.pdf</u>

A key objective of NIST's effort is to create a self-sustaining, ongoing standards process that

- 338 supports continuous innovation as grid modernization continues in the decades to come.²⁹ Grid
- 339 modernization should ensure backward compatibility to the greatest extent practical. NIST
- 340 envisions that the processes being put in place by the SGIP, as they continue to mature, will 341 provide the mechanism to evolve the smart grid standards framework as new requirements and
- technologies emerge. The SGIP processes will also evolve and improve as experience is gained.
- 343 In addition to its leadership role in the SGIP, NIST is increasing its research program in areas
- related to the smart grid. This effort facilitates the development of smart grid interoperability
- 345 standards through research in measurement science, including measurement advancements in the
- 346 areas of cybersecurity, power conditioning, synchrophasors, power metering accuracy, precision
- 347 timing, communications on the smart grid, sensor interfaces, and energy storage. To this end,
- 348 NIST is developing an integrated smart grid testbed facility for full measurement,
- 349 characterization, and validation of smart grid technology and interoperability standards, with
- 350 particular emphasis on smart microgrids.

351 Mitigation of adverse environments is an increasingly important topic in the evolving grid. This 352 includes such diverse natural and man-made issues as electromagnetic interference (EMI), the 353 deleterious effects of geomagnetic storms, the effects of high-altitude nuclear detonations, and 354 severe weather events. All of these pose a potential threat to grid reliability and resiliency. 355 Electromagnetic interference can degrade or disable effective two-way communication and control on the grid, geomagnetic storms can damage large transformers and other equipment 356 through induced currents³⁰, and a high-altitude nuclear detonation would produce an 357 358 electromagnetic pulse that can damage unprotected integrated circuits as well as large electrical 359 equipment. Severe storms such as Hurricane Sandy in October 2012 can produce long-term 360 outages resulting in billions of dollars in infrastructure damages and lost business revenue. A 361 possible means of improving resiliency (i.e., the ability to recover from an outage event) to the 362 effect of severe wind storms is the incorporation of microgrids. After Hurricane Sandy, the Gridwise Alliance issued a report of lessons learned that recommended microgrids be considered 363

364 for enhancing the resiliency of electric infrastructure serving critical loads.³¹ The incorporation

365 of microgrids to boost resiliency to the effects of storms is consistent with the president's

- 366 Climate Action Plan.³²
- 367

²⁹ As part of this process, the SGIP will help to prioritize and coordinate smart grid-related standards. See Chapter 5 for further discussion.

³⁰ See "Comment: Astrophysics: Prepare for the coming space weather storm" at <u>http://www.nature.com/nature/journal/v484/n7394/index.html</u>

³¹ <u>http://www.gridwise.org/documents/ImprovingElectricGridReliabilityandResilience 6 6 13webFINAL.pdf</u>

³² "The President's Climate Action Plan", June 2013, p. 13, see <u>http://www.whitehouse.gov/sites/default/files/image/president27sclimateactionplan.pdf</u>.

369 Accomplishments since NIST Framework Release 2.0

- 370 The major accomplishments in the NIST Smart Grid Program since Release 2.0 of the
- 371 framework in February 2012 include the following:

372 Smart Grid Interoperability Panel

- The NIST-established SGIP has transitioned to an industry-led non-profit organization.
- SGIP has grown to 207 members as of October 2014, providing > 50% of funding through member dues.
- SGIP CoS has grown to 56 consensus entries.
- The number of PAPs has grown to 23.
- 14 PAPs have been completed.

379 Regulatory Engagement and International Leadership

- FERC and NARUC point to the NIST framework and SGIP process for guidance in the coordination, development, and implementation of interoperability standards.
- Numerous liaison/working relationships have been established with international organizations.

384 Outcomes with Major Contributions from NIST

- Multiple new or revised standards, including Open ADR 2.0, SEP2, IEEE 1547, NAESB
 REQ18, and UL 1741 standards
- SGIP EMIIWG report on electromagnetic compatibility issues
- Two documents—"Technology, Measurement, and Standards Challenges for the Smart Grid" and "Strategic R&D Opportunities for the Smart Grid"—resulting from an August 2012 workshop hosted by NIST and the Renewable and Solar Energy Institute (RASEI)
- NISTIR 7823 (AMI Smart Meter Upgradeability Test Framework)
- Precision Time Protocol (IEEE 1588) Testbed, Dashboard, and Conformance Test Plan
- Revision 1 of NISTIR-7628 ("Guidelines for Smart Grid Cybersecurity"), draft released
 for public comment, October 2013
- 395
- 396

397 WHAT'S INCLUDED IN RELEASE 3.0

398 Chapter 1

399 "Purpose and Scope" outlines the role of NIST with respect to the smart grid, including NIST's

400 relationship with the newly independent Smart Grid Interoperability Panel (SGIP), defines key

401 concepts and priorities discussed in the document, identifies potential uses of the document, and

402 describes the basic content of the document.

403 **Chapter 2**

- 404 "Smart Grid Visions" provides a high-level description of the envisioned smart grid and
- 405 describes major organizational drivers, opportunities, challenges, and anticipated benefits.

406 Chapter 3

407 "Smart Grid Interoperability Panel" presents the mission and structure of the SGIP. Following a

408 transition period in late 2012 and early 2013, the SGIP is now a membership-based dues-

409 supported and incorporated non-profit organization established to support NIST and to identify,

410 prioritize, and address new and emerging requirements for smart grid standards. Working as an

411 incorporated non-profit organization, the SGIP provides a process for stakeholders to interact in

the ongoing coordination, acceleration, and harmonization of standards development for the

413 smart grid. NIST maintains a prominent leadership role in the activities of the SGIP, and

414 provides funding through a cooperative agreement program. (Additional details are provided in

415 Appendix D.)

416 Chapter 4

417 "Standards Identified for Implementation" presents and describes an updated list of existing

418 standards and emerging specifications applicable to the smart grid. It includes descriptions of

419 selection criteria and methodology, a general overview of the standards identified by

420 stakeholders in the NIST-coordinated process, and a discussion of their relevance to smart grid

421 interoperability requirements.

422 Chapter 5

423 "Architectural Framework" presents an architectural process that includes views (diagrams) and

424 descriptions that facilitate the discovery of appropriate characteristics, uses, behavior, interfaces,

requirements, and standards of the smart grid. Because the smart grid is an evolving networked

426 system of systems, the high-level model provides guidance for standards-setting organizations

427 (SSOs) developing more detailed views of smart grid architecture. (Additional details are

428 provided in Appendices B and C.)

429 Chapter 6

430 "Cybersecurity Strategy" discusses NIST's role in the SGIP Smart Grid Cybersecurity

- 431 Committee's six current subgroups. These subgroups include cloud computing and the NISTIR
- 432 7628 User's Guide for the updated NISTIR 7628 document that deals with cyber protection of
- 433 utilities and other entities implementing smart grid technology.

434 **Chapter 7**

435 "Testing and Certification" reviews the key components and deliverables from the testing and

436 certification framework development activities. The emerging implementation phase projects and

437 activities are discussed, as well as views on the longer term implementation needs and challenges

in maintaining a robust testing and certification ecosystem for interoperable smart grid systems

and devices.

440 **Chapter 8**

- 441 "Cross-Cutting and Future Issues" contains a high-level overview of some of the currently
- 442 foreseen areas of interest to the smart grid community, including reliability and resiliency of the 443 grid through the implementation of standards.
- 444

446 WHAT'S NEW IN RELEASE 3.0

447 This document, Release 3.0, builds on the work reported in Release 2.0. Throughout the

document, facts, figures, and tables have been updated. In addition to the subjects highlighted
 below, a number of chapters include forward-looking sections that outline current and future

- 449 below, a number of chapters include forward-looking sections that outline current and ruture 450 activities.
- 451 Chapter 1
- 452 New subjects in this chapter include:
- The history of NIST and the smart grid has been updated to include activities from 2012 and 2013, and the key events are highlighted in a timeline. (Figure 1-1.)
- New key concepts have been added to the "Definitions" section. (Section 1.3.1.)

456 **Chapter 2**

457 Section 2.2 ("Importance to National Energy Policy Goals") has been updated to include

458 information from the 2013 State of the Union address and the 2013 National Science and

459 Technology Council report. The broadening of the smart grid vision beyond the borders of the

460 United States is reflected in two new sections that have been added to this chapter: "International

461 Smart Grid Standards" and "International Efforts to Harmonize Architectures" (Sections 2.3 and

462 2.4., respectively).

463 Chapter 3

- 464 Major new topics described in this chapter include:
- SGIP transition from a federally-funded membership organization to a non-profit
 organization, known as SGIP 2.0, in December 2012, and the associated Memorandum of
 Understanding (MOU) and Cooperative Agreement with NIST.
- Organization of staff and activity within the new SGIP.
- Explanation of the SGIP Standing Committees and Permanent Working Groups. (See also Appendix D.)
- 471
 A discussion of criteria for inclusion of a proposed standard in the SGIP Catalog of 472
 Standards (CoS).
- 473
 A description of the Domain Expert Working Groups (DEWGs) and Priority Action Plans (PAPs). (See also Appendix D.)
- 475
- 476

477 WHAT'S NEW IN RELEASE 3.0 (cont'd)

478 Chapter 4

- 479 With the establishment of the Smart Grid Interoperability Panel, the process for identifying
- 480 standards has evolved, and the standards listed in this chapter reflect that evolving process. 481 (Section 4.2.)
- 481 (Section 4.2.)
- 482 A new section, "Process of Future Smart Grid Standards Identification," details the process that483 will be used in the future (Section 4.4).
- 484 The heart of Chapter 4, in both Release 2.0 and Release 3.0, is found in the lists of standards:
- Table 4-1 ("Identified Standards") is discussed in Section 4.3 ("Current List of Standards Identified by NIST"). In Release 3.0, the number of entries in Table 4-1 has increased from 34 to 74, as compared to the list in Release 2.0.
- 488 In addition to the new standards added to the list in Release 3.0, the list include a number of
- 489 updates to those presented in Release 2.0. Links to relevant SGIP-related Web pages have been
- 490 added. A list corresponding to Table 4.2 in Release 2.0 is not included in Release 3.0.

491 Chapter 5

The architectural framework described in this chapter in Release 3.0 provides a significant
expansion to the conceptual reference model, which had been the primary architecture-related
topic discussed in Release 1.0's Chapter 3. A description of the architectural framework, now
under development, includes the following:

- Architectural goals for the smart grid (Section 5.2)
- 497 Architecture methodology (SGAM), which comprises the original NIST conceptual
 498 domain architecture, EU-M490 Reference Architecture, IEC 62357 and the combined
 499 reference model (Section 5.3)
- An extensive discussion of smart grid architecture methodology appears in Section 5.3.
- Recent work by the Smart Grid Architecture Committee (SGAC) is discussed in Section
 5.5.
- Appendices B and C contain additional architecture-related details.
- 504

505 WHAT'S NEW IN RELEASE 3.0 (cont'd)

506 Chapter 6

New material documents the many developments related to Smart Grid cybersecurity since the
 topic was discussed in Chapter 6 of Release 2.0. Major new topics described in this chapter
 include the following.

- The transformation of the SGIP Cybersecurity Working Group (CSWG) into the Smart
 Grid Cybersecurity Committee (SGCC), and a description (Table 6.1) of the SGCC's six
 subgroups and their recent activities.
- Recently released *Guide for Assessing the High-Level Security Requirements in NISTIR* 7628, *Guidelines for Smart Grid Cyber Security (Assessment Guide)* and the soon-to-be released *NISTIR 7628 User's Guide*, which facilitate use of the previously published National Institute of Standards and Technology Interagency Report (NISTIR) 7628, *Guidelines for Smart Grid Cyber Security*; and the SGCC's work with the U.S.
 Department of Energy in developing the document, *Electricity Subsector Cybersecurity Risk Management Process.*
- Release of the document NISTIR 7823, Advanced Metering Infrastructure Smart Meter
 Upgradeability Test Framework.
- The NIST cybersecurity team's future plans as it maintains a leadership role within the
 SGIP SGCC.

524 **Chapter 7**

New material reviews the key components and deliverables from the testing and certification framework development activities. The emerging implementation phase projects and activities since Release 2.0 are then discussed, as well as views on the longer term implementation needs and challenges in maintaining a robust testing and certification approach for interoperable smart grid systems and devices. New topics discussed include

- Update of assessment results
- Discussion of Smart Grid Testing and Conformance Committee (SGTCC) progress since
 Framework 2.0
- Discussion of the Interoperability Process Reference Manual (IPRM) version 2
- SGTCC 2012 working group analysis of standards proposed for inclusion in the SGIP
 Catalog of Standards (CoS)
- Engagement with interoperability testing and certification authorities (ITCAs), labs,
 certifiers, and accreditors
- Current and future smart grid testing initiatives

540	Chapter 8	
541	Discussion of electromagnetic compatibility	
542	• Discussion of reliability, resiliency, and implementability	
543 544	• IEC and IEEE standards relating to electromagnetic compatibility that are under consideration for smart grid applications	r
545 546	 Discussion of R&D needs for the smart grid, including results of the August 20 NIST/RASEI Smart Grid Workshop in Boulder, CO)13
547		

550

552

549 **1. Purpose and Scope**

551 **1.1. Overview and Background**

553 Under the Energy Independence and Security Act of 2007 (EISA), the National Institute of 554 Standards and Technology (NIST) was assigned "primary responsibility to coordinate 555 development of a framework that includes protocols and model standards for information 556 management to achieve interoperability of Smart Grid devices and systems..." [EISA Section 557 1305].³³ This responsibility comes at a time when the electric power grid and electric power 558 industry are undergoing the most dramatic transformation in many decades. Very significant 559 investments are being made by industry and the federal government to modernize the power grid. 560 To realize the full benefits of these investments—and the continued investments forecast for the coming decades-there is a continued need to establish effective smart grid³⁴ standards and 561 562 protocols for interoperability.

563

A major impetus behind the increased investments has been the American Recovery and Reinvestment Act of 2009 (ARRA), which provided the U.S. Department of Energy (DOE) with \$4.5 billion to modernize the electric power grid and to implement Title XIII of EISA. Two of the programs established by DOE, the Smart Grid Investment Grants (SGIG) and the Smart Grid Demonstration Program (SGDP), have generated a significant impact on the U.S. economy and have resulted in substantial deployment of smart grid technologies.

570

571 An April 2013 report from DOE found that, as of March 2012, the total invested value of these

572 two programs—\$2.96 billion, including \$1.48 billion of ARRA funds and \$1.48 billion of

573 private sector matching funds—generated at least \$6.8 billion in total economic output.³⁵ The

report estimates that, by the conclusion of these two programs, \$9.56 billion will have been spent

- 575 by the federal government and the private sector.
- 576

³³ The Department of Energy (DOE) is the lead federal agency with responsibility for the smart grid. Under the American Recovery and Reinvestment Act (ARRA), DOE has sponsored cost-shared smart grid investment grants, demonstration projects, and other R&D efforts. The Federal Energy Regulatory Commission (FERC) is tasked with initiating rulemakings for adoption of smart grid standards as necessary to ensure functionality and interoperability when it determines that the standards identified in the NIST Framework development efforts have sufficient consensus. See Section 1305 of the Energy Independence and Security Act of 2007. See http://www.gpo.gov/fdsys/pkg/PLAW-110publ140/content-detail.html

³⁴ While recognizing that the different names used for the future grid have meaningful distinctions to some stakeholders, this report generally uses the term "smart grid." The decision to use "smart grid" is not intended to discount or supersede other terms used to describe a modernized grid that enables bidirectional flows of energy and uses two-way communication and control capabilities that will lead to an array of new functionalities and applications. Both capitalized and lower-case versions of the term are used in the Energy Independence and Security Act of 2007. In this document, the lower-case version is used unless referring to a specific program, office, or title.

³⁵ "Economic Impact of Recovery Act Investments in Smart Grid," Department of Energy, April 2013. <u>http://www.smartgrid.gov/document/economic_impact_recovery_act_investments_smart_grid</u>

Recent investments in smart meters and synchrophasors are examples of the increasing
 investments in technology seen across the smart grid ecosystem as a result of these two programs

579

585

- Smart meters are being widely deployed. In 2011, there were more than 37.3 million smart meters installed by 492 U.S. electric utilities.³⁶ It is estimated that 61.8 million smart meters will be deployed in the U.S. by the end of 2013.³⁷ On a global basis, the International Energy Agency projects that cumulative installations of smart meters will increase to almost one billion before the end of 2018.³⁸
- 586 • Installation of synchrophasors (or phasor measurement units, PMUs), sensors that provide real-time assessments of power system health to provide system operators with 587 better information for averting disastrous outages, has accelerated rapidly. The Western 588 589 Interconnection Synchrophasor Program (WISP), which includes participants in ten 590 western states, had installed more than 465 Phasor Measurement Units (PMUs) PMUs throughout the west as of June 2013.³⁹ DOE anticipates that once all of the ARRA 591 synchrophasor projects have been completed, there will be at least 1,043 networked 592 593 PMUs in place (compared to 166 in 2010), providing significantly greater coverage of the U.S. bulk power system.⁴⁰ 594

596 These recent U.S. investments in smart grid technology are just the beginning of what is 597 expected to be a decades-long, global effort to modernize the electric power grid. Internationally, 598 many other countries are also making very significant smart grid investments. A recent forecast 599 projects that the global market for smart grid-related products and services will exceed \$400 600 billion cumulatively by 2020.⁴¹

601

595

2013.pdf&ei=D5AgU_jIHuqp2QWu34HYCw&usg=AFQjCNEjXn12qDVToOH4Rc5ILwNx9my6w&bvm=bv.62788935.d.eW0

³⁶ <u>http://www.eia.gov/tools/faqs/faq.cfm?id=108&t=1</u> [Most recent annual data available as of January 10, 2013.]

³⁷ http://smartgridresearch.org/standard/u-s-smart-meter-trends/

³⁸ "Tracking Clean Energy Progress 2013," International Energy Agency, <u>http://www.iea.org/publications/TCEP_web.pdf</u> (see page 106 and 109).

³⁹ See

http://www.google.com/url?sa=t&rct=j&q=&esrc=s&frm=1&source=web&cd=1&ved=0CCQQFjAA&url=http%3 A%2F%2Fwww.wecc.biz%2Fcommittees%2FBOD%2F20130625%2FLists%2FPresentations%2F1%2FMark%252 0Maher%2520CEO%2520Update%25206-26-

⁴⁰ "Synchrophasor Technologies and their Deployment in the Recovery Act Smart Grid Programs," Department of Energy, August 2013. See

http://www.smartgrid.gov/sites/default/files/doc/files/Synchrophasor%20Report%2008%2009%202013%20DOE%2 0(2)%20version_0.pdf

⁴¹ "Global Smart Grid Technologies and Growth Markets 2013 – 2020," GTM Research, July 2013. <u>http://www.greentechmedia.com/articles/read/smart-grid-market-to-surpass-400-billion-worldwide-by-</u>2020?utm_source=Daily&utm_medium=Picture&utm_campaign=GTMDaily

- To ensure that the mounting investments being made in smart grid technologies will be cost-
- 603 effective, there is a continued need for the smart grid community to establish standards and
- 604 protocols for interoperability. In the absence of standards, there is a risk that the diverse smart
- 605 grid technologies will become prematurely obsolete or, worse, be implemented without adequate
- 606 security measures. Lack of standards may also impede future innovation and the realization of
- 607 promising applications, such as smart appliances that are responsive to price and demand
- 608 response signals. Standards adopted or developed in support of this transition must also fully
- 609 reckon with the need for backward compatibility with deployed technologies.
- 610
- 611 Moreover, standards enable economies of scale and scope that help to create competitive markets
- 612 in which vendors compete on the basis of a combination of price and quality. Market competition
- 613 promotes faster diffusion of smart grid technologies and realization of customer benefits. As
- 614 summarized in "A Policy Framework for the 21st Century Grid: A Progress Report," a February
- 615 2013 report from the White House's National Science and Technology Council,
- 616 "interoperability standards make markets more efficient, help open new international markets to
- 617 U.S. manufacturers, and reduce the costs of providing reliable, safe power to U.S. households
- 618 and businesses."⁴²
- 619
- 620 The importance of interoperability standards was highlighted in EISA as a key element of U.S.
- 621 energy policy. This document, Framework 3.0, provides a summary of NIST's efforts to fulfill
- 622 its EISA role—to coordinate development of a framework that includes protocols and model
 623 standards for information management to achieve interoperability of smart grid devices and
- 624 systems.
- 625
- 626 Over the past five years, NIST has worked cooperatively with industry to develop and refine this 627 framework. The process has resulted in a solid foundation and platform. Key standards have
- been identified, and critical standards gaps have been filled. Guidance and tools have been
- 629 provided to advance smart grid architectures, cybersecurity, and testing and certification. A
- robust consensus-building stakeholder engagement process and organization—the Smart Grid
- 631 Interoperability Panel—has been established, and it is expected to provide for continued
- 632 development and implementation of standards to meet the needs of industry and consumers and
- 633 to keep pace with the rapid advance of technology.
- 634

635 However, NIST's job—as well as the job of the broader national and global smart grid 636 community—is far from complete. Development of a standard is not a one-time project. Once initially developed, standards are reviewed and revised periodically in a continual process of 637 638 maturation. Similarly, the NIST Framework has undergone reviews and revisions as it matures. 639 This document is the third installment in an ongoing standards coordination and harmonization 640 process. Ultimately, this process will deliver the hundreds of communication protocols, standard 641 interfaces, and other widely accepted and adopted technical specifications necessary to build an 642 advanced, secure electric power grid with two-way communication and control capabilities. 643

⁴² <u>http://www.whitehouse.gov/sites/default/files/microsites/ostp/2013_nstc_grid.pdf</u>

644 The NIST Framework and Roadmap for Smart Grid Interoperability Standards, Release 3.0,

- builds upon the work in Releases 1.0 (January 2010) and 2.0 (February 2012). Releases 1.0 and
- 646 2.0 of the NIST Framework document contained information obtained through an open public
- 647 process that engaged both the broad spectrum of smart grid stakeholder communities and the
- 648 general public. NIST also consulted with stakeholders through extensive outreach efforts. The
- timeline for the development of the Release 1.0, Release 2.0, and Release 3.0 Framework
- documents is displayed in Fig. 1-1, which shows the history of NIST activities in smart grid.
- 651
- Release 1.0 described a high-level conceptual reference model for the smart grid which identified
- 653 75 existing standards that are applicable (or likely to be applicable) to the ongoing development
- of the smart grid; specified 15 high-priority gaps and harmonization issues (in addition to
- 655 cybersecurity) for which new or revised standards and requirements are needed; documented
- action plans with aggressive timelines by which designated standards-setting organizations
- 657 (SSOs) will address these gaps; and described the strategy to establish requirements and
- standards to help ensure better smart grid cybersecurity. This document served as guidance for
- the national and international smart grid community.
- 660

Release 2.0 built on the work reported in Release 1.0. Throughout the document, facts and

662 figures were updated. Two new chapters—one on the Smart Grid Interoperability Panel (SGIP)

and one on the framework for smart grid interoperability testing and certification—were added.

- 664 Existing chapters on architecture and cybersecurity were significantly expanded to reflect 665 accomplishments and ongoing work. The number of standards identified as applicable or likely
- to be applicable to the ongoing development of the smart grid was increased to 96.
- 667
- 668 The NIST Framework and Roadmap for Smart Grid Interoperability Standards, Release 3.0,
- further builds upon the work in Releases 1.0 and 2.0, and is based on updated information and
- 670 input from relevant stakeholders. Release 3.0 includes a description of the Smart Grid
- 671 Interoperability Panel (SGIP) now that it has become an independent entity (Chapter 3); an
- update to the progress of the Priority Action Plans (PAPs) in closing the previously identified
- high-priority gaps (Appendix D); a description of the smart grid conceptual reference model and
- 674 conceptual architectural framework that was developed by the SGIP's Smart Grid Architecture
- 675 Committee (SGAC) (Chapter 5); an expanded cybersecurity section (Chapter 6); updates to the
- testing and certification section (Chapter 7); and a summary of cross-cutting and future issues,
- 677 including discussions of reliability and electromagnetic interference topics (Chapter 8).
- 678
- 679 While the SGIP is now an incorporated private entity, NIST maintains an active leadership role 680 in many of the SGIP's working groups and committees.

A History of NIST and the Smart Grid

• 2007/2008	• 2009	• 2010	0 2011	• 2012	• 2013
	April NIST announces Three-Phase Plan for Interoperability Standards	January NIST seeks nominations for new Smart Grid Advisory Committee	seeks Gree Initia Initi	January Green Button Initiative Iaunched to help consumers manage	April NIST publishes R&D Assessment for the Smart Grid
December	May		January	electricity use	May With the addition
Energy Independence & Security Act (EISA) signed by President Bush	NIST holds Smart Grid Interoperability Standards Interim Roadmap Public Workshop	NIST releases Framework and Roadmap for Smart Grid	Interoperability Process Reference Manual published as Framework for Testing and Certification	February NIST releases Framework and Roadmap for Smart Grid Interoperability	of 15 major utilities, Green Button Initiative reaches 30 million U.S. households
June NIST Smart Grid	June NIST releases Report on Smart Grid Development for public comment	Interoperability Release 1.0	February	Release 2.0	June NIST Presidential Innovation Fellows address Smart Grid issues including improvements in consumer access to energy usage data
Coordination Plan drafted, Web site established		February NIST issues expanded draft of Smart Grid Cyber Security Strategy for public comment September NIST finalizes initial set of Smart Grid Cyber Security Guidelines	SGIP Governing Board agrees on Data-Exchange Standards for	July NIST releases Test Framework for Upgrading Smart Electrical Meters	
August Smart Grid	t Grid NIST issues cholder Framework & ain Expert Roadmap for ing Groups Smart Grid lnteroperability t Grid Comment t Grid November		Electricity Usage		
Stakeholder Domain Expert			March NIST Smart Grid Advisory Committee holds public meeting	December NIST & SGIP 2.0 sign Memorandum of Understanding as SGIP transitions to Industry-Led Organization	
Working Groups formed					
November Grid-Interop Smart Grid			July First six entries made to SGIP's Catalog of Standards		
Interoperability Workshop					

681 682

002

683 684

1.2. Use of this Framework

Fig. 1-1. A History of NIST and the Smart Grid

685 686

The results of NIST's ongoing technical work reflected in this framework document should 687 688 assist industry utilities, vendors, academia, regulators, system integrators and developers, and 689 other smart grid stakeholders in future decision making. This document includes a compendium 690 of interoperability standards that, in NIST's engineering judgment, are foundational to the smart 691 grid. Standards identified in Table 4-1, below, have gone through a full vetting process, and are 692 expected to stand the "test of time" as useful building blocks for firms producing devices and software for the smart grid, as well as for utilities, regulators, academia, and other smart grid 693 694 stakeholders. It is important to note that these standards are not static as they mature. Standards 695 undergo continuing revisions to add new functionalities, integrate with legacy standards, 696 harmonize/align with overlapping standards, and remedy shortcomings that are discovered as

697 their implementations undergo interoperability testing.

Among the stakeholder groups who will find this framework document most useful are thefollowing:

701

For utilities and suppliers concerned with how best to understand and implement the smart grid, the document provides a compendium of reference standards (Chapter 4), an architectural framework that provides guidance and core services to identify fundamental interactions, applications, requirements and organizational change to establish new or integrate legacy implementations (Chapter 5), an introduction to the extensive body of work available from NIST concerning smart grid privacy and security (Chapter 6), and a taxonomy of the various smart grid domains (Appendix B).

- For testing laboratories and certification organizations, the testing and certification chapter (Chapter 7) provides updates on efforts now under way to enable vendors and other smart grid stakeholders to certify the interoperability of devices being considered for a specific smart grid deployment.
- For those in academia, this document provides a benchmark of considerable progress made in advancing the hundreds of standards required for the smart grid. In addition, Chapter 8 and summaries of various PAP subgroup efforts in Appendix D point to additional research and innovation needed to fill gaps in our collective understanding of the tools, systems, and policies needed to deploy and manage what will be the largest single network yet deployed in the United States.
- For regulators, the framework serves as a general introduction to both the challenge and promise of the Smart Grid (Executive Summary, Chapter 1, and Chapter 2), a guide to workable standards useful to delivering the best value for consumers by ensuring that technical investments by energy providers utilize standards wisely (Chapter 4), and an introduction to extensive work now under way considering smart grid privacy and security matters (Chapter 6).

726 1.3. Key Concepts

727 728 The expedited development and evolution of an interoperability framework and a roadmap for 729 underpinning standards, such as those outlined in this document, is a fundamental aspect of the 730 overall transformation to a smart grid infrastructure. Although electric utilities are ultimately 731 responsible for the safe and reliable operation of the grid, many other participants are involved in 732 the evolution of the existing electric power infrastructure. Technical contributions from 733 numerous stakeholder communities are required to realize an interoperable, secure smart grid. 734 Because of the diversity of technical and industrial perspectives involved, most participants in 735 the roadmapping effort are familiar with only subsets of smart grid-related standards. Few have 736 detailed knowledge of all pertinent standards, even in their own industrial and technical area. 737 To facilitate broad and balanced input from all smart grid stakeholders, the SGIP⁴³ was 738 739 established: 740 741 To create a forum with balanced stakeholder governance that would bring together • 742 stakeholders with expertise in the many various areas necessary for the smart grid, 743 including areas such as power engineering, information communication technologies, 744 architecture, systems engineering, and life-cycle management 745 • To support development of consensus for smart grid interoperability standards 746 • To provide a source of expert input for the interoperability standards framework and 747 roadmap 748 749 This report contributes to an increased understanding of the key elements critical to realization of 750 the smart grid, including standards-related priorities, strengths and weaknesses of individual 751 standards, the level of effective interoperability among different smart grid domains, and 752 cybersecurity requirements. 753 754 **1.3.1.** Definitions 755 Different stakeholders may hold a variety of definitions for the important terms that appear 756 757 throughout the roadmap. To facilitate clear stakeholder discourse, NIST used the following 758 definitions for the key terms below: 759

Architecture: The structure and overall organization of the smart grid from the point of view of
 its use or design. This includes technical and business designs, demonstrations, implementations,
 and standards that together convey a common understanding of the smart grid. The architecture
 embodies high-level principles and requirements that designs of smart grid applications and
 systems must satisfy.⁴⁴

⁴³ A more detailed description of the SGIP can be found in Chapter 3.

⁴⁴ Pacific Northwest National Laboratory, U.S. Department of Energy. *GridwiseTM Architecture Tenets and Illustrations*, PNNL-SA-39480 October 2003.

- 766 Architecture Process: A process that identifies in a phased fashion the necessary business-767 through-product requirements to implement a desired functionality with insight into the effects 768 new capability may impose on existing business units' manual and automated processes. It 769 includes a set of views (diagrams) and descriptions that provides the basis for discussing the 770 characteristics, uses, behavior/processes, interfaces, requirements, and standards of the smart 771 grid. This architecture process does not represent the final architecture of the smart grid; rather, it 772 is a tool for describing, discussing, and developing a sustainable architecture. 773 774 Energy Service Interface (ESI): The device or application that functions as the gateway 775 between the energy providers and consumers. Located on the consumer side of the exchange, this 776 can have many forms. Its purpose is to facilitate communications between the consumer and the 777 energy provider. 778 779 **Functional Requirement:** A requirement that specifies a function that a system or system 780 component must be able to perform.⁴⁵ 781 782 Harmonization: The process of achieving technical equivalency and enabling interchangeability 783 between different standards with overlapping functionality. Harmonization requires an 784 architecture that documents key points of interoperability and associated interfaces. 785 786 **Interchangeability:** The ability of two or more devices or components to be interchanged 787 without making changes to the other components or devices and without degradation in system 788 performance. 789 790 Interoperability: The capability of two or more networks, systems, devices, applications, or 791 components to work together, and to exchange and readily use information—securely, 792 effectively, and with little or no inconvenience to the user. The smart grid will be a system of 793 interoperable systems; that is, different systems will be able to exchange meaningful, actionable 794 information in support of the safe, secure, efficient, and reliable operations of electric systems. 795 The systems will share a common meaning of the exchanged information, and this information 796 will elicit agreed-upon types of response. The reliability, fidelity, and security of information 797 exchanges between and among smart grid systems must achieve requisite performance levels.⁴⁶ 798 799 Mature Standard: A mature standard is a standard that has been in use for a long enough time 800 that most of its initial faults and inherent problems have been removed or reduced by further
- 801 development. 802
- 803 **Non-Functional Requirement:** A non-functional requirement is a statement that specifies a 804 constraint about how a system must behave to meet functional requirements.

⁸⁰⁵

⁴⁵ IEEE 610.12-1990–IEEE Standard Glossary of Software Engineering Terminology. See http://standards.ieee.org/findstds/standard/610.12-1990.html

⁴⁶ GridWise Architecture Council, Interoperability Path Forward Whitepaper, November 30, 2005 (v1.0)

- **Reliability:** The ability of a system or component to perform its required functions under stated
 conditions for a specified period of time. It is often measured as a probability of failure or a
 measure of availability. However, maintainability is also an important part of reliability
 engineering. In addition to reliability of information technology, it covers power system
- 810 equipment and reliability requirements of electric utilities.
- 811
- 812 **Requirement:** 1) A condition or capability needed by a user to solve a problem or achieve an
- 813 objective. 2) A condition or capability that must be met or possessed by a system or system
- 814 component to satisfy a contract, standard, specification, or other formally imposed document.⁴⁷
- 815
- **Resiliency:** The attribute that allows a grid to better sustain and more quickly recover from
 adverse events such as attacks or natural disasters. Grid resiliency includes hardening, advanced
 capabilities, and recovery/reconstitution. Although most attention is placed on best practices for
- 819 hardening, resiliency strategies must also consider options to improve grid flexibility and control.
- 820 Resiliency also includes reconstitution and general readiness, outage management, use of mobile
- transformers and substations, and participation in mutual assistance groups.⁴⁸
- 822
- 823 **Standards**: Specifications that establish the fitness of a product for a particular use or that define 824 the function and performance of a device or system. Standards are key facilitators of
- 825 compatibility and interoperability. They define specifications for languages, communication
- 826 protocols, data formats, linkages within and across systems, interfaces between software
- 827 applications and between hardware devices, and much more. Standards must be robust so that
- they can be extended to accommodate future applications and technologies. An assortment of
- 829 organizations develops voluntary standards and specifications, which are the results of processes
- that vary on the basis of the type of organization and its purpose. These organizations include,
- but are not limited to, standards development organizations (SDOs), standards-setting
- 832 organizations (SSOs), and user groups.
- 833

Additional terms pertinent to cybersecurity and to other important security-related considerations
relevant to the safety, reliability, and overall performance of the smart grid and its components
are defined in the *Guidelines to Smart Grid Cyber Security* (NISTIR 7628⁴⁹).

837

838 **1.3.2.** Applications and Requirements: Nine Priority Areas

839

The smart grid will ultimately require hundreds of standards. Some are more urgently needed
than others. To prioritize its work, NIST chose to focus on seven key functionalities plus
cybersecurity and network communications. These functionalities are especially critical to
ongoing and near-term deployments of smart grid technologies and services, and they include the

⁴⁷ IEEE Std 610.12.

⁴⁸ "Economic Benefits of Increasing Electric Grid Resilience to Weather Outages," Executive Office of the President, August 2013. See <u>http://energy.gov/downloads/economic-benefits-increasing-electric-grid-resilience-weather-outages</u>

⁴⁹ <u>http://csrc.nist.gov/publications/PubsNISTIRs.html#NIST-IR-7628</u>

priorities recommended by the Federal Energy Regulatory Commission (FERC) in its policy
 statement:⁵⁰

- 846
- 5

 Demand response and consumer energy efficiency: Provide mechanisms and incentives for utilities, business, industrial, and residential customers to modify energy use during times of peak demand or when power reliability is at risk. Demand response is necessary for optimizing the balance of power supply and demand. With increased access to detailed energy consumption information, consumers can also save energy with efficiency behavior and investments that achieve measurable results. In addition, they can learn where they may benefit with additional energy efficiency investments.

- Wide-area situational awareness: Utilizes monitoring and display of power-system
 components and performance across interconnections and over large geographic areas in
 near real time. The goals of situational awareness are to understand and ultimately
 optimize the management of power-network components, behavior, and performance, as
 well as to anticipate, prevent, or respond to problems before disruptions arise.
- 859 • **Distributed Energy Resources (DER):** Covers generation and/or electric storage systems that are interconnected with distribution systems, including devices that reside on 860 a customer premise, "behind the meter." DER systems utilize a wide range of generation 861 862 and storage technologies such as renewable energy, combined heat and power generators (CHP), fixed battery storage, and electric vehicles with bi-directional chargers. DER 863 systems can be used for local generation/storage, can participate in capacity and ancillary 864 service markets, and/or can be aggregated as virtual power plants. Advanced grid-865 interactive DER functionalities, enabled by smart inverter interconnection equipment, are 866 867 becoming increasingly available (and required in some jurisdictions) to ensure power 868 quality and grid stability while simultaneously meeting the safety requirements of the distribution system. Advanced DER functionalities also enable new grid architectures 869 870 incorporating "microgrids" that can separate from the grid when power is disrupted and can interact in cooperation with grid operations to form a more adaptive resilient power 871 872 system.
- Energy Storage: Means of storing energy, directly or indirectly. The most common bulk
 energy storage technology used today is pumped hydroelectric storage technology. New
 storage capabilities—especially for distributed storage—would benefit the entire grid,
 from generation to end use.
- Electric transportation: Refers primarily to enabling large-scale integration of plug-in electric vehicles (PEVs). Electric transportation could significantly reduce U.S.
 dependence on foreign oil, increase use of renewable sources of energy, provide electric energy storage to ameliorate peak-load demands, and dramatically reduce the nation's carbon footprint.
- Network communications: Refers to a variety of public and private communication networks, both wired and wireless, that will be used for smart grid domains and

⁵⁰ Federal Energy Regulatory Commission, *Smart Grid Policy*, 128 FERC ¶ 61,060 [Docket No. PL09-4-000] July 16, 2009, <u>http://www.ferc.gov/whats-new/comm-meet/2009/071609/E-3.pdf</u>

- 884 subdomains. Given this variety of networking environments, the identification of 885 performance metrics and core operational requirements of different applications, actors, 886 and domains—in addition to the development, implementation, and maintenance of 887 appropriate security and access controls—is critical to the smart grid. In addition, as FERC notes, a "... cross-cutting issue is the need for a common semantic framework 888 889 (i.e., agreement as to meaning) and software models for enabling effective 890 communication and coordination across inter-system interfaces. An interface is a point 891 where two systems need to exchange data with each other. Effective communication and 892 coordination occurs when each of the systems understands and can respond to the data 893 provided by the other system, even if the internal workings of the system are quite different."51 894
- Advanced metering infrastructure (AMI): Provides near real-time monitoring of power usage. These advanced metering networks are of many different designs and could also be used to implement residential demand response including dynamic pricing. AMI consists of the communications hardware and software, and the associated system and data management software, that together create a two-way network between advanced meters and utility business systems, enabling collection and distribution of information to customers and other parties, such as the competitive retail supplier or the utility itself.
- 902 Distribution grid management: Focuses on maximizing performance of feeders, 903 transformers, and other components of networked distribution systems and integrating 904 them with transmission systems and customer operations. As smart grid capabilities, such 905 as AMI and demand response are developed, and as large numbers of distributed energy 906 resources and PEVs are deployed, the automation of distribution systems becomes 907 increasingly more important to the efficient and reliable operation of the overall power 908 system. The anticipated benefits of distribution grid management include increased 909 reliability, reductions in peak loads, increased efficiency of the distribution system, and 910 improved capabilities for managing distributed sources of renewable energy.
- Organization
 Cybersecurity: Encompasses measures to ensure the confidentiality, integrity, and availability of the electronic information communication systems and the control systems necessary for the management, operation, and protection of the smart grid's energy, information technology, and telecommunications infrastructures.⁵²
- 915

916 1.4. Framework Content Overview

917

Chapter 2, "Smart Grid Visions," provides a high-level description of the envisioned smart grid
 and describes major organizational drivers, opportunities, challenges, and anticipated benefits.

920

921 Chapter 3, "Smart Grid Interoperability Panel," presents the mission and structure of the SGIP.
922 The SGIP is an incorporated private/public non-profit partnership funded by industry

⁵¹ Smart Grid Policy; Final Rule Federal Register / Vol. 74, No. 142 / Monday, July 27, 2009 / Rules and Regulations, FERC. See <u>http://www.gpo.gov/fdsys/pkg/FR-2009-07-27/html/E9-17624.htm</u>

⁵² Ibid.

- stakeholders in cooperation with the federal government. It is a membership-based organization
- 924 established to support NIST and to identify, prioritize, and address new and emerging
- 925 requirements for smart grid standards. The SGIP provides a venue for stakeholders to interact
- with NIST in the ongoing coordination, acceleration, and harmonization of standards
- 927 development for the smart grid. (Additional details are provided in Appendix D.)
- 928
- 929 Chapter 4, "Standards Identified for Implementation," presents and describes existing standards
- and emerging specifications applicable to the smart grid. It includes descriptions of selection
- 931 criteria and methodology, a general overview of the standards identified by stakeholders in the
- 932 NIST-coordinated process, and a discussion of their relevance to smart grid interoperability
- 933 requirements.
- 934
- 935 Chapter 5, "Architectural Framework," presents an evolution from static reference architectures
- to a disciplined process to identify requirements and impact of smart grid requirements. This
- 937 process includes views (diagrams) and descriptions that are the basis for discussing the
- 938 characteristics, uses, behavior, processes, interfaces, requirements, and standards of the smart
- 939 grid. Because the smart grid is an evolving networked system of systems, this methodology
- 940 provides guidance for SSOs, end-users, and solution providers with detailed views of smart grid
- 941 architecture. (Additional details are provided in Appendices B and C.)
- 942
- 943 Chapter 6, "Cybersecurity Strategy," provides an overview of the content of NISTIR 7628 and
- the go-forward strategy of the Smart Grid Cybersecurity Committee (SGCC). Cybersecurity is
- now being expanded to address the following: combined power systems; IT and communication
- 946 systems required to maintain the reliability of the smart grid; physical security of all components;
- 947 reduced impact of coordinated cyber-physical attacks; and privacy of consumers.
- 948
- 949 Chapter 7, "Testing and Certification," provides details on an assessment of existing smart grid
- 950 standards testing programs and high-level guidance for the development of a testing and
- 951 certification framework. This chapter includes a comprehensive roadmap and operational
- 952 framework for how testing and certification of smart grid devices will be conducted.
- 953
- 954 Chapter 8, "Cross-cutting Issues and Future Issues," contains a high-level overview of some of
- 955 the anticipated areas of interest to the smart grid community, including electromagnetic
- 956 disturbance and interference, the implementability of standards, and R&D needs.
- 957

960

962

959 2. Smart Grid Visions

961 2.1. Overview of Smart Grid: Definitions, Costs, Benefits, and Standards

In the United States and many other countries, modernization of the electric power grid is central to national efforts to increase reliability, resiliency, sustainability, and energy efficiency; transition to renewable sources of energy; reduce greenhouse gas emissions; implement secure smart grid technologies, with cybersecurity and privacy issues addressed; support a growing fleet of electric vehicles; and build a sustainable economy that ensures prosperity for future generations.

969

For the United States, one report from the Electric Power Research Institute⁵³ estimates that the investment costs,⁵⁴ over 20 years, to achieve a fully functioning smart grid may approach \$500

billion. Globally, several trillion dollars will be spent in the coming decades to build elements of

what ultimately will be "smart" electric power grids. A 2013 report from the International

974 Energy Agency⁵⁵ found that 2012 global public and private investment in smart grid

975 technologies and applications was nearly \$14 billion, a four-fold increase from 2008. It is

expected to increase to more than \$25 billion in 2018.

977

978 Definitions and terminology vary somewhat, but all notions of an advanced power grid for the

21st century include the addition and integration of many varieties of digital computing and

communication technologies and services with the power-delivery infrastructure. Bidirectional
 flows of energy and two-way communication and control capabilities will enable an array of new
 functionalities and applications that go well beyond "smart" meters for homes and businesses.

983

The Energy Independence and Security Act of 2007 (EISA), which directed the National
Institute of Standards and Technology (NIST) to coordinate development of this framework and
roadmap, states that national policy supports the creation of a smart grid. Distinguishing
characteristics of the smart grid cited in EISA include:⁵⁶

988 989

990

• Increased use of digital information and controls technology to improve reliability, security, and efficiency of the electric grid

⁵³ Estimating the Costs and Benefits of the Smart Grid: A Preliminary Estimate of the Investment Requirements and the Resultant Benefits of a Fully Functioning Smart Grid" EPRI March 2011. See http://www.smartgrid.gov/sites/default/files/doc/files/Estimating Costs Benefits Smart Grid Preliminary Estimat e In 201103.pdf

⁵⁴ "estimated *net* investment needed to realize the envisioned power delivery system (PDS) of the future"

⁵⁵ "Tracking Clean Energy Progress 2013," International Energy Agency. <u>http://www.iea.org/publications/TCEP_web.pdf</u> (see page 110). Costs include "advanced metering infrastructure, distribution automation, and advanced smart grid applications"

⁵⁶ Energy Independence and Security Act of 2007 [Public Law No: 110-140] Title XIII, Sec. 1301.

991	• Dynamic optimization of grid operations and resources, with full cybersecurity
992 993	• Deployment and integration of distributed resources and generation, including renewable resources
994 995	• Development and incorporation of demand response, demand-side resources, and energy- efficiency resources
996 997	• Deployment of "smart" technologies for metering, communications concerning grid operations and status, and distribution automation
998	• Integration of "smart" appliances and consumer devices
999 1000 1001	• Deployment and integration of advanced electricity storage and peak-shaving technologies, including plug-in electric and hybrid electric vehicles, and thermal-storage air conditioning
1002	• Provision to consumers of timely information and control options
1003 1004	• Development of standards for communication and interoperability of appliances and equipment connected to the electric grid, including the infrastructure serving the grid
1005 1006	• Identification and lowering of unreasonable or unnecessary barriers to adoption of smart grid technologies, practices, and services
1007 1008 1009 1010 1011 1012	The smart grid will bring a wide variety of benefits. A list of anticipated benefits is found in Figure 2-1.

014 015	Anticipated Smart Grid Benefits
16	A modernized national electrical grid:
10	A moder mized national electrical grid.
18	• Improves power reliability and quality
19	
20	Optimizes facility utilization and averts construction
21	of backup (peak load) power plants
22	Enhances capacity and efficiency of existing electric
23	• Enhances capacity and efficiency of existing electric power networks
24	power networks
25	• Improves resilience to disruption by natural disasters
26	and attacks
27	
28	Enables predictive maintenance and "self-healing"
29	responses to system disturbances
30	
31	Facilitates expanded deployment of renewable energy
32	sources
33	Accommodates distributed power sources
34	• Accommodates distributed power sources
35	Automates maintenance and operation
36	Ĩ
37	Reduces greenhouse gas emissions by enabling electric
38	vehicles and new power sources
39	
40	• Reduces fossil fuel consumption by reducing the need
41	for gas turbine generation during peak usage periods
42	Presents opportunities to improve grid security
43	• Tresents opportunities to improve grid security
44	• Enables transition to plug-in electric vehicles and new
45	energy storage options
46	
47	Provides consumers with actionable and timely
48	information about their energy usage
49	The second s
950 951	• Increases consumer choice, and enables new products,
51 52	services, and markets
152 153	
155 154	Fig. 2.1 Anticipated Smart Crid Denefits
155	Fig. 2-1. Anticipated Smart Grid Benefits

1058 1059 1060	States and assess the benefits achieved to date. In its Report to Congress, DOE tracks activities grouped under six chief benefits/characteristics of the envisioned smart grid: ⁵⁷		
1060	Enables informed participation by customers		
1062	Accommodates all generation and storage options		
1063	• Enables new products, services, and markets		
1064	• Provides power quality for the range of needs		
1065	Optimizes asset utilization and operating efficiency		
1066	• Operates resiliently to disturbances, attacks, and natural disasters		
1067			
1068	In a 2011 report, the Electric Power Research Institute (EPRI) estimated the costs and benefits of		
1069	a fully functioning smart grid in the United States (see Table 2.1) and found that the benefits		
1070	outweigh the costs by a ratio of 2.8 to 6.0^{-58} (The report is entitled "preliminary", but no further		
1071	report is available as of March 2014.)		
1072	·		
1073	An October 2013 report from the Smart Grid Consumer Collaborative provided a review and		
1074	synthesis of research on smart grid benefits and costs. ⁵⁹ The report concluded that "smart grid		
1075	investment is likely to offer economic benefits in excess of costs" and "smart grid investment		
1076	offers significant reductions in environmental impact." The report's detailed analyses include		
1077	estimates of direct and indirect economic benefits per customer per year, as well as estimates of		
1078	"carbon dioxide equivalent reduction" per customer per year. Based on assumptions outlined in		
1079	the report, the ratio of benefits to costs for the smart grid ranged from 1.5 ("reference case") to		
1080	2.6 ("ideal case").		
1081	20-Year Total		
1082	(\$billion)		
1083	Net Investment Required 338 – 476		
1084	Net Benefit 1,294 – 2,028		
1085	Benefit-to-Cost Ratio 2.8 – 6.0		
1086			
1087	Table 2-1. Summary of Estimated Cost and Benefits of the Smart Grid ⁶⁰		

⁵⁷ U.S. Department of Energy, 2010 Smart Grid System Report, Biennial Report to Congress, February 2012. See <u>http://energy.gov/sites/prod/files/2010%20Smart%20Grid%20System%20Report.pdf</u>

⁵⁸ Estimating the Costs and Benefits of the Smart Grid: A Preliminary Estimate of the Investment Requirements and the Resultant Benefits of a Fully Functioning Smart Grid" EPRI March 2011 <u>http://www.smartgrid.gov/sites/default/files/doc/files/Estimating_Costs_Benefits_Smart_Grid_Preliminary_Estimat</u> <u>e_In_201103.pdf</u>

⁵⁹ <u>http://smartgridcc.org/sgccs-smart-grid-environmental-and-economic-benefits-report</u>

⁶⁰ Estimating the Costs and Benefits of the Smart Grid: A Preliminary Estimate of the Investment Requirements and the Resultant Benefits of a Fully Functioning Smart Grid" EPRI March 2011. See http://www.smartgrid.gov/sites/default/files/doc/files/Estimating Costs Benefits Smart Grid Preliminary Estimat http://www.smartgrid.gov/sites/default/files/doc/files/Estimating Costs Benefits Smart Grid Preliminary Estimat

1088 1089 Role of Standards and Interoperability in Achieving the Smart Grid Vision 1090 1091 Within the context of the very significant costs and benefits associated with the smart grid (see 1092 Table 2.1), it is clear that interoperability and cybersecurity standards are key to achieving 1093 benefits and managing overall costs. Therefore, the EISA-identified role assigned to NIST-to 1094 coordinate the development of a framework of protocols and model standards—is a critical element of the overall smart grid vision. 1095 1096 1097 DOE explicitly recognizes the important role that an underpinning standards infrastructure will 1098 play in realizing the benefits: 1099 1100 The applications of advanced digital technologies (i.e., microprocessor-based 1101 measurement and control, communications, computing, and information systems) are 1102 expected to greatly improve the reliability, security, interoperability, and efficiency of the 1103 electric grid, while reducing environmental impacts and promoting economic growth. 1104 Achieving enhanced connectivity and interoperability will require innovation, ingenuity, and different applications, systems, and devices to operate seamlessly with one another, 1105 1106 involving the combined use of open system architecture, as an integration platform, and commonly-shared technical standards and protocols for communications and information 1107 systems. To realize smart grid capabilities, deployments must integrate a vast number of 1108 1109 smart devices and systems.⁶¹ 1110 1111 Similarly, the International Energy Agency, in its 2013 report, highlights the following two key points in the section titled "Technology Developments":⁶² 1112 1113 1114 • Integration of the many individual smart grid technologies is the largest challenge in 1115 development and deployment of smart grids. 1116 • Interoperability, put into practice through technical standards and grid codes, is a key 1117 element of technology development. 1118 1119 In undertaking its important assignment and developing a framework of protocols and model 1120 standards, NIST has followed the guidance of EISA, which stipulates that the framework 1121 embody the following characteristics:⁶³ 1122

⁶¹ U. S. Department of Energy, Office of Electricity Delivery and Energy Reliability, Recovery Act Financial Assistance Funding Opportunity Announcement, Smart Grid Investment Grant Program, DE-FOA-0000058, June 25, 2009.

⁶² "Tracking Clean Energy Progress 2013," International Energy Agency. <u>http://www.iea.org/publications/TCEP_web.pdf</u> (see page 110 and 111)

⁶³ Quotes in the bulleted list are from the Energy Independence and Security Act of 2007 [Public Law No: 110-140] Title XIII, Sec. 1305.

1123 1124	•	That the framework be "flexible, uniform and technology neutral, including but not limited to technologies for managing Smart Grid information"
1125 1126	•	That it "be designed to accommodate traditional, centralized generation and transmission resources and consumer distributed resources"
1127 1128	•	That it be "designed to be flexible to incorporate regional and organizational differences; and technological innovations"
1129 1130 1131 1132 1133 1134 1135	•	That it be "designed to consider the use of voluntary uniform standards for certain classes of mass-produced electric appliances and equipment for homes and businesses that enable customers, at their election and consistent with applicable State and Federal laws, and are manufactured with the ability to respond to electric grid emergencies and demand response signals'; and that "such voluntary standards should incorporate appropriate manufacturer lead time"
1136		

1138 2.2. Importance to National Energy Policy Goals

1139
1140 The smart grid is a vital component of President Obama's comprehensive energy plan, which
1141 aims to reduce U.S. dependence on foreign oil, to create jobs, and to help U.S. industry compete

- successfully in global markets for clean energy technology. Throughout the duration of his
- administration, the president has repeatedly set ambitious long- and short-term goals,
- necessitating sustained progress in implementing the components, systems, and networks that will make up the smart grid.
- 1146

In his 2013 "State of the Union" address, the president called once again for infrastructure investment that would include "self-healing power grids," and he set a long-term goal in energy efficiency: to "cut in half the energy wasted by our homes and businesses over the next 20 years."⁶⁴ In a major energy policy speech in July 2013, President Obama also set a shorter-term goal: "Your federal government will consume 20 percent of its electricity from renewable

- 1152 sources within the next seven years."⁶⁵
- 1153

1154 The smart grid will play an important role in helping the nation achieve these goals. The Pacific

1155 Northwest National Laboratory (PNNL) studied nine mechanisms by which the smart grid can

reduce energy use and carbon impacts associated with electricity generation and delivery, and

has estimated that, by 2030, smart grid-enabled (or facilitated) applications could reduce the

- 1158 nation's carbon-dioxide emissions by 18% annually.⁶⁶
- 1159

1160 Although the national policy to create a smart grid was first stated explicitly in EISA 2007, the

- 1161 implementation of this policy received its biggest push two years later, with the enactment of the 1162 American Recovery and Reinvestment Act (ARRA) of 2009. Referred to often as the Recovery
- 1163 Act, this legislation included \$11 billion for smart grid technologies, transmission system
- 1164 expansion and upgrades, and other investments to modernize and enhance the electric
- 1165 transmission infrastructure to improve energy efficiency and reliability.⁶⁷ (A revised and
- approved text of DOE's programs is under development as of October 2013.) The lead role in
- smart grid was assigned to the Department of Energy (DOE). DOE's Smart Grid Investment
- 1168 Grants (SGIG) and Smart Grid Demonstration Projects (SGDP) have yielded significant results
- 1169 in key areas, such as improving electric distribution system reliability; implementing advanced
- 1170 metering, customer systems, and time-based rates; adding advanced voltage and volt-ampere
- 1171 reactive (VAR) optimization (VVO) technologies; and installing advanced metering

⁶⁴ The White House, Office of the Press Secretary, "Remarks by the President in State of the Union Address." February 12, 2013. See: <u>http://www.whitehouse.gov/the-press-office/2013/02/12/remarks-president-state-union-address</u>

⁶⁵ See <u>http://www.whitehouse.gov/the-press-office/2013/06/25/remarks-president-climate-change</u>

⁶⁶ The Smart Grid: An Estimation of the Energy and CO2 Benefits, Revision 1 (January 2010) PNNL. See <u>http://energyenvironment.pnnl.gov/news/pdf/PNNL-19112_Revision_1_Final.pdf</u>

⁶⁷ The White House, "American Recovery and Reinvestment Act: <u>Moving America Toward a Clean Energy</u> <u>Future." Feb. 17, 2009.</u> See: <u>http://www.whitehouse.gov/assets/documents/Recovery_Act_Energy_2-17.pdf</u>

- 1172 infrastructure (AMI).⁶⁸ All of the SGIG and SGDP recipients are required to address both
- 1173 interoperability and cybersecurity in their smart grid projects.⁶⁹ Figure 2-2 shows the location of
- the projects funded by Smart Grid Investment Grants (SGIG) program.
- 1175
- 1176



- 1177 1178
- 1178
- 1175 1180 1181

Fig. 2-2. The SGIG Program: 99 Projects Involving 228 Electric Utilities and Other Organizations^{70 71}

As part of the Recovery Act's overall investment in smart grid, \$10 million via DOE was allocated for the interoperability standards effort assigned to NIST, and was augmented by an additional \$2 million from DOE and an additional \$5 million from NIST, for a total ARRAfunded investment of \$17 million.

1188

1189 Another key policy-related milestone in the smart grid timeline occurred in June 2011, when the 1190 White House released a report by the Cabinet-level National Science and Technology Council

⁶⁸ See <u>http://energy.gov/oe/downloads/reports-initial-results-smart-grid-investment-grant-projects-december-2012</u>

⁶⁹ See <u>http://www.smartgrid.gov/recovery_act/overview/standards_interoperability_and_cyber_security</u>

⁷⁰ A breakdown of projects and funding by recipients appears on p. 7 of <u>http://energy.gov/sites/prod/files/Smart%20Grid%20Investment%20Grant%20Program%20-%20Progress%20Report%20July%202012.pdf</u>

⁷¹ Smart Grid Investment Grant Program—Progress Report II, October 2013. See <u>http://www.smartgrid.gov/sites/default/files/doc/files/SGIG_progress_report_2013.pdf</u>

1191 (NSTC) entitled "A Policy Framework for the 21st Century Grid: Enabling Our Secure Energy Future."⁷² This report outlined four overarching goals the Administration would pursue in order 1192 1193 to ensure that all Americans benefit from investments in the nation's electric infrastructure: 1194 1195 Enabling cost-effective smart grid investments • 1196 • Unlocking the potential of innovation in the electricity sector 1197 Empowering consumers and enabling informed decision making • 1198 Securing the grid • 1199 1200 The report called for continued federal effort to catalyze the development and adoption of open 1201 standards to ensure that the following benefits are realized: 1202 1203 Today's investments in the smart grid remain valuable in the future. Standards can • ensure that smart grid investments made today will be compatible with advancing 1204 1205 technology. Similarly, standards can ensure that smart grid devices are installed with 1206 proper consideration of the necessary security to enable and protect the grid of tomorrow. 1207 • **Innovation is catalyzed.** Shared standards and protocols help reduce investment 1208 uncertainty by ensuring that new technologies can be used throughout the grid, lowering 1209 transaction costs and increasing compatibility. Standards also encourage entrepreneurs by 1210 enabling a significant market for their work. 1211 • **Consumer choice is supported.** In the absence of smart grid interoperability standards, open standards developed in a consensus-based, collaborative, and balanced process can 1212 alleviate concerns that companies may attempt to "lock-in" consumers by using 1213 1214 proprietary technologies that make their products (and, therefore, their consumers' assets) 1215 incompatible with other suppliers' products or services. 1216 • Costs are reduced. Standards can reduce market fragmentation and help create economies of scale, providing consumers greater choice and lower costs. 1217 • Best practices are highlighted as utilities face new and difficult choices. Standards 1218 1219 can provide guidance to utilities as they face novel cybersecurity, interoperability, and 1220 privacy concerns. 1221 • Global markets are opened. Development of international smart grid interoperability 1222 standards can help to open global markets, create export opportunities for U.S. 1223 companies, and achieve greater economies of scale and vendor competition that will 1224 result in lower costs for utilities and ultimately consumers. 1225 The NSTC has updated its 2011 report with a progress report in February 2013.⁷³ The recent 1226 1227 report highlights the progress of NIST and the Smart Grid Interoperability Panel in "establishing"

⁷² <u>http://www.whitehouse.gov/sites/default/files/microsites/ostp/nstc-smart-grid-june2011.pdf</u>

⁷³ <u>http://www.whitehouse.gov/sites/default/files/microsites/ostp/2013_nstc_grid.pdf</u>

new interoperability standards to spur private-sector innovation." Reiterating the important role

- 1229 of standards, the report concludes, "Interoperability standards make markets more efficient, help
- open new international markets to U.S. manufacturers, and reduce the costs of providing reliable,safe power to U.S. households and businesses."
- 1231

1233 Another important national policy goal for the current administration has been to open up the 1234 availability of data to spur innovation, enable consumer choice, and create value. In the energy sector, the success of the Green Button Initiative⁷⁴ provides an excellent example of how the 1235 work of NIST and the SGIP to coordinate and accelerate interoperable standards is helping to 1236 achieve those goals.⁷⁵ "Green Button" is the common-sense idea that electricity customers 1237 should be able to securely download their own easy-to-understand household energy usage 1238 1239 information from their utility or electricity supplier website. As of May 2013, the White House 1240 reported that 35 utilities and energy providers had committed to provide 36 million homes and 1241 businesses with their own energy usage information in the consensus, industry-standard Green

- 1242 Button format.⁷⁶
- 1243

⁷⁴ See <u>http://www.greenbuttondata.org</u>

⁷⁵ See <u>http://collaborate.nist.gov/twiki-sggrid/pub/SmartGrid/SGIPMemberNews/SGIPnews</u> 032212.pdf

⁷⁶ See <u>http://www.whitehouse.gov/blog/2013/05/02/green-button-enabling-energy-innovation</u>

1245 2.3. **International Smart Grid Standards** 1246 1247 The smart grid will span the globe, and the United States is not alone in its initiative to modernize the electric grid. Many other countries-across six continents-have launched 1248 1249 significant efforts to encourage the development of the smart grid in their own countries and 1250 regions. 1251 As countries move forward with their individual initiatives, it is very important that smart grid 1252 1253 efforts are coordinated and harmonized internationally. An essential element of this coordination 1254 will be the development and harmonization of international standards. 1255 1256 International coordination will provide a double benefit: 1257 As the United States and other nations construct their smart grids, use of international 1258 • 1259 standards ensures the broadest possible market for smart grid suppliers based in the 1260 United States. By helping these American companies export their smart grid products, technologies, and services overseas, we will be encouraging innovation and job growth in 1261 a high-tech market of growing importance. 1262 1263 The use of international standards results in efficiency for manufacturers and encourages 1264 supplier competition. As a result, costs will be lower, and those savings will benefit 1265 utilities and consumers. 1266 1267 NIST has devoted considerable resources and attention to bilateral and multilateral engagement with other countries to cooperate in the development of international standards for the smart grid. 1268 1269 The NIST Framework and the Smart Grid Interoperability Panel have received widespread 1270 international attention. Examples of recent NIST activities in the international arena include the 1271 following: 1272 1273 • In September 2011, NIST and the European Union's Smart Grid Coordination Group 1274 (SG-CG) published a white paper outlining the two organizations plans for collaboration.⁷⁷ In December 2011, the SGIP signed a Letter of Intent (LOI) with SG-1275 CG. The cooperative efforts between Americans and Europeans have continued with a 1276 1277 number of virtual and face-to-face meetings. The work being undertaken to harmonize 1278 architectures has been especially productive. (See Section 2.4 for further details.) 1279 Under DOE's leadership, NIST and the International Trade Administration (ITA) have • helped establish the International Smart Grid Action Network (ISGAN),⁷⁸ a multinational 1280 collaboration of 24 countries and the European Union. ISGAN complements the Global 1281 Smart Grid Federation,⁷⁹ a global stakeholder organization which serves as an 1282

⁷⁷ See <u>http://www.nist.gov/smartgrid/grid-091311.cfm</u>

⁷⁸ See <u>http://www.iea-isgan.org/</u>

⁷⁹ See <u>http://www.globalsmartgridfederation.org/</u>

1283 1284		"association of associations" to bring together leaders from smart grid stakeholder organizations around the world.
1285 1286 1287 1288 1289 1290 1291 1292 1293	•	NIST has played a key role in smart grid-related meetings held by the Asia-Pacific Economic Cooperation (APEC). With 21 members—referred to as "member economies"—APEC is the premier Asia-Pacific economic forum, representing approximately 40 percent of the world's population, 54 percent of world GDP, and 44 percent of world trade. APEC's primary goal is to support sustainable economic growth and prosperity in the Asia-Pacific region. The United States, on behalf of the Asia Pacific Economic Cooperation (APEC) Subcommittee on Standards and Conformance, organized a Workshop on Regulatory Approaches to Smart Grid Investment and Deployment, held May 2012 in Quebec City, Canada.
1294 1295 1296 1297	•	In July 2011, the SGIP held its first international face-to-face meeting in Montreal, Canada. At that meeting, the SGIP signed an LOI with the Korea Smart Grid Standardization Forum (KSGSF). One outcome from the agreement was a joint workshop held by the two organizations in Irving, Texas in December 2012.
1298 1299	•	In 2012, the SGIP also signed LOIs with three other national organizations representing several different countries:
1300		• The Japan Smart Community Alliance (March 2012)
1301		o Ecuador's Centro Nacional de Control de Energía (July 2012)
1302 1303		 Colombia's ICONTEC, the country's national standards organization (December 2012)
1304 1305	•	In 2013, the SGIP signed an LOI with Brazil's Inmetro, the National Institute of Metrology, Quality, and Technology (November 2013).
1306 1307 1308 1309	•	On issues related to testing and certification, NIST has held an introductory collaboration meeting including testing with a Korean smart grid delegation, as well as coordination with European Union testing participants within the Smart Grid Collaboration Group (SG-CG). (See Section 7.5.3 for more details.)

2.4. International Efforts to Align Architectures

Because there are several architectures being developed by different Smart Grid stakeholder
groups, NIST and the SGIP must coordinate with these groups to align or harmonize the
architectures that will exist within the Smart Grid architectural framework, evaluating how well
they support the architectural goals listed in Section 5.2. In the broadest perspective, the
architectural framework being developed by the Smart Grid Architecture Committee (SGAC) of
the SGIP provides an overarching perspective with respect to other architectural efforts. These
architectures will be evaluated against the architecture artifacts, Smart Grid Architecture

1319 Methodology (SGAM), semantic framework, standards and architecture evaluation criteria, and 1320 service-oriented principles.

- 1321 Architecture alignment efforts are under way with (but are not limited to) the following groups:
- The Institute of Electrical and Electronic Engineers (IEEE) P2030 developed a logicallevel view of the smart grid organized into three major areas: physical, communications, and information. This logical architecture conforms to the NIST Conceptual Reference Model and provides a set of defined interfaces for the smart grid. A SGAC/P2030 harmonization activity completed in late 2011 provided the IEEE P2030 team with several recommendations that were incorporated into their work.
- 1328 1329 The European Commission's Mandate 490 (EU-M490) for Smart Grid with the European • 1330 Telecommunications Standards Institute (ETSI), European Committee for Standardization (Comité Européen Normalisation - CEN), and the European Committee 1331 1332 for Electrotechnical Standardization (CENELEC), completed their first version of the Smart Grid Reference Architecture in November 2012.⁸⁰ The document incorporated 1333 comments and suggestions from the SGAC. This group is now working on the second 1334 1335 release with an aligned architecture approach (Smart Grid Architecture Methodology -1336 SGAM) sharing work developed by both groups. Both groups' goals are to provide the basis for an architectural process leveraging The Open Group Architecture Framework 1337 1338 and Service Oriented Ontology. The goal is to provide stakeholders with the tools 1339 necessary to quickly identify and define their requirements that include interoperability 1340 and application specifications. The work is focused on the requirements of European Union and NIST/SGIP stakeholders. ETSI/CEN/CENELEC, NIST, and the SGIP are 1341 1342 working on a collaborated architecture, with resulting deliverable ready for review in late 1343 2013.
- The SGAC has also initiated efforts to collaborate on architecture harmonization with: 1345
- 1346oThe Chinese Electrical Power Research Institute (CEPRI). (The initial1347roadmap resembles much of the work done in the EU and the United States,1348with some very specific changes that support the difference in the Chinese1349market.)
- 1350oThe Korea Smart Grid Association (KSGA). (The KSGA has not published an
architecture document yet, but pieces of the architecture have been released,
including IT, physical field devices, and interfaces.)
- 1353oThe Japanese Federal Government. (Architecture work has been focused, to a1354large extent, on the customer domain with strong links to the other six NIST1355Conceptual Reference Domains.)
- 1356oThe International Electrotechnical Commission (IEC) 62357 (CIM Reference1357Architecture) and TC8 WG 5 and 6 (Use Cases) teams are working with NIST

⁸⁰ See <u>http://ec.europa.eu/energy/gas_electricity/smartgrids/doc/xpert_group1_reference_architecture.pdf</u>

1358and the SGAC to define an aligned architectural process consistent with the1359SGAM including their perspective, recommendations, and artifacts as1360necessary.

1361

1362 Collaboration with additional international groups to harmonize architectures will be initiated as1363 they are identified.

1364 2.5. Key Attributes--Standards and Conformance

1365
1366 The smart grid, unprecedented in its scope and breadth, will demand significant levels of
1367 cooperation to fully achieve the ultimate vision described in Section 2.1. Efforts directed toward
1368 enabling interoperability among the many diverse components of the evolving smart grid must
1369 address the following issues and considerations.

1370 Standards are critical to enabling interoperable systems and components. Mature, robust

1371 standards are the foundation of mass markets for the millions of components that will have a role

1372 in the future smart grid. Standards enable innovation where thousands of companies may

1373 construct individual components. Standards also enable consistency in systems management and

1374 maintenance over the life cycles of components. Criteria for smart grid interoperability standards

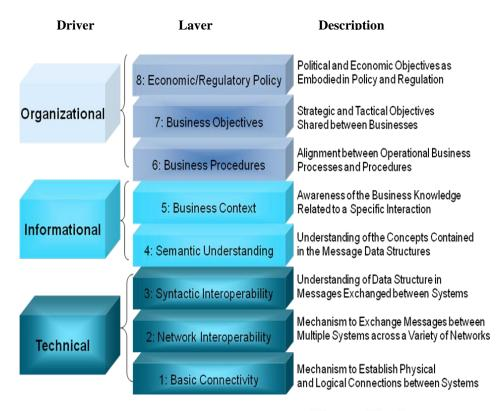
- are discussed further in Chapter 4.
- 1376 Sound interoperability standards will ensure that sizable public and private sector technology
- 1377 investments are not stranded. Such standards enable diverse systems and their components to
- 1378 work together and to securely exchange meaningful, actionable information.
- 1379 Clearly, there is a need for concerted action and accelerated efforts to speed the development of
- high-priority standards. But the standards development, prioritization, and harmonization process
- 1381 must be systematic, not ad hoc.
- 1382 Moreover, while standards are necessary to achieve interoperability, they are not sufficient. A
- 1383 conformance testing and certification framework for smart grid equipment is also essential. The
- 1384 SGIP has developed an overall framework for conformance testing and certification, and steps
- have been taken toward implementation. This topic is discussed in greater detail in Chapter 7.

1386 Different Layers of Interoperability

- 1387 Large, integrated, complex systems require different layers of interoperability, from a plug or
- 1388 wireless connection to compatible processes and procedures for participating in distributed
- 1389 business transactions. In developing the Smart Grid Architectural Methodology (SGAM)
- 1390 described in Chapter 5, the high-level categorization approach developed by the GridWise
- 1391 Architecture Council (GWAC) was considered.⁸¹
- 1392Referred to as the "GWAC stack," the eight layers shown in Figure 2-3 comprise a vertical1393cross-section of the degrees of interoperation necessary to enable various interactions and

⁸¹ GridWise Architecture Council, GridWise Interoperability Context-Setting Framework. March 2008.

- 1394 transactions on the Smart Grid. Very simple functionality, such as the physical equipment layer
- and software for encoding and transmitting data, is confined to the lowest layers.
- 1396 Communication protocols and applications reside on higher levels, with the top levels reserved
- 1397 for business functionality. As functions and capabilities increase in complexity and
- 1398 sophistication, more layers of the GWAC stack are required to interoperate to achieve the desired
- 1399 results. Each layer typically depends upon—and is enabled by—the layers below it.
- 1400
- 1401
- 1402



Configuration Security & **Operation &** & Evolution Safety Performance Interoperability Categories 8: Economic/Regulatory Policy \uparrow 1 ተ 1 1 Τ \uparrow \uparrow T Organizational 7: Business Objectives (Pragmatics) **Fransaction & State Management** System Evolution & Scalability Shared Meaning of Content Discovery & Configuration Time Synch & Sequencing 6: Business Procedures Resource Identification System Preservation Security & Privacy Quality of Service Logging & Auditing 5: Business Context Informational (Semantics) 4: Semantic Understanding 3: Syntactic Interoperability Technical 2: Network Interoperability (Syntax) 4 4 4 4 + $\mathbf{1}$ 1: Basic Connectivity

Cross-cutting Issues

1404

1403

Fig. 2-3. The GridWise Architecture Council's eight-layer stack provides a context for determining smart grid interoperability requirements and defining exchanges of information.⁸²

⁸² See <u>http://www.gridwiseac.org/about/imm.aspx</u>

- 1408 The most important feature of the GWAC stack is that the layers define well-known interfaces
- 1409 which are loosely-coupled: establishing interoperability at one layer enables flexibility at other
- 1410 layers. The most obvious example of this is seen in the Internet: with a common Network
- 1411 Interoperability layer, the Basic Connectivity Layer can vary from Ethernet to WiFi to optical
- 1412 and microwave links, but the different networks can exchange information in the same common
- 1413 way. The GWAC stack is further discussed in the NIST Framework 1.0.⁸³
- 1414 As discussed in Section 2.4, work is being pursued by the SGAC, EU M490, and IEC62357 to
- 1415 align the "GAWC Stack" layers with the SGAM use of The Open Group Architecture
- 1416 Framework (TOGAF).
- 1417

⁸³ See <u>http://www.nist.gov/public_affairs/releases/upload/smartgrid_interoperability_final.pdf</u>

1420 **3.** Smart Grid Interoperability Panel (SGIP)

1421 **3.1.** Overview

1422

This chapter summarizes how NIST has worked—and will continue to work—with the smart
grid community to coordinate and accelerate the development of standards and protocols that
will ensure the interoperability of the smart grid. Section 3.2 reviews the process used during
2008 and 2009, prior to the formal establishment of the Smart Grid Interoperability Panel
(SGIP). Section 3.3 reviews the process used during 2010-2012, when SGIP was operating as a
public-private partnership under the administration of NIST and the contracted SGIP

- Administrator. Section 3.4 reviews the process used after January 2013, when SGIP began
- 1430 operating as an industry-led non-profit organization. Section 3.5 discusses the Catalog of
- 1431 Standards, a product of the SGIP.

1432 While the organizational mechanisms and processes that NIST has used to interact with the smart

grid community have evolved over the past five years, the underlying purpose and principlesguiding this interaction remain the same.

1435 The purpose of NIST's interaction with the smart grid community is to coordinate and accelerate 1436 the development of standards and protocols that will ensure the interoperability of the smart grid.

- 1437 The principles that NIST uses to guide its interactions are the following:
- 14381. Openness NIST-sponsored meetings are open to the public. Documents are posted1439in a public collaboration environment. Membership is not required to attend meetings1440or to access the collaborative web site.
- 14412.<u>Balance</u> NIST seeks input and feedback from across the smart grid community.1442The SGIP's governance configuration was structured to balance representation across144322 electric industry segments.
- 14443. Consensus NIST encourages consensus-driven processes. "Consensus" means the1445general agreement of those involved. For example, chairs of working groups consider1446all views, proposals, and objections, and endeavor to reconcile them.
- 14474. Harmonization NIST encourages standards harmonization across multiple1448Standards-Setting Organizations (SSOs). The SGIP was established to identify and1449help to coordinate harmonization when overlaps or "identified points of1450interoperability" require it.

1451 **3.2. Pre-SGIP: 2008 and 2009**

1452 This period covers the time between the enactment of "The Energy Independence and Security 1453 Act of 2007" (EISA) and the establishment of the Smart Grid Interoperability Panel (SGIP). EISA was signed into law by President George W. Bush on December 19, 2007, and the SGIPwas formally launched on November 19, 2009.

Building on initial planning and stakeholder engagement begun in 2008, NIST articulated and
began to implement—in early 2009—a three-phase plan to carry out its EISA-assigned
responsibilities. The plan was designed to rapidly identify an initial set of standards, while
providing a robust process for continued development and implementation of standards as needs
and opportunities arise and as technology advances. The three phases were:

- 1461 Engage stakeholders in a participatory public process to identify applicable standards and • 1462 requirements, and gaps in currently available standards, and priorities for additional standardization activities. With the support of outside technical experts working under 1463 contract, NIST compiled and incorporated stakeholder inputs from three public 1464 1465 workshops into the NIST-coordinated standards-roadmapping effort. Key technical contributions during this time period were provided by a cybersecurity coordination task 1466 group and six Domain Expert Working Groups (DEWGS) established by NIST, with the 1467 1468 assistance of DOE and GWAC.
- Establish a Smart Grid Interoperability Panel forum to drive longer-term progress. The SGIP was designed to serve as a representative, reliable, and responsive organizational forum which would sustain continued development of interoperability standards.
- Develop and implement a framework for conformity testing and certification. Testing and certification of how standards are implemented in smart grid devices, systems, and processes are essential to ensure interoperability and security under realistic operating conditions. NIST, in consultation with stakeholders, began to develop an overall framework for testing and certification.
- 1477 NIST was successful in completing the first phase in late 2009, and it laid the foundation for1478 phases two and three.
- 1479 The interaction of NIST and the smart grid community during this time period is documented in
- 1480 Release 1.0 of the NIST Framework and Roadmap for Smart Grid Interoperability Standards.⁸⁴
- 1481 Section 1.2 of that publication described the steps that NIST undertook to engage diverse
- stakeholders in the identification of the first set of applicable smart grid standards. It also
- 1483 described the initial priorities for developing new standards that address gaps identified in public
- 1484 workshops and through NIST outreach to stakeholders and formal public reviews of draft
- 1485 versions of the document. The document distilled insights, analyses, and recommendations from
- 1486 members of the general public, proffered during stakeholder-engagement workshops that
- 1487 involved over 1,500 people and four rounds of public review formally announced in *Federal*
- 1488 Register notices.

⁸⁴ The draft of Release 1.0 of the Framework was made available for public review on September 24, 2009 (see <u>http://nist.gov/smartgrid/smartgrid_092409.cfm</u>), and the final version of the document was released on January 19, 2010 (see <u>http://nist.gov/smartgrid/smartgrid_011910.cfm</u>). The full document is available online (see <u>http://www.nist.gov/public_affairs/releases/upload/smartgrid_interoperability_final.pdf</u>).

1489 Key deliverables that were developed during the 2008-2009 time period are described in Release1490 1.0, including the following:

- A conceptual reference model to facilitate design of an architecture for the smart grid overall and for its networked domains
- An initial set of 75 standards identified as applicable to the smart grid
- Priorities for additional standards—revised or new—to resolve important gaps
- Action plans under which designated standards-setting organizations will address these priorities
- An initial smart grid cybersecurity strategy and associated requirements

1498 **3.3.** SGIP, the Public-Private Partnership: 2010 - 2012

1499 This period covers the time from the formal establishment of SGIP as a government-funded

public-private partnership in November 2009 until SGIP transitioned to an industry-led non profit organization in December 2012.⁸⁵

A description of how the SGIP was organized, governed, and operated during this period can be
 found in Chapter 5 ("Smart Grid Interoperability Panel") of Release 2.0 of *NIST Framework and Roadmap for Smart Grid Interoperability Standards*.⁸⁶

- 1505 The government-funded SGIP, which consisted of organizations spread among 22 categories of 1506 smart grid stakeholders, had three primary functions:
- To oversee activities intended to expedite the development of interoperability and cybersecurity specifications by standards-setting organizations (SSOs)
- To provide technical guidance to facilitate the development of standards for a secure, interoperable smart grid
- To specify testing and certification requirements necessary to assess the interoperability
 of smart grid-related equipment
- 1513 Overall direction and guidance for the organization was provided by a combination of NIST;

1514 EnerNex, which served as the contracted SGIP Administrator; and the Governing Board and its

1515 committees.

⁸⁵ The transition of SGIP from the government-funded to the industry-led organization occurred over a period of several months, with the two organizations operating in parallel for a period in late 2012 and early 2013.

⁸⁶ The draft of Release 2.0 of the Framework was made available for public review on October 25, 2011 (see <u>http://nist.gov/smartgrid/grid-102511.cfm</u>), and the final version of the document was released on February 28, 2012. (see <u>http://nist.gov/smartgrid/framework-022812.cfm</u>). The full document is available online (see <u>http://www.nist.gov/customcf/get_pdf.cfm?pub_id=910824</u>).

1516	The SGIP's working groups included the following:				
1517 1518	• Priority Action Plans (PAPs) – For more information about the 22 PAPs operating during this time period, see Appendix D.				
1519 1520	• Domain Expert Working Groups (DEWGs) – The seven DEWGs operating during this time period were:				
1521	o Building-to-Grid (B2G)				
1522	• Business and Policy (BnP)				
1523	• Distributed Renewables, Generators, and Storage (DRGS)				
1524	• Home-to-Grid (H2G)				
1525	o Industry-to-Grid (I2G)				
1526	• Transmission and Distribution (T&D)				
1527	o Vehicle-to-Grid (V2G)				
1528 1529	 Standing Committees and Permanent Working Groups – The four groups operating during this time period were: 				
1530	• Cybersecurity Working Group (CSWG)				
1531	• Implementation Methods Committee (IMC)				
1532	• Smart Grid Architecture Committee (SGAC)				
1533	• Smart Grid Testing and Certification Committee (SGTCC)				
1534	• Other Working Groups – The two groups operating during this time period were:				
1535	• Electromagnetic Interoperability Issues (EMII)				
1536	• Gas Infrastructure Working Group				
1537 1538 1539 1540 1541 1542 1543 1544 1545	are currently archived) on the NIST Smart Grid Collaboration Wiki. ⁸⁷ The Smart Grid Wiki was an open collaboration site for the entire smart grid community to work with NIST on a technical level to develop a framework for smart grid interoperability standards. In addition, the Smart Grid Wiki was a public portal to emerging technical documents written by working groups and committees helping to develop the framework. This site was used by the Smart Grid Interoperability Panel (SGIP) during the 2009-2012 period, when SGIP was organized as a public-private partnership. The documents included on this site reflect the work done during that				

¹⁵¹⁶ The SGIP's working groups included the following:

⁸⁷ http://collaborate.nist.gov/twiki-sggrid/bin/view/SmartGrid/WebHome

- 1546 As part of its Charter objectives during this time period, the SGIP produced and maintained a
- 1547 Catalog of Standards (CoS). The CoS is a compendium of standards and practices considered to
- be relevant for the development and deployment of a robust and interoperable smart grid. The
- 1549 CoS provides a key—but not exclusive—source of input to the NIST process for coordinating
- the development of a framework of protocols and model standards for an interoperable smart
- grid. The extensive information included for each entry will also be a useful resource for utilities,
- 1552 manufacturers, regulators, consumers, and other smart grid stakeholders. The SGIP assembled
- this set of documents as a reference to the smart grid community, and it is not anticipated that the standards will be made mendetory. (For more information on the Catelog of Standards, see
- 1554 standards will be made mandatory. (For more information on the Catalog of Standards, see
- 1555 Section 3.5.)
- 1556 During this highly productive three-year period, 2010-2012, the SGIP energized the smart grid
- 1557 stakeholder community to complete 11 Priority Action Plans, establish the Catalog of Standards
- 1558 (CoS), and approve 58 standards into the CoS. Two key publications released during this time
- 1559 period were NISTIR 7628: *Guidelines for Smart Grid Cyber Security* (released in August
- 1560 2010)⁸⁸ and the Interoperability Process Reference Manual (IPRM) (released in January 2012).⁸⁹
- 1561 Release 2.0 of the NIST Framework included detailed information on the wide range of work
- 1562 products and deliverables in key technical areas such as architecture (Chapter 3), cybersecurity
- 1563 (Chapter 6), and testing and certification (Chapter 7).
- 1564 By the end of 2012, NIST had substantially completed Phases 2 and 3 of its three-phase plan (see 1565 Section 3.2).
- 1566 In addition to the useful technical work products—such as the NISTIR 7628, the IPRM, and the
- 1567 Catalog of Standards—the SGIP provided one other important product—the stakeholder-
- 1568 engagement process itself. This process has been recognized within the federal government as an
- 1569 effective method by which the government can convene and engage key stakeholders to address
- 1570 important technical issues facing the nation. For example, the Cybersecurity Framework process
- 1571 that NIST is using to carry out Executive Order 13636, "Improving Critical Infrastructure
- 1572 Cybersecurity,"⁹⁰ draws heavily on the successful SGIP experience.⁹¹
- 1573 Successful methodology implemented during the SGIP stakeholder-engagement process included
- 1574 the use of appropriate governance methods, a large stakeholder base, differing group structures
- 1575 ranging from tiger teams to the Governing Board, the use of technical champions, and the use of
- 1576 several collaborative tools, as described in the following list:
- 15771.Successful Governance Model. The governance model was a key factor in the overall1578project success. NIST provided guidance and "behind-the-scenes" assistance that resulted

⁸⁹ See <u>https://collaborate.nist.gov/twiki-</u> sggrid/pub/SmartGrid/SmartGridTestingAndCertificationCommittee/IPRM_final_-_011612.pdf

 $^{91} See \ \underline{http://www.sgip.org/nist-to-play-major-role-in-administrations-executive-order-on-improving-critical-infrastructure-cybersecurity/#sthash.Q1Vv97Gy.dpbs$

⁸⁸ See <u>http://www.nist.gov/smartgrid/upload/nistir-7628_total.pdf</u>

⁹⁰ See <u>http://www.nist.gov/itl/cyberframework.cfm</u>

- 1579 in tasks being accomplished in a prioritized way using NIST staff and funded contractors. Governance was provided by the Project Management Office (PMO), the Governing 1580 Board, and the Plenary Officers. The PMO was established and managed by the SGIP 1581 1582 Administrator, and it functioned as a collaboration between NIST and the SGIP leadership, with inputs from the volunteer committee leads. The PMO ensured that 1583 1584 priorities were addressed, that common processes were developed and used across the 1585 organization, and that regular status reporting occurred. The Governing Board was elected and attracted key leaders in the industry. The Plenary Officers helped to provide 1586 the day-to-day operational leadership and gave the volunteer members a voice in the 1587 1588 organization.
- 1589 2. Stakeholder Engagement. The SGIP featured many stakeholder categories, and despite 1590 concerns about managing such a large number of stakeholders, the large stakeholder group was effective. The SGIP had 22 stakeholder communities, with each community 1591 having one elected representative on the Governing Board. In addition, SGIP members 1592 1593 elected three "At Large" Governing Board positions not tied to a particular stakeholder community but which were seen as cross-cutting. The large number of stakeholders gave 1594 many people the opportunity to run for the Governing Board and become active 1595 participants and proponents of the process. 1596
- 1597
 3. Engaged Active Leadership. Strong and engaged leadership on committees/working 1598
 1598
 1599
 1600
 1600
 1601
 3. Engaged Active Leadership. Strong and engaged leadership on committees/working groups encouraged volunteer participants to contribute. It was even more important that leadership was open, unbiased, and willing to listen to all views to facilitate consensus solutions. Committee leadership and program administrators who were very active communicators helped to maintain a strong engagement with volunteer participants.
- 1602
 4. <u>Standardized Methodology.</u> The development of standard documentation and processes was a key advantage. PMO guidance and diligence worked well to ensure consistent processes were used. Consistent processes allowed momentum to build throughout the SGIP.
- 1606
 5. <u>The NIST Smart Grid Collaboration Wiki and the Information Knowledge Base (IKB).</u>
 1607
 1608
 1608
 1609
 1609
 1609
 1609
 1609
 1609
 1609
 1609
 1609
 1609
 1609
 1609
 1609
 1609
 1609
 1609
 1609
 1609
 1609
 1609
 1609
 1609
 1609
 1609
 1609
 1609
 1609
 1609
 1609
 1609
 1609
 1609
 1609
 1609
 1609
 1609
 1609
 1609
 1609
 1609
 1609
 1609
 1609
 1609
 1609
 1609
 1609
 1609
 1600
 1600
 1600
 1600
 1600
 1600
 1600
 1600
 1600
 1600
 1600
 1600
 1600
 1600
 1600
 1600
 1600
 1600
 1600
 1600
 1600
 1600
 1600
 1600
 1600
 1600
 1600
 1600
 1600
 1600
 1600
 1600
 1600
 1600
 1600
 1600
 1600
 1600
 1600
 1600
 1600
 1600
 1600
 1600
 1600
 1600
 1600
 1600
 1600
 1600
 1600
 1600
 1600
 1600
 1600
 1600</li
- 6. <u>Priority Action Plans (PAPs).</u> The PAPs were projects run under a common PMOdirected process that addressed standards gaps or harmonization needs. PAP working groups developed rich standards requirements across multiple stakeholder communities, which were then passed to the applicable SSOs. The PAPs then verified the SSO standards/guidelines output to ensure the requirements were met. Because the SSOs were involved in the PAPs, they made the PAP requirements priorities for their standards development activities within the SSO organizations.
- 1618
 7. <u>Tiger Teams.</u> Tiger Team meetings were an important tool for successfully resolving
 1619 issues that arose. The Tiger Teams did not bypass the regular process but did allow key
 1620 stakeholders to produce useful, publicly reviewable results.

- 1621
 8. <u>Collaborative Tool Set.</u> The NIST Smart Grid Collaboration Wiki, webinars, and mail
 1622
 1623
 1624
 8. <u>Collaborative Tool Set.</u> The NIST Smart Grid Collaboration Wiki, webinars, and mail
 1625
 1626
 1627
 1628
 1629
 1629
 1629
 1620
 1620
 1620
 1621
 1621
 1622
 1622
 1623
 1624
 1624
 1624
 1625
 1626
 1627
 1627
 1628
 1629
 1629
 1620
 1620
 1620
 1621
 1621
 1622
 1622
 1623
 1624
 1624
 1624
 1625
 1626
 1627
 1628
 1629
 1629
 1620
 1620
 1620
 1621
 1621
 1622
 1622
 1623
 1624
 1624
 1624
 1625
 1626
 1627
 1628
 1629
 1629
 1620
 1620
 1620
 1620
 1621
 1621
 1621
 1622
 1622
 1624
 1624
 1624
 1625
 1626
 1627
 1628
 1629
 1629
 1620
 1620
 1620
 1620
 1620
 1621
 1621
 1622
 1622
 1624
 1624
 1624
 1625
 1626
 1627
 1628
 1629
 1629
 1620
 1620
 1620
- 1625
 9. <u>Technical Champions.</u> "Technical Champions" is a term to describe an expert funded 1626 through a NIST contract to address a specific technical need. Technical champions 1627 contributed to the various SGIP committees, working groups, and PAP project efforts.
 1628 They were instrumental in accelerating the work of the SGIP and were assigned based on 1629 priorities and budgeting realities. Technical champions not only advanced the technical 1630 work, but also served as group leaders and administrators.
- 163110. Virtual and In-Person Meetings. Conference calls and Face-to-Face (F2F) meetings were1632both essential formats for exchanging information and reaching consensus. Conference1633calls succeeded in moving tasks forward between regular F2F meetings. Regularly1634scheduled meetings and ad-hoc meetings based upon known targets allowed teams to1635accomplish most tasks. F2F meetings provided a venue for working out agreements on1636topics not resolved or even addressed during conference calls.
- 1637 11. <u>Building Membership.</u> During this period, the SGIP grew to be a forum with over 790
 1638 organizational members and over 1900 individual members. Because the SGIP was
 1639 government-sponsored during this time period, there were no membership dues.

1640 **3.4.** SGIP, the Industry-Led Non-Profit Organization: 2013 - Ongoing

1641 In December 2012, the SGIP transitioned its functions from a government-funded public-private

- partnership to an industry-led non-profit organization. The organization, organized as a 501(c)(3) non-profit, is legally known as "Smart Grid Interoperability Panel 2.0, Inc."
- 1644 Almost all elements of the purpose, structure, and processes of the government-funded
- 1645 organization were carried over to the industry-led organization. The PAPs, DEWGs, Standing
- 1646 Committees, Working Groups, and Catalog of Standards were all continued in the new
- 1647 organization. In a few cases, there were name changes (e.g., the Cybersecurity Working Group
- 1648 became the Smart Grid Cybersecurity Committee). The overall guidance of the organization is
- 1649 now provided by the Board of Directors, which assumed many functions of the Governing
- 1650 Board. For further details on SGIP's current structure, governance, and ongoing activities, please
- 1651 consult the organization's website (<u>www.sgip.org</u>).⁹²
- 1652 NIST continues to be an active member of the organization, providing active technical
- 1653 participation and leadership in committees and working groups. SGIP's relationship with NIST
- 1654 is expressed in a Memorandum of Understanding (MOU) signed by both parties in December
- 1655 2012, in which NIST and the SGIP agree to work on "appropriate strategies for the success of the
- 1656 national goals for a smart grid interoperability standards framework." The MOU describes how
- 1657 the SGIP will cooperate with NIST to continue to evolve the framework, promote the

⁹² See <u>http://sgip.org</u>

development of interoperability standards, and provide specific leadership roles for NIST in the
 SGIP.⁹³

In December 2012, NIST posted an Announcement of Federal Funding Opportunity for a "Smart
 Grid Interoperability Standards Cooperative Agreement Program."⁹⁴ The announcement
 described the proposed program as follows:

1663 The project process, in which NIST will have substantial participation, coordinates all stakeholders of the smart grid to accelerate standards development and harmonization 1664 1665 and advance the interoperability and security of smart grid devices and systems. This activity involves developing use cases, identifying gaps and overlaps in smart grid 1666 standards, developing requirements that address these gaps, and developing plans to 1667 1668 achieve coordination with standards development organizations (SDOs) and standards setting organizations (SSOs) to incorporate these requirements into existing or new 1669 standards and guidelines in a timely way. The process involves interaction with the smart 1670 grid community using principles of transparency, accountability, inclusiveness and 1671 1672 consensus.

1673 Specifically, the awardee will work cooperatively with NIST to:

1674 1675 1676 1677	1.	Provide the technical guidance and coordination necessary to facilitate the development of secure and reliable standards for smart grid interoperability, including development of smart grid architectural principles and conceptual framework;
1678 1679 1680 1681	2.	Identify and specify the necessary testing and certification requirements, including providing the underlying rationale and implementation guidance where appropriate, to assess the achievement of interoperability using smart grid standards;
1682 1683 1684	3.	Oversee the performance of these activities to achieve significant output and outcomes useful to the smart grid community, in order to maintain momentum and achievement;
1685 1686	4.	Proactively inform and educate smart grid industry stakeholders on the definition of, and the benefits attributable to, interoperability; and
1687 1688	5.	Conduct outreach to similar organizations in other countries to help establish global interoperability alignment.
1689 1690 1691	Interoperability Pa	of a competitive solicitation and review process, SGIP ("Smart Grid anel 2.0, Inc.") was awarded the cooperative agreement in April 2013. The budget and performance period through the end of 2015, provides SGIP with

1692 up to \$ 2.75 million, based on continued progress and subject to the availability of funds.

⁹³ http://members.sgip.org/apps/group_public/download.php/1162/Signed%20NIST%20-%20SGIP%20MOU.pdf

⁹⁴ <u>http://www.nist.gov/smartgrid/upload/NIST-20121129-Smart-Grid-FFO.pdf</u>

1693 Throughout 2013, NIST and SGIP have worked together as outlined in the cooperative agreement. The substance of that ongoing work is described in the following chapters of this 1694

third release of the framework document (Release 3.0), which deal with the key technical areas 1695

- 1696 involved with smart grid interoperability, including the following:
- 1697 • Architecture (Chapter 5)
 - Cybersecurity (Chapter 6)
 - Testing and Certification (Chapter 7) •
- 1701 3.5. **SGIP Catalog of Standards**
- 1702 As part of its Charter objectives, the SGIP produces and maintains a Catalog of Standards (CoS). 1703 1704 More details on the CoS and on the standards currently listed in the CoS are available from the SGIP website.⁹⁵ 1705
- 1706

1698

1699

1700

1707 The CoS is a compendium of standards and practices considered to be relevant for the development and deployment of a robust and interoperable smart grid. The CoS provides a 1708 1709 key—but not exclusive—source of input to the NIST process for coordinating the development 1710 of a framework of protocols and model standards for an interoperable smart grid. The extensive information included for each entry will also be a useful resource for utilities, manufacturers, 1711 1712 regulators, consumers, and other smart grid stakeholders. The SGIP is assembling this set of 1713 documents as a reference to the smart grid community, and does not anticipate that the standards 1714 will be made mandatory.

1715

1716 The CoS review process evaluates smart grid interoperability standards against set criteria as determined by review teams from the architecture, cybersecurity, testing and certification 1717 1718 working groups, and the Program Management Office. Individual SGIP members vote on 1719 whether to include the standard(s) in the CoS, with an affirmative vote from 75% of the voting 1720 pool needed for inclusion.

1721

The CoS⁹⁶ was not designed to select favorites or to eliminate competition within the standards 1722 arena. Therefore, it could contain multiple standards or guidelines that accomplish similar 1723 1724 interoperability goals and that have equivalent functionality. Some CoS standards entries contain 1725 optional elements that are not required for all implementations. The CoS makes no guarantees, 1726 and it does not warrant that compliance with the CoS standards will achieve interoperability. Rather, voting for inclusion in the CoS is based on five criteria: 1727

- 1728 1729
- 1. Relevancy: The standard facilitates interoperability related to the integration of smart grid devices or systems. As defined by EISA, relevant smart grid capabilities are: 1730
- 1731

⁹⁵ http://www.sgip.org/catalog-of-standards/#sthash.grBvHQ9d.dpbs

⁹⁶ http://www.sgip.org/catalog-of-standards/#sthash.6eKIWM4k.dpbs

1732	• Improved reliability, security and efficiency of the smart grid;
1733	• Dynamic optimization of grid operations and resources, with full cybersecurity;
1734 1735	 Deployment and integration of distributed resources and generation, including renewable resources;
1736 1737	 Development and incorporation of demand response, demand-side resources, and energy-efficiency resources;
1738	 Deployment of "smart" technologies97;
1739	 Integration of "smart" appliances and consumer devices
1740 1741	 Deployment and integration of advanced electricity storage and peak-shaving technologies98;
1742	 Provision to consumers of timely information and control;
1743 1744	• Development of standards for communication and interoperability of appliances and equipment99; and
1745 1746	 Lowering of unreasonable or unnecessary barriers to adoption of smart grid technologies, practices, and services.
1747 1748 1749	2. <u>Community Acceptance</u> : The standard should be widely acknowledged as facilitating interoperability related to the integration of devices or systems that enable smart grid capabilities.
1750 1751 1752	3. <u>Deployment Suitability</u> : The standard must demonstrate evidence of either having already been deployed or it must be expected to fulfill a smart grid deployment gap with demonstrated adequate performance capabilities in commercial (real-world) applications.
1753 1754 1755 1756 1757	4. <u>Interface Characterization</u> : The relevant portions of the standard focus on requirements for integration and interaction through well-defined interfaces. The standard facilitates independence and flexibility in device or system design and implementation choices.
1758 1759 1760 1761	5. <u>Document Maintenance</u> : The standard is supported by a multi-member organization that will ensure that it can be unambiguously referenced, that it is regularly revised and improved to meet changing requirements, and that there is a strategy for ensuring its continued relevance.
1762 1763 1764 1765 1766	Compliance with a standard does not guarantee interoperability. Though standards facilitate interoperability, they rarely, if ever, cover all levels of agreement and configuration required in practice. As a part of its work program, the SGIP has defined a testing and certification framework for test programs that may be applied to the equipment, devices, and systems built to

⁹⁷ Real-time, automated, interactive technologies that optimize the physical operation of appliances and consumer devices for metering, communications concerning grid operations and status, and distribution automation.

⁹⁸, Including plug-in electric and hybrid electric vehicles, and thermal-storage air conditioning.

⁹⁹ Connected to the electric grid, including the infrastructure serving the grid

- 1767 the standards listed in the CoS. If these test programs are applied, they will substantiate that
- 1768 implementations designed to the respective standards not only have compliance with the
- standards, but are also interoperable with one another. The CoS entry will indicate when test 1769
- 1770 profiles have been defined and testing organizations identified for a particular standard.
- 1771
- 1772 The SGIP PMO is responsible for the process of standards inclusion in the Catalog of Standards.
- 1773 During the original SGIP tenure (2009-2012), 58 Smart Grid standards underwent full
- 1774 independent reviews by SGIP experts in the areas of cybersecurity and architecture.
- 1775 Additionally, the standards underwent a Governing Board review and the SGIP plenary voting
- 1776 processes before being approved for inclusion within the CoS.
- 1777
- 1778 The CoS contains both standards and guidelines from smart grid areas including smart metering,
- 1779 substation automation, electric vehicle grid integration, internet and wireless protocol usage,
- 1780 precision time synchronization, synchrophasors, customer energy usage (e.g., Green Button),
- cybersecurity, calendaring/scheduling models, and pricing models. 1781
- 1782
 - 1783 Because of the large number of standards that might be considered for the CoS, it was necessary
 - 1784 to streamline the review process by establishing a CoS review queue. As of September 2013,
 - 1785 there are 82 standards and guidelines being actively tracked in the CoS review queue. These 1786
 - standards and guidelines are being reviewed by the SGIP team experts and will be voted on for
 - 1787 inclusion in the CoS once the review process is completed. This process has been transferred to
 - 1788 the industry-led SGIP with essentially the same process.
 - 1789
 - 1790

4. 1792 **Standards Identified for Implementation** 1793 1794 **Guiding Principles and Process Used for Identifying Interoperability Standards** 4.1. 1795 1796 The Energy Independence and Security Act of 2007 (EISA) assigned the National Institute of Standards and Technology (NIST) the responsibility to coordinate the development of an 1797 1798 interoperability framework including model standards and protocols. The identification of the 1799 standards and protocol documents that support interoperability of the smart grid is therefore a 1800 key element of the framework. 1801 1802 Two lists of standards were originally presented in the original Framework Release 1.0 in 1803 January 2010: 1804 1805 1) Table 4-1 in Section 4.3, was a list of smart grid standards and specifications identified 1806 as important for the smart grid. Requirements documents and guidelines were also 1807 included in this table: and 1808 1809 2) Table 4-2 in Section 4.4, contained documents that have, or are likely to have, applicability to the smart grid, subject to further review and consensus development 1810 1811 being carried out through plans identified in this roadmap. 1812 1813 Both of these tables were based on the outcomes of several workshops, individual stakeholder 1814 inputs, Domain Expert Working Group (DEWG) discussions and work products, and public 1815 comments solicited on both the standards and the first release of the framework document. 1816 1817 With the advent of the SGIP, changes were made in the list of identified standards as Priority 1818 Action Plan (PAP) tasks reached completion, and as cybersecurity, architecture, and other 1819 reviews were performed by SGIP committees. Standards were voted upon by the SGIP Plenary 1820 for inclusion in the Catalog of Standards (CoS). New smart grid standards were also identified 1821 for review through activities of the SGIP working groups. Tables 4-1 and 4-2 were updated in 1822 Framework Release 2.0, published in February 2012. 1823 1824 Release 3.0 of the NIST Framework includes additional standards in Table 4-1 that have also 1825 been added to the CoS through the SGIP process. NIST relies strongly upon the SGIP's CoS 1826 process, and its PAP, Working Group, and Committee activities to help fulfill the EISA mission 1827 and to continue to evolve the NIST Framework. These groups identify standards gaps, develop 1828 plans in coordination with SSOs to address standards issues, work with the SSOs to execute 1829 those plans, and perform standards reviews. Finally, the standards under consideration undergo 1830 the SGIP voting process for final approval for the CoS. Once a standard has gone through the 1831 process and is placed on the SGIP CoS, it will most likely be added to the list of identified 1832 standards in the NIST Framework after consideration by NIST and opportunity for public 1833 comments. However, a standard approved for the SGIP CoS may not be immediately added to 1834 Table 4-1 in order to allow time for the standard to mature in order to achieve more alignment 1835 with the guiding principles discussed below, such as achieving greater stakeholder consensus 1836 about the standard, or for more widespread implementation of the standard.

- Although the SGIP CoS was not the only source used for these lists of standards in the NIST
 Framework, it was anticipated that Table 4-1 would approach convergence with the SGIP CoS
 list due to the extensive review process and documentation provided by the SGIP. However, the
 NIST list may differ from the SGIP CoS due to additional inputs used for the NIST Framework.
- 1842 There will also be additional gaps and standards that NIST identifies due to staff expertise and
- 1843 knowledge of the Smart Grid community and stakeholders.
- 1844

The list of standards for further review, Table 4-2, which appeared in previous releases of the NIST Framework, has been removed from this chapter in Release 3.0. The SGIP has stated that it will continue to consider new candidate standards for possible inclusion in the CoS. This change was made because this second list will change more rapidly than Table 4-1, and it will therefore be more difficult to keep this second list up-to-date between releases of the Framework.

The lists of standards in this release of the NIST Framework document include a number ofupdates to those presented in Release 2.0. The changes are as follows:

1853

For Release 3.0, standards added to the list of NIST-identified standards, Table 4-1, have been reviewed and voted on according to the SGIP Catalog of Standards (CoS) process, recommended by the SGIP Governing Board (SGIP GB), and approved by the SGIP plenary. This process will continue as it is intended that all of the standards identified in Table 4-1 in Release 1.0 and Release 2.0 will be reviewed by the SGIP for the CoS. The CoS is further discussed in Section 3.5.

- Several standards that did not exist at the time Release 2.0 were completed in February 2012 have been added to the table. In some cases, the standards added to Table 4-1, which have been reviewed and approved for the CoS according to the SGIP process, are closely related to standards already included on the list.
- 1864

Desirable and nonexclusive guiding principles used in the selection of standards for the framework are given in the inset frames in this section, entitled "Guiding Principles for Identifying Standards for Implementation." NIST has used the criteria listed in these inset frames to evaluate standards, specifications, requirements, and guidelines for inclusion in all versions of the *NIST Framework and Roadmap for Smart Grid Interoperability Standards*. This set of criteria is extensive, and the complete list does not apply to each standard, specification, or guideline listed in Table 4-1. Judgments as to whether each item merits inclusion is made on the

- 1872 basis of combinations of relevant criteria.
- 1873

1874 The items included in Table 4-1 are, in most cases, voluntary consensus standards developed and 1875 maintained by ANSI-accredited and other standards development organizations (SDOs). The 1876 phrases "standards- or specification-setting organizations (SSOs)" and "SDOs" are used loosely 1877 and interchangeably within the standards-related literature. However, for the purpose of this 1878 document, NIST is using the term "SSOs" to define the broader universe of organizations and

- 1879 groups—formal or informal—that develop standards, specifications, user requirements,
- 1880 guidelines, etc. The term "SDOs" is used to define standards development organizations that
- 1881 develop standards in processes marked by openness, balance, and transparency, and

characterized by due process to address negative comments. NIST uses the two terms, SSOs and
SDOs, to address the wide variations in types of organizations that are developing standards,
specifications, user guidelines, and other input, which are then being identified and considered

- 1885 for use in the Smart Grid Framework.
- 1886

1887 Also, in this document, NIST uses the definition of voluntary consensus standards from Office of 1888 Management and Budget (OMB) Circular A-119, Federal Participation in the Development and Use of Voluntary Consensus Standards and in Conformity Assessment Activities, 100 where such 1889 standards are defined as developed and adopted by voluntary consensus standards bodies. For 1890 1891 these voluntary consensus standards, OMB Circular A-119 outlines provisions that require that 1892 the relevant intellectual property owners have agreed to make that intellectual property available 1893 on a non-discriminatory, royalty-free, or reasonable-royalty basis to all interested parties. As 1894 defined in the OMB document, voluntary consensus standards bodies are "domestic or 1895 international organizations which plan, develop, establish, or coordinate voluntary consensus standards using agreed-upon procedures,"¹⁰¹ and have the following attributes: 1) openness, 2) 1896 1897 balance of interest, 3) due process, 4) a process for appeals, and 5) consensus. 1898 1899 Consensus is defined as general agreement, but not necessarily unanimity. Consensus includes a 1900 process for attempting to resolve objections by interested parties. The process includes the 1901 following attributes: 1902 1903 • All comments are considered fairly. 1904 • Each objector is advised of the disposition of his or her objection(s) and the reasons why.

- The consensus body members are given an opportunity to change their votes after reviewing the comments.
- 1907

As a general rule, it is NIST's position that smart grid interoperability standards should be developed in processes that are open, transparent, balanced, and have due process, consistent with the decision of the World Trade Organization's Technical Barriers to Trade Committee Principles for the Development of International Standards.¹⁰² That is, standards should be "developed and maintained through a collaborative, consensus-driven process that is open to participation by all relevant and materially affected parties and not dominated or under the control of a single organization or group of organizations, and readily and reasonably available

101 Ibid.

¹⁰⁰ OMB Circular A-119, Federal Participation in the Development and Use of Voluntary Consensus Standards and in Conformity Assessment Activities, February 10, 1998, see <u>http://standards.gov/a119.cfm</u>

¹⁰² Annex 4, Second Triennial Review of the Operation and Implementation of the Agreement on Technical Barriers to Trade, WTO G/TBT/9, November 13, 2000.

1915 to all for smart grid applications."¹⁰³ In addition, smart grid interoperability standards should be

- 1916 developed and implemented internationally, wherever practical.
- 1917

Because of the massive investment and accelerated timeline for deployment of smart grid
devices and systems, along with the consequent accelerated timetable for standards development

and harmonization, NIST did not originally limit the lists of both identified and candidate

1921 standards to SDO-developed voluntary consensus standards. Rather, Table 4-1 also includes

- 1922 specifications, requirements, and guidelines developed by other SSOs. This was done to ensure
- 1923 that the interoperability framework would reflect the current state and anticipate the future of the
- 1924 smart grid. The SSO documents were developed by user groups, industry alliances, consortia,
- 1925 and other organizations. However, it is envisioned that ultimately these specifications and other
- documents will be used for development of standards by SDOs, and in several cases this hasoccurred.
- 1928

1929 In making the selections of SSO documents listed in this section, NIST attempted to ensure that

documents were consistent with the guiding principles, including that they be open and

accessible. This does not mean that all of the standards and specifications are available for free,

1932 or that access can be gained to them without joining an organization (including those

organizations requiring a fee). It does mean that they will be made available under fair,

reasonable, and nondiscriminatory terms and conditions, which may include monetary compensation. To facilitate the development of the smart grid and the interoperability

1935 framework, NIST has worked with SSOs to find ways to make the interoperability documents

1937 more accessible so that cost and other factors that may be a barrier to some stakeholders are

- 1938 made less burdensome. NIST, the SGIP, and the American National Standards Institute (ANSI)
- 1939 have coordinated to make documentary standards available to SGIP working groups and other

1940 stakeholders for a limited time to support working group and PAP reviews and completion of the

1941 artifacts required for the CoS.

1942

¹⁰³ ANSI Essential Requirements: Due process requirements for American National Standards, Edition: January, 2009, see <u>http://www.ansi.org/essentialrequirements/</u>

Guiding Principles for Identifying Standards for Implementation

For the NIST Framework and Roadmap for Smart Grid Interoperability Standards, List of Identified Standards, Table 4-1, a standard, specification, or guideline is evaluated on whether it:

- Is well-established and widely acknowledged as important to the smart grid.
- Is an open, stable, and mature industry-level standard developed in a consensus process from a standards development organization (SDO).
- Enables the transition of the legacy power grid to the smart grid.
- Has, or is expected to have, significant implementations, adoption, and use.
- Is supported by an SDO or standards- or specification-setting organization (SSO) such as a users group to ensure that it is regularly revised and improved to meet changing requirements and that there is a strategy for continued relevance.
- Is developed and adopted internationally, wherever practical.
- Is integrated and harmonized, or there is a plan to integrate and harmonize it with complementing standards across the utility enterprise through the use of an industry architecture that documents key points of interoperability and interfaces.
- Enables one or more of the framework characteristics as defined by EISA^{*} or enables one or more of the six chief characteristics of the envisioned smart grid.[†]
- Addresses, or is likely to address, anticipated smart grid applications.
- Is applicable to one of the priority areas identified by FERC[‡] and NIST:
 - Demand Response and Consumer Energy Efficiency;
 - o Wide Area Situational Awareness;
 - o Integration of Distributed Renewable Generation and Storage;
 - Electric Transportation;
 - Advanced Metering Infrastructure;
 - Distribution Grid Management;
 - Cybersecurity; and
 - Network Communications.

*Energy Independence and Security Act of 2007 [Public Law No: 110-140] Title XIII, Sec. 1305.

[†] U.S. Department of Energy, Smart Grid System Report, July 2009.

[‡] Federal Energy Regulatory Commission, *Smart Grid Policy*, 128 FERC ¶ 61,060 [Docket No. PL09-4-000] July 16, 2009. See <u>http://www.ferc.gov/whats-new/comm-meet/2009/071609/E-3.pdf</u>

1943 1944 1945

Guiding Principles for Identifying Standards for Implementation (cont'd)

- Focuses on the semantic understanding layer of the GWAC stack,^{*} which has been identified as most critical to smart grid interoperability.
- Is openly available under fair, reasonable, and non-discriminatory terms.
- Has associated conformance tests or a strategy for achieving them.
- Accommodates legacy implementations.
- Allows for additional functionality and innovation through:
 - o Symmetry facilitates bidirectional flows of energy and information.
 - *Transparency* supports a transparent and auditable chain of transactions.
 - *Composition* facilitates building of complex interfaces from simpler ones.
 - o *Extensibility* enables adding new functions or modifying existing ones.
 - *Loose coupling* helps to create a flexible platform that can support valid bilateral and multilateral transactions without elaborate prearrangement.**
 - *Layered systems* separates functions, with each layer providing services to the layer above and receiving services from the layer below.
 - *Shallow integration* does not require detailed mutual information to interact with other managed or configured components.

* GridWise Architecture Council, GridWise Interoperability Context-Setting Framework, March 2008.

^{**}While loose coupling is desirable for general applications, tight coupling often will be required for critical infrastructure controls.

1946

1947

1948**4.2.** Overview of the Standards Identification Process

1950 The process used to establish the list presented in Table 4-1 is described below.

1951

1949

1952 During the first phase of the NIST three-phase plan for smart grid interoperability, NIST's

approach to accelerate the development of standards was to 1) identify existing standards that

1954 could be immediately applied to meet smart grid needs, or were expected to be available in the

1955 near future, and 2) identify gaps and establish priorities and action plans to develop additional

- 1956 needed standards to fill these gaps.
- 1957

1958 After the publication of the NIST Framework, Release 1.0, and the establishment of the SGIP,

- 1959 NIST transitioned the standard identification process so that it now works through various SGIP
- 1960 venues and activities. These venues include the many SGIP committees, SGIP working groups,
- PAPs, and SGIP face-to-face meetings in conjunction with many industry conferences relevant
- to the smart grid, such as IEEE and IEC conferences and committee meetings. A summary
- 1963 description of the SGIP, the SGIP's Board of Directors, various committees, working groups,

and PAPs can be found in Chapter 3 and Appendix D, and detailed information about them and
 their activities is given on the SGIP website.¹⁰⁴

1966

1967 Priority Action Plans (PAPs) are established by the SGIP when there is a need for interoperability coordination on resolving urgent standards issues. The PAPs are executed within 1968 1969 the scope of the SSOs that assume responsibility for the tasks that implement the plans. The role 1970 of the SGIP is to facilitate this process, to ensure that all PAP materials are available to SGIP 1971 members, and to provide guidance as needed when significant differences among the participants 1972 in the PAP occur, or there is uncertainty about the PAP goals. Once the issues are resolved, the 1973 standard resulting from the PAP and actions of the participating SSOs continues through the 1974 SGIP review and approval process and ultimately is listed in the SGIP CoS. The CoS is 1975 discussed in greater detail in Section 3.5, where the purpose and scope, as well as the process and 1976 procedures for its management are described. As mentioned earlier, the SGIP CoS is anticipated 1977 to be a key but not an exclusive source of input to the NIST process for coordinating the 1978 development of a framework of protocols and model standards for the smart grid under its EISA 1979 responsibilities.

1980

1981 The CoS is a compendium of standards and practices considered to be relevant for the

1982 development and deployment of a robust and interoperable smart grid. The CoS may contain

1983 multiple entries that may accomplish the same goals and are functionally equivalent; similarly, a

single CoS entry may contain optional elements that need not be included in all implementations.

1985 In general, compliance with a standard does not guarantee interoperability because although 1986 standards facilitate interoperability, they rarely, if ever, cover all levels of agreement and

1980 standards facilitate interoperability, they farefy, if ever, cover an levels of agreement and 1987 configuration required in practice. As a part of its work program, the SGIP has defined a testing

and certification framework for test programs that may be applied to the equipment, devices, and

1989 systems built to meet the requirements and specifications of the standards listed in the CoS. If

1990 these programs are applied, they will substantiate that implementations designed to the

- respective standards not only have compliance with the standards, but are also interoperable with one another.
- 1993

The SGIP uses the process for adding standards to the CoS described in Section 3.5. This process
includes review by the Standards Subgroup of the SGCC to determine if the standards have
adequately addressed cybersecurity requirements, which are defined in the NIST Interagency

1997 Report (NISTIR) 7628, *Guidelines for Smart Grid Cyber Security*.¹⁰⁵ The SGIP Smart Grid

1998 Architecture Committee (SGAC), Smart Grid Testing and Certification Committee (SGTCC),

1999 and Smart Grid Implementation and Methods Committee (SGIMC) also perform reviews of the

standard with respect to their requirements, and the Board of Directors votes to recommend the

standard to the SGIP membership, which then votes on whether to approve the standard for theCoS.

2003

¹⁰⁴ http://sgip.org/

¹⁰⁵ <u>http://csrc.nist.gov/publications/PubsNISTIRs.html#NIST-IR-7628</u>

2004 Cybersecurity and architecture—and going forward, Testing and Certification reviews—will be 2005 applied to other standards identified in the table below, as well as those identified in future NIST 2006 and SGIP activities.¹⁰⁶ The SGCC, SGAC, and TCC have assigned liaisons to other SGIP 2007 working groups, PAPs, DEWGs, as well as to SDOs and SSOs to participate in and support the 2008 review of the standards when needed.

2009

2010

4.3. Current List of Standards Identified by NIST

2011 Table 4-1 contains the standards identified by NIST at the conclusion of the process described in 2012 Release 1.0,¹⁰⁷ which was a transparent and highly participatory public process, as well as those 2013 that were added following the establishment of the SGIP CoS and its subsequent expansion. 2014 2015 These standards support interoperability of smart grid devices and systems. Table 4-1 groups the 2016 documents into families, such as the Internet Engineering Task Force (IETF) standards, and 2017 further identifies the families as standards and specifications, requirements, and guidelines. For Framework Release 3.0, these families of and individual standards are grouped according to the 2018 2019 principal domain that they apply to. Cross-cutting standards, such as cybersecurity standards, are 2020 listed together as a group in the table. The table includes the names of the responsible standards 2021 bodies with links to the standard. Because all the standards in Table 4-1 were reviewed prior to 2022 the when SGIP 2.0, Inc., became fully operational in April 2013, links are provided to the SGCC 2023 assessment, the SGIP Catalog of Standards information forms, and other artifacts on the NISTmaintained collaboration website¹⁰⁸. A column is also provided to indicate whether a standard in 2024 2025 Table 4-1 has been included in the original SGIP CoS as of the time of this report's publication 2026 date.

2027

All of the standards listed in Table 4-1 are subject to review—or have already been reviewed by the SGIP SGCC Standards subgroup and the SGIP Smart Grid Architecture Committee (SGAC). Future standards reviewed by SGIP for the CoS will also be subject to review by the SGIP SGTCC) SGIMC.

2032

Table 4-1 now identifies 74 smart grid-relevant standards. Many of the standards in Table 4-1 are undergoing development and require modifications, some of which are being addressed through the SGIP PAPs. The SGIP SGAC and SGCC, whose ongoing efforts are described in more detail in Chapters 5 and 6, respectively, are also addressing some of these needed modifications. As discussed further in Chapter 7, experience gained with devices designed to meet the requirements of the standards from interoperability testing and certification activities managed by

2039 Interoperability Testing and Certification Authorities (ITCAs) will also influence the changes to 2040 these standards.

- 2041
- 2042

 $^{^{106}}$ Results of these reviews will be available to SGIP members on the SGIP website: see $\underline{http://sgip.org/}$

¹⁰⁷ See <u>http://www.nist.gov/public_affairs/releases/upload/smartgrid_interoperability_final.pdf</u>, p. 48

¹⁰⁸ See <u>http://collaborate.nist.gov/twiki-sggrid/bin/view/SmartGrid/WebHome</u>

Table 4-1. Identified Standards

	Standard	Application	Comments	Included in SGIP Catalog of Standards? ¹⁰⁹	SG Conceptual Architecture Domains
Star	dards and Specifications				
ANS	SI C12 Suite :		Open, mostly mature standards developed and maintained by an SDO.		
1	ANSI C12.1 http://webstore.ansi.org/RecordD etail.aspx?sku=ANSI+C12.1- 2008 CSWG Report : http://collaborate.nist.gov/twiki- sggrid/pub/SmartGrid/SGIPCosS IFANSIC1212008/CSWG_Stand ards_ANSI_C12.1_Review.pdf CoS : http://collaborate.nist.gov/twiki- sggrid/bin/view/SmartGrid/SGIP CosSIFANSIC1212008	Establishes acceptable performance criteria for new types of ac watt hour meters, demand meters, demand registers, pulse devices and auxiliary devices. Describes acceptable in-service performance levels for meters and devices used in revenue metering.		Y	Customer, Service Providers

¹⁰⁹ As of the draft publication date of this release of the NIST Framework, January, 2014

	Standard	Application	Comments	Included in SGIP Catalog of Standards? ¹⁰⁹	SG Conceptual Architecture Domains
2	ANSI C12.18-2006: http://webstore.ansi.org/FindStan dards.aspx?SearchString=c12.18 &SearchOption=0&PageNum=0 &SearchTermsArray=null c12.18 null CSWG Report: http://collaborate.nist.gov/twiki- sggrid/pub/SmartGrid/CSCTGSt andards/CSWG_Standards_ANS I_C12.18_Review_final.docx CoS : http://collaborate.nist.gov/twiki- sggrid/bin/view/SmartGrid/SGIP CosSIFANSIC12182006	Revenue metering End Device Tables.		Y	Customer, Service Providers
3	ANSI C12.19-2008 http://webstore.ansi.org/RecordD etail.aspx?sku=ANSI+C12.19- 2008 CSWG Report http://collaborate.nist.gov/twiki- sggrid/pub/SmartGrid/CSCTGSt andards/CSWG_Standards_ANS I_C12.19_Review_final.docx	Electricity Meters - 0.2 and 0.5 Accuracy Classes	It is recognized that ANSI C12.19 version 2, and correspondingly IEEE 1377 version 2, are extremely flexible metering data and information models that provide a wide range of functions and capabilities for delivery of actionable information, such as energy usage in kilowatt hours from a meter, such as energy usage information,	Y	Customer, Service Providers

Standard	Application	Comments	Included in SGIP Catalog of Standards? ¹⁰⁹	SG Conceptual Architecture Domains
CoS : http://collaborate.nist.gov/twiki- sggrid/bin/view/SmartGrid/SGIP CosSIFANSIC12192008		load profiles and control information, such as load control, programming and firmware management. These capabilities call complex programming to secure the control and the information. ANSI C12.19 version 2 implements a comprehensive information class model by which the table and procOdures classes and their class attributes are modeled using an extensible XML-based Table Definition Language (TDL). The instances of the data model (TDL classes) can be described in terms of the XML-based Exchange Data Language (EDL) that can be used to constrain oft-utilized information into a well-known form. The model and element instance information can be used by head end systems that implement ANSI C12.19 interoperable to communicate and manage any end device produced by		

Standard	Application	Comments	Included in SGIP Catalog of Standards? ¹⁰⁹	SG Conceptual Architecture Domains
		any vendor company. PAP05 has been set up to establish consistent sets of commonly used data tables, procedures and services for meter information communication that will greatly reduce the time for utilities and others requiring to implement smart grid functions, such as demand response and real-time usage information (PAP05: Standard Meter Data Profiles). The task was undertaken by the Association of Edison Illuminating Companies (AEIC). AEIC completed a new interoperability standard on November 19, 2010, "SmartGrid/AEIC AMI Interoperability Standard Guidelines for ANSI C12.19 / IEEE 1377 / MC12.19 End Device Communications and Supporting Enterprise Devices, Networks and Related Accessories, Version 2.0." The interoperability standard is also		

	Standard	Application	Comments	Included in SGIP Catalog of Standards? ¹⁰⁹	SG Conceptual Architecture Domains
			included in this table.		
4	ANSI C12.20 http://webstore.ansi.org/FindStan dards.aspx?SearchString=c12.20 &SearchOption=0&PageNum=0 &SearchTermsArray=null c12.20 null CSWG : http://collaborate.nist.gov/twiki- sggrid/bin/view/SmartGrid/SGIP CosSIFANSIC12202010 CosSIFANSIC12202010	Transport of measurement device data over telephone networks.	Establishes the physical aspects and acceptable performance criteria for 0.2 and 0.5 accuracy class electricity meters meeting Blondel's Theorem.	Y	Customer, Service Providers
5	ANSI C12.21/IEEE P1702/MC1221 http://webstore.ansi.org/FindStan dards.aspx?SearchString=c12.21 &SearchOption=0&PageNum=0 &SearchTermsArray=null c12.21 null CSWG Report http://collaborate.nist.gov/twiki- sggrid/pub/SmartGrid/CSCTGSt	Protocol and optical interface for measurement devices.	Details the criteria required for communications between a C12.21 device and a C12.21 client via a modem connected to the switched telephone network. The C12.21 client could be a laptop or portable computer, a master station system or another electronic communications	Y	Customer, Service Providers

	Standard	Application	Comments	Included in SGIP Catalog of Standards? ¹⁰⁹	SG Conceptual Architecture Domains
	andards/CSWG_Standards_ANS I_C12.21_Review_final.docx CoS : http://collaborate.nist.gov/twiki- sggrid/bin/view/SmartGrid/SGIP CosSIFANSIC12212006		device.		
6	ANSI/American Society of Heating, Refrigeration, and Air Conditioning Engineers (ASHRAE) 135-2010/ISO 16484-5 BACnet http://www.techstreet.com/produ cts/1852610 A Data Communication Protocol for Building Automation and Control Networks CoS: http://collaborate.nist.gov/twiki- sggrid/bin/view/SmartGrid/SGIP CosSIFASHRAE1352010	BACnet defines an information model and messages for building system communications at a customer's site. BACnet incorporates a range of networking technologies, using IP protocols, to provide scalability from very small systems to multi-building operations that span wide geographic areas.	Open, mature standard with conformance testing developed and maintained by an SDO. BACnet is adopted internationally as EN ISO 16484-5 and used in more than 80 countries. BACnet serves as a customer domain communication protocol and is relevant to the Price, DR/DER, Energy Usage, and Facility Smart Grid Information Model PAPs (PAP03: Develop Common Specification for Price and Product Definition - http://collaborate.nist.gov/twiki- sggrid/bin/view/SmartGrid/PAP03Pric eProduct, PAP09: Standard DR and	Y	Customer

	Standard	Application	Comments	Included in SGIP Catalog of Standards? ¹⁰⁹	SG Conceptual Architecture Domains
2045			DER Signals - http://collaborate.nist.gov/twiki- sggrid/bin/view/SmartGrid/PAP09DR DER, PAP10: Standard Energy Usage Information - http://collaborate.nist.gov/twiki- sggrid/bin/view/SmartGrid/PAP10Ene rgyUsagetoEMS, and PAP17 Facility Smart Grid Information Standard - http://collaborate.nist.gov/twiki- sggrid/bin/view/SmartGrid/PAP17Fac ilitySmartGridInformationStandard). Widely used in commercial, industrial and institutional buildings.		

ANSI/CEA 709 and Consumer Electronics Association (CEA) 852.1 LON Protocol Suite: http://www.lonmark.org/technical_reso urces/standards	This is a general purpose local area networking protocol in use for various applications including electric meters, street lighting, home automation, and building automation.	 Widely used, mature standards, supported by the LonMark International users group. Proposed for international adoption as part of ISO/IEC 14908, Parts 1, 2, 3, and 4. These standards serve on the customer side of the facility interface and are relevant to the Price, Demand Response (DR)/Distributed Energy Resource (DER), and Energy Usage PAPs (PAP03: Develop Common Specification for Price and Product Definition - http://collaborate.nist.gov/twiki- sggrid/bin/view/SmartGrid/PAP03Pric eProduct, PAP09: Standard DR and DER Signals - http://collaborate.nist.gov/twiki- sggrid/bin/view/SmartGrid/PAP09DR DER, and PAP10: Standard Energy Usage Information - http://collaborate.nist.gov/twiki- sggrid/bin/view/SmartGrid/PAP10Ene rgyUsagetoEMS) 	Ν	Customer, Service Providers
Network Protocol Specification http://www.freestd.us/soft/105713 .htm	layer protocol designed for use with ANSI/CEA 709.1-B- 2002.			

8	ANSI/CEA 709.2-A R-2006 Control Network Power Line (PL) Channel Specification https://www.smartgrid.gov/docum ent/ansicea_7092_a_2006_control _network_power_line_pl_channel _specification	This is a specific physical layer protocol designed for use with ANSI/CEA 709.1-B- 2002.		
9	ANSI/CEA 709.3 R-2004 Free- Topology Twisted-Pair Channel Specification http://www.ce.org/Standards/Stan dard-Listings/R7-Home-Network- Committee/CEA-709-3-R-2004- (AN.aspx	This is a specific physical layer protocol designed for use with ANSI/CEA 709.1-B- 2002.		
10	ANSI/CEA-709.4:1999 Fiber- Optic Channel Specificationhttp://www.ce.org/St andards/Standard-Listings/R7- Home-Network-Committee/CEA- 709-4-(ANSI).aspx	This is a specific physical layer protocol designed for use with ANSI/CEA 709.1-B- 2002.		
11	CEA-852.1:2009 Enhanced Tunneling Device Area Network Protocols Over Internet Protocol Channels http://infostore.saiglobal.com/stor e/details.aspx?ProductID=113407 4	This protocol provides a way to tunnel local operating network messages through an Internet Protocol (IP) network using the User Datagram Protocol (UDP), thus providing a way to create larger internetworks.		

12	IEC 60870-6 -503 Telecontrol	This standard defines the	Open, mature standard developed and	Y	Transmission,
	Application Service Element 2	messages sent between	maintained by an SDO. It is widely		Distribution
	(TASE.2)	control centers of different	implemented with compliance testing.		
	http://webstore.iec.ch/webstore/w	utilities.	This is part of the IEC 60870 Suite of		
	ebstore.nsf/artnum/034806		standards. It is used in almost every		
	COMO D		utility for inter-control center		
	CSWG Report		communications between SCADA		
	http://collaborate.nist.gov/twiki-				
	sggrid/pub/SmartGrid/CSCTGSta		and/or Energy Management System		
	ndards/StandardsReviewPhase-		(EMS) systems. It is supported by		
	<u>1Report.pdf</u>		most vendors of SCADA and EMS		
	Narrative		systems.		
	http://collaborate.nist.gov/twiki-				
	sggrid/pub/SmartGrid/NISTStand				
	ardsSummaries/IEC 60870 Narra				
	tive_10-6-2010.doc				
	CoS:				
	http://collaborate.nist.gov/twiki-				
	sggrid/bin/view/SmartGrid/SGIP				
	CosSIFIEC608706503				
13	IEC 60870-6-702	This section of the standard,		Y	Transmission
13	Telecontrol Equipment and	,		1	1141151111551011
	Systms - Part 6: Telecontrol	IEC 60870-6-702, defines a			
	protocols compatible with ISO	standard profile, or set of			
	standards and ITU-T	options for implementing the			
	recommendations - Section 702:	application, presentation, and			
	Functional profile for providing	session layers. This is known			
	the TASE.2 application service in	as an A-profile. For a			
	end systems	-			
	Chu systems	complete protocol			

	CoS: http://collaborate.nist.gov/twiki- sggrid/bin/view/SmartGrid/SGIP CosSIFIEC608706702	 implementation of TASE.2, this A-profile must interface to a connection-oriented transport profile, or T-profile that specifies the transport, network and possibly data link layers. A T-profile that is commonly used with this standard includes RFC1006, TCP, IP, and Ethernet. This section of the standard defines the Protocol Implementation Conformance Statements (PICS) for TASE.2, including tables specifying which services and objects are mandatory and optional for compliance with the standard. 			
14	IEC 60870-6-802 Telecontrol Equipment and Systms - Part 6: Telecontrol protocols compatible with ISO standards and ITU-T recommendations - Section 802: TASE.2 Object Models	Standard for Communications between electric power control centers. Formerly known as Inter Control Center Protocol (ICCP), the standard is used for communication of electric power system status	This part of the standard defines the object models used at the application layer of the protocol. It includes data objects for basic Supervisory Control and Data Acquisition (SCADA) as well as specific objects for control center concepts such as Transfer	Y	Transmission

CoS: http://collaborate.nist.gov/twiki- sggrid/bin/view/SmartGrid/SGIP CosSIFIEC608706802	and control messages between power control centers.	Accounts, Device Outages, and Power Plants.		
--	---	---	--	--

IEC 61850 Suite	This standard defines	Open standard with conformance	Y	Transmission,
http://webstore.iec.ch/webstore/websto re.nsf/artnum/033549!opendocument	communications within transmission and distribution substations for automation and protection. It is being extended to cover communications	testing that is developed and maintained by an SDO. It has been widely adopted world-wide and is starting to be adopted in North America. Developed initially for field		Distribution
CSWG Report http://collaborate.nist.gov/twiki- sggrid/pub/SmartGrid/CSCTGStandar ds/StandardsReviewPhase-1Report.pdf	beyond the substation to integration of distributed resources and between substations.	device communications within substations, this set of standards is now being extended to communications between substations, between substations and control		
Narrative http://collaborate.nist.gov/twiki- sggrid/pub/SmartGrid/NISTStandards Summaries/IEC_61850_Narrative_10- 6-2010.doc		centers, and including hydroelectric plants, DER, and synchrophasors. It is also adapted for use in wind turbines (IEC 61400-25) and switchgears (IEC 62271-3). Several PAPs (PAP07, PAP08, PAP12, and PAP13) are dedicated to further development work in various areas.		

	PAP07 has developed requirements to
http://collaborate.nist.gov/twiki-	update IEC 61850-7-420 Distributed
sggrid/bin/view/SmartGrid/SGIPCoSS	Energy Resource (DER) Information
tandardsInformationLibrary	Models to include storage devices and
tandardsmitormationElbrary	Smart Grid functionality necessary to
	support high penetration of DER.
	PAP07 is also mapping the
	information models to application
	protocols including Smart Energy
	Profile (SEP2) and DNP3. The new
	information models requirements are
	included in the IEC Technical Report,
	IEC 61850-90-7 published in
	February 2013 and will also be
	included in the modified normative
	standard that will follow.
	standard that will follow.
	(PAP07: Energy Storage
	Interconnection Guidelines -
	http://collaborate.nist.gov/twiki-
	sggrid/bin/view/SmartGrid/PAP07Sto
	rage)
	PAP12 has been working on the
	mapping of IEEE 1815 (DNP3) to
	IEC 61850 objects, and it has resulted
	in a draft IEEE standard P1815.1
	being completed in early 2011 for
	adoption by IEEE around mid-2011.

(PAP12: Mapping IEEE 1815 (DNP3) to IEC 61850 Objects - http://collaborate.nist.gov/tviki- sggrid/bin/view/SmartGrid/PAP12DN P361850) PAP13 was established to assist and accelerate the integration of standards (IEEE C37.118 and IEC 61850) that impact phasor measurement systems and applications that use synchrophasor data, as well as implementation profiles for IEEE Std 1588 for precision time synchronization. (PAP13: Harmonization of IEEE C37.118 with IEC 61850 and Precision Time Synchronization - http://collaborate.nist.gov/twiki- sggrid/bin/view/SmartGrid/PAP13618 50C27118HarmSynch) IEEE will split current IEEE C37.118- 1800 in to two parts in its new revision 10 facilitate the harmonization with IEC standards': C37.118.1 Standard for synchrophasor measurements for	
http://collaborate.nist.gov/twiki- segrid/bin/view/SmartGrid/PAP12DN P361850) PAP13 was established to assist and accelerate the integration of standards (IEEE C37.118 and IEC 61850) that impact phasor measurement systems and applications that use synchrophasor data, as well as implementation profiles for IEEE Std 1588 for precision time synchronization. (PAP13: Harmonization of IEEE C37.118 with IEC 61850 and Precision Time Synchronization - http://collaborate.nist.gov/twiki: segrid/bin/view/SmartGrid/PAP13618 SOC27118HarmSynch) IEEE will split current IEEE C37.118- Z005 into two parts in its new revision to facilitate the harmonization with IEEC standards: C37.118.1 Standard	
sggrid/bin/view/SmartGrid/PAP12DN P361850) PAP13 was established to assist and accelerate the integration of standards (IEEE C37.118 and IEC 61850) that impact phasor measurement systems and applications that use synchrophasor data, as well as implementation profiles for IEEE Std 1588 for precision time synchronization. (PAP13: Harmonization of IEEE C37.118 with IEC 61850 and Precision Time Synchronization - http://collaborate.nist.gov/twikis_sggrid/bin/view/SmartGrid/PAP13618 50C27118HarmSynch) IEEE will split current IEEE C37.118. IEEE will split current IEEE C37.118. LEEE will split current IEEE C37.118. 2005 into two parts in its new revision to facilitate the harmonization with IEC standards: C37.118.1 Standard	•
P361850) PAP13 was established to assist and accelerate the integration of standards (IEEE C37.118 and IEC 61850) that impact phasor measurement systems and applications that use synchrophasor data, as well as implementation profiles for IEEE Std 1588 for precision time synchronization. (PAP13: Harmonization of IEEE C37.118 with IEC 61850 and Precision Time Synchronization - http://collaborate.nist.gov/twiki- sggrid/bin/view/SmarGrid/PAP13618 SOC27118HarmSynch) IEEE will split current IEEE C37.118- 2005 into two parts in its new revision to facilitate the harmonization with IEC standards: C37.118.1 Standard	http://collaborate.nist.gov/twiki-
PAP13 was established to assist and accelerate the integration of standards (IEEE C37.118 and IEC 61850) that impact phasor measurement systems and applications that use synchrophasor data, as well as implementation profiles for IEEE Std 1588 for precision time synchronization. (PAP13: Harmonization of IEEE C37.118 with IEC 61850 and Precision Time Synchronization - http://collaborate.nist.gov/twiki-sggrid/bin/view/SmartGrid/PAP13618 50C27118HarmSynch) IEEE will split current IEEE C37.118-2005 into two parts in its new revision to facilitate the harmonization with IEC standards: C37.118.1 Standard	sggrid/bin/view/SmartGrid/PAP12DN
accelerate the integration of standards (IEEE C37.118 and IEC 61850) that impact phasor measurement systems and applications that use synchrophasor data, as well as implementation profiles for IEEE Std 1588 for precision time synchronization. (PAP13: Harmonization of IEEE C37.118 with IEC 61850 and Precision Time Synchronization - http://collaborate.nist.gov/twiki- sggrid/bin/view/SmartGrid/PAP13618 50C27118HarmSynch) IEEE will split current IEEE C37.118- 2005 into two parts in its new revision to facilitate the harmonization with IEC standards: C37.118.1 Standard	<u>P361850</u>)
accelerate the integration of standards (IEEE C37.118 and IEC 61850) that impact phasor measurement systems and applications that use synchrophasor data, as well as implementation profiles for IEEE Std 1588 for precision time synchronization. (PAP13: Harmonization of IEEE C37.118 with IEC 61850 and Precision Time Synchronization - http://collaborate.nist.gov/twiki- sggrid/bin/view/SmartGrid/PAP13618 50C27118HarmSynch) IEEE will split current IEEE C37.118- 2005 into two parts in its new revision to facilitate the harmonization with IEC standards: C37.118.1 Standard	
(IEEE C37.118 and IEC 61850) that impact phasor measurement systems and applications that use synchrophasor data, as well as implementation profiles for IEEE Std 1588 for precision time synchronization. (PAP13: Harmonization of IEEE C37.118 with IEC 61850 and Precision Time Synchronization - http://collaborate.nist.gov/twiki- sggrid/bin/view/SmartGrid/PAP13618 SOC27118HarmSynch) IEEE will split current IEEE C37.118- 2005 into two parts in its new revision to facilitate the harmonization with IEC standards: C37.118.1 Standard	
impact phasor measurement systems and applications that use synchrophasor data, as well as implementation profiles for IEEE Std 1588 for precision time synchronization. (PAP13: Harmonization of IEEE C37.118 with IEC 61850 and Precision Time Synchronization - http://collaborate.nist.gov/twiki- sggrid/bin/view/SmartGrid/PAP13618 S0C27118HarmSynch) IEEE will split current IEEE C37.118- 2005 into two parts in its new revision to facilitate the harmonization with IEC standards: C37.118.1 Standard	accelerate the integration of standards
and applications that use synchrophasor data, as well as implementation profiles for IEEE Std 1588 for precision time synchronization. (PAP13: Harmonization of IEEE C37.118 with IEC 61850 and Precision Time Synchronization - http://collaborate.nist.gov/wiki- sggrid/bin/view/SmartGrid/PAP13618 50C27118HarmSynch) IEEE will split current IEEE C37.118- 2005 into two parts in its new revision to facilitate the harmonization with IEC standards: C37.118.1 Standard	(IEEE C37.118 and IEC 61850) that
synchrophasor data, as well as implementation profiles for IEEE Std 1588 for precision time synchronization. (PAP13: Harmonization of IEEE C37.118 with IEC 61850 and Precision Time Synchronization - http://collaborate.nist.gov/twiki- sggrid/bin/view/SmartGrid/PAP13618 50C27118HarmSynch) IEEE will split current IEEE C37.118- 2005 into two parts in its new revision to facilitate the harmonization with IEC standards: C37.118.1 Standard	impact phasor measurement systems
synchrophasor data, as well as implementation profiles for IEEE Std 1588 for precision time synchronization. (PAP13: Harmonization of IEEE C37.118 with IEC 61850 and Precision Time Synchronization - http://collaborate.nist.gov/twiki- sggrid/bin/view/SmartGrid/PAP13618 50C27118HarmSynch) IEEE will split current IEEE C37.118- 2005 into two parts in its new revision to facilitate the harmonization with IEC standards: C37.118.1 Standard	and applications that use
implementation profiles for IEEE Std 1588 for precision time synchronization. (PAP13: Harmonization of IEEE C37.118 with IEC 61850 and Precision Time Synchronization - http://collaborate.nist.gov/twiki- sggrid/bin/view/SmartGrid/PAP13618 50C27118HarmSynch) IEEE will split current IEEE C37.118- 2005 into two parts in its new revision to facilitate the harmonization with IEC standards: C37.118.1 Standard	
1588 for precision time synchronization. (PAP13: Harmonization of IEEE C37.118 with IEC 61850 and Precision Time Synchronization - http://collaborate.nist.gov/twiki- sggrid/bin/view/SmartGrid/PAP13618 50C27118 HarmSynch) IEEE will split current IEEE C37.118- 2005 into two parts in its new revision to facilitate the harmonization with IEC standards: C37.118.1 Standard	
synchronization.(PAP13: Harmonization of IEEE C37.118 with IEC 61850 and Precision Time Synchronization - http://collaborate.nist.gov/twiki- sggrid/bin/view/SmartGrid/PAP13618 50C27118HarmSynch)IEEE will split current IEEE C37.118- 2005 into two parts in its new revision to facilitate the harmonization with IEC standards: C37.118.1 Standard	
(PAP13: Harmonization of IEEE C37.118 with IEC 61850 and Precision Time Synchronization - http://collaborate.nist.gov/twiki- sggrid/bin/view/SmartGrid/PAP13618 50C27118HarmSynch) IEEE will split current IEEE C37.118- 2005 into two parts in its new revision to facilitate the harmonization with IEC standards: C37.118.1 Standard	-
C37.118 with IEC 61850 and Precision Time Synchronization - http://collaborate.nist.gov/twiki- sggrid/bin/view/SmartGrid/PAP13618 50C27118HarmSynch) IEEE will split current IEEE C37.118- 2005 into two parts in its new revision to facilitate the harmonization with IEC standards: C37.118.1 Standard	synomonization.
Precision Time Synchronization - http://collaborate.nist.gov/twiki- sggrid/bin/view/SmartGrid/PAP13618 50C27118HarmSynch) IEEE will split current IEEE C37.118- 2005 into two parts in its new revision to facilitate the harmonization with IEC standards: C37.118.1 Standard	(PAP13: Harmonization of IEEE
http://collaborate.nist.gov/twiki- ssggrid/bin/view/SmartGrid/PAP13618 50C27118HarmSynch) IEEE will split current IEEE C37.118- 2005 into two parts in its new revision to facilitate the harmonization with IEC standards: C37.118.1 Standard	C37.118 with IEC 61850 and
http://collaborate.nist.gov/twiki- ssggrid/bin/view/SmartGrid/PAP13618 50C27118HarmSynch) IEEE will split current IEEE C37.118- 2005 into two parts in its new revision to facilitate the harmonization with IEC standards: C37.118.1 Standard	Precision Time Synchronization -
sggrid/bin/view/SmartGrid/PAP13618 50C27118HarmSynch) IEEE will split current IEEE C37.118- 2005 into two parts in its new revision to facilitate the harmonization with IEC standards: C37.118.1 Standard	
50C27118HarmSynch) IEEE will split current IEEE C37.118- 2005 into two parts in its new revision to facilitate the harmonization with IEC standards: C37.118.1 Standard	· · · · · · · · · · · · · · · · · · ·
IEEE will split current IEEE C37.118- 2005 into two parts in its new revision to facilitate the harmonization with IEC standards: C37.118.1 Standard	
2005 into two parts in its new revision to facilitate the harmonization with IEC standards: C37.118.1 Standard	<u>50C27110Hamisylich</u>)
2005 into two parts in its new revision to facilitate the harmonization with IEC standards: C37.118.1 Standard	
2005 into two parts in its new revision to facilitate the harmonization with IEC standards: C37.118.1 Standard	
to facilitate the harmonization with IEC standards: C37.118.1 Standard	-
IEC standards: C37.118.1 Standard	2005 into two parts in its new revision
	to facilitate the harmonization with
for synchrophasor measurements for	IEC standards: C37.118.1 Standard
	for synchrophasor measurements for

	power systems aimed to become an IEEE/IEC dual-logo standard, and C37.118.2, Standard for synchrophasor data transfer for power systems to be harmonized with / transitioned to IEC 61850-90-5, which was published in May 2012. PAP8 is working on harmonizing this family of standards, the IEC 61970 family of standards (Common Information Model or CIM), and MultiSpeak for distribution grid management (PAP08: CIM/61850 for Distribution Grid Management - http://collaborate.nist.gov/twiki- sggrid/bin/view/SmartGrid/PAP08Dis trObjMultispeak).		
15 IEC 61850-1 CoS: http://collaborate.nist.gov/twiki- sggrid/bin/view/SmartGrid/SGIP CosSIFIECTR618501	This document, Part 1 of the standard, provides an overview of the other parts of the standard and an introduction to key concepts used in the rest of the standard, such as logical nodes.	Y	Transmission, Distribution
16 IEC61850-2	This document, Part 2 of the standard,	Y	Transmission,

	CoS: http://collaborate.nist.gov/twiki- sggrid/bin/view/SmartGrid/SGIP CosSIFIECTS618502	is the glossary.		Distribution
17	IEC61850-3 CoS: http://collaborate.nist.gov/twiki- sggrid/bin/view/SmartGrid/SGIP CosSIFIEC618503	This document, Part 3 of IEC 61850 applies to substation automation systems (SAS). It describes the communication between intelligent electronic devices (IEDs) in the substation and the related system requirements. The specifications of this part pertain to the general requirements of the communication network, with emphasis on the quality requirements. It also deals with guidelines for environmental conditions and auxiliary services, with recommendations on the relevance of specific requirements from other standards and specifications.	Y	Transmission, Distribution
18	IEC61850-4 CoS: http://collaborate.nist.gov/twiki- sggrid/bin/view/SmartGrid/SGIP CosSIFIEC618504	The specifications of this part pertain to the system and project management with respect to: • the engineering process and its supporting tools; • the life cycle of the overall system and its IEDs; • the quality assurance beginning with	Y	Transmission, Distribution

		the development stage and ending with discontinuation and decommissioning of the SAS and its IEDs.The requirements of the system and project management process and of special supporting tools for engineering and testing are described.The IEC 61850-4 covers system and project management requirements for Utility Automation Systems, which implies a broader scope than the substation automation communication equipment only. However, the language in the document is heavily based on Substation Automation.		
19	IEC61850-5 CoS: <u>http://collaborate.nist.gov/twiki-sggrid/bin/view/SmartGrid/SGIP</u> CosSIFIEC618505	This part of IEC 61850 applies to Substation Automation Systems (SAS). It standardizes the communication between intelligent electronic devices (IEDs) and the related system requirements. The specifications of this part refer to the communication requirements of the functions being performed in the substation automation system and to 	Y	Transmission, Distribution

		are identified.		
20	IEC61850-6 CoS: <u>http://collaborate.nist.gov/twiki-sggrid/bin/view/SmartGrid/SGIP</u> <u>CosSIFIEC618506</u>	This part of IEC 61850 specifies a file format for describing communication- related IED (Intelligent Electronic Device) configurations and IED parameters, communication system configurations, switch yard (function) structures, and the relations between them. The main purpose of this format is to exchange IED capability descriptions, and SA system	Y	Transmission, Distribution
		descriptions between IED engineering tools and the system engineering tool(s) of different manufacturers in a compatible way. The defined language is called System Configuration description Language (SCL). The IED and communication system model in SCL is according to IEC 61850-5 and IEC 1850-7-x. SCSM specific extensions or usage rules may be required in the appropriate parts. The configuration language is based on the Extensible Markup Language (XML) version 1.0 (see XML references in Clause 2).		

		This standard does not specify individual implementations or products using the language, nor does it constrain the implementation of entities and interfaces within a computer system. This part of the standard does not specify the download format of configuration data to an IED, although it could be used for part of the configuration data.		
21	IEC61850-7-1 CoS: <u>http://collaborate.nist.gov/twiki-sggrid/bin/view/SmartGrid/SGIP</u> CosSIFIEC6185071	 The purpose of this part of the IEC 61850 series is to provide – from a conceptual point of view – assistance to understand the basic modelling concepts and description methods for: substation-specific information models for power utility automation systems, device functions used for power utility automation purposes, and communication systems to provide interoperability within power utility facilities Furthermore, this part of the IEC 61850 series provides explanations and provides detailed requirements relating to the relation between IEC 61850-7-4, IEC 61850-7-3, IEC 61850-7-2 and IEC 61850-5. This part 	Y	Transmission, Distribution

		explains how the abstract services and models of the IEC 61850-7-x series are mapped to concrete communication protocols as defined in IEC 61850-8-1.		
22	IEC61850-7-2 CoS: http://collaborate.nist.gov/twiki- sggrid/bin/view/SmartGrid/SGIP CosSIFIEC6185072	 This part of IEC 61850 applies to the ACSI communication for utility automation. The ACSI provides the following abstract communication service interfaces. a) Abstract interface describing communications between a client and a remote server for real-time data access and retrieval, device control, event reporting and logging, setting group control, self-description of devices (device data dictionary), data typing and discovery of data types, and file transfer. b) Abstract interface for fast and reliable system-wide event distribution between an application in one device and many remote applications in different devices (publisher/sub-scriber) and for 	Y	Transmission, Distribution

		transmission of sampled measured		
		values (publisher/subscriber).		
		``````````````````````````````````````		
23	IEC61850-7-3	This part of IEC 61850 specifies	Y	Transmission,
		constructed attribute classes and		Distribution
	CoS:	common data classes related to		
	http://collaborate.nist.gov/twiki-	substation applications. In particular,		
	sggrid/bin/view/SmartGrid/SGIP	it specifies:		
	CosSIFIEC6185073	• common data classes for status		
		information,		
		$\cdot$ common data classes for measured information,		
		· common data classes for control,		
		· common data classes for status		
		settings,		
		· common data classes for analogue		
		settings and		
		• attribute types used in these common		
		data classes.		
		This International Standard is		
		applicable to the description of device		
		models and functions of substations		
		and feeder equipment.		
	JEC(1950 7 410		Y	There are instantion
24	IEC61850-7-410	IEC 61850-7-410 is part of the IEC 61850 parts of the IEC	Y	Transmission,
	CoS:	61850 series. This part of IEC 61850 specifies the additional common data		Distribution
	http://collaborate.nist.gov/twiki-	classes, logical nodes and data objects		
	sggrid/bin/view/SmartGrid/SGIP	required for the use of IEC 61850 in a		
	CosSIFIEC618507410	hydropower plant. The Logical Nodes		
	<u></u>	nydropower plant. The Logical Nodes		

	and Data Objects defined in this part	
	of IEC 61850 belong to the following	
	fields of use:	
	• Electrical functions. This group	
	includes LN and DO used for various	
	control functions, essentially related to	
	the excitation of the generator. New	
	LN and DO defined within this group	
	are not specific to hydropower plants;	
	they are more or less general for all	
	types of larger power plants.	
	<ul> <li>Mechanical functions. This group</li> </ul>	
	includes functions related to the	
	turbine and associated equipment. The	
	specifications of this document are	
	intended for hydropower plants,	
	modifications might be required for	
	application to other types of	
	generating plants. Some more generic	
	functions are though defined under	
	Logical Node group K.	
	<ul> <li>Hydrological functions. This group</li> </ul>	
	of functions includes objects related to	
	water flow, control and management	
	of reservoirs and dams. Although	
	specific for hydropower plants, the	
	LN and DO defined here can also be	
	used for other types of utility water	
	management systems.	
	• Sensors. A power plant will need	
	sensors providing measurements of	
	other than electrical data. With a few	
	exceptions, such sensors are of	

				,
		general nature and not specific for		
		hydropower plants.		
25	IEC61850-7-420	This International Standard defines	Y	Transmission,
	CoS:	the IEC 61850 information models to		Distribution
	http://collaborate.nist.gov/twiki-	be used in the exchange of		
	sggrid/bin/view/SmartGrid/SGIP	information with distributed energy		
	CosSIFIEC618507420	resources (DER), which comprise		
		dispersed generation devices and		
		dispersed storage devices, including		
		reciprocating engines, fuel cells,		
		microturbines, photovoltaics,		
		combined heat and power, and energy		
		storage. The IEC 61850 DER		
		information model standard utilizes		
		existing IEC 61850-7-4 logical nodes		
		where possible, but also defines DER-		
		specific logical nodes where needed.		
26	IEC61850-8-1	IEC 61850-8-1 maps the:	Y	Transmission,
		<ul> <li>Abstract service models defined in</li> </ul>		Distribution
	CoS:	IEC 61850-7-2 as "Abstract		
	http://collaborate.nist.gov/twiki-	Communication Services Interface		
	sggrid/bin/view/SmartGrid/SGIP	(ACSI)", including the Generic		
	CosSIFIEC6185081	Object-Oriented Substation Event		
		(GOOSE) and Sampled Values (SV)		
		messages		
		• Common data classes (CDCs)		
		defined in IEC 61850-7-3		
		• Data objects in Logical Nodes (LNs)		
		defined in the IEC 61850-7-4, 7-410,		
		and 7-420		

		to the "bits and bytes" protocols of the Manufacturing Message Specification (MMS) at the ISO/OSI Application Layer, that runs over IEC 8802-3 (commonly referred to as Ethernet) at the ISO/OSI Data Link Layer. Time synchronization uses the Simple Network Time Protocols (SNTP) protocol. Different profiles are established for different types of messages, ranging from the very fast GOOSE event messages and rapid continuous sampled values messages running directly over Ethernet, to special time synchronization interactions over UDP, to the normal information exchange messages running over TCP/IP. The standard also addresses additional mapping issues, including file transfers, the system configuration language, conformance, multicast, and timing issues.		
27	IEC61850-9-2 CoS: http://collaborate.nist.gov/twiki- sggrid/bin/view/SmartGrid/SGIP CosSIFIEC6185092	IEC 61850 supports "sampled values" which are continuously streaming raw measurements from sensors, e.g. voltage measurements from Potential Transformers (PTs) or water flow measurements in hydro plants. This standard maps the abstract services defined in IEC 61850-7-2 for	Y	Transmission, Distribution

		retrieving these sampled values to the (A-Profile) Manufacturing Message Specification (MMS) as standardized in IEC 61850-8-1 and to (T-Profile) TCP/IP over (essentially) Ethernet over fiber optic media. Other media may also be used, but are not specified in this document.		
28	IEC61850-10 CoS: <u>http://collaborate.nist.gov/twiki-</u> <u>sggrid/bin/view/SmartGrid/SGIP</u> <u>CosSIFIEC6185010</u>	IEC 61850 was originally focused on substation automation. This part defines the conformance testing requirements and measurement techniques for ensuring optimal performance for implementations of substation automation using IEC 61850. The testing covers:	Y	Transmission, Distribution
		<ul> <li>General testing plan and procedure requirements</li> <li>Quality assurance requirements</li> </ul>		
		<ul> <li>Use of SCL files</li> <li>Documentation and test reports</li> <li>Positive and negative test cases for</li> </ul>		

		<ul><li>the services defined in IEC 61850-7-2</li><li>Accuracy of time synchronization</li><li>Performance tests</li></ul>		
29	IEC61850-90-5 CoS: http://collaborate.nist.gov/twiki- sggrid/bin/view/SmartGrid/SGIP CosSIFIECTR61850905	IEC 61850-90-5: This technical report is a part of the IEC 61850 series of standards that adds a method for exchanging synchrophasor data between PMUs, PDCs, WAMPAC (Wide Area Monitoring, Protection, and Control) systems, and between control center applications. The data, to the extent covered in IEEE C37.118.2 - 2011, is transported in a way that is compliant to the concepts of IEC 61850. This document also provides routable profiles for IEC 61850-8-1 GOOSE and IEC 61850-9-2 SV packets. These routable packets can be utilized to transport general IEC 61850 data as well as synchrophasor data.	Y	Transmission, Distribution

30	IEC 61968/61970 Suites	These families of standards	Open standards that are starting to	Ν	Operations
50	http://webstore.iec.ch/webstore/	define information exchanged	become more widely implemented,	11	operations
	webstore.nsf/mysearchajax?Open	e			
	form&key=61968&sorting=&sta	among control center systems	developed and maintained by an SDO		
	rt=1&onglet=1	using common information	with support from a users group. They		
		models. They define	are part of PAP08 activities relating to		
	CSWG Report	application-level energy	integration with IEC 61850 and		
	http://collaborate.nist.gov/twiki-	management system interfaces	MultiSpeak (PAP08: CIM/61850 for		
	sggrid/pub/SmartGrid/CSCTGSt	and messaging for distribution	Distribution Grid Management -		
	andards/StandardsReviewPhase-	grid management in the utility	http://collaborate.nist.gov/twiki-		
	<u>1Report.pdf</u>	space.	sggrid/bin/view/SmartGrid/PAP08Dis		
		I	trObjMultispeak). Work is continuing		
	Narrative IEC 61968		to add extensions to the CIM for new		
	http://collaborate.nist.gov/twiki-		Smart Grid functionality, and it is		
	sggrid/pub/SmartGrid/NISTStan		•		
	dardsSummaries/IEC_61968_Na		expected have more complete		
	rrative_10-6-2010.doc		coverage of distribution automation		
	Narrative IEC 61970		devices and systems in the future.		
	http://collaborate.nist.gov/twiki-				
	· · · · · · · · · · · · · · · · · · ·				
	sggrid/pub/SmartGrid/NISTStan				
	dardsSummaries/IEC_61970_Na				
	rrative_10-6-2010.doc				
31	IEEE 1815 (DNP3)	This standard is used for	An open, mature, widely implemented	Y	Generation,
51	()	substation and feeder device	specification initially developed and	_	Transmission,
	IEEE Xplore - IEEE Std 1815-	automation, as well as for	supported by a group of vendors,	<u>52010</u>	Distribution,
	2012	communications between	utilities, and other users, and now		,
	http://standards.ieee.org/findstds/				Operations,
	standard/1815-2012.html	control centers and	maintained by an SDO.		Service
		substations.	IEEE has adopted it as an IEEE		Provider
	http://collaborate.nist.gov/twiki-		standard, IEEE Std 1815-2010,		
			stanuaru, ieee siu 1813-2010,		

sggrid/bin/view/SmartGrid/SGIP	excluding the cybersecurity part
CosSIFIEEE181	which is being updated by IEEE
	Substation Committee Working Group
	(WG) C12. A Priority Action Plan
	(PAP12) was established to support
	transport of smart grid data and
	management functions between
	networks implementing IEEE 1815
	and IEC 61850.
	PAP12 has coordinated actions on the
	development of mapping between IEC
	61850 and IEEE 1815 (DNP3) objects
	that will allow presently
	communicated supervisory control
	and data acquisition (SCADA)
	information to be used in new ways,
	while also providing the ability to
	create new applications using the
	existing DNP3 infrastructure. A draft
	IEEE 1815.1 mapping standard has
	been developed, and a new working
	group C14 under IEEE substation
	committee has been established to
	adopt it as a formal IEEE standard. It
	is also anticipated to be adopted later
	by IEC as a dual-logo IEEE/IEC
	standard. (PAP12: Mapping IEEE
	1815 (DNP3) to IEC 61850 Objects -

			http://collaborate.nist.gov/twiki- sggrid/bin/view/SmartGrid/PAP12DN P361850).		
32	IEEE C37.118.1-2011 IEEE Standard for Synchrophasor Measurements for Power Systems <u>http://standards.ieee.org/develop/</u> wg/C37.118.1_WG.html	This standard defines phasor measurement unit (PMU) performance specifications	Open standard, widely implemented, developed and maintained by an SDO. Standard is overseen by the IEEE Power System Relaying Committee (PSRC) Relaying Communications Subcommittee Working Groups H11 and H19. This standard is intended to become an IEEE/IEC dual-logo standard.	Ν	Transmission, Distribution
33	IEEE C37.118.2 Standard for synchrophasor data transfer for power systems <u>http://standards.ieee.org/develop/</u> wg/C37.118.2_WG.html	This standard defines communications for phasor measurement units (PMUs).	Some items not covered in C37.118- 2005 include communication service modes, remote device configuration, dynamic measurement performance, and security IEEE PSRC WG C5 has developed a "Guide for Synchronization, Calibration, Testing, and Installation of Phasor Measurement Units (PMU) applied in Power System Protection and Control" based on the C37.118 standards and previous publications by North American Synchro-Phasor Initiative (NASPI) in these areas.	Ν	Transmission, Distribution

			They are part of PAP13 relating to harmonization of IEC 61850 and IEEE C37.118 standards (PAP13: Harmonization of IEEE C37.118 with IEC 61850 and Precision Time Synchronization - <u>http://collaborate.nist.gov/twiki-</u> <u>sggrid/bin/view/SmartGrid/PAP13618</u> <u>50C27118HarmSynch</u> ).		
34	IEEE C37.238 -2011 IEEE Standard Profile for Use of IEEE 1588 Precision Time Protocol in Power System Applications http://standards.ieee.org/findstds/ standard/C37.238-2011.html http://collaborate.nist.gov/twiki- sggrid/bin/view/SmartGrid/SGIP CosSIFIEEEC372382011	Ethernet communications for power systems	This standard specifies a common profile for use of IEEE 1588-2008 Precision Time Protocol (PTP) in power system protection, control, automation and data communication applications utilizing an Ethernet communications architecture. The profile specifies a well-defined subset of IEEE 1588-2008 mechanisms and settings aimed at enabling device interoperability, robust response to network failures, and deterministic control of delivered time quality. It specifies the preferred physical layer (Ethernet), higher level protocol used for PTP message exchange and the PTP protocol configuration parameters. Special	Y	Transmission, Distribution

			attention is given to ensuring consistent and reliable time distribution within substations, between substations, and across wide geographic areas. (Source: IEEE PC37.238 D4.0 – Scope Statement)		
35	IEEE C37.239-2010 Standard for Common Format for Event Data Exchange (COMFEDE) for Power Systems <u>http://www.pes-psrc.org/h/</u> <u>http://ieeexplore.ieee.org/xpl/logi</u> <u>n.jsp?tp=&amp;arnumber=5638582&amp;</u> <u>url=http%3A%2F%2Fieeexplore.</u> <u>ieee.org%2Fxpls%2Fabs_all.jsp</u> <u>%3Farnumber%3D5638582</u> <u>http://collaborate.nist.gov/twiki- sggrid/bin/view/SmartGrid/SGIP CosSIFIEEEC372392010</u>	Interchange of power system event data	A common format for data files used for the interchange of various types of event data collected from electrical power systems or power system models is defined. Extensibility, extension mechanisms, and compatibility of future versions of the format are discussed. An XML schema is defined. A sample file is given. It doesn't define what is transferred via communications. It is only a file format for offline analysis and data exchange.	Y	Transmission, Distribution
36	IEEE 1547 Suite <u>https://sbwsweb.ieee.org/ecusto</u> <u>mercme_enu/start.swe?SWECmd</u> <u>=GotoView&amp;SWEView=Catalog</u> <u>+View+(eSales)_Standards_IEE</u>	This family of standards defines physical and electrical interconnections between the grid and distributed generation (DG) and storage.	Open standards developed and maintained by an SDO with significant implementation for the parts covering physical/electrical connections. The parts of this suite of standards that describe messages are	N	Transmission, Distribution, Customer

E&mem_type=Customer&SWE Ho=sbwsweb.ieee.org&SWETS =1192713657not as widely deployed as the parts that specify the physical interconnections. Many utilities and regulators require their use in systems. Revising and extending the IEEE 1547 family is a focus of PAP07, covering energy storage interconnections (PAP07: Energy	
=1192713657       interconnections. Many utilities and regulators require their use in systems.         http://www.sgiclearinghouse.org/       Revising and extending the IEEE         ?q=node/1116&lb=1       1547 family is a focus of PAP07, covering energy storage	
http://www.sgiclearinghouse.org/       regulators require their use in systems.         ?q=node/1116&lb=1       Revising and extending the IEEE         1547 family is a focus of PAP07,       covering energy storage	
http://www.sgiclearinghouse.org/       Revising and extending the IEEE         ?q=node/1116&lb=1       1547 family is a focus of PAP07, covering energy storage	
?q=node/1116&lb=1       1547 family is a focus of PAP07, covering energy storage	
covering energy storage	
interconnections (PAP07: Energy	
Storage Interconnection Guidelines -	
http://collaborate.nist.gov/twiki-	
sggrid/bin/view/SmartGrid/PAP07Sto	
rage).	
When applied to utility-interactive	
equipment, Underwriters Laboratories	
(UL) 1741, "Standard for Safety	
Inverters, Converters, Controllers and	
Interconnection System Equipment for	
Use With Distributed Energy	
Resources," should be used in	
conjunction with 1547 and 1547.1	
standards which supplement them.	
The products covered by these	
requirements are intended to be	
installed in accordance with the	
National Electrical Code, National	
Fire Protection Association (NFPA)	

			70.		
37	IEEE 1588 http://www.nist.gov/el/isd/ieee/in tro1588.cfm	Standard for time management and clock synchronization across the Smart Grid for equipment needing consistent time management.	Open standard. Version 2 is not widely implemented for power applications. Developed and maintained by an SDO. IEEE PSRC Subcommittee Working Group H7 is developing a new standard C37.238 (IEEE Standard Profile for use of IEEE Std. 1588 Precision Time Protocol in Power System Applications).	Ν	Transmission, Distribution
		Profile of IEEE 1588 for electric power systems.	See #40 in this table, IEEE C37.238 - 2011 - IEEE Standard Profile for Use of IEEE 1588 Precision Time Protocol in Power System Applications. This standard was part of PAP13, which covered incorporating precision time synchronization with harmonization of IEEE and IEC standards for communications of phasor data (http://collaborate.nist.gov/twiki- sggrid/bin/view/SmartGrid/PAP13618 50C27118HarmSynch).		Transmission, Distribution

38	Inter-System Protocol(ISP)-	Both IEEE 1901-2010, "IEEE	Open standards developed and	$Y^{110}$	Customer
	based Broadband-Power Line	Standard for Broadband over	maintained by SDOs. Both IEEE 1901		
	Carrier (PLC) coexistence	Power Line Networks:	and ITU-T G.9972 are developed and		
	mechanism: (Portion of) IEEE	Medium Access Control and	maintained by SDOs. Through		
	1901-2010 (ISP) and	Physical Layer	coordination by PAP15 (PAP15:		
	International	Specifications," and ITU-T	Harmonize Power Line Carrier		
	Telecommunications Union	G.9972 (06/2010),	Standards for Appliance		
	Telecommunication	"Coexistence mechanism for	Communications in the Home -		
	Standardization Sector (ITU-T)	wireline home networking	http://collaborate.nist.gov/twiki-		
	G.9972 (06/2010)	transceivers," specify Inter-	sggrid/bin/view/SmartGrid/PAP15PL		
	IEEE 1901-2010	System Protocol (ISP) based	CForLowBitRates), the divergence		
	http://standards.ieee.org/findstds/	Broadband (> 1.8 MHz) PLC	between the two standards has been		
	standard/1901-2010.html	(BB-PLC) coexistence	successfully eliminated before		
	ITU-T G.9972	mechanisms to enable the	ratification. IEEE 1901-compliant		
	http://www.itu.int/rec/T-REC-	coexistence of different BB-	devices implementing either one of		
	G.9972-201006-P/en	PLC protocols for home	the two IEEE 1901		
		networking.	Physical(PHY)/Media Access		
			Control(MAC) Layers can coexist		
			with each other. Likewise, ITU-T		
			G.9960/9961 devices that implement		
			ITU-T G.9972 can coexist with IEEE		
			1901-compliant devices implementing		
			either one of the two IEEE P1901		

¹¹⁰ IEEE 1901-2010 and the ITU-T G.99xx series of standards appear on the CoS in their entirety. Only the coexistence portion of IEEE 1901-2010 and ITU-T G.9972 are included in this table because of incompatibilities with the other parts of the standard and series. See the PAP 15 document, NISTIR 7862 "Guideline for the Implementation of Coexistence for Broadband Power Line Communication Standards" for further guidance (http://nvlpubs.nist.gov/nistpubs/ir/2012/NIST.IR.7862.pdf).

			PHY/MACs, and vice versa.		
39	MultiSpeak http://www.nreca.coop/what-we- do/multispeak/aboutmultispeak/	A specification for application software integration within the utility operations domain; a candidate for use in an Enterprise Service Bus.	An open, mature specification developed and maintained by a consortium of electric utilities and industry vendors, with an interoperability testing program. It is part of PAP08's task for harmonization of IEC 61850/CIM and MultiSpeak (PAP08: CIM/61850 for Distribution Grid Management - http://collaborate.nist.gov/twiki- sggrid/bin/view/SmartGrid/PAP08Dis trObjMultispeak).	N	Distribution
40	NAESB REQ18, WEQ19 Energy Usage Information http://www.naesb.org/member_1 ogin_check.asp?doc=weq_rat102 910_weq_2010_ap_6d_rec.doc, http://www.naesb.org/member_1 ogin_check.asp?doc=req_rat1029 10_req_2010_ap_9d_rec.doc CoS Web page: http://collaborate.nist.gov/twiki- sggrid/bin/view/SmartGrid/SGIP CosSIFNAESBREQ18WEQ19	The standards specify two-way flows of energy usage information based on a standardized information model.	Open standards, developed and maintained by an SDO. These are new standards to be adopted and deployed. It will be a basis for additional standards and recommendations including those from PAP17; also used as input for Energy Interoperation. The standards have been reviewed by PAP10 (PAP10: Standard Energy Usage Information -	Y	Customer, Service Provider

<b></b>			
		http://collaborate.nist.gov/twiki-	
		sggrid/bin/view/SmartGrid/PAP10Ene	
		rgyUsagetoEMS) and SGAC. It has	
		been recommended by the SGIP	
		Governing Board and approved by the	
		SGIP Plenary for inclusion in the	
		Catalog of Standards.	
		In related work, the NAESB Energy	
		Services Provider Interface (ESPI)	
		Task Force is developing a Req.21,	
		ESPI. See	
		http://www.naesb.org/espi_task_force.	
		<u>asp</u> for further information.	
		<u>asp</u> for further information.	
		Customers will benefit from energy	
		usage information that enables them to	
		make better decisions and take other	
		actions consistent with the goals of	
		Sections 1301 and 1305 of EISA. An	
		understanding of energy usage	
		informs better decisions about energy	
		use and conservation, and is the basis	
		for performance feedback on the	
		operation of customer-owned energy	
		management systems and	
L			

			understanding device energy usage and management. This standard defines an information model of semantics for the definition and exchange of customer energy usage information. The actual exchange standards are anticipated to be derivative from this seed standard. A revision of this standard has been approved through the NAESB process but has not yet been re-evaluated by SGIP for the CoS.		
41	NAESB REQ-21 Energy Services Provider Interface (ESPI) CoS: <u>http://collaborate.nist.gov/twiki-sggrid/bin/view/SmartGrid/SGIP</u> <u>CosSIFNAESBREQ21</u>	ESPI builds on the NAESB Energy Usage Information (EUI) Model and, subject to the governing documents and any requirements of the applicable regulatory authority, will help enable retail customers to share energy usage information with third parties who have acquired the right to act in this role. ESPI will provide a consistent method for retail	ESPI applies to customer interaction systems of utilities, third party service providers, and customers and their devices such as handheld and desktop computers, thermostats, electricity meters, etc.	Υ	Customer, Service Provider

		customers to authorize a third party to gain access to energy usage information. Doing so will help enable retail customers to choose third party products to assist them to better understand their energy usage and to make more economical decisions about their usage. ESPI will contribute to the development of an open and interoperable method for third party authorization and machine-to- machine exchange of retail customer energy usage information.			
42	NAESB REQ-22 Third Party Access to Smart Meter-based Information Business Model Practices CoS: <u>http://collaborate.nist.gov/twiki-sggrid/bin/view/SmartGrid/SGIP</u> <u>CosSIFNAESBREQ22</u>	The NAESB REQ.22 document "establishes voluntary Model Business Practices for Third Party access to Smart Meter-based information." These business practices are intended only to serve as flexible guidelines rather than requirements, with the onus on regulatory authorities or similar bodies to	REQ.22 provides guidelines for the privacy business practices for Distribution Companies and Third Parties when managing private customer Smart Meter information. ESPI applies to customer interaction systems of utilities, third party service providers, and customers and their devices such as handheld and desktop computers, thermostats, electricity	Y	Customer, Service Provider

		establish the actual requirements. They are also not intended for any billing or collection activities.	meters, etc. SGIP PAP 20, Green Button EPSI Evolution, is building on this work. Additionally, open source implementations for ESPI and related testing tools are being developed.		
43	NEMA Smart Grid Standards Publication SG-AMI 1-2009 – Requirements for Smart Meter Upgradeability http://www.nema.org/Standards/ Pages/Requirements-for-Smart- Meter-Upgradeability.aspx CoS Web page: http://collaborate.nist.gov/twiki- sggrid/bin/view/SmartGrid/SGIP CosSIFNEMASGAMI1	This standard will be used by smart meter suppliers, utility customers, and key constituents, such as regulators, to guide both development and decision making as related to smart meter upgradeability.	This standard serves as a key set of requirements for smart meter upgradeability. These requirements should be used by smart meter suppliers, utility customers, and key constituents, such as regulators, to guide both development and decision making as related to smart meter upgradeability. The purpose of this document is to define requirements for smart meter firmware upgradeability in the context of an AMI system for industry stakeholders such as regulators, utilities, and vendors. This standard was coordinated by PAP00 Meter Upgradeability Standard - http://collaborate.nist.gov/twiki- sggrid/bin/view/SmartGrid/PAP00Meter Upgradability and has been recommended by the SGIPGB and	Y	Customer, Distribution

			approved by the SGIP Plenary for the CoS.		
44	OPC-UA Industrial <u>http://www.opcfoundation.org/D</u> <u>ownloads.aspx?CM=1&amp;CN=KE</u> <u>Y&amp;CI=283</u>	A platform-independent specification for a secure, reliable, high-speed data exchange based on a publish/subscribe mechanism. Modern service-oriented architecture (SOA) designed to expose complex data and metadata defined by other information model specifications (e.g. IEC 61850, BACnet, OpenADR). Works with existing binary and eXtensible Markup Language (XML) schema defined data.	Widely supported open standard, with compliance testing program.	Ν	Customer
45	Open Automated Demand Response (OpenADR) <u>http://openadr.lbl.gov/pdf/cec-500-2009-063.pdf</u> )	The specification defines messages exchanged between the Demand Response (DR) Service Providers (e.g., utilities, independent system operators (ISOs) and customers for price-responsive and reliability-based DR.	Developed by Lawrence Berkeley National Laboratory and California Energy Commission and is currently supported by the OpenADR Alliance. Demand response signals are currently being standardized in OASIS Energy Interoperation. (PAP09: Standard DR and DER Signals - http://collaborate.nist.gov/twiki- sggrid/bin/view/SmartGrid/PAP09DR	Ν	Operations, Service Providers

			DER). OpenADR 2.0 profile is a profile (subset) of the Energy Interoperation standard.		
46	Open Geospatial Consortium Geography Markup Language (GML) http://www.opengeospatial.org/st andards/gml	A standard for exchange of location-based information addressing geographic data requirements for many Smart Grid applications.	An open standard, GML encoding is in compliance with International Organization for Standardization (ISO) 19118 for the transport and storage of geographic information modeled according to the conceptual modeling framework used in the ISO 19100 series of International Standards and is in wide use with supporting open source software. Also used in Emergency Management, building, facility, and equipment location information bases (http://www.iso.org/iso/iso_catalogue/ catalogue_tc/catalogue_detail.htm?csn umber=32554). Various profiles of GML are in common use in emergency management, EMIX, Energy Interoperation/OpenADR 2, and other specifications.	Ν	Transmission, Distribution
47	Organization for the Advancement of Structured Information Standard (OASIS)	Energy interoperation describes an information model and a communication	This standard uses the EMIX information model for price and product as payload information. The	Y	Markets

	Energy Interoperation (EI) <u>http://docs.oasis-</u> open.org/energyinterop/ei/v1.0/e nergyinterop-v1.0.html CoS: <u>http://collaborate.nist.gov/twiki-</u> <u>sggrid/bin/view/SmartGrid/SGIP</u> CosSIFOASISEnergyInterop	model to enable demand response and energy transactions. XML vocabularies provide for the interoperable and standard exchange of: DR and price signals, bids, transactions and options, and customer feedback on load predictability and generation information.	DR specification is built on a unified model of retail (OpenADR) and wholesale (input from the ISO/RTO Council) DR. OpenADR 2.0 is a profile on EI. Energy Interop was developed as part of PAP09 (PAP09: Standard DR and DER Signals - http://collaborate.nist.gov/twiki- sggrid/bin/view/SmartGrid/PAP09DR DER).		
48	Cossil OASISELICIC/gynteropOrganization for the Advancement of StructuredInformation Standard (OASIS)EMIX (Energy Market Information eXchange)CoS: http://collaborate.nist.gov/twiki- sggrid/bin/view/SmartGrid/SGIP CosSIFOASISEMIX	EMIX provides an information model to enable the exchange of energy price, characteristics, time, and related information for wholesale energy markets, including market makers, market participants, quote streams, premises automation, and devices.	EMIX has been developed as part of PAP03. (PAP03: Develop Common Specification for Price and Product Definition - http://collaborate.nist.gov/twiki- sggrid/bin/view/SmartGrid/PAP03Pric eProduct This standard has been approved by the SGIP for the Catalog of Standards (see http://collaborate.nist.gov/twiki- sggrid/bin/view/SmartGrid/SGIPCosS IFOASISEMIX )	Y	Markets
49	Smart Energy Profile 2.0 http://www.zigbee.org/Standards /ZigBeeSmartEnergy/SmartEner gyProfile2.aspx	Home Area Network (HAN) Device Communications and	A profile has been developed to be technology-independent and useful for many Smart Grid applications. PAP	Ν	Customer

	Information Model.	18 focused on developing specific	
CSWG Report on Draft		requirements to allow the coexistence	
Technical Requirements		of SEP 1.x and 2.0 and to support the	
Document 0.7		migration of 1.x implementations to	
http://collaborate.nist.gov/twiki- sggrid/pub/SmartGrid/CSCTGSt		2.0. The PAP has produced a white	
andards/CSWG_Standards_SEP_		paper summarizing the key issues with	
2.0_Tech_Requirements_TRD_R		migration and making specific	
eview_v10.pdf		recommendations and a requirements	
		document to be submitted to the	
		ZigBee Alliance for consideration in	
		developing the technology-specific	
		recommendations, solutions, and any	
		required changes to the SEP 2.0	
		specifications themselves. PAP18:SEP	
		1.x to SEP 2 Transition and	
		Coexistence -	
		http://collaborate.nist.gov/twiki-	
		sggrid/bin/view/SmartGrid/PAP18SE	
		P1To2TransitionAndCoexistence).	

Cross-cutting Standards

50	for Comments (RFC) 6272, Internet Protocols for the Smart Grid.Smart Smart Grid.CoS Web page: http://collaborate.nist.gov/twiki- sggrid/bin/view/SmartGrid/SGIP CosSIFIETFRFC6272IPv4/II protoco packets netword version that pre- Internet (IPv4)	et Protocols for IP-based t Grid Networks IPv6 are the foundation col for delivery of its in the Internet ork. Internet Protocol on 6 (IPv6) is a new on of the Internet Protocol rovides enhancements to the Protocol version 4 ) and allows a larger ss space.	A set of open, mature standards produced by IETF for Internet technologies. As part of the tasks for PAP01 (PAP01: Role of IP in the Smart Grid - http://collaborate.nist.gov/twiki- sggrid/bin/view/SmartGrid/PAP01Inte metProfile), a core set of IP protocols has been identified for smart grid. After review by PAP01, CSWG, and SGAC, it has been recommended by the SGIP Governing Board (SGIPGB) and approved by the SGIP Plenary for inclusion in the SGIP Catalog of Standards. The list has been published by the IETF as RFC6272, which identifies the key protocols of the Internet Protocol Suite for use in the smart grid. The target audience is those people seeking guidance on how to construct an appropriate Internet Protocol Suite profile for the smart grid.	Y	Cross-cutting
----	----------------------------------------------------------------------------------------------------------------------------------------------------------------------------------------------------------------------------------------------------------------------------------------------	---------------------------------------------------------------------------------------------------------------------------------------------------------------------------------------------------------------------------------------------------------------------------------------------------	----------------------------------------------------------------------------------------------------------------------------------------------------------------------------------------------------------------------------------------------------------------------------------------------------------------------------------------------------------------------------------------------------------------------------------------------------------------------------------------------------------------------------------------------------------------------------------------------------------------------------------------------------------------------------------------------------------------------------------------------------------------------------------------------------------------------------------------------------------	---	---------------

51	OASIS WS-Calendar	XML serialization of IETF	WS-Calendar describes a limited set	Y	Cross-cutting
51		iCalendar for use in calendars,	of message components and		U
	http://docs.oasis-open.org/ws-	buildings, pricing, markets,	interactions providing a common basis		
	calendar/ws-calendar-	and other environments. A	for specifying schedules and intervals		
	spec/v1.0/csprd03/ws-calendar-	communication specification	to coordinate activities between		
	spec-v1.0-csprd03.html	-	services. The specification includes		
		used to specify schedule and	service definitions consistent with the		
		interval between domains.	OASIS SOA Reference Model and		
			XML vocabularies for the		
	CoS:		interoperable and standard exchange of:		
	http://collaborate.nist.gov/twiki- sggrid/bin/view/SmartGrid/SGIP				
	CosSIFOASISWSCalendar				
	COSSIL OASIS W SCalendar		sequences of schedules		
			• Intervals, including sequences		
			of intervals		
			This standard is the primary		
			deliverable of the common schedules		
			PAP04. (see PAP04: Develop		
			Common Schedule Communication		
			Mechanism for Energy Transactions -		
			http://collaborate.nist.gov/twiki-		
			sggrid/bin/view/SmartGrid/PAP04Sch		
			edules)		
			,		
			This standard has been approved by		
			the SGIP for the Catalog of Standards		
			(see http://collaborate.nist.gov/twiki-		
			sggrid/bin/view/SmartGrid/SGIPCosS		
			IFOASISWSCalendar)		
			This specification is used by EMIX		

Req	uirements and Guidelines		(see PAP03: Develop Common Specification for Price and Product Definition - <u>http://collaborate.nist.gov/twiki-</u> <u>sggrid/bin/view/SmartGrid/PAP03Pric</u> <u>eProduct</u> ) and Energy Interoperation (see PAP09: Standard DR and DER Signals - <u>http://collaborate.nist.gov/twiki-</u> <u>sggrid/bin/view/SmartGrid/PAP09DR</u> <u>DER</u> )		
52	NISTIR 7761, NIST Guidelines	This report is a draft of key	The wireless technologies presented	Y	Guideline
0-	for Assessing Wireless Standards	tools and methods to assist	here encompass different technologies		
	for Smart Grid Applications	smart grid system designers in	that range in capabilities, cost, and		
	http://collaborate.nist.gov/twiki-	making informed decisions	ability to meet different requirements		
	sggrid/pub/SmartGrid/PAP02Obj	about existing and emerging	for advanced power systems		
	ective3/NIST_PAP2_Guidelines	wireless technologies. An	applications. System designers are		
	_for_Assessing_Wireless_Standa	initial set of quantified	further assisted by the presentation of		
	rds_for_Smart_Grid_Application	requirements have been	a set of wireless functionality and		
	<u>s_1.0.pdf</u>	brought together for advanced	characteristics captured in a matrix for		
		metering infrastructure (AMI)	existing and emerging standards-based		
		and initial Distribution	wireless technologies. Details of the		
	CoS:	Automation (DA)	capabilities are presented in this report		
	http://collaborate.nist.gov/twiki-	communications. These two	as a way for designers to initially sort		
	sggrid/bin/view/SmartGrid/SGIP	areas present technological	through the available wireless		
	CosSIFNISTIR7761	challenges due to their scope	technology options. To further assist		
		and scale. These systems will	decision making, the document		
		span widely diverse	presents a set of tools in the form of		

		geographic areas and operating environments and population densities ranging from urban to rural.	models that can be used for parametric analyses of the various wireless technologies.		
53	NISTIR 7862 – Guideline for the Implementation of Coexistence for Broadband Power Line Communication Standards <u>http://dx.doi.org/10.6028/NIST.I</u> <u>R.7862</u> CoS: <u>http://collaborate.nist.gov/twiki- sggrid/bin/view/SmartGrid/SGIP</u> <u>CosSIFNISTIR7862</u>		This guideline provides an overview of broadband Power line communication (BB PLC) standards and their coexistence mechanism; the main purpose was to give a clear view of BB PLC standards and their relationships. The document also contains the most important result of SGIP Priority Action Plan 15, an industry agreement that all devices implementing any BB PLC standards must also implement the coexistence mechanism so that they will not interfere with each other.	Y	Guideline
54	OpenHAN http://osgug.ucaiug.org/sgsystem s/openhan/HAN%20Requiremen ts/Forms/AllItems.aspx	A specification for home area network (HAN) to connect to the utility advanced metering system including device communication, measurement, and control.	A specification developed by a users group, Utility Communications Architecture International Users Group (UCAIug), that contains a "checklist" of requirements that enables utilities to compare the many available HANs.	Ν	Requirements

SAE 11772: SAE Electric	A recommended practice	This recommended practice responds	V	
	-	1 I	ſ	
<b>č</b>				
e i		5		
		requirements.		
Conductive Charge Coupler				
	(PHEV) vehicles in North	After review by PAP11 (PAP11:		
10	America.	Common Object Models for Electric		
		Transportation -		
		http://collaborate.nist.gov/twiki-		
<u>sSIFSAEJ1772</u>		sggrid/bin/view/SmartGrid/PAP11PEV),		
		CSWG, and SGAC, it has been		
		recommended by the SGIPGB and		
		approved by the SGIP Plenary for		
		inclusion in the SGIP Catalog of		
		Standards.		
SAE J2836/1: Use Cases for	This document establishes use	This document responds to a need by	Y	
Communication Between Plug-in	cases for communication			
C	between plug-in electric			
•	10	-		
	-	-		
	other applications.			
CoS Web page:		After review by PAP11 (PAP11:		
		Common Object Models for Electric		
		0		
		*		
C03511 5AEJ203013		sggrid/bin/view/SmartGrid/PAP11PEV),		
	SAE J1772: SAE Electric Vehicle and Plug in Hybrid Electric Vehicle Conductive Charge Coupler SAE J1772: SAE Electric Vehicle and Plug in Hybrid Electric Vehicle Conductive Charge Coupler CoS Web page: http://collaborate.nist.gov/twiki- sggrid/bin/view/SmartGrid/SGIPCo sSIFSAEJ1772 SAE J2836/1: Use Cases for Communication Between Plug-in Vehicles and the Utility Grid http://standards.sae.org/j2836/1_201 004 CoS Web page: http://collaborate.nist.gov/twiki- sggrid/bin/view/SmartGrid/SGIP CosSIFSAEJ283613	Vehicle and Plug in Hybridcovering the general physical, electrical, functional, and performance requirements to facilitate conductive charging of Electric Vehicle (EV)/Plug- in Hybrid Electric Vehicle (PHEV) vehicles in NorthCoS Web page: http://collaborate.nist.gov/twiki- sggrid/bin/view/SmartGrid/SGIPCo sSIFSAEJ1772facilitate conductive charging of Electric Vehicle (EV)/Plug- in Hybrid Electric Vehicle (PHEV) vehicles in North America.SAE J2836/1: Use Cases for Communication Between Plug-in Vehicles and the Utility Grid http://standards.sae.org/j2836/1_201 004This document establishes use cases for communication between plug-in electric vehicles and the electric power grid, for energy transfer and other applications.CoS Web page: http://collaborate.nist.gov/twiki- sggrid/bin/view/SmartGrid/SGIPCThis document establishes use cases for communication between plug-in electric vehicles and the Utility Grid http://standards.sae.org/j2836/1_201 004This document establishes use cases for communication between plug-in electric vehicles and the electric power grid, for energy transfer and other applications.	Vehicle and Plug in Hybrid Electric Vehicle Conductive Charge Coupler SAE J1772: SAE Electric Vehicle conductive Charge Coupler (PHEV) vehicles in North After review by PAP11 (PAP11: Cos Web page: http://collaborate.nist.gov/twiki- segrid/bin/view/SmartGrid/SGIPCo SSIFSAEJ1772to a need for a coupling device identified very early on in the EV industry and meets new interoperability and communications requirements.SAE J2836/1: Use Cases for Communication Between Plug-in Vehicles and the Utility Grid http://standards.sae.org/j2836/1_201 004This document establishes use cases for communication between plug-in electric vehicles and the utility Grid http://collaborate.nist.gov/twiki- segrid/bin/view/SmartGrid/SGIP CoS Web page: After review by PAP11 (PAP11)This document establishes use cases for communication between plug-in electric vehicles and the utility Grid http://collaborate.nist.gov/twiki- segrid/bin/view/SmartGrid/SGIP CoS Web page:This document establishes use cases for communication between plug-in electric vehicles and the utility Grid http://collaborate.nist.gov/twiki- segrid/bin/view/SmartGrid/SGIP CoS Web page:This document establishes use cases for communication between plug-in electric vehicles and the utility Grid other applications.This document establishes use cases as inputs to creation of end- to-end system solutions between EVs and utilities.CoS Web page: http://collaborate.nist.gov/twiki- sgrid/bin/view/SmartGrid/SGIP CosSIFSAEJ283613After review by PAP11 (PAP11: Common Object Models for Electric Transportation - http://collaborate.nist.gov/twiki- Transportation - http://collaborate.nist.gov/twiki-	Vehicle and Plug in Hybrid Electric Vehicle Conductive Charge Coupler SAE J1772: SAE Electric Vehicle Conductive Charge Coupler and Plug in Hybrid Electric Vehicle (PHEV) vehicles in North http://collaborate.nist.gov/twiki- segrid/bin/view/SmartGrid/SGIPCo SSIESAEJ1272to a need for a coupling device identified very early on in the EV industry and meets new interoperability and communications requirements.CoS Web page: http://collaborate.nist.gov/twiki- segrid/bin/view/SmartGrid/SGIPCo Vehicles and the Utility Grid http://standards.sae.org/2836/1_201 OffThis document establishes use cases for communication between plug-in electric vehicles and the electric power grid, for energy transfer and other applications.This document establishes use recommon Object Models for Electric Transportation - http://collaborate.nist.gov/twiki- segrid/bin/view/SmartGrid/SGIPCo Standards.YSAE J2836/1: Use Cases for Communication Between Plug-in peticles and the electric power grid, for energy transfer and other applications.This document establishes use recommon Object Models for Electric Transportation of use cases a singuts to creation of end- to-end system designers for documentation of use cases a singuts to creation of end- to-end system solutions between EVs and utilities.YCoS Web page: (04After review by PAP11 (PAP11: Common Object Models for Electric Transportation - http://collaborate.nist.gov/twiki- segrid/bin/view/SmartGrid/SGIPY

			CSWG and SGAC, it has been recommended to and approved by the SGIPGB for inclusion in the SGIP Catalog of Standards.		
57	SAE "Communication between Plug-in Vehicles and the Utility Grid". <u>http://standards.sae.org/j2847/1_201</u> 006		After review by PAP11 (PAP11: Common Object Models for Electric Transportation - <u>http://collaborate.nist.gov/twiki-</u> <u>sggrid/bin/view/SmartGrid/PAP11PEV</u> ), CSWG and SGAC, it has been recommended to and approved by the SGIPGB for inclusion in the SGIP Catalog of Standards ( <u>http://collaborate.nist.gov/twiki-</u> <u>sggrid/bin/view/SmartGrid/SGIPCosSIFS</u> <u>AEJ28471</u> ).	Y	
58	SGTCC Interoperability Process Reference Manual (IPRM) <u>http://collaborate.nist.gov/twiki-sggrid/pub/SmartGrid/SGTCCIP RM/SGTCC_IPRM_Version_1.0</u> _Updated.pdf	The Interoperability Process Reference Manual (IPRM) developed by SGIP's Smart Grid Testing and Certification Committee (SGTCC) outlines the conformance, interoperability, and cybersecurity testing and certification requirements for SGIP-recommended Smart Grid standards.	A guide developed and maintained by the SGIP's SGTCC. The IPRM has been designed to capture testing and certification processes and best practices needed to verify product interoperability amongst two or more products using the same standards- based communications technology. These processes and best practices are intended for use by an Interoperability Testing and Certification Authority (ITCA) in the design and management	Ν	Guideline

		of a testing and certification program.		
59	SGIP 2011-0008-1 PAP 18 Transition from SEP 1 to SEP 2.0 http://collaborate.nist.gov/twiki- sggrid/pub/SmartGrid/SEPTransi tionAndCoexistenceWP/PAP_18 _SEP_Migration_Guidelines_an d_Best_Practices_ver_1_03.docx CoS: http://collaborate.nist.gov/twiki- sggrid/bin/view/SmartGrid/SGIP CosSIFSGIP20110008_1	The SGIP Priority Action Plan 18: SEP 1.x to SEP 2.0 Transition and Coexistence was created to specifically address SEP 1.x to SEP 2.0 migration and coexistence. SEP 1.0 provides a set of functionality for HANs designed to meet the requirements established in the OpenHAN System Requirements Specification v1.0 (produced by the Utility Communications Architecture International Users Group (UCAIug)). SEP 1.0 provides pricing support and consumption for multiple commodities (electric, gas, water), text messaging, direct load control, and demand response capability. SEP 2.0 is IP based; as such it will more easily integrate with existing IP- based systems and protocols and operate over alternative MAC/PHY layers to provide more system flexibility.	Y	Guideline

			As a result of significant architectural		
			changes and feature upgrades, SEP 2.0		
			is not backwards compatible with SEP		
			1.x neither at the network and		
			application layers nor in the security		
			architecture. Therefore, use cases		
			covering multiple SEP 1.x to SEP 2.0		
			migration scenarios were constructed		
			and analyzed to determine		
			requirements and best practices to		
			enable successful migrations and/or		
			network coexistence.		
Cyb	ersecurity				
(0)	Sequeity Profile for Advanced	This degreent provides	The Advanced Matering Infrastructure	Ν	Cychangeographics
60	Security Profile for Advanced	This document provides	The Advanced Metering Infrastructure	IN	Cybersecurity
	Metering Infrastructure, v 1.0,	guidance and security controls	Security (AMI-SEC) Task Force was		
	Advanced Security Acceleration	to organizations developing or	established under the Utility		
	Project – Smart Grid, December	implementing AMI solutions.	Communications Architecture		
	10, 2009	This includes the meter data	International Users Group (UCAIug)		
	http://osgug.ucaiug.org/utilisec/a	management system (MDMS)	to develop consistent security		
	misec/Shared%20Documents/A	up to and including the HAN	guidelines for AMI.		
	MI%20Security%20Profile%20(	interface of the smart meter.			
	MI%20Security%20Profile%20( ASAP-	interface of the smart meter.			
	ASAP-	interface of the smart meter.			
	ASAP- SG)/AMI%20Security%20Profil	interface of the smart meter.			
	ASAP-	interface of the smart meter.			
	ASAP- SG)/AMI%20Security%20Profil	interface of the smart meter.			

(1	Department of Homeland	The estalog presents a	This is a source document for the	N	Cybergoourity
61	1	The catalog presents a		ΔN	Cybersecurity
	Security (DHS), National Cyber	compilation of practices that	NIST Interagency Report NISTIR		
	Security Division. 2009,	various industry bodies have	7628, Guidelines for Smart Grid		
	September. Catalog of Control	recommended to increase the	Cyber Security		
	Systems Security:	security of control systems	(http://csrc.nist.gov/publications/nistir		
	Recommendations for Standards	from both physical and cyber	/ir7628/introduction-to-nistir-7628.pdf		
	Developers.	attacks.	/11/028/111/0ddction-to-instit-/028.pdf		
	https://www.smartgrid.gov/docu		http://csrc.nist.gov/publications/nistir/i		
	ment/dhs_national_cyber_securit		r7628/nistir-7628_vol1.pdf		
	y division catalog control syste		http://csrc.nist.gov/publications/nistir/i		
	ms_security_recommendations_s		r7628/nistir-7628_vol2.pdf		
	tand		<u>17020/mstr 7020_7012.pdr</u>		
			http://csrc.nist.gov/publications/nistir/i		
			r7628/nistir-7628_vol3.pdf).		
62	DHS Cyber Security	The National Cyber Security	This is a source document for the	Ν	Cybersecurity
		Division of the Department of	NIST Interagency Report NISTIR		
	Procurement Language for	Homeland Security (DHS)	7628, Guidelines for Smart Grid		
	Control Systems	developed this document to	Cyber Security		
	https://www.smartgrid.gov/sites/	provide guidance to procuring			
	default/files/doc/files/DHS Nati	cybersecurity technologies for	(http://csrc.nist.gov/publications/nistir		
	onal_Cyber_Security_Division_	control systems products and	/ir7628/introduction-to-nistir-7628.pdf		
	<u>Cyber_Security_Procurem.pdf</u>	services. It is not intended as	http://csrc.nist.gov/publications/nistir/i		
	<u>Cyber_Security_Flocureni.pur</u>	policy or standard. Because it	r7628/nistir-7628_vol1.pdf		
		speaks to control systems, its	<u>17020/msui-7020_v011.pui</u>		
		methodology can be used with	http://csrc.nist.gov/publications/nistir/i		
		those aspects of Smart Grid	r7628/nistir-7628_vol2.pdf		
		systems.			
		5,500115.	http://csrc.nist.gov/publications/nistir/i		

63	IEC 61851 http://webstore.iec.ch/webstore/web store.nsf/Artnum_PK/27424	Applies to equipment for charging electric road vehicles at standard alternating current (ac) supply voltages (as per IEC 60038) up to 690 V and at direct current (dc) voltages up	<u>r7628/nistir-7628_vol3.pdf</u> ).		
		to 1 000 V, and for providing electrical power for any additional services on the vehicle if required when connected to the supply network.			
IEC 62351 Family         http://webstore.iec.ch/webstore/webstore.nsf/artnum/037996!opendocu         ment         CSWG Report         http://collaborate.nist.gov/twiki-         sggrid/pub/SmartGrid/CSCTGStandards/StandardsReviewPhase-         1Report.pdf         Narrative         http://collaborate.nist.gov/twiki-         sggrid/pub/SmartGrid/NISTStandardsSummaries/IEC_62351_Narrative         _10-6-2010.doc		Open standard, developed and maintained by an SDO. Defines security requirements for power system management and information exchange, including communications network and system security issues, Transmission Control Protocol (TCP) and Manufacturing Messaging Specification (MMS) profiles, and security for Inter-Control Center Protocol (ICCP) and substation	Y	Cybersecurity	

CoS : http://collaborate.nist.gov/twiki- sggrid/bin/view/SmartGrid/SGIPCoSStandardsInformationLibrary	automation and protection. It is for use in conjunction with related IEC standards, but has not been widely adopted yet.		
64 IEC 62351-1 CoS: <u>http://collaborate.nist.gov/twiki-</u> <u>sggrid/bin/view/SmartGrid/SGIP</u> <u>CosSIFIECTS623511</u>	Provides an introduction to the remaining parts of the IEC 62351 series, primarily to introduce the reader to various aspects of information security as applied to power system operations. The scope of the IEC 62351 series is information security for power system control operations.	Y	Cybersecurity
65       IEC 62351-2         CoS:       http://collaborate.nist.gov/twiki-sggrid/bin/view/SmartGrid/SGIP         CosSIFIECTS623512       CosSIFIECTS623512	Part 2 of the IEC 62351 series covers the key terms used in the series, including references to original definitions of cyber security terms and communications terms. The glossary can be found on the IEC website at: http://std.iec.ch/terms/terms.nsf/ByPu b?OpenView&Count=1&RestrictToC ategory=IEC%2062351-2	Y	Cybersecurity
66       IEC 62351-3         CoS:       http://collaborate.nist.gov/twiki-sggrid/bin/view/SmartGrid/SGIP	Part 3 of the IEC 62351 series provides technical specifications on ensuring the confidentiality, tamper detection, and message level	Y	Cybersecurity

	CosSIFIECTS623513	authentication for SCADA and other telecontrol protocols which use TCP/IP as a message transport layer between communicating entities. TCP/IP-based protocols are secured through specification of the messages, procedures, and algorithms of Transport Layer Security (TLS).		
67	IEC 62351-4 CoS: <u>http://collaborate.nist.gov/twiki-</u> <u>sggrid/bin/view/SmartGrid/SGIP</u> <u>CosSIFIECTS623514</u>	Part 4 of the IEC 62351 series provides specifications to secure information transferred when using ISO 9506, Manufacturing Message Specification (MMS)-based applications; specifying which procedures, protocol extensions, and algorithms to use in MMS to provide security.	Y	Cybersecurity
68	IEC 62351-5 CoS: <u>http://collaborate.nist.gov/twiki-sggrid/bin/view/SmartGrid/SGIP</u> <u>CosSIFIECTS623515</u>	Part 5 of the IEC 62351 series specifies messages, procedures, and algorithms that apply to the operation of all protocols based on/derived from IEC 60870-5, Telecontrol equipment and systems-Part 5: Transmission protocols. The focus of this 62351-5 is on the application layer authentication and security-issues that are a result of application layer authentication.	Y	Cybersecurity

		While authentication of sources and receivers is considered the most important requirement and confidentiality is not considered important, encryption can be included by combining this standard with other security standards, such as IEC 62351-3, TLS.		
69	IEC 62351-6 CoS: http://collaborate.nist.gov/twiki- sggrid/bin/view/SmartGrid/SGIP CosSIFIECTS623516	Part 6 of the IEC 62351 series addresses security for IEC 61850 profiles through specification of messages, procedures, and algorithms. IEC 61850 specifies a number of different profiles which have different constraints, performance requirements, and security needs, but the primary requirement is for authentication of sources of data, receivers of data, and data integrity. Therefore, different security options are specified.	Y	Cybersecurity
70	IEC 62351-7 CoS: http://collaborate.nist.gov/twiki- sggrid/bin/view/SmartGrid/SGIP CosSIFIECTS623517	Part 7 of the IEC 62351 series provides an abstract model of network and system data elements that should be monitored and controlled. Its focus is network and system management, one area among many possible areas	Y	Cybersecurity

			of end-to-end information security. The primary focus is the enhancement of overall management of the communications networks supporting power system operations, by specifying monitoring and control of communication networks and systems. Intrusion detection and intrusion prevention are addressed.		
71	IEEE 1686-2007 http://standards.ieee.org/findstds/ standard/1686-2007.html	The IEEE 1686-2007 is a standard that defines functions and features to be provided in substation intelligent electronic devices (IEDs) for critical infrastructure protection programs. The standard covers IED security capabilities including the access, operation, configuration, firmware revision, and data retrieval.	Open standard, developed and maintained by an SDO. Not widely implemented yet.	Ν	Cybersecurity
72	NERC Critical Infrastructure Protection (CIP) 002-009 <u>http://www.nerc.com/page.php?c</u> <u>id=2 20</u>	These standards cover organizational, processes, physical, and cybersecurity standards for the bulk power system.	Mandatory standards for the bulk electric system. Currently being revised by the North American Electric Reliability Corporation (NERC).	N	Cybersecurity

73         NIST Special Publication (SP) 800-53           http://dx.doi.org/10.6028/NIST.S           P.800-53r4 ,           NIST SP 800-82	These standards cover cybersecurity standards and guidelines for federal information systems, including those for the bulk power system.	Open standards developed by NIST. SP800-53 defines security measures required for all U.S. government computers. SP800-82 defines security specifically for industrial control systems, including the power grid.	Ν	Cybersecurity
74NISTIR 7628Introduction to NISTIR 7628Guidelines for Smart Grid Cyber Security http://csrc.nist.gov/publications/n istir/ir7628/introduction-to-nistir- 7628.pdfhttp://collaborate.nist.gov/twiki- sggrid/bin/view/SmartGrid/SGIP CosSIFNISTIR7628Vol 1 http://csrc.nist.gov/publications/n istir/ir7628/nistir-7628_vol1.pdfVol 2 http://csrc.nist.gov/publications/n istir/ir7628/nistir-7628_vol2.pdf	<ul> <li>A guideline that is the following:</li> <li>An overview of the cybersecurity strategy used by the CSWG to develop the high-level cybersecurity smart grid requirements;</li> <li>A tool for organizations that are researching, designing, developing, implementing, and integrating smart grid technologies—established and emerging;</li> <li>An evaluative framework for assessing risks to smart grid components and systems during design, implementation, operation,</li> </ul>	A guideline published by NIST in 2010. It was developed through a participatory public process that, starting in March 2009, included several workshops as well as weekly teleconferences, all of which were open to all interested parties. There were two public reviews of drafts of the report, both announced through notices in the <i>Federal Register</i> . The guidelines are not prescriptive, nor mandatory. Rather they are advisory, intended to facilitate each organization's efforts to develop a cybersecurity strategy effectively focused on prevention, detection, response, and recovery.	Y	Cybersecurity

|--|

2048

2050

### 2049 4.4. Process of Future Smart Grid Standards Identification

In all, it is anticipated that hundreds of standards, including the many parts in the families of
standards, will be required to build a safe and secure smart grid that is interoperable, end to end.
Useful, widely accepted criteria and guidelines will aid identification and selection of standards.
Clearly, any set of guidelines and processes for evaluating candidate standards will have to
evolve as the smart grid is developed, new needs and priorities are identified, and new
technologies emerge.

2057

The future NIST smart grid standard identification process will be carried out through work with various SGIP committees, working groups, and PAPs, as well as with Interoperability Testing and Certification Authorities. The SGIP will serve as the forum to further develop and improve the standard identification process for smart grid standards. From its inception, the SGIP has incorporated the cybersecurity and architectural reviews into the standard-assessment and PAPactivity-assessment processes. Moving forward, standard conformance and interoperability

- testing results will also provide feedback to the standard identification process.
- 2065

2066 All existing and new standards identified as supporting smart grid interoperability are required to undergo a thorough cybersecurity review as part of the current and future standard identification 2067 process. Results of future reviews will be available to SGIP members on their SGCC website. 2068 2069 As described in Section 3.5, the SGIP has established the process for adopting and adding 2070 standards to the SGIP CoS. As standards are reviewed and added to the CoS, NIST will consider 2071 adding these standards to Table 4-1. New candidate standards that emerge through the ongoing 2072 work of the SGIP and its various working groups, and others, will be considered for addition to this Table after NIST has applied an additional analysis based on the guiding principles given in 2073 2074 Section 4.1.

- 2074 2075
- 2075

### 2077 5. Architectural Framework

#### 2078 **5.1.** Introduction

2079 The smart grid is a complex system of systems, serving the diverse needs of many stakeholders.2080 It must support:

- Devices and systems developed independently by many different solution providers
- Many different utilities
- Millions of industrial, business, and residential customers
- Different regulatory environments

Moreover, these systems must work together that are not just across smart grid's technical
domains but across stakeholder communities in enterprises not part of the existing utility
industry. Achieving interoperability in such a massively scaled, distributed system requires
architectural guidance, which is provided by the smart grid architectural methodology (SGAM)
described in this chapter.

2090 The power industry, like other industries that increasingly depend on automation to function, 2091 developed different architectural and system engineering approaches to translate stakeholders' 2092 business goals into implementations that performed as desired, mitigating risk and minimizing

2093 cost overruns. These efforts lead to a consensus that an architectural process employing the

- 2094 concept of discrete levels of abstraction layers and stakeholder viewpoints provides the
- 2095 flexibility needed to address smart grid's new demands while keeping the existing infrastructure
- 2096 running undisturbed.

2097 The SGAM is a template for architects to follow while building aspects of a smart grid

2098 architecture, regardless of an architect's specialty (such as in areas of transmission, distribution, 2099 IT, back office, communications, asset management, and grid planning).

2100 The SGAM utilizes an enterprise-wide, service-oriented approach to describe a smart grid

2101 architecture. This enterprise architecture approach mitigates stranded costs typically experienced

2102 in "one-off" siloed solutions. Those siloed solutions are usually developed and implemented

2103 without regard to cross-business unit impact or enterprise-wide long-term goals. A service-

2104 oriented approach, on the other hand, minimizes the expense, configuration, and management

- 2105 complexity that built-to-purpose applications often experience.
- 2106 The architectural framework provided by SGAM will be used for several important purposes:
- To provide stakeholders a common understanding of the elements that make up the smart grid and their relationships
- To provide key stakeholder communities traceability between the functions and the goals of the smart grid
- To provide a series of high-level and strategic views of the envisioned business and technical services, supporting systems, and procedures

2113 2114	•	To provide a technical pathway to the integration of systems across domains, companies, and businesses
2115 2116	•	To guide the various implementation architectures, systems, organizational structures and supporting standards that make up the smart grid
2117	The a	rchitectural framework described in this chapter includes the following:
2118	•	Architectural goals for the smart grid (Section 5.2)
2119 2120	•	Conceptual Architecture, which comprises the conceptual domain models used to define smart grid viewpoints (Section 5.3.1)
2121	•	Smart grid architecture methodology (Section 5.3.2)
2122 2123	•	Legacy system logical model, which illustrates where existing utility systems fit in the smart grid conceptual domain model (Section 5.3.2)
2124	•	Smart grid information networks (Section 5.4)
2125	•	Conceptual Business Services (Section 5.5.1)
2126	Other	important, architecture-related topics discussed in this chapter include the following:
2127	•	Use cases (Section 5.5)
2128	•	Standards review by the Smart Grid Architecture Committee (SGAC) (Section 5.5.3)
2129	•	Legacy integration and legacy migration (Section 5.3.3)
2130	•	Common understanding of information (Section 5.5.3.1)
2131		
2132	5.2.	Architectural Goals for the Smart Grid
2133	Funda	mental architectural goals for the smart grid include:
2134 2135 2136 2137	•	<b>Options</b> – Architectures should support a broad range of technology options—both legacy and new. Architectures should be flexible enough to incorporate evolving technologies as well as to work with legacy applications and devices in a standard way, avoiding as much additional capital investment and/or customization as possible.
2138 2139 2140	•	<b>Interoperability</b> – Architectures should support standard interfaces with other systems and manual processes if a standard exists. This includes interoperability among third-party products and management and cybersecurity infrastructures.
2141 2142	•	<b>Maintainability</b> – Architectures should support the ability of systems to be safely, securely, and reliably maintained throughout their life cycle.
2143 2144	•	<b>Upgradeability</b> – Architectures should support the ability of systems to be enhanced without difficulty and to remain operational during periods of partial system upgrades.

- Innovation Architectures should enable and foster innovation. This includes the ability to accommodate innovation in regulations and policies; business processes and procedures; information processing; technical communications; and integration of new and innovative energy systems.
- Scalability Architectures should include architectural elements that are appropriate for the applications that reside within them. The architectures must support development of massively scaled, well-managed, and secure systems with life spans appropriate for the type of system, which range from 5 to 30 years.
- Legacy Architectures should support legacy system integration and migration.
- Security Architectures should support the capability to resist un-vetted/unauthorized intrusion, access, or use of physical and cyber assets. This support must satisfy all security requirements of the system components. (This is covered in more detail in Chapter 6.)
- Flexibility Architectures should allow an implementer to choose the type and order of implementation. Flexibility also allows parts of an implementation to deviate from the original plan without incurring a penalty.
- Governance Architectures should promote a well-managed system of systems that will
   be enabled through consistent policies over its continuing design and operation for its
   entire life cycle.
- Affordability Architectures should fundamentally enable capital savings as well as life
   cycle savings through standards-based operations and maintenance. They must enable
   multi-vendor procurement of interoperable smart grid equipment through the
   development of mature national and international markets.
- 2168

### 2169 5.3. Smart Grid Architecture Methodology

### 2170 5.3.1. **Overview – Conceptual Domain Model**

2171 The conceptual domain model presented in this chapter supports planning, requirements

2172 development, documentation, and organization of the diverse, expanding collection of

2173 interconnected networks and equipment that will compose the smart grid. For this purpose, NIST

adopted the approach of dividing the smart grid into seven domains, as described in Table 5-1

- and shown graphically in Figure 5-1.
- 2176 Each domain—and its sub-domains—encompass smart grid conceptual *roles* and *services*.¹¹¹
- 2177 They include types of services, interactions, and stakeholders that make decisions and exchange
- 2178 information necessary for performing identified goals, such as: customer management,
- 2179 distributed generation aggregation, and outage management. Services are performed by one or
- 2180 more roles within a domain. For example, corresponding services may include home automation,

¹¹¹ 

- 2181 distributed energy resource (DER) and customer demand response, load control and near real-
- time wide-area situation awareness (WASA).
- 2183 The roles, services, and requirements that enable the functionality of the smart grid are described
- 2184 in various architectural artifacts and at lower levels of architecture by standardized *business* and
- 2185 *use cases,* which detail specific envisioned smart grid requirements.
- 2186 Appendix B (Specific Domain Diagrams) describes the seven smart grid domains in more detail.
- 2187 It contains domain-specific diagrams intended to illustrate the type and scope of interactions
- 2188 within and across domains.

#### 2190 Table 5-1. Domains and Roles/Services in the Smart Grid Conceptual Model

	Domain	Roles/Services in the Domain
1	Customer	The end users of electricity. May also generate, store, and manage the use of energy. Traditionally, three customer types are discussed, each with its own domain: residential, commercial, and industrial.
2	Markets	The operators and participants in electricity markets.
3	Service Provider	The organizations providing services to electrical customers and to utilities.
4	Operations	The managers of the movement of electricity.
5	Generation	The generators of electricity. May also store energy for later distribution. This domain includes traditional generation sources (traditionally referred to as generation) and distributed energy resources (DER). At a logical level, "generation" includes coal, nuclear, and large-scale hydro generation usually attached to transmission. DER (at a logical level) is associated with customer- and distribution-domain-provided generation and storage, and with service-provider-aggregated energy resources.
6	Transmission	The carriers of bulk electricity over long distances. May also store and generate electricity.
7	Distribution	The distributors of electricity to and from customers. May also store and generate electricity.

#### 2191

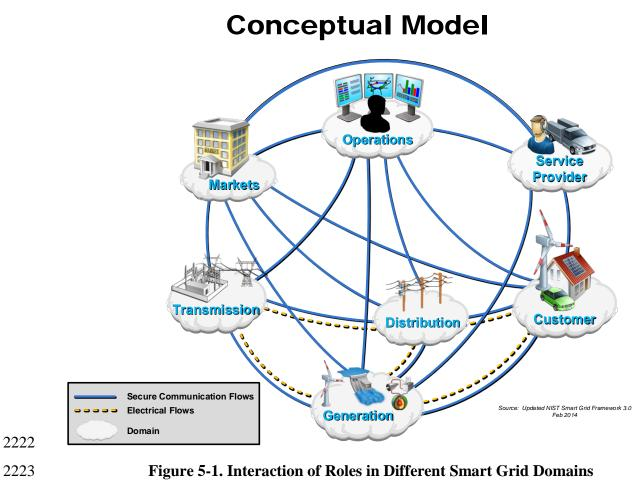
2189

In general, roles in the same domain have similar objectives. However, communications within
the same domain may have different characteristics and may have to meet different requirements
to achieve interoperability.

2195 To enable smart grid functionality, the roles in a particular domain often interact with roles in 2196 other domains, as shown in Figure 5.1. Moreover, particular domains may also contain components of other domains. For example, the Independent System Operators (ISOs) and 2197 2198 Regional Transmission Organizations (RTOs) in North America have roles in both the markets 2199 and operations domains. Similarly, a distribution utility is not entirely contained within the distribution domain—it is likely to contain roles in the operations domain, such as a distribution 2200 2201 management, and in the customer domain, such as monitoring. On the other hand, a vertically integrated utility may have roles in many domains. 2202

- 2204 Underlying the Conceptual Model is a legal and regulatory framework that enables the
- 2205 implementation and management of consistent policies and requirements that apply to various
- actors and applications and to their interactions. Regulations, adopted by the Federal Energy
- 2207 Regulatory Commission (FERC) at the federal level and by public utility commissions at the
- state and local levels, govern many aspects, including policy implementations of the smart grid.
- 2209 Such regulations are intended to ensure that electric rates are fair and reasonable and that 2210 security, reliability, safety, privacy, and other public policy requirements are met.¹¹²
- 2211 The transition to the smart grid introduces new regulatory considerations, which may transcend
- 2211 The transition to the smart grid introduces new regulatory considerations, which may transcend 2212 jurisdictional boundaries and require increased coordination among federal, state, and local
- 2212 lawmakers and regulators. The conceptual model is intended to be a useful tool for regulators at
- 2214 all levels to assess how best to achieve public policy goals that, along with business objectives,
- 2215 motivate investments in modernizing the nation's electric power infrastructure and building a
- 2216 clean energy economy. Therefore, the conceptual model must be consistent with the legal and
- regulatory framework and support its evolution over time. Similarly, the standards and protocols
- identified in the framework must align with existing and emerging regulatory objectives and
- 2219 responsibilities.
- 2220

¹¹² See, for example, the mission statements of the National Association of Regulatory Utility Commissioners (NARUC, <u>http://www.naruc.org/about.cfm</u>) and FERC (<u>http://www.ferc.gov/about/about.asp</u>)





through Secure Communication

#### 2226 5.3.2. Description of Smart Grid Architecture Methodology (SGAM)

The SGAM utilizes several information and communications technology (ICT) architecture
standards. Any mention of commercial products within this NIST document is for information
only; it does not imply recommendation or endorsement by NIST. References to specific

standards are provided to provide referenceability.

2231 The SGAM is an evolving framework, and NIST is working through the SGIP's Smart Grid

- Architecture Committee (SGAC) to align this effort with the European Union Smart Grid-
- 2233 Coordinating Group (SG-CG), the International Electrotechnical Commission (IEC) TC57
- WG19 (IEC 62357), and IEC TC8 WG5 and 6 (Use cases).

#### 2235 Architecture Process - Evolution of the Conceptual Architecture to SGAM

#### 2236 SGAM iterations

2237 Architecture is an iterative endeavor. How these iterations are accomplished, however, is

2238 generally determined from the viewpoint of the architect. As a result, many smart grid

architectures describe only the technical architectural perspective without mapping them back to

2240 the stakeholder and business unit requirements. To assist in mapping technical architectures to

those business requirements, the SGIP described a conceptual architecture without a crisp

2242 definition of conceptualization including its relationship to more detailed layers of architecture.

NIST and the SGAC recognized that these iterations needed more definition and elected to

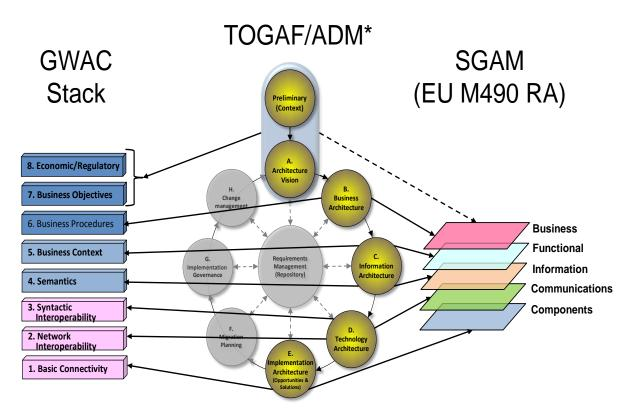
- 2244 leverage Zachman terminology.¹¹³
- 2245 Briefly, these levels are:
- Conceptual -- models the actual business as the stakeholder conceptually thinks the
   business is, or may want the business to be. What are the roles/services that are required
   to satisfy the future needs?
- Logical -- models of the "services" of the business uses, logical representations of the business that define the logical implementation of the business. How is the architecture (ideally) structured?
- Physical -- where systems specialize. They are the specifications for the applications and personnel necessary to accomplish the task. What software and processes are necessary?
- Implementation -- software product, personnel, and discrete procedures selected to perform the actual work.
- As of this publication, TC57 WG19's IEC 62357 and EU SC-CG methodology groups' smart grid architectures are aligning on the use of this approach.

¹¹³ Zachman International: <u>Conceptual Logical Physical: It is Simple</u> (see <u>http://www.zachman.com/ea-articles-reference/58-conceptual-logical-physical-it-is-simple-by-john-a-zachman</u>)

#### 2258 SGAM Layers

- 2259 The SGAC decomposed the conceptual domain model in Figure 5-1 into layers of increasing
- technical focus to understand how various smart grid requirements are satisfied within each
- 2261 interaction of architecture. Originally, the concept of layers as defined by the GridWise
- Architecture Council (GWAC) interoperability stack (see Figure 2-2) was used by the EU M490 reference architecture to provide a level of referenceability. As part of the SGAC's alignment
- activities, The Open Group's Architecture Framework (TOGAF)¹¹⁴ was adopted for guidance to
- re-align these layers to a broader architecture standard. This doesn't mean that the original
- 2266 GWAC stack or EU M490 layers aren't addressed, but rather that they are redefined as sub-
- 2267 layers that are already part of the broader architecture framework shown in Figure 5-2.

# **GWAC & SGAM Alignment with TOGAF**



2268

* The Open Group Architecture Framework – Architecture Development Methodology (TOGAF/ADM)

2269

#### Figure 5-2. SGAC and SGAM Alignment with TOGAF ADM

¹¹⁴ The Open Group Architecture Framework – Architecture Development Methodology: <u>http://pubs.opengroup.org/architecture/togaf9-doc/arch/</u>

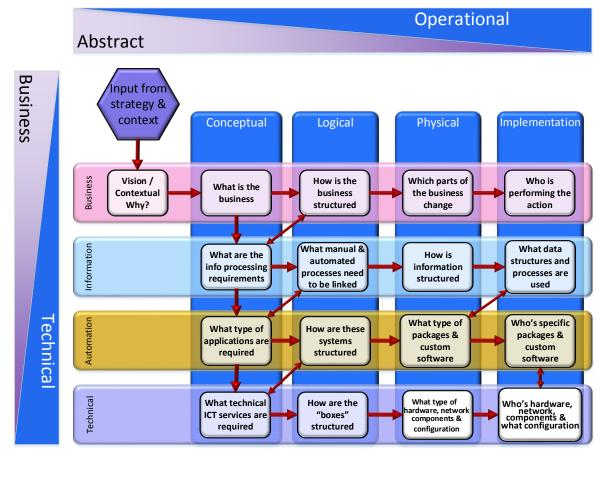
- 2270
- 2271

Alignment of the GAWC stack and EU M490 RA (reference architecture) efforts to more
mainstream enterprise architecture standards furthers the desire to not re-invent something that
already exists, but rather embed smart grid requirements within existing frameworks.

#### 2275 Architecture matrix

2276 Combining the practice of iterations and architectural focus, an architect can understand the 2277 relationship and impact of a decision in one segment upon another. The matrix in Figure 5-3 2278 describes what decisions are made each step of the way and illustrates where decisions at one step may impact an adjacent decision. This process is started by defining the stakeholders' 2279 requirements and goals; this is the context from which all subsequent architecture decisions are 2280 2281 made. Context is not set by technology, although technology may have an influence on 2282 stakeholders' goals. Context identifies those organizations most affected and receive the most 2283 value from the work. Context also allows other organizations to see where change may affect 2284 their capacity and work. Each block in the architecture matrix briefly describes the goals of that 2285 block and its subsequent step, and it suggests interaction and iteration across layers and levels 2286 based upon decisions that were made at a higher level.

## Architecture layers and iteration levels



2291 SGAM Plane

2288

2289

2290

Each level of architecture (conceptual, logical, physical, and implementation) further

2293 decomposes the original smart grid domain model into planes populated by domains and zones.

Fig 5-3. Architecture Layers and Iteration Levels

2294 "Zones" is a new concept introduced in this document; zones illustrate the physical and

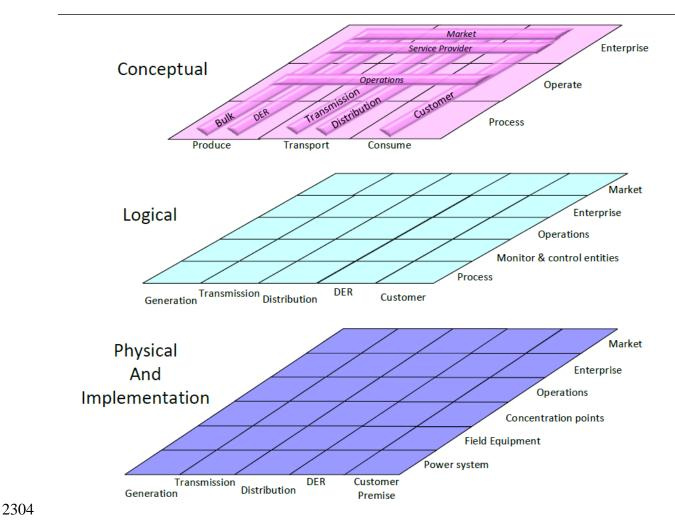
2295 management aspects of the grid. The notion of zones is derived from IEC62264¹¹⁵ manufacturing

- 2296 process interfaces. Zones describe the process hierarchy from the power system through the
- various entities that participate in the production, transmission, and consumption of electricity.
- 2298 The domains roughly correspond to NIST Conceptual Domains, but they add incremental detail
- and zones based upon the level of detail required for a level of architecture.

¹¹⁵ Enterprise control system integration "Purdue Reference Architecture CIM for manufacturing": <u>https://webstore.iec.ch/webstore/webstore.nsf/mysearchajax?Openform&key=iec%2062264&sorting=&start=1&onglet=1</u>

Details for each plane are still under discussion and development. However, Figure 5-4 depicts
the proposed detail for each plane. In this diagram, for each plane, "domains" is the horizontal
axis and "zones" is the vertical axis.





2305



Figure 5-4. Architecture Layers and Iteration Levels

#### 2307 Conceptual Plane

The conceptual plane aligns with the seven domains in the NIST conceptual domain model. At this level of abstraction, emphasis is focused on broad issues, and these broad issues are

addressed with organizational entities, roles, and services performed. Additionally, while block

2311 within a plane can be decomposed further into the power industry's traditional business units, it

2312 does not prescribe that domains or zones adjacent to each other are directly related. The

2313 conceptual plane's electrical grid domain processes are grouped as follows:

- Produce, which today decomposes into bulk generation and distributed energy resources (DER)
- Transport, which today decomposes into NIST conceptual transmission and distribution domains
- Consume, which translates into NIST customer domain
- The conceptual plane is also grouped by a hierarchy called zones. Each zone describes the increased specialization of purpose. These zones are as follows:
- Process is an abstraction of physical grid, which includes the physical, chemical, or
   spatial transformation of energy. This zone is a new entity in order to represent the
   physical domain of the power infrastructure through its entire chain.
- Operate, which corresponds to the NIST operations domain
- Enterprise, which corresponds to the NIST market and service provider domains. These
   include the commercial and organizational services and roles needed to manage any
   support service necessary for the smart grid environment.

#### 2328 Logical Plane

2329 The logical plane adds incremental detail that defines the logical services and actors necessary to 2330 support the conceptual layer's abstraction. This includes considerations for business processes, organizational structure, physical constraints, and monitoring/control. At this layer, roles and 2331 2332 services begin their transformation to actors. This encompasses the 2012 EU M.490 SGAM¹¹⁶ 2333 layers for information and communications detail, which are considered sub-layers of the logical 2334 plane. As with the conceptual plane, the logical plane's zones and domains may be further decomposed to describe legacy or emerging requirements. The logical plane also does not 2335 2336 prescribe that domains or zones adjacent to each other are directly related. The logical plane's 2337 domain processes are grouped as follows:

- Generation, which translates into the physical generation requirements unique to transmission-grid-attached generation. They are closely related to generation facilities that create power in bulk quantities.
- Transmission, which represents the physical and locational attributes involved in high-voltage transmission. They are closely related to transporting electricity at high voltages over long distances.
- Distribution, which represents the local grid that directly servers customers. Currently,
   this is directly related to the low-voltage distribution.

¹¹⁶ EU Commission Mandate M.490:

http://ec.europa.eu/energy/gas_electricity/smartgrids/doc/xpert_group1_reference_architecture.pdf

- DER, which is an emerging domain (i.e., the types, use, and deployment of distributed energy resources are evolving). These DER may be directly controlled by the customer (e.g., in situations where they elect to participate or opt-out of DER signals); by operations for safety and contracted dispatch; or by service providers (via the market). This domain is also necessary to understand microgrids.
- Customer, which is the end user of the electrical process. End users may consume and produce electricity for premise use or resale. As an electricity producer, they are also members of the DER domain when the electricity produced is sold. Customers include residential, commercial, and industrial facilities.

The logical management zones decompose into logical abstractions of the conceptual roles and services. These are not product-level descriptions but rather logical representations of the services, roles, and actors necessary to support the conceptual stakeholder view of roles and services. These are categorized into the following:

- Process is a logical abstraction of physical grid. This includes the physical, chemical or spatial transformation of energy.
- Monitor and control entities are generic logical descriptions of the type of devices needed to monitor and control the electrical process.
- Operations are the logical representations of the conceptual processes and services necessary to coordinate the electrical process from generation through customer.
- Enterprise provides logical abstractions of the conceptual support services (non-operations).
- Market is the market necessary to purchase and sell adequate energy-related services to support cost-effective, necessary operations of the grid

#### 2369 Physical Plane

2370 The physical plane completes the transition from services to actors. This plane describes specific

2371 descriptions of human, automated (i.e., devices, systems, communications networks, ICT), and

2372 locational attributes necessary to perform the desired requirements inherited from the logical

2373 plane level. The physical plane provides sufficient detail to select solution-provider products or

2374 custom development and to organize a specific business unit's resources.

2375 The physical plane repeats most of the logical plane, but it further decomposes two operations

- and monitor & control actors into three more detailed locational zones: operations, field
- 2377 equipment, and concentration points. ("Concentration points" roughly corresponds to
- 2378 "substation" in the EU M490 RA, but "substation" was determined to be too prescriptive and did
- 2379 not allow for future options.)

#### 2381 **Implementation Plane**

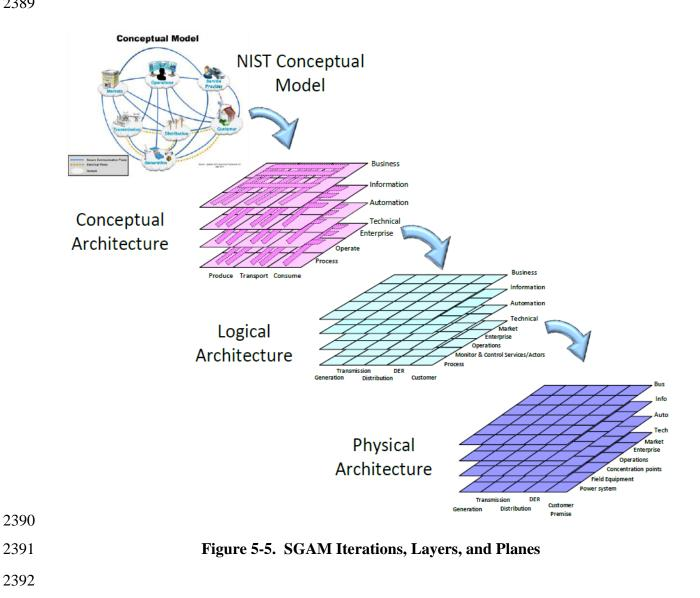
2382 The implementation plane documents the applications and equipment purchased, the topography 2383 employed, and the personnel assigned to the tasks. In short, it is the physical instantiation of the

2384 goals originally described by the business and regulatory stakeholders.

2385 Because the implementation plane is unique to each enterprise, the SGAM does not delve into its

- 2386 details. At this point, other industry practices take over; they include the subsequent phases
- covering the rest of the architecture's lifecycle. Combining iterations and planes, the entire cycle 2387
- flows are shown in Figure 5-5. 2388





- 2392
- 2393

#### 2394 NIST Conceptual Architecture

The intent of the NIST conceptual architecture is to provide grid participants with sufficient
 foundational architecture building blocks to accelerate and support development of their own
 internal architectures.

2398 Generally, a conceptual architecture defines abstract roles and services necessary to support 2399 smart grid requirements without delving into application details or interface specifications. It 2400 identifies key constructs, their relationships, and architectural mechanisms. Architectural 2401 mechanisms are designed to address cross-cutting concerns, such as those not localized within a 2402 single role. The resulting conceptual architecture can be used as a vehicle to communicate to 2403 technical and non-technical audiences a role's decomposition in terms of its domain-level 2404 responsibilities. The required inputs necessary to define a conceptual architecture are the 2405 organization's goals and requirements.

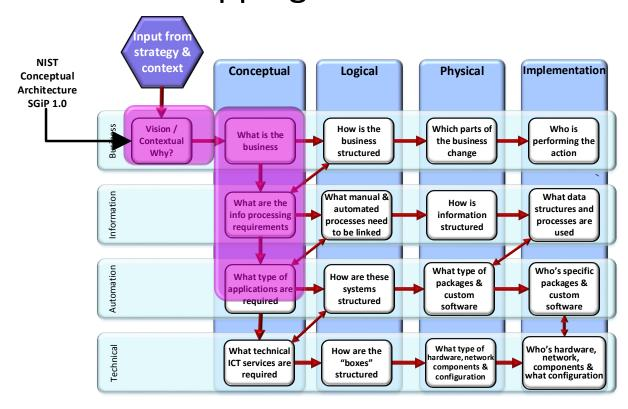
This NIST conceptual architecture further decomposed the conceptual domain model in to the architecture matrix. It was developed through a process of face-to-face and webinar workshops attended by industry experts and conducted by the SGAC starting in spring 2010. The final artifact was completed in fall 2012.¹¹⁷ This work is continuing in the Architecture Development Working Party (ADWP), which is incorporating and refining the definition of these artifacts into the SGAM process.

- 2412 The process used to define the conceptual architecture was based on five key process tasks to 2413 ensure referenceability:
- Develop a list of smart grid architecture goals from national energy goals and national policy documents
- Develop a formalized list of requirements relating and mapping to each of the accepted grid architecture goals
- Develop a list of business services based on the list of accepted requirements
- Develop a list of corresponding automation services required to support the business services
- Develop archetypical interaction diagrams defining the type of messages and roles/services required for the automation services to function
- Additionally, a list of use-case actors was built using input from numerous standards
- 2424 organizations. The SGAC expanded this actors list to include actors from the EU SG-CG
- 2425 Methodology effort. This list was then refined using the SGAM and service-oriented ontology.
- 2426 The resulting list identifies if the contributed actor is an actor, role, or service. Additionally, it

¹¹⁷ The NIST conceptual architecture is now documented in the continuing work of the Architecture Development Working Party (ADWP): <u>http://collaborate.nist.gov/twiki-</u> sggrid/bin/view/SmartGrid/SGIPConceptualArchitectureDevelopmentSGAC

- 2427 identifies the SGAC-identified architecture block for which this entity exists (i.e., conceptual,
- 2428 logical, physical) and for which plane. Using the architecture matrix, Figure 5-6 depicts the areas
- 2429 of the smart grid for which the conceptual architecture artifacts were created.
- 2430

# NIST Conceptual Architecture mapping to Matrix



- 2431
- 2432

### 2433

2434 2435

### Figure 5-6. NIST Conceptual Architecture Mapped onto the Architecture Matrix Service Orientation and Ontology

- 2436 One of the largest challenges in architecture is to clarify terminology and constructs used to 2437 describe the smart grid. There exist vast and numerous repositories of knowledge, defining siloed 2438 perspectives, but unfortunately none of them have been submitted to the exercise of ontological 2439 definition as regards architectural and industry alignment.
- 2440 One of the core tenants of contemporary architecture design is service orientation. Service
- orientation is specifically intended to modularize work into atomic services that model the 2441
- 2442 interoperation of different parts of a business. By applying this approach, it is possible to limit
- 2443 the impact of changes as they occur and to understand in advance the likely chain of impacts a
- 2444 change brings to the organization.

2445 To a limited extent, this service-oriented approach is embraced in current use-case practice and

- documented in IEC PAS 62559 IntelliGrid Methodology, in which actors are described as black
- boxes. In early 2013, the SGAC's Semantic Development Working Party (SDWP) agreed to
- defer work until these core issues are identified. It was agreed that bridging or even accurately
- 2449 mapping canonical domain models proved to be a difficult task, because the underlying
- 2450 ontological models were not defined.

To solve this problem, the SGAC's Architecture Development Working Party (ADWP) elected 2451 to embrace a service-oriented ontology¹¹⁸ as defined by The Open Group.¹¹⁹ Thus far, the SGAC 2452 has examined ontology itself, and a few areas were found to be misleading. The group has 2453 2454 strived to minimize changes from the standard's specification while also embracing a few terms 2455 missing from the reference standard. The ADWP work started with the conceptual architecture 2456 actors list gleaned from several sources. It has grown to include lists from other standard bodies, 2457 as well as the architecture concepts discussed earlier in this document. The full ontology can be 2458 found in Appendix C.

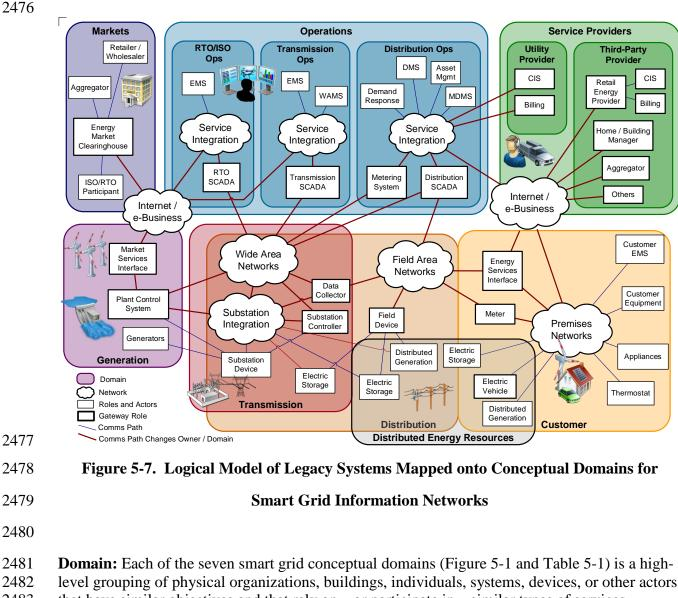
# 5.3.3. Description of Legacy Logical Application Types within the Context of the Conceptual Domains

2461 The viewpoint described here provides a high-level, overarching logical architecture 2462 representation of a few major relationships that existing applications have to smart grid domains. This diagram is also a useful tool in identifying which existing applications may be a good 2463 2464 candidate for a smart grid role, it also suggests what their possible communications paths could 2465 be in a smart grid. It is also a useful way to identify potential intra- and inter-domain interactions between existing and new applications, along with capabilities enabled by these interactions. The 2466 2467 model represented in Figures 5-7 and 5-8 is intended to aid in analysis by providing a view of the types of interactions that existing applications may play while providing core smart grid services; 2468 it is *not* a design diagram or recommended reference architecture that defines a solution and its 2469 2470 implementation. Architecture documentation goes much deeper than what is illustrated here and 2471 is covered by the SGAM. It does not specify application selection or implementation detail. In other words, this model is descriptive and not prescriptive. It is meant to foster understanding of 2472 2473 smart grid operational intricacies within the context of existing applications commonly used in 2474 the power industry today.

2475

¹¹⁸ The Open Group service-oriented architecture ontology: <u>http://www.opengroup.org/soa/source-book/ontology/</u>

¹¹⁹ Any mention of commercial products within NIST documents is for information only; it does not imply recommendation or endorsement by NIST. The use of a specific standard is only to provide referenceability and consistency within this document.



- that have similar objectives and that rely on—or participate in—similar types of services.
- 2484 Communications among roles and services in the same domain may have similar characteristics 2485 and requirements. Domains contain sub-domains. Moreover, domains have many overlapping
- 2486 functionalities, as in the case of the Transmission and Distribution domains. Because
- 2487 transmission and distribution often share networks, they are represented as overlapping domains.
- Actor: Actors exist primarily in the physical and implementation architectures. They include devices, computer systems, software applications, or the individuals within an organization that participates in the smart grid. Actors perform roles to make decisions and to exchange information with other roles. Organizations may have roles and use services and ultimately actors in more than one domain. The actors illustrated here are representative examples of existing logical services, application, and device types but are by no means an inclusive smart grid list.

2495 **Information Network:** An information network is a collection, or aggregation, of

- 2496 interconnected computers, communication devices, and other information and communication
- technologies that exchange information and share resources. The smart grid consists of many
- 2498 different types of networks, not all of which are shown in the diagram. The networks include: a
  2499 Service Integration capability that connects applications within a domain and to other domains
- 2499 Service integration capability that connects applications within a domain and to other domains 2500 with which it shares information; Wide Area Networks that connect geographically distant sites;
- 2500 Field Area Networks that connect devices, such as intelligent electronic devices (IEDs) that
- 2502 control circuit breakers and transformers; and Premises Networks that include customer
- 2503 networks, as well as utility networks within the customer domain. These networks may be
- 2504 implemented using a combination of public (e.g., the Internet) and nonpublic networks. Both
- 2505 public and nonpublic networks will require implementation and maintenance of appropriate 2506 security and access control to support the smart grid. Examples of where communications m
- 2506 security and access control to support the smart grid. Examples of where communications may 2507 go through the public networks include: customers to third-party providers; generation to grid
- 2508 operators; markets to grid operators; and third-party providers to utilities.
- 2509 **Comms (Communications) Path:** The communications path shows the logical exchange of data 2510 between actors, services, and roles or between them and networks. Secure communications are
- 2511 not explicitly shown in the figure and are addressed in more detail in Chapter 6.

# 2512 **5.4.** Use Cases

- 2513 Use cases are an accepted methodology that can be used to understand how new capabilities may
- be delivered and are an important part of the architectural process. Many of them are proprietary
- to a commercial enterprise or limited to members of standards organizations. The largest
- 2516 collection of publicly available use cases are found in the Smart Grid Information Center's
- 2517 (SGIC) National Repository.¹²⁰
- Smart grid use cases are typically developed for two audiences—engineering/ICT stakeholdersor business stakeholders.
- Although use cases exist at all levels of architecture in the power industry, most use cases that have an engineering perspective are often "fine toothed," because they were developed to understand—at a physical or implementation layer—how a narrowly defined requirement can be accomplished.
- Use cases that represent the business perspective are usually referred to as business cases.
   Business cases have a similar structure, but the viewpoint deals with broader issues
   regarding organizational structure, economic impact, stakeholder goals, and regulatory
   requirements.
- 2528 There are far fewer publicly available business cases, compared to the number of
- engineering/ICT use cases, because most business cases are specific to the core mission of a
- 2530 commercial entity.
- 2531

¹²⁰ Smart Grid Information Clearinghouse: see <u>http://www.sgiclearinghouse.org/</u>

- 2532 In both engineering/ICT use cases and business cases, current practice does not include the
- 2533 concept of architectural levels of abstraction. As a result, terms quite often take on different
- 2534 meanings depending on the perspective of the use-case developer. This can lead to
- 2535 misinterpretation when another group reuses a specific term without understanding the original
- intent of the term. Architecturally, from a conceptual and logical layer perspective, use cases
- describe the interaction between a smart grid role or service where the role uses one or more services to accomplish a specified goal. At the logical, physical, and implementation layers,
- 2538 services to accomplish a specified goal. At the logical, physical, and implementation layers, 2539 services map increasingly to actors that perform the tasks requested. This is a shift from an actor-
- centric approach that applies the concept of levels of architecture and uses service orientation to
- 2541 maximize architecture flexibility.
- A use case describes the interactions between entities. Use cases are usually classified as "black
- box" or "white box." In a service-oriented model, black-box services describe the functional
- requirements, including services interaction, process, and the quality attributes (also commonly
- referred to as non-functional) requirements to achieve the goal, but they leave the details of the
- 2546 inner workings of the system to the implementer. Black-box services are "descriptive." The
- 2547 conceptual reference model provides a useful tool for constructing these sorts of use cases.
- 2548 In contrast, white-box use-case services exist at the physical and implementation level of
- architecture. They describe the internal details of a process, application, or component, in
- addition to the interaction and associated requirements. White-box services are "prescriptive,"
- 2551 because they do not allow the implementer to change the internal system design. They are useful
- 2552 in specifying solution specifications.
- 2553 For this interoperability standards framework and roadmap, the focus is on the black-box
- 2554 services and their associated use cases that describe how abstracted systems within the smart grid 2555 interact. Because white-box component specifications, which describe the individual components
- interact. Because white-box component specifications, which describe the individual components of a particular solution, are prescriptive, they are not covered by the framework. The focus on
- 2557 black-box service descriptions allows maximum innovation and flexibility in specific smart grid
- 2557 use cases, ensuring their ready deployment and interoperability within the smart grid as it
- evolves.
- Individually and collectively, use cases are helpful for scoping out interoperability requirements at lower levels of architectural focus for specific areas of functionality—such as on-premises energy management or predictive maintenance for grid equipment. When viewed from a variety of stakeholder perspectives and application domains, combining the roles and interactions from multiple use cases using existing roles permits the smart grid to be rendered as a collection of transactional relationships in the context possible re-use of legacy applications, within and across domains, as illustrated in Figure 5-2.
- 2567 Many requirement-specific smart grid intra- and inter-domain use cases exist, and the number is 2568 growing substantially. The scope of the body of existing use cases also includes cross-cutting 2569 requirements, including cybersecurity, network management, data management, and application 2570 integration, as described in the *GridWise Architecture Council Interoperability Context-Setting* 2571 *Framework* (GWAC Stack).¹²¹ See Section 2.5 for further discussion of the layers of
  - ¹²¹ The GridWise Architecture Council. (2008, March). GridWiseTM Interoperability Context-Setting Framework

- 2572 interoperability and "GWAC stack" discussed in this document. See Section 5.3 above for
- 2573 discussion of the integration of the GWAC Stack into the Smart Grid Architecture Methodology.
- 2574 Workshops have begun by the IEC Task Group 8 Working Parties 5 and 6¹²² to formalize the use
- 2575 case methodology using the IntelliGrid framework and SGAM as a basis. The goal is to provide
- stakeholders with a normalized use case repository of architecturally significant use cases and
- assist in the development of evolving standards' requirements.
- 2578 Detailed use cases can be found on the NIST Smart Grid Collaboration Site.¹²³ The use cases
- 2579 include the SGCC's use cases in priority and supplemental areas.

http://www.gridwiseac.org/pdfs/interopframework_v1_1.pdf

¹²² IEC TC8 Working Group 6, system aspects for electric energy supply: http://www.iec.ch/dyn/www/f?p=103:14:0::::FSP_ORG_ID,FSP_LANG_ID:9555,25

¹²³ NIST Smart Grid Collaboration Site. IKB Use Cases <u>http://collaborate.nist.gov/twiki-sggrid/bin/view/SmartGrid/IKBUseCases</u>

# 2581 5.5. Ongoing Work of the Smart Grid Architecture Committee (SGAC)

The preceding sections of this chapter, Sections 5.2 – 5.4, provide updated versions of architecture-related material included in Framework 1.0 and Framework 2.0. Since the publication of those earlier documents, the SGAC has identified additional issues requiring attention. For the newly identified issues, SGAC subgroups, called Working Parties, have been established; some deliverables have been published; and much work is in process. The subsections below—and the collaborative web pages listed here as references—provide a snapshot of the current status of SGAC activities as of October 2013.

### 2589 5.5.1. Conceptual Business Services

The SGAC created a set of conceptual business services for the smart grid. The Open Group, an organization that promotes the development of open, vendor-neutral standards and certification,¹²⁴ defines a "business service" as a unit of business capability supported by a combination of people, process, and technology.¹²⁵ The SGAC used The Open Group's

2594 Architecture Framework (TOGAF) as a methodology for its work.

- 2595 The output of the activity includes:
- An analysis of U.S. legislation and regulations pertaining to improving the grid
- An analysis of goals, called goal decomposition, relating the high-level goals into lower
   business-level goals
- A review of the use cases and requirements created by the smart grid community
- A set of conceptual services, or building blocks, that support these requirements.
- 2601 The following building blocks will be used by the SGIP:
- To map SDOs' standards efforts to the overall smart grid "ecosystem." This mapping will
   help determine the location of gaps in the standards under development and also help
   determine where there are gaps in existing standards.
- To use the business services within the DEWGs to create prototype models by combining several business services. The Business and Policy Group is using them, for example, to develop a "prices to devices" white paper that will allow prices to be directly sent from wholesale markets to end devices.

¹²⁴ See <u>http://www3.opengroup.org/</u>

¹²⁵ See <u>http://pubs.opengroup.org/architecture/togaf9-doc/arch/chap22.html</u>

- To compare the coverage of one smart grid architecture to the SGIP architecture
   framework and to the coverage of other smart grid architectures.
- The Conceptual Architecture Development Working Party has been established to lead the SGAC's work in this area, and the outputs are published on its collaborative web page.¹²⁶

# 2613 **5.5.2.** Architecture Development Working Party

2614 This sub-group's current work efforts are focused on clearly defining the architecture process by

2615 defining the types of architecture and their relationship to one another; providing ontological

clarity to terms used to define new smart grid requirements; mapping these terms to the

appropriate use in the SGAM; identifying the mapping between layers of architecture; and
working with the EU SC-CG, IE TC 57 WG19, and TC8 WGZ 5 and 6 for as much alignment

- and mapping of concepts as possible.
- 2620 To accomplish this, the sub-group is focused first on the definition of architecture. The portions
- of that work for which there is a consensus are discussed earlier in this chapter. The portions that are still under discussion are in this section.
- 2623 The sub-group's second focus has been to work on the ontology to be used for the NIST
- conceptual architecture actor list. This list is critical because it contains the terms and concepts
  used to define smart grid functionality. The group defined only as much of the ontology as was
  needed to identify what the actor really is. When the group begins their effort in defining the
  artifacts necessary for the logical layer of architecture the remaining portions of the ontology.
  The ontology defined, and traceability to the reference ontology, are described in more detail in
  Appendix C.

2630 The sub-group's third focus is to begin applying these rules to the actors list. This list is changing 2631 as new insight and needs are identified by the ADWP team and by the EU SC-CG team. The original list was composed basically of the actor name, domain in which it resides, description, 2632 and information source. The working party changed "actor" to "entity" to reflect the ontological 2633 definitions that applied to each actor. By applying its ontological definitions, the team discovered 2634 that many of the actors were not only actors but also services, service collections and zones. 2635 2636 That list may expand as the group works through the list. Additional attributes added at this time 2637 are the following:

- The level of architecture of each entity, specifically, conceptual, logical, physical or
   implementation
- The domain of each entity ("cross-cutting" was added because several names were required across all domains)
- The zone to identify the hierarchy within the physical domain
- The related role/service/actor, providing mapping across architecture boundaries.

¹²⁶ See <u>http://collaborate.nist.gov/twiki-sggrid/bin/view/SmartGrid/SGIPConceptualArchitectureDevelopmentSGAC</u>

- 2644 Since the ADWP began this work, the team added the conceptual architectures service
- 2645 definitions and the EU SC-CG team contributed its actors lists. Additionally, discussions have
- been started with the IEC TC8 WG 5 and 6 to align their charters and to standardize use cases
- and artifacts necessary to support them. The ADWP plans to incorporate security quality entities
- and service contract constraints to this list once the entity list review is completed, along with a
- 2649 further analysis of service contract artifacts requirements.
- 2650 It is expected that when the team begins defining the necessary logical architecture artifacts, that
- the semantic development working party will re-start their efforts using the ontology to incorporate their canonical domain model efforts.

### 2653 **5.5.3.** Standards Review by the SGAC

As part of the overall NIST effort to identify standards and protocols that ensure smart grid

2655 interoperability, it is important to evaluate and review the architectural elements of each

2656 proposed standard. The SGIP's formal process for evaluating standards and adding them to the

2657 Catalog of Standards (see Section 4.2 for more details) includes a review by the SGAC.

2658 The SGAC continues to reviews standards based upon the priority assigned by the CoS review

2659 queue and tracking tool. To improve the evaluation process, the SGAC developed a standards

2660 review checklist.¹²⁷ Where needed, the SGAC review teams supplement their reviews with

2661 outside subject-matter experts to ensure a standard's architectural nuances are adequately

understood and addressed.

2663

¹²⁷ See <u>http://collaborate.nist.gov/twiki-</u>

sggrid/pub/SmartGrid/SGIPDocumentsAndReferencesSGAC/SGAC_PAP_Closeout_Check_list_0v1.doc

### 2664 **Common Understanding of Information**

The smart grid requires a high degree of communication and interaction among many diverse systems owned by stakeholders who in some cases have not previously worked together.

2667 These systems typically have overlapping information requirements, but they may describe that

2668 information in different terms. A descriptive semantic model shows the data types and

relationships between data types within a system. The information expressed using one party's terminology (or model) must be *transformed* into the other party's terms to achieve integration.

2070 terminology (or model) must be *transformed* into the other party's terms to achieve integ

### 2671 The SGAC Smart Grid Semantic Framework

When the ADWP's efforts begin identifying what artifacts and process are required for a logical architecture, the need to identify how to integrate semantics to more abstract interaction messages becomes a critical part of the architecture. The previous efforts of the semantic working party (SDWP) identified the need to define canonical data models but had not addressed the necessary framework or tools to enable it.

There is substantial benefit to promoting coordination and consistency of relevant semantic models within and across domains. The SDWP was established to provide guidance, and to undertake the initial engagement of relevant stakeholders and SDOs in this effort. Planned deliverables, including the following, will be posted to the working party's collaborative web page¹²⁸ as they are produced:

- Definitions of semantic concepts and methodologies to support SGAM processes
- Requirements to guide SDOs in the development and coordination of canonical data models (CDMs)
- A "map" showing the overall relationships among domain industry-standard CDMs, and
   showing which standard exchanges belong to which domains
- Documentation describing where exchanges go across domain boundaries and how
   harmonization between the domains is established
- Identification of semantic methodologies, procedures, and design principles, along with
   identified toolsets
- A library of common semantic building blocks
- Semantic alignment scenarios for use by smart grid standards development groups. These scenarios will spell out how the framework can be used to integrate (in the general sense) two or more standards. The group began exploring the use of select standards to further a CDM in Figure 5.8; this activity was tabled until the entity list and SGAM details are defined.

¹²⁸ See <u>http://collaborate.nist.gov/twiki-sggrid/bin/view/SmartGrid/SGIPSemanticModelSGAC</u>

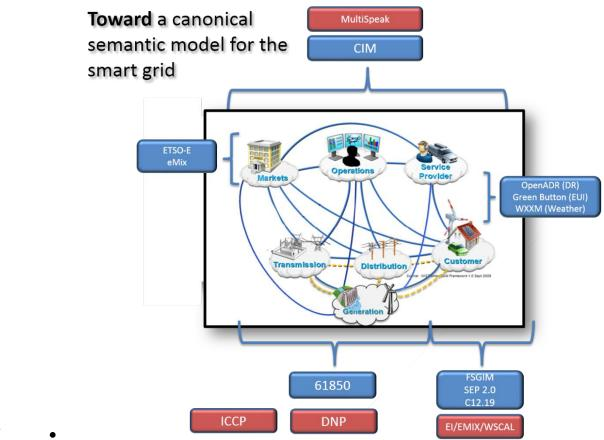


Figure 5-8. Proposal to Use Select Models for Canonical Data Model

# 2702 6. Cybersecurity Strategy

2703 2704 2705

# 6.1. Cybersecurity in the Smart Grid

2706 Major elements of the smart grid, in addition to the infrastructure that produces and carries 2707 electric power, are the Information Technology (IT), the Industrial Control Systems (ICS), and 2708 the communications infrastructure used to send command information across the grid. These elements are also used to exchange usage and billing information between utilities and their 2709 2710 customers. It is critical that cybersecurity is designed into the new systems that support the smart 2711 grid, and if possible, added into existing systems without impacting operations. The electric grid 2712 is fundamental to the economic and physical well-being of the nation, and emerging cyber 2713 threats targeting electricity systems highlight the need to integrate advanced security to protect 2714 critical assets.

2715

2716 The IT and communications sectors and the ICS community have existing cybersecurity 2717 standards to address vulnerabilities and assessment programs to identify known vulnerabilities in 2718 their systems, but these vulnerabilities also need to be assessed in the context of the smart grid 2719 infrastructure. Additionally, the smart grid will have additional vulnerabilities not only because 2720 of its complexity, but also because of its large number of stakeholders and highly time-sensitive operational requirements. These standards are often developed over a time period of many 2721 2722 months, with review cycles averaging every five years to determine if any updates are necessary. 2723 As a result, there are many standards that do not include cybersecurity, nor have up-to-date 2724 normative references to cybersecurity standards. Through the ongoing efforts of the SGIP Smart 2725 Grid Cybersecurity Committee (SGCC), smart grid-relevant standards are being reviewed for 2726 cybersecurity, and recommendations are made for how to include cybersecurity in future 2727 revisions and how to include cybersecurity in implementations of the standards.

2728

2729 A collaborative effort across all smart grid stakeholders in this space has resulted in tailored 2730 guidance, analysis, and tools to advance cybersecurity. Such efforts include collaboration with the Department of Energy to develop the Electricity Subsector Cybersecurity Capability Maturity 2731 2732 Model (ES-C2M2) and the Electricity Subsector Cybersecurity Risk Management Process 2733 (RMP). Additionally, analysis of existing cybersecurity regulations relevant to electricity 2734 subsector stakeholders and NIST security guidance was completed by the SGCC in response to 2735 the Federal Energy Regulatory Commission (FERC) Notice of Public Rulemaking (NOPR) for the North American Electric Reliability Corporation's (NERC's) Version 5 of the Critical 2736 Infrastructure Protection Reliability Standards (CIP v5).¹²⁹ The analysis intends to identify any 2737 potential gaps in requirements and controls between the NIST Interagency Report (NISTIR) 2738 2739 7628/NIST Special Publication (SP) 800-53 and NERC CIP v5, with the understanding that each 2740 document has a unique scope and purpose. The purpose of the mapping is to show the

2741 relationship, similarities, and differences between the documents.

¹²⁹ See <u>http://collaborate.nist.gov/twiki-</u>

sggrid/pub/SmartGrid/CSCTGHighLevelRequirements/NERC_CIPv5_Mapping_v2.xlsx

2743 Recognizing that the national and economic security of the United States depends on the reliable 2744 functionality of critical infrastructure, the president under the Executive Order "Improving 2745 Critical Infrastructure Cybersecurity" has directed NIST to work with stakeholders to develop a 2746 voluntary framework for reducing cyber risks to critical infrastructure. The Cybersecurity 2747 Framework (CSF) will consist of standards, guidelines, and best practices to promote the 2748 protection of critical infrastructure. The prioritized, flexible, repeatable, and cost-effective 2749 approach of the CSF will help owners and operators of critical infrastructure to manage 2750 cybersecurity-related risk while protecting business confidentiality, individual privacy, and civil 2751 liberties. The initial CSF, to be published in February 2014, will result in a national-level 2752 framework that is flexible enough to apply across multiple sectors. The CSF has been developed 2753 based on stakeholder input to help ensure that existing work within the sectors, including the 2754 energy sector, can be utilized within the Framework. The existing smart grid cybersecurity 2755 standards, guidelines, and practices can be leveraged to address the CSF functions in the context 2756 of an organization's risk management program.

2757

2758 The work accomplished within the NIST smart grid program will be used as an example of a 2759 public-private partnership collaborating on facilitating the development and revision of secure, 2760 interoperable standards that encompass IT, ICS, and the communications infrastructure. 2761 Traditionally, cybersecurity for IT focuses on the protection of information and information systems from unauthorized access, use, disclosure, disruption, modification, or destruction in 2762 2763 order to provide confidentiality, integrity, and availability. Cybersecurity for the smart grid requires an expansion of this focus to address the combined ICS, IT, and communication 2764 2765 systems, and their integration with physical equipment and resources in order to maintain the 2766 reliability and the security of the smart grid and to protect the privacy of consumers. Smart grid cybersecurity must include a balance of both electricity- and cyber-system technologies and 2767 2768 processes in IT and in ICS operations and governance. When practices from one sector, such as 2769 the IT or communications sector, are applied directly to the electricity sector, care must be taken 2770 because such practices may degrade reliability and increase risk. This is because the 2771 requirements for the electricity sector, for timing of communications, for example, may be 2772 different from the IT and communications sectors.

2773

2774 Therefore, cybersecurity for the electricity sector must cover all issues involving automation and 2775 communications that affect the operation of electricity systems and the functioning of the utilities 2776 that manage them. Education of the electricity sector about cybersecurity policies, procedures, and techniques—as well as on the various management, operational, and technical requirements 2777 2778 that are necessary and available to secure electricity system resources—must be conducted. In 2779 the electricity sector, the historical focus has been on implementation of equipment that could 2780 improve electricity system reliability. Communications and IT equipment were formerly viewed 2781 as just supporting electricity system reliability. However, both the communications and IT 2782 sectors are becoming more critical to the reliability of the electricity system.

2783

2784 Cybersecurity must address deliberate attacks, industrial espionage, and inadvertent

- compromises of the information infrastructure due to user errors, equipment failures, and natural
- 2786 disasters. Vulnerabilities might allow networks to be penetrated, control software to be accessed,
- and load conditions to be altered, thus destabilizing the electric grid in unpredictable ways. Many

- 2788 electric sector infrastructures were designed and installed decades ago with limited cybersecurity
- 2789 consideration. Increasing connectivity, integration with legacy systems, the proliferation of 2790 access points, escalating system complexity, and wider use of common operating systems and
- access points, escalating system complexity, and wider use of common operating systems an
   platforms may contribute to increased risks for the smart grid. The potential risk to critical
- 2791 platforms may contribute to increased risks for the smart grid. The potential risk to critical 2792 infrastructure as a result of coordinated attacks against the smart grid or cyber-attacks in
- 2792 infrastructure as a result of coordinated attacks against the smart grid of cyber-attacks in
   2793 conjunction with natural disasters/phenomena is why a defense-in-depth approach to smart grid
   2794 cybersecurity should be adopted.
- 2795

# 2796 6.2. NIST's Role in Smart Grid Cybersecurity2797

To address the cross-cutting issue of cybersecurity, NIST established the Cybersecurity Coordination Task Group (CSCTG) in early 2009. This group was integrated into the Smart Grid Interoperability Panel (SGIP) as a standing working group and was renamed the SGIP Cybersecurity Working Group (CSWG). In January 2013, the SGIP became a membershipsupported non-profit organization and the CSWG was renamed the Smart Grid Cybersecurity Committee (SGCC).

2804

The SGCC has designated liaisons within the SGIP Smart Grid Architecture Committee
(SGAC), the Smart Grid Testing and Certification Committee (SGTCC), and the Priority Action
Plans (PAPs). Some members of the SGCC are also active participants in the SGAC, the
SGTCC, the PAPs, and the DEWGs in the SGIP. Currently, a NIST representative chairs the
SGCC. The SGCC management team also includes three vice chairs and a secretariat, volunteers
from the membership who are able to commit a portion of their time to participate in SGCC
activities. In addition, two full-time support staff from NIST serve on the team.

2812

2813 The SGCC creates and disbands subgroups as needed to meet present demands. Since NISTIR 2814 7628, Guidelines for Smart Grid Cybersecurity was published in 2010, some of the SGCC 2815 subgroups were merged, while others regrouped as new tasks emerged. Currently, there are six 2816 subgroups, with each subgroup led by one or two members. Table 6-1 provides a description of 2817 the subgroups and their activities. The SGCC has national and international members from smart 2818 grid stakeholder categories including utilities, vendors, service providers, academia, regulatory organizations, state and local government, and federal agencies. Members of the SGCC assist in 2819 defining the activities and tasks of the SGCC, and participate in the development and review of 2820 the SGCC subgroups' projects and deliverables. A biweekly conference call is held by the SGCC 2821 2822 chair to update the membership on the subgroups' activities, SGIP activities, and other related 2823 information. Subgroups hold regular conference calls while actively working on a project. 2824 Information on the SGCC, subgroups, and associated documents can be found on the SGIP web 2825 site at: www.sgip.org. Historical information can be found on the NIST Smart Grid Collaboration Site.¹³⁰ 2826 2827

2828 2829

¹³⁰ See <u>http://collaborate.nist.gov/twiki-sggrid/bin/view/SmartGrid/CyberSecurityCTG</u>.

# 2830 Table 6-1. SGCC Subgroups

### 

SGCC Subgroup	Subgroup Description
Architecture Subgroup	The Architecture subgroup has initiated the development of a conceptual smart grid cybersecurity architecture based on the high-level requirements, standards analysis, overall smart grid architecture, and other cybersecurity information from NISTIR 7628. The subgroup continues to refine the conceptual architecture as new smart grid architectures emerge.
Cloud Computing Subgroup	The Cloud Computing subgroup is researching the unique issues of using the cloud in smart grid applications. The subgroup will develop a white paper that provides a short introduction to cloud computing, introduces considerations and risks, and then offers a framework for use in evaluating and implementing specific cloud computing applications in the smart grid.
High-Level Requirements Subgroup	The High-Level Requirements subgroup developed an initial set of security requirements applicable to the smart grid, published in NISTIR 7628. The subgroup continues to review security requirement documents to ensure harmonization with other organizations' smart grid requirements.
NISTIR 7628 User's Guide Subgroup	The NISTIR 7628 User's Guide subgroup is developing an easy-to-understand guide that utilities and other entities involved in implementing smart grid-based systems can use to navigate NISTIR 7628 to identify and select the security requirements needed to help protect those systems.
Privacy Subgroup	The Privacy subgroup identifies and describes privacy risks and concerns within developed or emerging interoperability standards for the smart grid.
Risk Management Process (RMP) Case Study Subgroup	The RMP Case Study subgroup will refine a narrative story that documents a hypothetical "real world" implementation of the RMP. The goal of the group is to help readers understand the opportunities and challenges of transitioning theoretical ideas of the RMP into a factious utility using casual, conversational storytelling. This case

SGCC Subgroup	Subgroup Description
	study will cover the major activities of the RMP, reference existing, related bodies of work, provide example inputs and outputs, and leverage the subgroup's own lessons learned.
Standards Subgroup	The Standards subgroup assesses standards and other documents with respect to the cybersecurity and privacy requirements from NISTIR 7628. These assessments are performed on the standards contained in the Framework or when PAPs are finalizing their recommendations.

2838

2847

2851

#### 2833 2834

6.3.

**Progress to Date** 

Since early 2009, NIST has been actively addressing the cybersecurity needs of the smart grid
whether through the work of the SGCC or through collaborative activities with other
organizations. This section describes major work efforts that NIST has completed.

# 2839 6.3.1. Release of National Institute of Standards and Technology Interagency Report (NISTIR) 7628 and Companion Documents 2841

NISTIR 7628 is currently undergoing a revision to update the document in such areas as
cryptography, privacy, and future research. The intent of the revision is to keep the majority of
the document unchanged, while only modifying those areas that have moved forward
technologically since its initial publication in August 2010. The draft revision was released for
public comment in October 2013.¹³¹

An introduction to NISTIR 7628,¹³² released in September 2010, provides a high-level summary
of the three-volume report, and serves as an introduction and background to the technical report.
This document was written for an audience that is not familiar with cybersecurity.

The final NISTIR 7628¹³³ was released in September 2010; this version addressed documented comments submitted on the second draft and included chapter updates. The new content contained basic information on security architecture and a section on cryptography and key management. The responses to the comments received on the second draft of the NISTIR were also posted on the NIST SGIP Collaboration web site.¹³⁴

¹³¹ See <u>http://csrc.nist.gov/publications/PubsDrafts.html#NIST-IR-7628r1</u>

¹³² See <u>http://csrc.nist.gov/publications/nistir/ir7628/introduction-to-nistir-7628.pdf</u>

¹³³ See <u>http://csrc.nist.gov/publications/PubsNISTIRs.html#NIST-IR-7628</u>

¹³⁴ See http://collaborate.nist.gov/twiki-sggrid/bin/view/SmartGrid/NISTIR7628Feb2010

2858 The NISTIR 7628 second draft was released in February 2010 and contained sections on the 2859 overall security strategy for the smart grid, updated logical interface diagrams, privacy, bottom-2860 up analysis, and vulnerability class analysis sections. New chapters on research and development 2861 themes, the standards assessment process, and a functional logical smart grid architecture were 2862 also included. The first draft of NISTIR 7628 was released in September 2009. The preliminary 2863 report distilled use cases collected to date, requirements and vulnerability classes identified in 2864 other relevant cybersecurity assessments and scoping documents, as well as other information 2865 necessary for specifying and tailoring security requirements to provide adequate protection for 2866 the smart grid.

2867

2868 Two companion documents to the NISTIR have also been developed. The SGIP document,

2869 "Guide for Assessing the High-Level Security Requirements in NISTIR 7628, Guidelines for2870 Smart Grid Cyber Security" (Assessment Guide) provides a set of guidelines for building

2871 effective security assessment plans and a baseline set of procedures for assessing the

effective security assessment plans and a baseline set of procedures for assessing the effectiveness of security requirements employed in smart grid information systems.¹³⁵ The

2872 Assessment Guide is written to provide a foundation to facilitate a security assessment of the

2875 Assessment Guide is written to provide a foundation to facilitate a security assessment of the 2874 high-level security requirements. It includes descriptions of the basic concepts needed when

assessing the high-level security requirements in smart grid information systems, the Security

Assessment process (including specific activities carried out in each phase of the assessment),
the assessment method definitions, the Assessment Procedures Catalog, and a Sample Security
Assessment Report outline. Additionally, the Assessment Procedures Catalog has been placed in
a companion spreadsheet tool for assessors that can be used to record the findings of an

a companion spreadsheet tool for assessors that can be used to record the findings of anassessment and used as the basis for the development of a final assessment report.

2881

2882 The other companion document is the draft SGIP document, "NISTIR 7628 User's Guide" which is intended to provide an easy-to-understand approach to navigate the NISTIR 7628. While 2883 2884 NISTIR 7628 covers many significant cybersecurity topics, this User's Guide is primarily 2885 focused on the application of NISTIR 7628 Volume 1 in the context of an organization's risk 2886 management practices. Although NISTIR 7628 Volume 1 references NIST Special Publication 2887 (SP) 800-39, "Managing Information Security Risk: Organization, Mission, and Information System View,"¹³⁶ the electricity subsector has tailored SP 800-39 to meet its unique attributes. 2888 This tailored approach is now presented in the Department of Energy's "Electricity Subsector 2889 Cybersecurity Risk Management Process" (RMP)¹³⁷; which provides the risk management 2890 2891 framework and organizational structure needed before system-specific controls identified in 2892 NISTIR 7628 can be applied.

2893

The intent of the User's Guide is to provide an end-to-end implementation guide for smart gridcybersecurity activities. This approach begins with the RMP and walks through an approach for

¹³⁵ See <u>https://collaborate.nist.gov/twiki-sggrid/pub/SmartGrid/CSCTGTesting/NISTIR_7628_Assessment_Guide-v1p0-24Aug2012.pdf</u>

¹³⁶ See <u>http://csrc.nist.gov/publications/nistpubs/800-39/SP800-39-final.pdf</u>

¹³⁷ See <u>http://energy.gov/oe/downloads/cybersecurity-risk-management-process-rmp-guideline-final-may-2012</u>

identifying an organization's most important smart grid organizational business functions,
processes, and the systems (and the associated assets) that support them. Then it helps the user
identify and select the security requirements needed to protect those smart grid systems as part of
a repeatable risk management process.

# 2901 6.3.2. Standards Reviews

2902

2900

2903 Cybersecurity must be viewed as a stack of different security technologies, solutions, and 2904 procedures, woven together to meet the requirements of policy, procedural, and technical 2905 standards. The cybersecurity of each component of the stack is important, but must also be 2906 considered in the context of an organization's implementation. The SGCC Standards subgroup 2907 assesses standards and related documents with respect to the high-level security requirements 2908 and privacy recommendations from NISTIR 7628. These assessments are performed on the 2909 standards contained in the Framework or on PAP documents. During these assessments, the 2910 subgroup determines if the standard or PAP document does or should contain privacy or 2911 cybersecurity requirements, correlates those requirements with the cybersecurity requirements 2912 found in NISTIR 7628, and identifies any gaps. Finally, recommendations are made to the PAPs 2913 or the standards bodies on further work needed to mitigate any gaps.

2914

As stated earlier in this document, the SGCC review and SGAC review are required for inclusion into the SGIP Catalog of Standards. While gaps identified during the review do not prevent it from being added to the Catalog of Standards, SGCC recommendations for mitigating the cybersecurity gaps should be considered when an organization implements the standard. The SGCC cybersecurity review reports conducted prior to January 2013 are available on the NIST SGIP Twiki web site.¹³⁸

2921

2922 In the past three years, the SGCC has conducted over 70 cybersecurity reviews. Most of the 2923 reviews have resulted in cybersecurity recommendations. In many cases, the standards bodies or 2924 the PAPs have taken the results of the reviews and modified the standards or PAP documents to 2925 address our recommendations. The Standards subgroup has worked closely with some of the 2926 standards bodies or PAPs to ensure that the recommendations are interpreted correctly and the 2927 mitigation strategies selected meet the intent of the high-level security requirements. The result is 2928 that cybersecurity is getting "baked-in" to the standards as they are developed rather than 2929 "bolted-on" after being implemented.

2930

# 2931 6.3.3. Risk Management Framework

2932

The SGCC and NIST partnered with the Department of Energy (DOE), Office of Electricity
Delivery and Energy Reliability (OE) and the North American Electric Reliability Corporation
(NERC) to develop a harmonized energy sector enterprise-wide risk management process, based
on organization missions, investments, and stakeholder priorities. The DOE Guide, "Electricity

¹³⁸ See <u>http://collaborate.nist.gov/twiki-sggrid/bin/view/SmartGrid/CSCTGStandards</u>

- 2937 Subsector Cybersecurity Risk Management Process¹³⁹ (RMP) provides guidance for an
- 2938 integrated organization-wide approach to managing cybersecurity risks for operations, assets,
- 2939 data, personnel, and organizations across the United States electric grid and the interconnections2940 with Canada and Mexico.
- 2941

The primary goal of this guideline is to describe a risk management process that is tuned to the specific needs of electricity sector organizations. The NIST SP 800-39, "Managing Information Security Risk,"¹⁴⁰ provides the foundational methodology for this document. NISTIR 7628 and NERC critical infrastructure cybersecurity standards further refine the definition and application of effective cybersecurity for all organizations in the electricity sector. This guideline is being used as a positive example of how a public-private partnership can tailor a Government publication to fit the needs of a critical infrastructure sector.

2949 2950

# 2950 6.3.4. Cyber-Physical System Research2951

Cyber-Physical Systems (CPS) are hybrid networked cyber and engineered physical elements codesigned to create adaptive and predictive systems for enhanced performance. These smart
systems present a key opportunity to create a competitive advantage for U.S. industrial
innovation and to improve the performance and reliability of new and existing systems. From
smart manufacturing and smart grid to smart structures and smart transportation systems, CPS
will pervasively impact the economy and society.

2958

2959 Cybersecurity is a critical cross-cutting discipline that provides confidence that cyber-physical 2960 systems, their information, and supporting communications and information infrastructures are 2961 adequately safeguarded. CPS are increasingly being utilized in critical infrastructures and other 2962 settings. However, CPS have many unique characteristics, including the need for real-time 2963 response and extremely high availability, predictability, and reliability, which impact cyber-2964 security decisions, including cybersecurity decisions in the distributed energy resource (DER) 2965 environment.¹⁴¹

2966

As described in NISTIR 7628 and in the Government Accountability Office (GAO) Report,¹⁴² the smart grid is vulnerable to coordinated cyber-physical attacks. NIST hosted a workshop in April 2012 and a follow up workshop in April 2013 to explore CPS cybersecurity needs, with a focus on research results and real-world deployment experiences. The workshops concluded that assessing the impact of coordinated cyber-physical attacks to the smart grid requires expertise in

2972 cybersecurity, physical security, and the electric infrastructure. NIST recognizes that

¹³⁹ See <u>http://energy.gov/sites/prod/files/Cybersecurity%20Risk%20Management%20Process%20Guideline%20-%20Final%20-%20May%202012.pdf</u>

¹⁴⁰ See http://csrc.nist.gov/publications/nistpubs/800-39/SP800-39-final.pdf

¹⁴¹ *Cybersecurity for DER Systems*, Ver. 1.0, Electric Power Research Institute, July 2013.

¹⁴² GAO Report 11-117, "Electricity Grid Modernization: Progress Being Made on Cybersecurity Guidelines, but Key Challenges Remain to Be Addressed" defines cyber-physical attack as using both cyber and physical means to attack a target. Available at: <u>http://www.gao.gov/products/GAO-11-117</u>

2973 collaboration is critical to the effective identification of cyber and physical vulnerabilities and

2974 threats. The NIST Cyber Physical Systems Program is a collaborative effort of NIST's

Engineering Laboratory (EL), Information Technology Laboratory (ITL), Physical Measurement
 Laboratory (PML), and others.

2970

## 2978 6.3.5. Advanced Meter Upgradeability Test Guidance

2979 2980 As electric utilities turn to Advanced Metering Infrastructures (AMIs) to promote the 2981 development and deployment of the smart grid, one aspect that can benefit from standardization 2982 is the upgradeability of smart meters. While many elements of smart grid installations are found on the utility side of the smart grid system, the deployment of smart meters—as a result of many 2983 2984 American Recovery and Reinvestment Act (ARRA)-funded projects—is often what customers 2985 associate with smart grid. With the expected lifetime for a smart meter to span 10-15 years, it is 2986 critical that these devices, which will one day replace all electric meters, have the ability to 2987 upgrade the firmware and software that allows critical services and data to be exchanged 2988 between the utility and customer. The National Electrical Manufacturers Association (NEMA) 2989 standard SG-AMI 1-2009, "Requirements for Smart Meter Upgradeability," describes functional 2990 and security requirements for the secure upgrade-both local and remote-of smart meters. In July 2012, NIST developed the draft NISTIR 7823, "Advanced Metering Infrastructure Smart 2991 Meter Upgradeability Test Framework,"¹⁴³ which describes conformance test requirements that 2992 may be used voluntarily by testers and/or test laboratories to determine whether smart meters and 2993 2994 upgrade management systems conform to the requirements of NEMA SG-AMI 1-2009. For each 2995 relevant requirement in NEMA SG-AMI 1-2009, the document identifies the information to be 2996 provided by the vendor to facilitate testing, and the high-level test procedures to be conducted by 2997 the tester/laboratory to determine conformance.

2998

In August 2012, NIST, DOE, and the Oak Ridge National Laboratory (ORNL) collaborated to
provide a government-controlled test environment to validate the test criteria contained in
NISTIR 7823. The test environment at ORNL contains the key components of an AMI
network—meters, an aggregator, and back-end network management system. The results of the
comprehensive tests will be used to update draft NISTIR 7823 and to provide input into the
revision of the NEMA SG-AMI standard.

3005

3013

## 3006 6.4. Future Activities

3007
3008 NIST will continue to provide a technical leadership role in the SGCC while pursuing related
3009 research that will enable the development of industry standards and guidance in order to
3010 successfully implement secure smart grid technologies. Below is a list of planned future
3011 activities:

- 3011 activit 3012 •
  - Technical leadership of the SGCC: Providing cybersecurity expertise, technical leadership, and oversight required to manage the SGCC.

¹⁴³ See <u>http://csrc.nist.gov/publications/drafts/nistir-7823/draft_nistir-7823.pdf</u>

- Review identified standards and smart grid interoperability requirements against the high Review identified standards and smart grid interoperability requirements against the high level security requirements in NISTIR 7628 Revision 1, "Guidelines for Smart Grid
   Cyber Security" to identify any cybersecurity gaps and provide recommendations for
   further work to mitigate gaps.
- Lead in the area of AMI cybersecurity: Collaborate with industry and others to develop
   AMI cybersecurity requirements.
- Secure Content Automation Protocol (SCAP) extension to cover smart grid systems:
   Research the DOE/ Electric Power Research Institute (EPRI) LEMNOS project for SCAP applicability. The goal of the research is to determine if LEMNOS and SCAP can be combined to provide a standardized, measurable, automated method of continuous monitoring for smart grid components. Automated continuous monitoring increases efficiency and accuracy, reduces costs of secure implementations, and improves capability and interoperability in implementations.
- Cybersecurity Smart Grid Test Lab: Develop a Cybersecurity Smart Grid Test Lab as part of the NIST Smart Grid Testbed Facility now under construction. Conduct cybersecurity analyses in relation to the IEEE 1588, Precision Time Protocol, standard on time synchronization.
- Participate in the National Cybersecurity Center of Excellence Electricity Sector use
   case: Leverage the use case for further testing and measurement within the Cybersecurity
   Smart Grid Test Lab.¹⁴⁴

¹⁴⁴ See <u>http://www.nist.gov/itl/csd/nccoe-072513.cfm</u>

3037

#### 7. 3036 Framework for Smart Grid Interoperability Testing and Certification

3038 7.1. **NIST Role in Smart Grid Testing and Certification** 

3039 The National Institute of Standards and Technology (NIST) recognizes the importance of 3040 ensuring the development and implementation of an interoperability testing and certification 3041 3042 framework for smart grid standards. In order to support interoperability of smart grid systems 3043 and products, smart grid products should undergo a rigorous testing process. 3044

3045 Within NIST's plan to expedite the acceleration of interoperable smart grid standards an 3046 important component is developing and implementing a framework for smart grid 3047 interoperability testing and certification. While standards do promote interoperability, test 3048 programs are needed to ensure products are developed with compliant implementation of 3049 standards to further promote interoperability. Because of this, when NIST created the SGIP in November 2009, it included the establishment of a permanent Smart Grid Testing and 3050

3051 Certification Committee (SGTCC) within the Smart Grid Interoperability Panel (SGIP). The

- 3052 SGTCC continues to support NIST in its EISA 2007 responsibilities.
- 3053

3054 As part of the SGIP's relationship with NIST, the SGTCC has assumed the responsibility for 3055 constructing an operational framework, as well as developing documentation and associated 3056 artifacts supporting testing and certification programs that support smart grid interoperability. 3057 Recognizing that some efforts exist today to test products and services based on certain smart 3058 grid standards, and others are under way, NIST is working with stakeholders through the SGIP to 3059 develop and implement an operational framework for interoperability testing and certification 3060 that supports, augments, and leverages existing programs wherever practical.

3061

3062 The SGIP/SGTCC has made significant progress in developing its testing and certification framework during the past several years, since inception of the SGIP. During 2012, NIST and the 3063 3064 SGTCC began transitioning their focus to implementation of the framework and acceleration of 3065 new test program creation. 3066

3067 This section reviews the key components and deliverables from the testing and certification 3068 framework development activities. The emerging implementation phase projects and activities 3069 are then discussed, as well as views on the longer term implementation needs and challenges in 3070 maintaining a robust testing and certification ecosystem for interoperable smart grid systems and devices. 3071

- 3072
- 3073

#### **NIST-Initiated Efforts Supporting the Framework Development** 7.2.

3074 3075 NIST launched its support for the accelerated development of an operational framework for 3076 smart grid testing and certification in 2010, initiating and completing the following two major 3077 efforts: 1) delivering a high-level guidance document for the development of a testing and 3078 certification framework, and 2) performing an assessment of existing smart grid standards testing 3079 programs (this assessment was also updated in late 2012 as described below in Section 7.2.2 3080 detailing this work). Utilizing input from NIST, the SGTCC developed a roadmap for developing 3081 and implementing an operational framework and related action plans, and has launched a number

- 3082 of focused efforts to develop various documents, tools, and components for the framework.
- 3083 Further development and implementation of the operational framework by the SGTCC is an 3084 ongoing process.
- 3085

3086 An important aspect of the testing and certification framework is the feedback loop between 3087 standards-setting organizations (SSOs) and the testing and certification programs supporting 3088 those standards. This information exchange facilitates continuous improvement over the lifecycle 3089 of both standards and test programs. Errors, clarifications, and enhancements to existing 3090 standards are typically identified throughout the normal interoperability testing and certification process. In order to improve the interoperability of the smart grid, an overall process is critical to 3091 3092 ensure that changes and enhancements are incorporated continuously, and this process has been included as a part of the framework. 3093

3094

NIST will continue to work closely with the SGTCC in its efforts. The SGTCC provides a forum
for continuing visibility for smart grid interoperability testing and certification efforts and
programs. The SGTCC engages all stakeholders to recommend improvements and means to fill
gaps, and will work with current standards bodies and user groups to develop and implement
new test programs to fill voids in smart grid interoperability testing and certification.

3100

# 3101 **7.2.1. Testing and Certification Framework Development Guide**

3102

A development guide¹⁴⁵ was produced by NIST to accelerate the development of a comprehensive operational framework. The guide defined and discussed the scope, the rationale, and the need for developing a comprehensive framework and action plan for smart grid interoperability testing and certification. The document also described various entities that have a primary role in ensuring that interoperability is achieved, and it presented high-level workflow and framework artifacts for guiding the framework development.

3109

# 3110 Goals of the Framework

3111

As stated in the guide, "the primary goal of creating a testing and certification framework is to have a comprehensive approach to close the gaps uncovered in the NIST-initiated study and to accelerate the development and implementation of industry programs that enable smart grid interoperability." The development guide defines goals of the framework, which are to: 3116

3116 3117

3118 3119 • Help ensure a consistent level of testing for products based on the same smart grid standards, as well as ensure consistency in the implementation of test programs among different standards

¹⁴⁵See <u>https://collaborate.nist.gov/twiki-</u>

sggrid/pub/SmartGrid/SGIPDocumentsAndReferencesSGTCC/TandCFrameworkDevelopmentGuide___FINAL-083010.pdf

3120 Address test implementation and execution issues, including qualification criteria for test • 3121 laboratories and accrediting organizations, and recommend best practices to ensure that 3122 test results achieve their desired intent and are used in an appropriate and consistent 3123 manner 3124 • Take into consideration the evolutionary progression of the smart grid, and be structured 3125 to allow maturation of existing technologies and introduction of emerging technologies 3126 In addition, in order for a framework for testing and certification programs for smart grid 3127 systems and devices to be successful and broadly adopted, these programs must be financially 3128 viable. Two key factors for successful new testing and certification programs are: 3129 3130 The cost of testing must be reasonable relative to other product costs and volume of • 3131 deployment. 3132 • The cost of testing must be reasonable relative to the risk of product failure in the field. 3133 Product failures in the field create cost because they may require technical remedies to be 3134 performed in the field, equipment to be replaced, service interruptions, and reduced 3135 customer satisfaction. Testing may identify these problems before the product is deployed. However, testing costs should be justified by the risk of the potential costs 3136 associated with the failed product after deployment to ensure that overall cost is 3137 minimized. 3138 3139 3140 7.2.2. Assessment of Existing Smart Grid Standards Testing Programs 3141 3142 NIST initiated and completed an in-depth study in early 2010 to assess the existing testing and 3143 certification programs associated with the priority smart grid standards identified by NIST. That 3144 study was updated and released in late 2012 to align with revisions to the smart grid standards 3145 cited in NIST's 2012 version of its Framework and Roadmap for Smart Grid Interoperability 3146 Standards, Release 2.0, as well as to update progress made by testing organizations over that 3147 time. The results of the study are summarized in a report titled "Existing Conformity Assessment Program Landscape."¹⁴⁶ In this report, the testing and conformity assessment programs relevant 3148 3149 to the smart grid standards identified in the NIST Framework were evaluated in detail. 3150 3151 The results of these reports provided NIST and the SGIP's SGTCC with the current status of 3152 existing testing programs for ensuring interoperability, cybersecurity, and other relevant 3153 characteristics. The assessment included all elements of a conformity assessment system, 3154 including accreditation bodies, certification bodies, testing and calibration laboratories, 3155 inspection bodies, personnel certification programs, and quality registrars. The reports also 3156 helped to uncover present gaps and deficiencies in the evaluated programs. 3157

¹⁴⁶ "Existing Conformity Assessment Program Landscape" by EnerNex for NIST, <u>http://collaborate.nist.gov/twiki-</u> sggrid/bin/view/SmartGrid/SGIPDocumentsAndReferencesSGTCC. (See <u>https://collaborate.nist.gov/twiki-</u> sggrid/pub/SmartGrid/SGIPDocumentsAndReferencesSGTCC/Smart Grid TC Landscape 2012 - Final.doc)

### 3158 Assessment Results

3159

3162

The initial 2010 report resulted in several findings of major gaps in existing test programs. This report was updated in 2012 and key findings are summarized below:

- There are currently 13 test programs that have been developed or are in the process of
   being developed. This remains a low percentage of the overall identified smart grid
   standards in Chapter 4.
- Of these test programs, nearly half of them have begun to implement the SGTCC
   Interoperability Reference Manual (IPRM) recommendations. (See Section 7.3.1 for details about the IPRM.)
- Standards supported by users groups are more likely to have successful test programs.
- Most test programs are based on conformance but there are growing trends to put increased efforts into interoperability aspects as their programs evolve.
- More programs are introducing cybersecurity aspects as part of their testing regiments.
- 3173

3174 The gaps uncovered in this study show the urgent and important need for developing and 3175 implementing an interoperability testing and certification framework to provide a comprehensive approach to close these gaps and to accelerate the development and implementation of industry 3176 3177 programs that enable smart grid interoperability. NIST and the SGTCC have used the insights 3178 resulting from the study to direct subsequent interoperability testing and certification framework 3179 development efforts. In particular, a key 2013 deliverable on prioritizing the development of 3180 needed testing programs uses these testing landscape reports as a key source to support decision making. The prioritization deliverable and follow-on activities are described below in Section 3181 3182 7.5.

3183

As implementation of the testing and certification framework moves forward, NIST and the SGTCC will review and revise the program landscape document to assess industry progress in program development and use those findings to further guide priority issues for the SGTCC to address.

3188

### 3189 **7.3.** SGTCC Framework Development Activities

3190

The SGTCC was launched in February 2010 with an inaugural meeting hosted by NIST. It is composed of a diverse set of technical experts specializing in testing and certification activities.

composed of a diverse set of technical experts specializing in testing and certification activitie
 The SGTCC has representation from utilities, manufacturers, test laboratories, test program

3194 operators, standards specifying organizations, accreditors, and certifiers. The SGTCC is charged

3195 with the development of the operational framework and action plan for smart grid

- 3196 interoperability testing and certification. Since its establishment, SGTCC has undertaken a
- number of activities in the framework development process. The action plan of the SGTCC is

3198 included in a "Testing & Certification Roadmap"¹⁴⁷ document, which describes the plans and

¹⁴⁷ See http://collaborate.nist.gov/twiki-sggrid/bin/view/SmartGrid/SGTCCRoadMap

- deliverables to be developed through the SGTCC. It is a living document that evolves through
- 3200 close collaboration with NIST and other industry stakeholders to ensure that identified issues and 3201 needs in framework development and implementation are addressed.
- 3202

3203 The SGTCC's mission is "to coordinate creation of documentation and organizational

3204 frameworks relating to compliance testing and certification to smart grid interoperability and

3205 cybersecurity standards."148 Its objectives include "the development of an action plan, with the

support of relevant parties, to establish a standardized framework (e.g., tools, materials,
 components, and examples) that can be used by those performing testing for and certification of

3208 compliance with interoperability and cybersecurity standards."¹⁴⁹

3209

3210 Using the NIST-contributed reports cited earlier (i.e., the framework development guide and the

3211 existing program assessment report), the SGTCC initial deliverables focused on two foundational

3212 projects. The first was an analysis of industry best practices related to testing that led to the

3213 creation of the Interoperability Process Reference Manual (IPRM).¹⁵⁰ The second was an

3214 Interoperability Maturity Assessment Model¹⁵¹ that built upon the program assessment report to

3215 assess the maturity of standards-setting activities relative to the achievement of interoperable

3216 products. Each of these deliverables is described in greater detail below.

# 3218 7.3.1. Interoperability Process Reference Manual (IPRM)

3219

3217

3220 The interoperability testing and certification framework centers on the concept of an 3221 Interoperability Testing and Certification Authority (ITCA) that supports one or more key smart grid standards. An ITCA will be "the organization whose function is to promote and facilitate the 3222 3223 introduction of interoperable products based on standards into the marketplace."¹⁵² NIST had observed that "standards [that] moved from release to market adoptions very frequently had this 3224 3225 type of organization defined. Those that moved slowly from standards release to market did 3226 not."¹⁵³ SGTCC believes that "the formation and maintenance of these organizations, ad hoc or 3227 formal, is key to increasing the velocity of the adoptions of interoperable standards in the

- 3228 marketplace."¹⁵⁴
- 3229

148 Ibid.

149 Ibid.

¹⁵⁰ See <u>https://collaborate.nist.gov/twiki-</u> sggrid/pub/SmartGrid/SmartGridTestingAndCertificationCommittee/IPRM_final_-_011612.pdf

152 Ibid.

¹⁵³ Ibid.

154 Ibid.

¹⁵¹ SGTCC Working Group 3 internal documents: "SGIP TCC Interoperability Maturity Assessment, V0.92" and "SGIP TCC Interop Assessment Questionnaire, V0.52"

- 3230 Recognizing this, the Interoperability Process Reference Manual (IPRM) was developed for use
- 3231 by ITCAs. The IPRM can be used as a "how to" guide to set up an ITCA. The IPRM outlines the
- roles and requirements of an ITCA and specifies the mandatory testing and certification
- 3233 processes associated with achieving interoperability for a specific standard. The IPRM also
- 3234 includes the recommended best practices for interoperability test constructs.
- 3235

3236 The IPRM is intended to be used by any ITCA that is responsible for coordinating testing and 3237 certification based on a smart grid technology standard and driving adoption of the technology 3238 within the industry. The SGTCC has concluded that those organizations that incorporate the 3239 IPRM guidelines into their testing programs will have a greater opportunity to ensure the products' interoperability. As stated in the IPRM, once an ITCA is in place, "The ITCA shall 3240 3241 provide governance and coordination for the maintenance and administration of Interoperability 3242 Testing Laboratories and Certification Bodies in cooperation with the relevant SSOs and user groups."¹⁵⁵ The roles and requirements of an ITCA, and the best practices described in the 3243 IPRM, are summarized below. 3244

3245

3246 During the second half of 2011, the SGTCC assessed lessons learned in early efforts by 3247 Interoperability Testing and Certification Authorities (ITCAs) in implementation of the IPRM 3248 version 1.0 and used those findings to update the IPRM version 2.0, releasing the new version in 3249 January 2012. The new issue of the IPRM transitioned the first version of the document from an 3250 informational focus to an operational focus, providing greater clarity to ITCAs to guide their 3251 implementation of the IPRM recommendations. It incorporates internationally recognized quality 3252 and performance standards for certification bodies and test laboratories to provide confidence to 3253 end purchasers (e.g., utilities) and requirements for testing procedures to assure that testing is 3254 comprehensive and rigorous as required to meet deployment expectations.

3255

3267

3268

3269

3270

# 3256 Summary of Roles and Requirements of an ITCA

3257
3258 The role of an ITCA is to provide governance and coordination for the maintenance and
3259 administration of Interoperability Testing Laboratories and Certification Bodies in cooperation
3260 with the relevant SSOs and user groups. It manages the end-to-end processes associated with
interoperability testing and certification with appropriate infrastructure in place to support this
5262 function.

- 3263
  3264 The requirements for an ITCA as specified in the IPRM are divided into the following five
  3265 categories:
  3266
  - **Governance** defines the structures, policies, rules, and regulations associated with the ITCA certification program. For example, a governance process would require the ITCA to establish and maintain an independent and vendor-neutral testing and certification oversight authority.

¹⁵⁵ Ibid.

3271 3272 3273	• Lab Qualification defines the requirements that shall be applied by ITCAs when recognizing testing laboratories. It should be noted that additional requirements are further detailed in International Organization for Standardization (ISO) 17025.	
3274 3275 3276	• <b>Technical Design for Interoperability and Conformance Program Design</b> defines the requirements needed to effectively manage the procedures and processes associated with interoperability and conformance testing.	
3277 3278	• <b>Improvements</b> cover the continuing improvement controls that are required to support the interoperability testing processes.	
3279 3280	• <b>Cybersecurity</b> covers the requirements that shall be used by the ITCA to validate the security-related components of the interoperability testing program.	
3281 3282	Adoption of these requirements by an ITCA is essential for implementing a successful interoperability testing and certification program.	
3283 3284 3285	Leveraging of Industry Best Practices	
3286 3287 3288 3289 3290 3291 3292 3292 3293	In addition to meeting the governance, lab qualification, technical design, improvements, and cybersecurity requirements, ITCAs should also leverage industry's best practices in their implementations. The IPRM has included a list of recommended best practices and guidelines for ITCAs in their development and operation of interoperability and conformance testing programs. The recommendations provided in the IPRM were generated based on input from experienced testing organizations that have evolved interoperability and conformance programs through lessons learned in executing tests for both software and hardware applications.	
3293 3294 3295 3296 3297 3298 3299 3300	The recommendations may not apply directly to all testing applications; however, NIST and the SGTCC recommend that ITCAs consider them for interoperability and conformance test programs, as these practices have proven to be valuable in executing a broad cross-section of program types. Each ITCA should evaluate how these recommendations, observations, and practices apply to their specific programs and should incorporate the recommendations into the programs where applicable.	
3301 3302 3303	The recommended best practices in interoperability test constructs in the IPRM address three main areas:	
3304 3305	• General test policies—includes policies related to information that product vendors need to know relative to a specific testing and certification program	
3306 3307	• Test suite specification (TSS) — includes the need to establish a common TSS for use by multiple test labs; a TSS that is test-tool agnostic; and revision control of TSS	
3308	• Attributes of a test profile in lieu of complete test suite specification	
3309 3310 3311	7.3.2 Interoperability Maturity Assessment Model	

- 3312 The SGTCC developed and refined the assessment metrics used in the "landscape" document
- 3313 into a more rigorous Interoperability Maturity Assessment Model (IMAM).¹⁵⁶ The IMAM
- provides a unique set of tools for assessing the maturity of a smart grid testing and certification
- 3315 program for products conforming to a standard. The IMAM includes associated metrics and tools
- for quick and high-level maturity assessment of a standard's testing and certification program.
   The IMAM is an extension and refinement of the process used in the NIST study report. It
- The IMAM is an extension and refinement of the process used in the NIST study report. It includes "filtering" metrics for evaluating critical characteristics of a successful test program,
- and "assessment" metrics for deeper evaluation of specific strengths and weaknesses of a test
- 3320 program. These metrics can be evaluated through a spreadsheet questionnaire developed by the
- 3321 SGTCC, which includes more detailed questions for each metric.
- 3322

The IMAM was originally envisioned for use by the SGIP, standards bodies, and ITCAs in their analyses of standards and associated test programs. Over time, the SGTCC recognized that the content developed for the IMAM could be put to good use in two of its initiatives: Catalog of Standards reviews and ITCA Assessments of IPRM implementation. These initiatives, which launched in 2012, are described more fully later in Section 7.4.

# 3329 7.4. SGTCC Progress since Framework 2.0

# 3331 7.4.1. IPRM Version 2

3332

3328

3330

The IPRM was updated to version 2 to enhance the utility of the document to support implementation of the criteria and recommendations by an ITCA and to structure it in a way to better facilitate assessments of ITCA implementation for both internal assessments within the ITCA and for external independent assessments. The changes in structure and clarity are major. The changes in content are minor.

3338

Fundamentally, version 2 has an operational focus, while version 1 provided an informational focus. Most of the key informative material from version 1 has been retained in this update. The main body of the IPRM emphasizes the operational aspects, while the informational material is provided in a series of separate informational annexes to the document.

- 3343
- 3344 Significant changes in IPRM version 2 as compared to the prior version include:
- Greater emphasis on the importance of independent accreditation and adherence to internationally recognized standards for testing labs and certification bodies
- Restructuring the document sections to align with the interests of key stakeholder
   groups—ITCAs, cybersecurity testing organizations, certification bodies, and test
   laboratories (i.e., the revised sections are targeted at the interests and responsibilities of
   specific stakeholders)

¹⁵⁶ SGTCC Working Group 3 internal documents: "SGIP TCC Interoperability Maturity Assessment, V0.92" and "SGIP TCC Interop Assessment Questionnaire, V0.52"

3351 • An expanded section on cybersecurity providing much more detailed coverage in this 3352 new release, and the ITCA role in cybersecurity testing and certification is clarified 3353 further 3354 • The requirements tables were condensed to eliminate redundancy and non-measurable criteria. The tables were also relocated in the document to align with the applicable 3355 sections (removes the need to jump back and forth between sections of interest). The 3356 3357 requirements in IPRM version 2 are intended to be more easily implementable for third-3358 party accreditation and other assessment operations. 3359 3360 7.4.2. Engagement with ITCAs, Labs, Certifiers, and Accreditors 3361 3362 Among the key enablers of testing programs for smart grid standards are the emergence of new 3363 Interoperability Testing and Certification Authorities (ITCAs) and the engagement of laboratories and certification bodies that will support these ITCAs. Further, industry 3364 3365 accreditation organizations must also be engaged as there is the need to establish services that 3366 provide for the independent assessment and accreditation of labs and certifiers as recommended in the IPRM. Engagement with these organizations will be an ongoing activity, and the SGTCC 3367 3368 has placed a strong focus on establishing these relationships within its work program. 3369 Engagement with ITCAs, labs, and certifiers has been through the SGTCC's Working Group for IPRM Implementation. This working group has several key responsibilities: 3370 3371 3372 • Development and management of processes for use by industry third-party assessment organizations to help them evaluate ITCAs for IPRM implementation 3373 3374 • Maintenance of an informational tool that identifies available smart grid test programs, 3375 including links to their industry third-party accreditations and certifications that meet 3376 **IPRM** recommendations • Liaison relationships with ITCAs initially to monitor their IPRM implementation status 3377 and long term to capture lessons learned that may be used for future revisions of SGTCC 3378 documents and processes 3379 3380 3381 The SGTCC has successfully collaborated with ITCAs and third-party industry assessment and 3382 accreditation providers to implement the IPRM recommendations. To date, seven ITCAs announced plans to implement the IPRM recommendations within their programs (NEMA, 3383 3384 UCAIug 61850, UCAIug Green Button, OpenADR, MultiSpeak, SEP2 Consortia, and USnap Alliance). OpenADR and USnap were the first to provide SGTCC with information on their 3385 3386 IPRM implementation for inclusion in its informational tool. 3387 3388 In January 2012, five organizations that provide independent accreditation of test labs and 3389 certification bodies announced their intent to begin offering services in 2012 in support of the 3390 SGIP testing recommendations. These included the American National Standards Institute 3391 (ANSI), American Association for Laboratory Accreditation (A2LA), Laboratory Accreditation Bureau (L-A-B), ACLASS, and Perry Johnson Lab Accreditation. A first joint meeting between 3392 3393 ITCAs and accreditors, which took place at the SGIP spring meeting in 2012, facilitated

- accreditors plans for the necessary services to assess an ITCA's labs and certification bodies for
   operation of their testing and certification programs.
- 3396

Accrediting bodies are a key enabler of IPRM implementation as the IPRM specifies that labs and certifiers be accredited in accordance with ISO standards. The SGTCC success in gaining

- commitments by these accreditors to develop and provide these services will help to accelerate
- the availability of IPRM-conforming test and certification programs.
- 3401

# 3402 Emerging ITCA Support

- 3403 The SGTCC has been engaging directly with newly emerging ITCAs by providing guidance as
- 3404 those organizations form and develop their processes with an aim towards IPRM
- 3405 implementation. The Green Button ITCA initiative has progressed farthest thus far with the
- 3406 support of the SGTCC. SGTCC volunteers have participated in planning activities and meetings
- 3407 hosted by UCAIug (the program operator) providing input on necessary steps in the process and
- 3408 review of documents soliciting the engagement of labs, certifiers, and accreditors. Lessons
- 3409 learned from this support have also been fed back to the SGTCC working groups to clarify
- 3410 processes and other materials to better help future ITCA developers.
- 3411
- 3412 In addition to the Green Button activity, SGTCC volunteers have participated in a task force
- 3413 hosted by NASPI investigating opportunities for ITCA programs for synchrophasors. The work
- of UCAIug on their Green Button program has the added benefit of being leveraged to also
- 3415 support IPRM implementation in their IEC 61850 test programs. Additionally, other
- organizations, such as DNP3, have requested presentations and dialogue with the SGTCC to
- evaluate how they may integrate the SGTCC recommendations into existing or emergingprograms.
- 3418 3419

# 3420 IPRM - ITCA Development Guide

- It is envisioned that, over time, many of the standards included in the SGIP Catalog of Standards
  (CoS) will have associated testing and/or certification services overseen by an ITCA. New
  ITCAs are just beginning to emerge, and during 2012, it became apparent that there was a need
  to provide guidance to these organizations to help them develop and implement programs that
- to provide guidance to these organizations to helpalign with the expectations cited in the IPRM.
- 3426
- In setting up and operating an ITCA, there are a series of activities and responsibilities that are addressed specifically or implied in the IPRM, most of them enumerated in a separate section. A guidance document¹⁵⁷ has been developed and released to support these emergent ITCAs. It is
- intended to organize the IPRM's explicit and implicit requirements and suggested best practices
- 3431 for an ITCA into a roadmap to follow in launching its program.
- 3432

¹⁵⁷ See <u>https://collaborate.nist.gov/twiki-</u>

sggrid/pub/SmartGrid/SGIPDocumentsAndReferencesSGTCC/ITCA Development Guide - Version 1.0 -FINAL.pdf

# 3434

3435

### 7.4.3. SGTCC Input for SGIP CoS Review

3436 The SGTCC launched a working group in 2012 to perform analyses of standards proposed for 3437 inclusion in the SGIP CoS. Previously, standards reviews had been performed by the SGIP 3438 Architecture and Cybersecurity committees relative to a standard's alignment with SGIP 3439 recommendations in those topic areas. The addition of reviews from a testing perspective 3440 provides an additional viewpoint that will be valuable to users of the standards listed in the CoS. 3441 3442 SGTCC standards reviews provide product purchasers with the information they need to 3443 understand the state of a standard with respect to test readiness and help industry accelerate the 3444 development of programs to address identified gaps in test program availability. Initially, the 3445 SGTCC prepared a review process and set of filtering metrics by which to evaluate standards as 3446 a part of the overall CoS review process. Actual reviews of a number of standards already cited 3447 in the CoS began in late 2012, with the first ten completed by spring of 2013. 3448 3449 The filtering metrics measure the testing-related attributes of a standard with respect to the 3450 following five areas: 3451 3452 • A series of considerations to assess whether the standard is implementable in products 3453 • Status of ITCA availability and maturity to support testing and certification for the 3454 standard 3455 • The quality of the standard itself relative to clear definition for assessing conformance; 3456 • Considerations that explore whether the standard addresses interoperability as well as 3457 conformance 3458 • Customer expectations relative to test programs for the standard and whether those

- 3459 expectations are being satisfied
- 3460

3461 The SGTCC CoS reviews are documented and submitted to the SGIP for inclusion in the CoS documentation. The SGTCC reviews are intended as an informational resource. They are not 3462 3463 intended as a required approval or rejection for inclusion in the CoS. The intent of the reviews is to complement the perspectives submitted from other SGIP groups to provide users of standards 3464 3465 with as comprehensive a perspective as possible to support their understanding of the standard. 3466

# 3468 **7.5.** Current Smart Grid Testing Initiatives

3469

This section discusses testing and certification initiatives that have launched since the beginning
of 2013.

# 3473 7.5.1. Prioritization of Test Programs – Gaps/Opportunities

3474 NIST developed and issued a white paper¹⁵⁸ in early 2013 discussing the need for accelerated 3475 availability of testing programs, and a proposed process for industry to identify those programs 3476 3477 that should be prioritized to best focus available resources on these needs. Currently, only a 3478 small percentage of smart grid standards are supported by associated test programs. The NIST 3479 Framework and Roadmap for Smart Grid Interoperability Standards, Release 2.0, in its Tables 3480 4-1 and 4-2, cites over one hundred key smart grid standards. Ideally, Interoperability Testing 3481 and Certification Authorities (ITCAs) and test programs should be in place to address each of 3482 these standards, with programs adopting the recommendations and best practices developed by 3483 the SGTCC in its Interoperability Process Reference Manual (IPRM) to assure rigorous and high 3484 quality programs.

3485

3486 As noted earlier, the availability of test programs in support of smart grid standards is in its early

- stages. A challenge in addressing the availability of test programs across the many standards
  cited in this Framework is the sheer level of effort required relative to available resources. A
  methodology for prioritization across these standards is essential to solving the problem. Without
  a prioritization, efforts will lack focus, and resources will be diluted across multiple efforts, some
  lacking industry demand.
- 3492

Effective implementation of a prioritization requires a well-thought-out methodology that considers a broad range of issues, both technical and business driven. The NIST white paper on prioritization was provided as a contribution to the SGIP. The white paper is intended to provide a roadmap and guidance to assist the SGIP in developing strategies to effectively identify critical

testing needs for the smart grid, and help in the future to develop strategies to effectively focus
the resources necessary to incubate and accelerate new test programs that address the gaps in test
program availability. Accelerating the availability of test programs in support of smart grid

- 3500 standards is a significant objective for NIST and the SGIP.
- 3501

# 3502 **Prioritization Initiative**

3503 The SGTCC has launched a working group, based upon the NIST white paper recommendations,

- to implement the proposed process for identifying and acting upon industry priority testing
- 3505 needs. While the SGTCC, in collaboration with NIST, is driving this initiative, it is engaging
- 3506 with other groups within the SGIP that are stakeholders within this effort, notably the
- 3507 Implementation Methods Committee. An initial output of this working group has been the
- 3508 development of an information-gathering effort intended to gather industry input on testing needs

¹⁵⁸ See <u>https://collaborate.nist.gov/twiki-</u>

sggrid/pub/SmartGrid/SmartGridTestingAndCertificationCommittee/Testing Prioritization White Paper -Final.pdf

- and priorities. The initial phase of this information gathering focused on utility stakeholders to
- better understand the testing programs that would provide benefit in their product evaluation and
- 3511 selection process. The initial phase has a goal of developing a list of 10 to 20 priority testing
- needs that will then be socialized with a broader stakeholder community. The priority list will be augmented as necessary based upon this additional stakeholder input. The "action" phase will
- 3515 augmented as necessary based upon this additional stakeholder input. The action phase will 3514 follow the socialization phase.
- 3515
- 3516 The NIST white paper proposes the eventual creation of an SGIP PAP proposal for each of the
- 3517 top testing priorities identified for recommendation to the SGIP Board for approval. These action 3518 plans will be used to define the requirements to work with industry to develop a smart grid test
- 3519 program. This action will drive additional industry attention to the need and buy in for new smart 3520 grid test program development. Collaboration will take place with defined industry groups to
- establish test programs based on the vetted smart grid test program priorities as agreed to byindustry.
- 3524 **7.5.2.** Outreach
- 3525

Several issues have been identified that have driven the need to develop a proactive outreach
initiative for smart grid testing and certification.

- The need to engage key stakeholders and product decision makers in advocating the value of smart grid test programs
- The need to better align end-user technology priorities with the areas where SGTCC can focus its efforts in accelerating the creation of new test programs
- The need to build broader awareness of testing programs, processes, and resources across
   the smart grid community
- 3535 Testing and certification programs require demand drivers for their success. Demand • 3536 drivers lead to widespread adoption of testing programs. Demand may be market driven or via regulatory mandate (e.g., product safety, FCC radio frequency). Market-driven 3537 3538 programs are those where end users (e.g., utilities) require suppliers to provide testing 3539 data, certification, etc. as a condition within their product evaluation and selection 3540 process. Another market-driven example is one where suppliers voluntarily complete 3541 selected test programs as a de facto part of their product verification processes (i.e., a 3542 peer-pressure-driven activity where suppliers execute the testing to remain on equal 3543 competitive footing) but most often this occurs as a result of end-customer demand.
- 3544
- Demand drivers are a result of key stakeholders identifying specific issues where product testing provides a clear value and benefit—public safety, critical infrastructure concerns, resiliency, and reliability are example issues that drive testing to assess product characteristics and attributes relevant to the subject issue. The most successful testing and certification programs in any industry are those that are perceived as contributing high value to assure they satisfy end user and end customer concerns.
- 3551

3552 The SGTCC plans to launch an Education and Outreach effort to drive industry demand for test 3553 programs and to build awareness of the value of testing and certification programs, as well as awareness of the SGIP and NIST efforts and accomplishments in advancing smart grid 3554 3555 interoperability via support for testing and certification programs. The SGIP, with support from 3556 NIST, will work to drive further industry interest and demand for existing programs, and accelerate the development and adoption of new testing programs and activities. Activities in this 3557 3558 area may include such approaches as white papers highlighting key issues on smart grid test 3559 programs, as well as targeted direct engagements with individual stakeholders and at industry 3560 venues with broader audiences. A focus will be driving demand for test programs and building 3561 towards a critical mass of adoption that result in broad-based implementation of test programs.

### 3562 3563

# 7.6. Future Directions

3564 3565 Developing and implementing a framework for testing and certification of smart grid interoperability standards is a long-term process. NIST plans to continue working with SGIP and 3566 3567 its Board of Directors, the SGTCC, and industry stakeholders in accelerating the launch and availability of testing and certification programs in support of smart grid standards. In addition, 3568 3569 NIST will continue to engage with these stakeholders in refining the testing and certification 3570 framework and providing necessary support for its implementation. This section describes 3571 anticipated and proposed future initiatives to facilitate the proliferation of smart grid testing 3572 programs and achieve their widespread adoption.

3573

# 3574 **7.6.1.** Incubation of New Testing Initiatives via Priority Action Plans

3575

The migration of the testing prioritization initiative towards priority action plans to address identified needs will be an ongoing and long-term activity. Currently, planning for this PAP approach is in its early stages. With many needs anticipated as potential PAPs, and limited SGIP volunteer resources available, there is a need to develop a long-range plan for PAP development and execution that aligns with the priority needs. NIST will continue to interact with utilities and other stakeholders within the smart grid ecosystem to assure congruence with evolving needs and priorities.

3584 7.6.2. Catalog of Test Programs

NIST plans to engage with the SGIP on a proposed concept being referred to as a Catalog of Test
Programs (CoTP). The concept is similar to the SGIP Catalog of Standards (CoS) approach. The
parallel is that, where the CoS provides a directory of standards that help to enable smart grid
interoperability, the CoTP will provide a directory of industry test programs that support
assessments against those standards.

3591

As noted previously, the SGTCC has already embarked on an informational tool initiative that provides information on ITCA programs including references and links to help users of the tool to easily locate accreditation, certifications and other information associated with IPRM implementation via public third-party accreditor records. While full implementation of the IPRM recommendations might be considered the highest level of achievement that a test program can strive for, it will take time for programs to complete their implementations. There are a number 3598 of industry test programs that are beneficial to smart grid systems and devices. These additional 3599 programs have varying levels of industry adoption and some may in the future expand their

- programs have varying levels of industry adoption and some may in the future expand their scopes, necessitating IPRM implementation. The CoTP is anticipated to build upon the
- 3601 informational tool initiative and provide a resource to industry to better understand the test
- 3601 informational tool initiative and provide a resource to industry to better understand the test
   3602 programs that can help in achieving smart grid interoperability. The intention is to raise industry
- awareness of test programs to the same level of visibility as smart grid standards in the CoS.
- 3604

3605 A comprehensive directory of available test programs such as that provided by the CoTP, will provide value to smart grid stakeholders for several reasons. The first is to provide a one-stop 3606 3607 source to support utilities and vendors to identify resources available to them for system and 3608 device testing. An added advantage is that this initiative would foster collaboration between 3609 many test programs and labs, with NIST and the SGIP, thereby expanding engagement across the 3610 testing and certification community. The directory may also serve as a platform to distinguish 3611 progress on IPRM implementation, and may encourage new entrant test programs to aspire 3612 towards more comprehensive implementation of the IPRM recommendations.

3613

# 3614 **7.6.3. IPRM Version 3**

3615

3616 It is anticipated that the IPRM will be revisited within the next two years to review the successes

- 3617 and challenges that ITCAs have experienced in building their programs using the
- 3618 recommendations. A third version of the IPRM is anticipated to address these lessons learned
- 3619 with refinements made to the document to better align with ITCA experiences. Additionally,
- 3620 several complementary efforts to the IPRM have taken place since its last issue. These include
- the IPRM implementation guidance document developed by the SGTCC, a NEMA-sponsored
   document¹⁵⁹ that addresses additional ITCA development considerations (e.g., business and legal
- 3622 document and addresses additional free development considerations (e.g., busiless and leg
   3623 issues, product surveillance, etc.), and a policies/procedures document prepared by the Green
   3624 Button ITCA development team with support from SGTCC members that provides further
- 3625 insights on certification marks and their management. Ideally, all of this newly developed
- information should be incorporated into a single source, and as each of these new efforts were
- designed as extensions to the IPRM, inclusion in an IPRM Version 3 would be beneficial to the
   smart grid ecosystem to provide a definitive collection of pertinent information that supports
- 3629 ITCA development and operations.
- 3630

# 3631 7.6.4. International Engagement

3632

NIST is actively engaged with international smart grid organizations that provide similar
technical and coordination initiatives that mirror the SGIP. Testing and certification activities by
those international organizations are in an early, but growing phase. Examples include an
introductory collaboration meeting including testing with a Korean smart grid delegation, as well
as coordination with European Union testing participants within the Smart Grid Collaboration
Group (SGCG). The SGIP, along with the SGTCC, has become a model for other international

¹⁵⁹ See <u>http://www.nema.org/News/Pages/NEMA-Smart-Grid-Interoperability-Standard-Receives-ANSI-Approval.aspx</u>

3639 organizations supporting smart grid implementation. As these worldwide organizations progress

their own initiatives, there will be a mutual benefit to aligning activities. Active collaboration on

testing and certification issues and initiatives are anticipated going forward to assure smart grid

3642 interoperability is not impeded by geographic boundaries.

# 3645 8. Cross-Cutting and Future Issues

# 3646 **8.1. Introduction** 3647

The execution of the Priority Action Plans (PAPs) presently under way will continue until their objectives to fill identified gaps in the standards portfolio have been accomplished. As new gaps and requirements are identified, the SGIP will continue to initiate PAPs to address them. NIST and the SGIP will work with SSOs and other stakeholders to fill the gaps and improve the standards that form the foundation of the smart grid.

3653

Work on the SGIP CoS will continue to fully populate the Catalog and ensure robust architectural and cybersecurity reviews of the standards. Efforts will continue to partner with the private sector as it establishes testing and certification programs consistent with the SGIP testing and certification framework. Work will continue to coordinate with related international smart grid standards efforts to promote alignment and harmonization and to support U.S. manufacturer access to international markets.

3660

3661 Many of the Department of Energy (DOE) Smart Grid Investment Grants are coming to fruition.

Principal investigators were required to include in their proposals a description of how the
projects would support the NIST Framework. As the experiences with new smart grid
technologies are gained from these projects, NIST will use these "lessons learned" to further
identify the gaps and shortcomings of applicable standards.

3666 3667 NIST will continue to support the needs of regulators as they address standardization matters in 3668 the regulatory arena. Under EISA, the Federal Energy Regulatory Commission (FERC) is 3669 charged with instituting rulemaking proceedings to adopt the standards and protocols as may be 3670 necessary to ensure smart grid functionality and interoperability once, in FERC's judgment, the NIST-coordinated process has led to sufficient consensus.¹⁶⁰ FERC obtained public input 3671 through two Technical Conferences on Smart Grid Interoperability Standards in November 2010 3672 and January 2011,¹⁶¹ and through a supplemental notice requesting comments in February 3673 2011.¹⁶² As a result, FERC issued an order in July 2011¹⁶³ stating that while there was 3674 insufficient consensus for it to institute a rulemaking at that time, FERC "encourages 3675 3676 stakeholders to actively participate in the NIST interoperability framework process to work on 3677 the development of interoperability standards and to refer to that process for guidance on smart 3678 grid standards." The Commission's order further stated that the NIST Framework is

3679 comprehensive and represents the best vehicle for developing standards for the smart grid.

¹⁶¹ See

¹⁶⁰ Energy Independence and Security Act of 2007 [Public Law No: 110-140], Sec. 1305.

http://ferc.gov/EventCalendar/EventDetails.aspx?ID=5571&CalType=%20&CalendarID=116&Date=01/31/2011&View_controls_controls_controls_controls_controls_controls_controls_controls_controls_controls_controls_controls_controls_controls_controls_controls_controls_controls_controls_controls_controls_controls_controls_controls_controls_controls_controls_controls_controls_controls_controls_controls_controls_controls_controls_controls_controls_controls_controls_controls_controls_controls_controls_controls_controls_controls_controls_controls_controls_controls_controls_controls_controls_controls_controls_controls_controls_controls_controls_controls_controls_controls_controls_controls_controls_controls_controls_controls_controls_controls_controls_controls_controls_controls_controls_controls_controls_controls_controls_controls_controls_controls_controls_controls_controls_controls_controls_controls_controls_controls_controls_controls_controls_controls_controls_controls_controls_controls_controls_controls_controls_controls_controls_controls_controls_controls_controls_controls_controls_controls_controls_controls_controls_controls_controls_controls_controls_controls_controls_controls_controls_controls_controls_controls_controls_controls_controls_controls_controls_controls_controls_controls_controls_controls_controls_controls_controls_controls_controls_controls_controls_controls_controls_controls_controls_controls_controls_controls_controls_controls_controls_controls_controls_controls_controls_controls_controls_controls_controls_controls_controls_controls_controls_controls_controls_controls_controls_controls_controls_controls_controls_controls_controls_controls_controls_controls_controls_controls_controls_controls_controls_controls_controls_controls_controls_controls_controls_controls_controls_controls_controls_controls_controls_controls_controls_controls_controls_controls_controls_controls_controls_controls_controls_controls_controls_controls_controls_controls_controls_controls_controls_controls_controls_controls_controls_control

¹⁶² See <u>http://ferc.gov/EventCalendar/Files/20110228084004-supplemental-notice.pdf</u>

¹⁶³ See <u>http://www.ferc.gov/EventCalendar/Files/20110719143912-RM11-2-000.pdf</u>

- 3680 NIST supported the Commission's order, which notes that "In its comments, NIST suggests that
- 3681 the Commission could send appropriate signals to the marketplace by recommending use of the
- 3682 NIST Framework without mandating compliance with particular standards. NIST adds that it
- 3683 would be impractical and unnecessary for the Commission to adopt individual interoperability 3684 standards."¹⁶⁴
- 3685

State and local regulators play important roles in establishing the regulatory framework for the electrical industry. Broad engagement of smart grid stakeholders at the state and local levels is essential to ensure the consistent voluntary application of the standards being developed, and

- 3689 both NIST and SGIP leaders have met frequently with this stakeholder group. The National
- 3690 Association of Regulatory Utility Commissioners (NARUC) has indicated its support for the
- 3691 SGIP process, stating that "When evaluating smart grid investments, State commissions should
- 3692 consider how certified smart grid interoperability standards may reduce the cost and improve the
- 3693 performance of smart grid projects and encourage participation in the Smart
- 3694 Grid Interoperability Panel, a public-private partnership that is coordinating and accelerating the 3695 development of interoperability standards for the smart grid."¹⁶⁵
- 3696

Currently, many states and their utility commissions are pursuing smart grid-related projects.
Ultimately, state and local projects will converge into fully functioning elements of the smart
grid "system of systems." Therefore, the interoperability and cybersecurity standards developed
under the NIST framework and roadmap must support the role of the states in modernizing the
nation's electric grid. The NIST framework can provide a valuable input to regulators as they

- 3702 consider the prudency of investments proposed by utilities.
- 3703

3704 A key objective of the NIST work is to create a self-sustaining, ongoing standards process that supports continuous innovation as grid modernization continues in the decades to come.¹⁶⁶ NIST 3705 3706 envisions that the processes being put in place by the SGIP, as they mature, will provide the 3707 mechanism to evolve the smart grid standards framework as new requirements and technologies 3708 emerge. The SGIP processes will also evolve and improve as experience is gained. Additionally, 3709 NIST has and will continue to provide technical contributions aligned with NIST's core 3710 measurements and standards missions that advance development of the smart grid. NIST 3711 leadership on these committees and working groups, as well as its technical contributions, 3712 provide strong support for the acceleration of the standards necessary for the safe, secure, and

- 3713 reliable smart grid.
- 3714
- 3715

¹⁶⁴ See <u>http://www.ferc.gov/EventCalendar/Files/20110719143912-RM11-2-000.pdf</u>, p. 6

¹⁶⁵ See <u>http://www.naruc.org/Resolutions/Resolution%20on%20Smart%20Grid%20Principles.pdf</u>

¹⁶⁶ As part of this process, the SGIP will help to prioritize and coordinate smart grid-related standards. See Chapter 5 for further discussion.

#### 3716 8.1.1. Electromagnetic Disturbances and Interference

3717

3718 The foundation for the new smart grid is built on increasingly sophisticated electronic sensing, 3719 control, and communications systems. The expected rise in the use of distributed renewable 3720 energy sources, plug-in electric vehicles and smart appliances in the home, wired and wireless 3721 communications, and other "smart" systems throughout the grid, along with the increasing 3722 electromagnetic sources in the general environment, will result in unprecedented exposure to 3723 possible electromagnetic disturbances and interference. These "smart" systems are being 3724 deployed throughout the power grid in locations ranging from single-family homes to complex 3725 industrial facilities and will require a broad array of measures to protect the grid and other 3726 electronic systems from interference and possible failures. Because the smart grid components 3727 are so diverse, there is not a one-size-fits-all solution. Therefore, a range of standards or 3728 recommendations specific to particular environments or devices is anticipated. The criteria for 3729 smart appliances in the home will be quite different from systems located in substations or 3730 industrial facilities. Fortunately, many of the applicable electromagnetic compatibility (EMC) 3731 specifications and requirements already exist in various standards. 3732

3733 The term "electromagnetic compatibility" (EMC) describes the ability to function properly in a 3734 given environment without causing or suffering from electromagnetic interference. EMC within

3735 the smart grid systems and in the external environment, along with immunity to serious natural

- 3736 and man-made threats, should be systematically and holistically addressed for reliable operation
- 3737 of the smart grid. This means that EMC includes controlling emissions and disturbances,
- 3738 designing for an adequate level of immunity and/or protection, and following appropriate
- 3739 installation guidelines. Also, EMC, coexistence with other devices, and fault tolerance should be 3740 considered early in the design of smart grid systems to avoid costly remedies and redesigns after

3741 the systems are widely deployed. 3742 3743 The original Smart Grid Interoperability Panel Governing Board (SGIPGB) recognized this 3744 situation and chartered a DEWG (which has continued under the new, industry-led SGIP) to

- 3745 investigate enhancing the immunity of smart grid devices and systems to the detrimental effects
- 3746 of natural and man-made electromagnetic interference, both radiated and conducted. The focus is 3747 to address these EMC issues and to review the application of standards and testing criteria to
- 3748 help ensure EMC for the smart grid, with a particular focus on issues directly related to
- 3749 interoperability of smart grid devices and systems, including impacts, avoidance, generation, and
- 3750 mitigation of and immunity to electromagnetic interference (original Electromagnetic
- 3751 Interoperability Issues Working Group (EMII WG) Charter). This working group has enjoyed
- 3752 the input of experts from a variety of stakeholders including electric utilities, manufacturers,
- 3753 trade associations, EMC consultants, utility commissions, and government.
- 3754
- 3755 A recently released white paper produced by the EMII WG is a compilation of important smart grid EMC issues, identified gaps in standards, and recommendations for specifying appropriate 3756 EMC tests and standards for smart grid devices.¹⁶⁷ The working group identified specific 3757
- 3758 electromagnetic environments at strategic locations throughout the power grid where new smart

¹⁶⁷ Electromagnetic Compatibility and Smart Grid Interoperability Issues, SGIP 2012-005, December 2012

- 3759 grid devices are likely to play an important role. Then the EMII WG examined possible
- 3760 electromagnetic disturbances (i.e., sources of interference) and appropriate EMC test standards to
- address these disturbances for each of the specific locations. These disturbances originate from a
- range of narrowband and broadband sources and generate both conducted and radiated
- 3763 interference. This exercise identified existing IEEE-, IEC-, and ANSI-sponsored EMC standards
- such that, if devices are designed and tested to these standards, it could reduce potential
- are equipment failures resulting from these interference sources.
- 3766

3767 The electromagnetic disturbances that impact the reliability of the smart grid include typical

events such as switching transients and other power line disturbances, electrostatic discharge,

- 3769 lightning bursts, and radio frequency interference, as well as infrequent, but potentially3770 catastrophic, high-power electromagnetic (HPEM) events such as severe geomagnetic storms,
- 3771 intentional electromagnetic interference (IEMI), and high-altitude electromagnetic pulse
- 3772 (HEMP).
- 3773

3774 The Congressional Electromagnetic Pulse (EMP) Commission has documented some of the more

3775 severe electromagnetic-disturbance-based risks and threats to critical U.S. national

3776 infrastructures, including the electric power grid upon which other infrastructures depend.¹⁶⁸

3777 These threats and their potential impacts provide impetus to evaluate, prioritize, and

3778 protect/harden the new smart grid. The EMII WG white paper also has a summary of the HPEM

events (Appendix B) and the various standards and SDOs that address these disturbances. An

3780 important observation in the white paper is that "the first level of protection against HPEM

disturbances is a solid EMC program and robust smart grid immunity to the typical

electromagnetic interference events. The application of protective measures for high power

- 3783 events then builds on the immunity at the equipment level."
- 3784

3785 3786

3780

3788

¹⁶⁸ <u>http://www.empcommission.org</u>

3790 The standards for immunity to electromagnetic interference that have been reviewed and found

3791 relevant by the EMII WG for smart grid devices are listed in the following table.

3792

## 3793 Table 8.1. Standards for Immunity to Electromagnetic Interference

Standard	Title
IEC 61000-4-2: 2008	Electromagnetic compatibility (EMC)- Part 4-2: Testing and measurement techniques - Electrostatic discharge immunity test-2008
IEC 61000-4-3 ed3.2 with Amendments 1&2	Electromagnetic compatibility (EMC) - Part 4-3: Testing and measurement techniques - Radiated, radio-frequency, electromagnetic field immunity test
IEC 61000-4-4 ed3.0 (2012- 04)	Electromagnetic compatibility (EMC) - Part 4-4: Testing and measurement techniques - Electrical fast transient/burst immunity test
IEC 61000-4-5 ed2.0 (2005- 11) IEC 61000-4-6 ed3.0 (2008- 10)	Electromagnetic compatibility (EMC) - Part 4-5: Testing and measurement techniques - Surge immunity test Electromagnetic compatibility (EMC) - Part 4-6: Testing and measurement techniques - Immunity to conducted
IEC 61000-4-8 ed2.0 (2009-	disturbances, induced by radio-frequency fields Electromagnetic compatibility (EMC) - Part 4-8: Testing and
09)	measurement techniques - Power frequency magnetic field immunity test
IEC 61000-4-11 ed2.0 (2004- 03)	Electromagnetic compatibility (EMC) - Part 4-11: Testing and measurement techniques - Voltage dips, short interruptions and voltage variations immunity tests
IEC 61000-4-18 ed1.1 with amendment 1 (2011-03)	Electromagnetic compatibility (EMC) - Part 4-18: Testing and measurement techniques - Damped oscillatory wave immunity test
IEC 61000-4-23	Testing and measurement techniques - Test methods for protective devices for HEMP and other radiated disturbances
IEC 61000-4-24	Testing and measurement techniques - Test methods for protective devices for HEMP conducted disturbances
IEC 61000-4-25	Testing and measurement techniques – HEMP immunity test methods for equipment and systems
IEC 61000-4-33	Testing and measurement techniques – Measurement methods for high-power transient parameters
IEC/TS 61000-6-5	Electromagnetic compatibility (EMC) – Part 6-5: Generic standards – Immunity for power station and substation environments
IEC 61000-6-6	Electromagnetic compatibility (EMC) – Part 6-6: Generic standards – HEMP immunity for indoor equipment
IEEE P1642	IEEE Draft Recommended Practice for Protecting Public Accessible Computer Systems from Intentional EMI
IEC 60255-26	Measuring relays and protection equipment - Part 26: Electromagnetic Compatibility Requirements

IEC 60870-2-1	Telecontrol equipment and systems - Part 2: Operating
	conditions - Section 1: Power supply and electromagnetic
	compatibility
IEC 61850-3 ed1.0	Communication networks and systems in substations - Part 3:
	General requirements (including EMC)
IEEE Std C37.90.3-2001	IEEE Standard Electrostatic Discharge Tests for Protective
	Relays
IEEE Std C37.90.2 TM -2004	IEEE Standard for Withstand Capability of Relay Systems to
	Radiated Electromagnetic Interference from Transceivers
IEEE Std C37.90.1 TM -2012	IEEE Standard for Surge Withstand Capability (SWC) Tests
	for Relays and Relay Systems Associated with Electric Power
	Apparatus
IEEE Std C37.90 TM -2005	IEEE Standard for Relays and Relay Systems Associated with
	Electric Power Apparatus

3796 The EMC standards in the above table include basic immunity test methods (e.g., IEC 61000-4 3797 series) along with a number of product or device specific standards that typically refer to the 3798 basic test methods. EMC for smart grid devices also includes test standards related to control of 3799 electromagnetic emissions that may interfere with other devices or adversely affect licensed 3800 radio services. These emissions tests and standards are not included here because the emissions 3801 from most devices are limited by rules from various regulatory agencies. (These regulations 3802 typically rely on standard test methods.) However, there is ongoing activity within the EMC 3803 standards bodies (IEC, CISPR, and IEEE in particular) related to both the immunity and 3804 emissions test methods and standards directed toward specific product families. This reflects the 3805 need for EMC requirements to keep pace with evolving technology and product development. 3806 Thus, the above list of EMC standards will also need to be revised, expanded, and updated as 3807 more standards are identified or developed for the smart grid.

3808

### 3809 **8.1.2. Definitions of Reliability and Resiliency of the Grid**

3810

The U.S. Department of Energy (DOE) has used definitions for reliability and resiliency in some
of its publications. One publication defines "reliability" as the ability of power system

3813 components to deliver electricity to all points of consumption, in the quantity and with the

3814 quality demanded by the customer.¹⁶⁹ Another DOE publication defines "resiliency" as the

3815 ability of an energy facility to recover quickly from damage to any of its components or to any of

- 3816 the external systems on which it depends.¹⁷⁰ Resiliency measures do not prevent damage; rather
- they enable energy systems to continue operating despite damage and/or promote a rapid return
- to normal operations when damage/outages do occur. Other definitions are also available. The
- 3819 North American Electric Reliability Corporation (NERC) defines "operating reliability"¹⁷¹ as the

¹⁶⁹ See *Reliability of the U.S. Electricity System: Recent Trends and Current Issues*, p. 2, Aug 2001, at http://emp.lbl.gov/sites/all/files/REPORT%20lbnl%20-%2047043.pdf

¹⁷⁰ See *Hardening and Resiliency—U.S. Energy Industry Response to Recent Hurricane Seasons*, p. 9, Aug 2010, at <u>http://www.oe.netl.doe.gov/docs/HR-Report-final-081710.pdf</u>

3820	ability of the electric system to withstand sudden disturbances such as electric short circuits or
3821	unanticipated loss of system components. The National Infrastructure Advisory Council (NIAC)
3822	defines "infrastructure resilience" ¹⁷² as the ability to reduce the magnitude or duration of
3823	disruptive events.
3824	
3825	8.1.3. Implementability, Safety, Reliability, Resiliency, and Impact of
3826	Framework Standards
3827	
3828	Implementability covers a number of key issues, such as the following:
3829	
3830 3831	• Whether each proposed interoperability standard would enhance functionality of the development of smart grid technologies
3832	• What the impacts on consumers are
3833	• What the potential impacts on the electric industry are
3834 3835	• Whether the standard/protocol pertains to interoperability and functionality of the implementations of these standards and protocols
3836	• Whether the standard is ready to be implemented by utilities
3837 3838 3839	In addition, implementability addresses impacts on consumers, as well as potential impacts upon the electric industry associated with implementing smart grid standards and protocols.
3840	At a Federal Energy Regulatory Commission (FERC) Technical Conference on Smart Grid
3841	Interoperability Standards held in January 2011 ¹⁷³ and in subsequent filings, concerns were
3842	expressed by presenters at the meeting and in comments submitted to FERC regarding how new
3843	standards and technologies will impact the reliability and security of the national power grid.
3844	Additionally, concerns about the maturity of implementations and maturity of the underlying
3845	technologies used in a particular standard were also raised, including legacy issues. The
3846	standards information forms and posted narratives described in Chapter 4 contain some of the
3847	information regarding maturity of the standards and implementations, as well as the FERC-
3848	approved North American Energy Reliability Corporation (NERC) reliability standards that may
3849	be impacted by adoption of the standards, but formal reviews related to the reliability and
3850	implementability issues were not part of the original NIST or SGIP CoS processes. During the
3851	evolution of the legacy grid to the smart grid, the introduction of new standards and technologies
3852	may pose implementation and transition challenges and may affect the reliability, resiliency, and
3853	safety of the grid.

¹⁷¹ NERC document, *Definition of "Adequate Reliability"*, December 2007. See <u>http://www.nerc.com/docs/pc/Definition-of-ALR-approved-at-Dec-07-OC-PC-mtgs.pdf</u>

¹⁷² NIAC document, A Framework for Establishing Critical Infrastructure Resilience Goals—Final Report and Recommendations by the Council, October 19, 2010. See <u>http://www.dhs.gov/xlibrary/assets/niac/niac-a-framework-for-establishing-critical-infrastructure-resilience-goals-2010-10-19.pdf</u>

¹⁷³ See

http://ferc.gov/EventCalendar/EventDetails.aspx?ID=5571&CalType=%20&CalendarID=116&Date=01/31/2011& View=Listview

- Safety should be a key attribute of smart grid technology as it is integrated into the electrical
  infrastructure. Electric utility and communications installations have used the National Electrical
  Safety Code® (ANSI C2) as the rules for the practical safeguarding of persons for utility and
  communications installation since 1913. The code was originally sponsored by the National
  Bureau of Standards (the name by which NIST was known from 1905 to 1988¹⁷⁴). Since 1973,
  the Institute of Electrical and Electronics Engineers (IEEE) has been the administrative
  secretariat. New editions are published every five years
- 3861 secretariat. New editions are published every five years.
- 3862

3863 In the customer domain, electrical installations are governed by the National Electrical Code® 3864 (NEC®) (ANSI/NFPA70). First published in 1897, the National Electrical Code® is adopted at 3865 the state or local level in all 50 states and in many other countries. The code is intended to 3866 protect persons and property from hazards arising from the use of electricity. The installation 3867 requirements of the code are enforced by government or private electrical inspectors or building officials. A companion standard, Electrical Safety in the Workplace (ANSI/NFPA70E), provides 3868 3869 requirements for workers who may be exposed to electrical hazards. Both the NEC and NFPA 3870 70E have three-year revision cycles.

3871

3872 Because the NEC is an important element in the safe implementation of smart grid technology in

- new as well as existing installations, NIST funded a research project through the Fire Protection
  Research Foundation to study the impact of smart grid on the electrical infrastructure in the
  customer domain. Researchers from California Polytechnic State University studied customer
  domain requirements along with the impacts of energy management and emerging alternative
- energy technologies. Their findings are covered by a report of the research entitled "Smart Grid
   and NFPA Electrical Safety Codes and Standards"¹⁷⁵. This report is being used as a basis for
   smart grid-related changes for the 2014 edition of the NEC.
- 3880

Recent events such as Hurricane Sandy in 2012 and the Southwest Blackout of September 2011
have raised the public visibility and concern about reliability and resiliency. A DOE report, "U.S.
Energy Sector Vulnerabilities to Climate Change and Extreme Weather (July 2013)"¹⁷⁶ found
that "the pace, scale, and scope of combined public and private efforts to improve the climate
preparedness and resilience of the energy sector will need to increase, given the challenges
identified. Greater resilience will require improved technologies, polices, information, and
stakeholder engagement."

3888

¹⁷⁵ See

¹⁷⁴ See <u>http://www.100.nist.gov/directors.htm</u>

 $[\]label{eq:http://www.nfpa.org/itemDetail.asp?categoryID=1878 & itemID=35445 & URL=Research/Fire%20 Protection%20 Research%20 Foundation/Reports%20 and & 20 proceedings/Electrical%20 safety & 20 proceedings/Electrical%20 proc$ 

 $^{^{176}} See \ \underline{http://energy.gov/sites/prod/files/2013/07/f2/20130716-Energy\%20Sector\%20Vulnerabilities\%20Report.pdf$ 

A White House report, "Economic Benefits of Increasing Electric Grid Resilience to Weather 3889 Outages (August 2013),"¹⁷⁷ found that weather-related outages in the period from 2003 to 2012 3890 3891 are estimated to have cost the U.S. economy an inflation-adjusted annual average of \$18 billion 3892 to \$33 billion. The report concluded, "Continued investment in grid modernization and resilience 3893 will mitigate these costs over time-saving the economy billions of dollars and reducing the 3894 hardship experienced by millions of Americans when extreme weather strikes." 3895 The SGIP is now considering the addition of reviews for implementability, safety, reliability, and 3896 resilience considerations to the CoS process described in Sections 3.6 and 4.5. New working 3897 groups that would conduct these reviews would analyze candidate standards for: 3898 3899 Potential for unintended consequences for existing protection and control schemes, and • 3900 other market or grid operational systems 3901 • Potential impacts of complexities introduced into the electric system and market management complexities 3902 3903 • Possible reliability and resiliency enhancements by utilizing the capabilities of the 3904 candidate standard 3905 • Impacts of the candidate standard on the safety of the electrical grid 3906 3907 In addition, depending on the existing legacy technologies and processes, there are various 3908 implementation and migration challenges present in adopting new standards and integrating their 3909 implementations with legacy technologies. Regulatory commissions, utilities, and others will 3910 consider implementation factors, such as sufficient maturity of a standard as demonstrated in 3911 standards-compliant commercially available products, effective technology transition plans to 3912 maintain reliable operations, and cost-effective deployment. 3913 3914 To address some of these issues, the SGIP created the Implementation Methods Committee 3915 (IMC), whose mission is to identify, develop, and support mechanisms and tools for objective 3916 standards impact assessment, transition management, and technology transfer in order to assist in deployment of standards-based smart grid devices, systems and infrastructure. 3917 3918 3919 Presently the SGIP provides a means of addressing such issues, upon identification by an industry participant, by assigning resolution to an existing working group or forming a new PAP 3920 3921 to scope out the resolution. An example of this is PAP18, which was formed to address the issue 3922 of Smart Energy Profile (SEP) 1.x migration to SEP 2.0. 3923 3924 The SGIP is now considering alternatives to this approach, such as creating a new review process 3925 within the CoS process to assess implementation considerations and prepare guidance for each 3926 new standard proposed or included in the CoS. This review would analyze the issues involved in 3927 implementation of new standards, potentially including: 3928 3929 Technology transition risks and any potential stranded equipment implications •

¹⁷⁷ See <u>http://energy.gov/sites/prod/files/2013/08/f2/Grid%20Resiliency%20Report_FINAL.pdf</u>

- 3930 Business process changes required
- 3931 • Relative implementation maturity of the standard and related implementation consideration 3932
- 3933 Cost drivers that facilitate evaluation of relative cost-effectiveness of alternate solutions
- 3934 • Applicable federal and state policy considerations related to standards implementation.
- 3935
- 3936 This additional implementation review would be included in the SGIP CoS process. 3937

3938 There is an increased awareness of the impact of power grid disruptions from weather related 3939 events as a consequence of Hurricane Sandy. Reliability and resilience of the power deliver 3940 system has become a top priority for utilities, regulators, and the DOE. Potential threats to the 3941 gird from cyber- and/or physical-attacks compound the importance of considering solutions to 3942 strengthen the power system in light of these threats and low probability, high impact events (e.g. 3943 geo-magnetic storms). Smart grid technologies in different configurations in the distribution 3944 system offer answers to these threats and the disruption that they bring to the normal functioning 3945 of the social and economic environment.

3946

3947 Microgrids offer an ideal solution for such disruptions by bringing smart grid technologies and 3948 communications together to maintain the supply of power to critical loads and non-critical loads 3949 alike to assure continuity of power delivery to critical systems and facilities, while also providing 3950 a more adaptive and reliable power system during normal operating conditions. The SGIP has 3951 recently added a new group focused on information exchange and standards for microgrids, and 3952 the NIST smart grid laboratory programs include a focus on advanced technologies and 3953 interoperability for microgrid scenarios.

3954

3956

#### 3955 8.1.4. The Smart Grid Community Effort to Further Define R&D Needs

3957 Although the focus of this Framework document is on standards and protocols to ensure 3958 interoperability, it is important to note that standards and protocols are not enough. There is also 3959 a clear need for R&D-to take advantage of new data, innovations, technologies, and 3960 functionalities. R&D will lead to new and innovative methods for advancing the grid. There is 3961 also a clear need for R&D to address new problems, constraints, and challenges as they arise. 3962

3963 To help identify the major technical and societal issues impeding advanced development of the 3964 smart grid, and determine a set of recommended actions to address these issues, the NIST Smart 3965 Grid and Cyber-Physical Systems Program Office, in collaboration with the Renewable and 3966 Sustainable Energy Institute (RASEI), hosted an invitational workshop at the University of 3967 Colorado in Boulder, Colorado, on August 13-14, 2012. The workshop was attended by 3968 approximately 95 topical experts from industry, academia, and government laboratories, and 3969 sought consensus in four main areas of smart grid technology and measurement science that had 3970 been initially discussed during preparatory teleconferences during the previous several months.

3971

3972 The workshop was oriented toward the industrial community, and was consensus-driven, as

R&D Opportunities document, now in the public domain.¹⁷⁸ This document outlines a set of 3974 3975 strategic R&D opportunities that must be addressed to enable the smart grid to reach its potential 3976 and deliver broad societal and economic benefits to the nation. The document indicates 3977 opportunities in: 3978 3979 • Optimizing smart grid capabilities for system planning and operations 3980 • Developing smart tools and technologies to optimize demand-response, load control, and energy efficiency 3981 3982 • Expanding and upgrading infrastructure to improve communications and interconnectivity 3983 3984 • Developing infrastructure to assure security and resilience 3985 • Creating models to foster smart grid investment and inform regulatory frameworks 3986 It is particularly useful for technology managers and industrial decision makers as they develop 3987 new programs in the smart grid arena. In addition, it will be useful to senior managers at NIST as 3988 3989 they guide the development of the NIST smart grid measurement science effort. 3990 3991 8.2. **Framework Updates** 3992 3993 As the SGIP progresses in its work to identify and address additional standards gaps and provide ongoing coordination to accelerate the development of smart grid standards, NIST will continue 3994 to publish Interoperability Framework updates as needed. There are continued opportunities for 3995 3996 participation by new smart grid community members in the overall NIST process, including within the SGIP and its committees and working groups. Details about future meetings, 3997 workshops, and public comment opportunities will appear on the NIST smart grid web site¹⁷⁹ 3998 and smart grid collaboration site.¹⁸⁰ 3999 4000

¹⁷⁸ Strategic R&D Opportunities for the Smart Grid, Report of the Steering Committee for Innovation in Smart Grid Measurement Science and Standards, March 2013; see <u>http://www.nist.gov/smartgrid/upload/Final-Version-22-</u> <u>Mar-2013-Strategic-R-D-Opportunities-for-the-Smart-Grid.pdf</u>

¹⁷⁹ See <u>http://www.nist.gov/smartgrid/</u>

¹⁸⁰ NIST Smart Grid Collaboration Site. See <u>http://collaborate.nist.gov/twiki-sggrid/bin/view/SmartGrid/WebHome</u>

#### 4002 Appendix A: List of Acronyms and Abbreviations

- 4003
- 4004 AASHTO American Association of State Highway Transportation Officials
- 4005 ACSE Association Control Service Element
- 4006 ADWP SGAC's Architecture Development Working Party
- 4007 AEIC Association of Edison Illuminating Companies
- 4008 AES Advanced Encryption Standard
- 4009 AMI Advanced Metering Infrastructure
- 4010 AMI-SEC Advanced Metering Infrastructure Security
- 4011 AMR Automated Meter Reading
- 4012 ANSI American National Standards Institute
- 4013 API Application Programming Interface
- 4014 ARRA American Recovery and Reinvestment Act
- 4015 AS Australian Standard
- 4016 ASHRAE American Society of Heating, Refrigerating and Air Conditioning Engineers
- 4017 ASN Abstract Syntax Notation
- 4018 ATIS Alliance for Telecommunications Industry Solutions
- 4019 B2B Business to Business
- 4020 BAN Business Area Network
- 4021 BAS Building Automation System
- 4022 BS / British Standard
- 4023 CA Contingency Analysis
- 4024 CEA Consumer Electronics Association
- 4025 CEIDS Consortium for Electric Infrastructure to Support a Digital Society
- 4026 CEMPC Congressional EMP Commission
- 4027 CIM Common Information Model

4028	CIGRE	International Council on Large Electric Systems
4029	CIP	Critical Infrastructure Protection
4030	CIS	Customer Information System
4031	СМ	Configuration Management
4032	CoBIT	Control Objectives for Information and related Technology
4033	CoS	Catalog of Standards
4034	COSEM	Companion Specific for Energy Metering
4035	СРР	Critical Peak Pricing
4036	CSCTG	Smart Grid Cyber Security Coordination Task Group
4037	CSRC	Computer Security Resource Center
4038	CSWG	Cybersecurity Working Group
4039	CWE	Common Weakness Enumeration
4040	DA	Distribution Automation
4041	DALI	Digital Addressable Lighting Interface
4042	DDNS	Dynamic Domain Name System
4043	DER	Distributed Energy Resources
4044	DES	Data Encryption Standard
4045	DEWG	Domain Expert Working Group
4046	DG	Distributed Generation
4047	DGM	Distribution Grid Management
4048	DHCP	Dynamic Host Configuration Protocol
4049	DHS	Department of Homeland Security
4050	DLC	Direct Load Control
4051	DLMS	Device Language Message Specification
4052	DMS	Distribution Management System
4053	DNS	Domain Name System
4054	DNP	Distributed Network Protocol

4055	DOD	Department of Defense
4056	DOE	Department of Energy
4057	DOT	Department of Transportation
4058	DP	Dynamic Pricing
4059	DPG	Design Principles Group
4060	DR	Demand Response
4061	DRGS	Distributed Renewable Generation and Storage
4062	DTR	Derived Test Requirements
4063	DWML	Digital Weather Markup Language
4064	ECWG	Electronic Commerce Working Group
4065	EDL	Exchange Data Language
4066	EISA	Energy Independence and Security Act of 2007
4067	ELMS	Electrical Lighting and Management Systems
4068	EMCS	Utility/Energy Management and Control Systems
4069	EMIX	Energy Market Information Exchange
4070	EMS	Energy Management System
4071	EPRI	Electric Power Research Institute
4072	ES	Energy Storage
4073	ESI	Energy Services Interface
4074	ESP	Energy Service Provider
4075	EUMD	End Use Measurement Device
4076	EU SC-CG	European Commission Smart Grid Coordination Group
4077	EV	Electric Vehicle
4078	EVSE	Electric Vehicle Supply Equipment
4079	FBI	Federal Bureau of Investigation
4080	F2F	Face to Face
4081	FCC	Federal Communications Commission

4082	FERC	Federal Energy Regulatory Commission
4083	FHWA	Federal Highway Administration
4084	FIPS	Federal Information Processing Standards
4085	FIXML	Financial Information Exchange Markup Language
4086	FTP	File Transfer Protocol
4087	GAPP	Generally Accepted Privacy Principles
4088	GHG	Greenhouse Gases
4089	GIC	Geomagnetically Induced Currents
4090	GID	Generic Interface Definition
4091	GIS	Geographic Information System
4092	GML	Geography Markup Language
4093	GOOSE	Generic Object-Oriented Substation Event
4094	GSA	General Services Administration
4095	GSMA	Global System for Mobile Communications Association
4096	GWAC	GridWise Architecture Council
4097	HAN	Home Area Network
4098	HEMP	High-Altitude Electromagnetic Pulse
4099	HTTP	Hypertext Transfer Protocol
4100	HVAC	Heating, Ventilating, and Air Conditioning
4101	IATFF	Information Assurance Technical Framework Forum
4102	ICCP	Inter-Control Centre Communications Protocol
4103	ICS	Industrial Control Systems
4104	ICT	Information and Communications Technology
4105	IEC	International Electrotechnical Commission
4106	IECSA	Integrated Energy and Communications System Architecture
4107	IED	Intelligent Electronic Device
4108	IEEE	Institute of Electrical and Electronic Engineers

4109	IESNA	Illumination Engineering Society of North America
4110	IETF	Internet Engineering Task Force
4111	IHD	In-Home Display
4112	IKB	Interoperability Knowledge Base
4113	IMAM	Interoperability Maturity Assessment Model
4114	IMSA	International Municipal Signal Association
4115	INCITS	InterNational Committee for Information Technology Standards
4116	INL	Idaho National Labs
4117	IOSS	Interagency OPSEC Support Staff
4118	IP	Internet Protocol
4119	IPS	Internet Protocol Suite
4120	IPRM	Interoperability Process Reference Manual
4121	IRM	Interface Reference Model
4122	ISA	International Society of Automation
4123	ISO	International Organization for Standardization
4124	ISO	Independent Systems Operator
4125	IT	Information Technology
4126	ITE	Institute of Transportation Engineers
4127	ITCA	Interoperability Testing and Certification Authority
4128	ITIL	Information Technology Infrastructure Library
4129	ITS	Intelligent Transportation Systems
4130	ITS JPO	Intelligent Transportation Systems Joint Program Office
4131	ITSA	Intelligent Transportation Systems Association
4132	ITU	International Telecommunication Union
4133	LAN	Local Area Network
4134	LMS	Load Management System
4135	LTC	Load Tap Changer

4136	MAC	Medium Access Control
4137	MDMS	Meter Data Management System
4138	MGI	Modern Grid Initiative
4139	MIB	Management Information Base
4140	MIL	Military
4141	MIME	Multipurpose Internet Mail Extensions
4142	MFR	Multilevel Feeder Reconfiguration
4143	MMS	Manufacturing Messaging Specification
4144	MPLS	MultiProtocol Label Switching
4145	MSSLC	Municipal Solid State Lighting Consortium (sponsored by the US DOE)
4146	NAESB	North American Energy Standards Board
4147	NARUC	National Association of Regulatory Utility Commissioners
4148	NASPI	North American Synchrophasor Initiative
4149	NEMA	National Electrical Manufacturers Association
4150	NERC	North American Electric Reliability Corporation
4151	NIAP	National Information Assurance Partnership
4152	NIPP	National Infrastructure Protection Plan
4153	NIST	National Institute of Standards and Technology
4154	NISTIR	NIST Interagency Report
4155	NISTSP	NIST Special Publication
4156	NOAA	National Oceanic and Atmospheric Administration
4157	NOPR	Notice of Proposed Rulemaking
4158	NRECA	National Rural Electric Administration Cooperatives Association
4159	NSA	National Security Agency
4160	NSM	Network and System Management
4161	NSTC	National Science and Technology Council
4162	NSTIC	National Strategy for Trusted Identities in Cyberspace

4163 4164	NTCIP	National Transportation Communications for Intelligent Transport Systems Protocol
4165	OASIS	Organization for the Advancement of Structured Information Standards
4166	OECD	Organization for Economic Cooperation and Development
4167	OGC	Open Geospatial Consortium
4168	OID	Object Identifier
4169	OMB	Office of Management and Budget
4170	OMG	Object Management Group
4171	OMS	Outage Management System
4172	OpenSG	Open Smart Grid
4173	OSI	Open Systems Interconnection
4174	OWASP	Open Web Application Security Project
4175	PAP	Priority Action Plan
4176	PEV	Plug-in Electric Vehicles
4177	PDC	Phasor Data Concentrator
4178	PHEV	Plug-in Hybrid Electric Vehicle
4179	PHY	Physical Layer
4180	PIA	Privacy Impact Assessment
4181	PLC	Power Line Carrier
4182	РМО	Program Management Office
4183	PMU	Phasor Measurement Unit
4184	PSRC	Power System Relaying Committee
4185	PUC	Public Utility Commission
4186	QOS	Quality of Service
4187	RAS	Remedial Automation Schemes
4188	RBAC	Role-Based Access Control
4189	RFC	Request for Comments, Remote Feedback Controller
4190	RTO	Regional Transmission Operator

4191	RTP	Real-Time Pricing
4191	RTU	Remote Terminal Unit
	SABSA	
4193		Sherwood Applied Business Security Architecture
4194	SAE	Society of Automotive Engineers
4195	SAML	Security Assertion Markup Language
4196	SCADA	Supervisory Control and Data Acquisition
4197	SCAP	Security Content Automation Protocol
4198	SCL	Substation Configuration Language
4199	SCP	Secure Copy Protocol
4200	SDO	Standards Development Organization, Standards Developing Organization
4201	SGAC	Smart Grid Architecture Committee
4202	SGIP	Smart Grid Interoperability Panel
4203	SGIP-CSWG	Smart Grid Interoperability Panel - Cybersecurity Working Group
4204	SGIPGB	Smart Grid Interoperability Panel Governing Board
4205	SGTCC	Smart Grid Testing and Certification Committee
4206	SHA	Secure Hash Algorithm
4207	SNMP	Simple Network Management Protocol
4208	SNTP	Simple Network Time Protocol
4209	SOA	Service-Oriented Architecture
4210	SOAP	Simple Object Access Protocol
4211	SP	Special Publication
4212	SPS	Standard Positioning Service
4213	SSO	Standards-Setting Organization
4214	SSH	Secure Shell
4215	SSP	Sector-Specific Plan
4216	TASE	Telecontrol Application Service Element
4217	ТСР	Transport Control Protocol

4218	TDL	Table Definition Language
4219	TFTP	Trivial File Transfer Protocol
4220	TIA	Telecommunications Industry Association
4221	TOGAF	The Open Group Architecture Framework
4222	TOU	Time-of-Use
4223	UCA	Utility Communications Architecture
4224	UCAIug	UCA International Users Group
4225	UDP	User Datagram Protocol
4226	UID	Universal Identifier
4227	UML	Unified Modeling Language
4228	VA	Volt-Ampere
4229	VAR	Volt-Ampere Reactive
4230	VVWC	Voltage, VAR, and Watt Control
4231	WAMS	Wide-Area Measurement System
4232	WAN	Wide-Area Network
4233	WASA	Wide-Area Situational Awareness
4234	WG	Working Group
4235	WS	Web Services
4236	XACML	eXtensible Access Control Markup Language
4237	XML	eXtensible Markup Language
4238		
4239		
4240		
4241 4242		

# 4243 Appendix B: Specific Domain Diagrams

4244

#### 4245 Introduction

4246 The conceptual model consists of several *domains*, each of which contains many *applications* 4247 and *roles* that are connected by *associations*, through *interfaces*.

- Actor is considered to be a person, organization, or system that has at least one role that initiates or interacts with activities. Actors may be internal or external to an organization Actors may be devices, computer systems, or software programs and/or the organizations that own them. Actors have the capability to make decisions and exchange information with other actors through interfaces.
- **Role** is the usual or expected function, capability of, or service played by an actor, or the part somebody or something plays in a particular action or event. An actor may play a number of roles.
- 4256
   Applications are automated processes that perform services at the request of or by roles
   4257
   4258
   Applications are automated processes that perform services at the request of or by roles
   actors /roles working together.
- Domains group roles together to discover the commonalities that define the interfaces. In general, roles in the same domain have similar objectives. Communications within the same domain may have similar characteristics and requirements. Domains may contain other domains or sub-domains.
- Associations are logical connections between roles that establish bilateral relationships.
   Roles interact with associated roles through interfaces. In Fig. 5-1, the electrical associations between domains are shown as dashed lines, and the communications associations are shown as solid lines.
- Roles are the intersection of interfaces that represent the point of access between 4267 domains. Communications interfaces are at each end of the communication associations 4268 and represent the access point for information to enter and exit a domain (interfaces are 4269 logical). Interfaces show either electrical connections or communications connections. 4270 Each of these interfaces may be bidirectional. Communications interfaces represent an 4271 4272 information exchange between two domains and the actors within; they do not represent 4273 physical connections. They represent logical connections in the smart grid information 4274 network interconnecting various domains (as shown in Figure 5-3).
- There are seven domains represented within the smart grid system, as shown in Table B-1. These diagrams represent logical domains based on the present and near-term view of the grid. In the future, some of the domains may combine, such as Transmission and Distribution. Some of the domain names may evolve, such as Bulk Generation now becoming simply Generation as distributed energy resources (DER) and renewable resources play an increasingly important role.
- 4280 NOTE TO READER: The tables, figures, and discussion in this chapter are essentially the same4281 as the tables, figures, and discussion in Release 1.0, Chapter 9. A few grammatical and other

- 4282 editorial changes have been made, but the basic content has not been changed. (The one content-
- 4283 related change is the addition of "Emerging Markets" to Table B-3.)
- 4284

Domain	Description
Customer	The end users of electricity. May also generate, store, and manage the use of energy. Traditionally, three customer types are discussed, each with its own sub-domain: home, commercial/building, and industrial.
Markets	The operators and participants in electricity markets.
Service Provider	The organizations providing services to electrical customers and to utilities.
Operations	The managers of the movement of electricity.
Generation	The generators of electricity. May also store energy for later distribution.
Transmission	The carriers of bulk electricity over long distances. May also store and generate electricity.
Distribution	The distributors of electricity to and from customers. May also store and generate electricity.

#### 4285 Table B-1. Domains in the Smart Grid Conceptual Model

4286

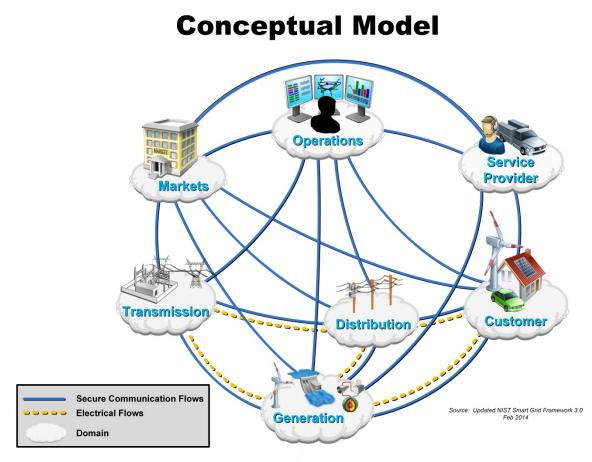
4287 It is important to note that domains are *not* organizations. For instance, an Independent Systems
4288 Operator (ISO) or Regional Transmission Operator (RTO) may have actors in both the Markets
4289 and Operations domains. Similarly, a distribution utility is not entirely contained within the
4290 Distribution domain—it is likely to also contain actors in the Operations domain, such as a

4291 distribution management system (DMS), and in the Customer domain, such as meters.

4292 The smart grid domain diagrams are presented at two levels of increasing detail, as shown in Fig.

4293 B-1. Users of the model are encouraged to create additional levels or identify particular actors at

4294 a particular level in order to discuss the interaction between parts of the smart grid.





4296

Figure B-1. Examining the Domains in Detail

The purpose of the domain diagram is to provide a framework for discussing both the existing power system and the evolving smart grid. While Chapter 5 shows domain interactions and overall scope, the following sections describe the details of the specific domains. Note that the domain diagrams, as presented, are not intended to be comprehensive in identifying all actors and all paths possible in the smart grid. This achievement will only be possible after additional elaboration and consolidation of use cases are achieved by stakeholder activities that are ongoing.

It is important to note that the domain diagram (or the conceptual model) of the smart grid is not
limited to a single domain, single application, or single use case. For example, the use of "smart
grid" in some discussions has been applied to only distribution automation or in other
discussions to only advanced metering or demand response. The conceptual model assumes that
smart grid includes a wide variety of use cases and applications, especially (but not limited to)
functional priorities and cross-cutting requirements identified by the Federal Energy Regulatory
Commission (FERC). The scope also includes other cross-cutting requirements including data

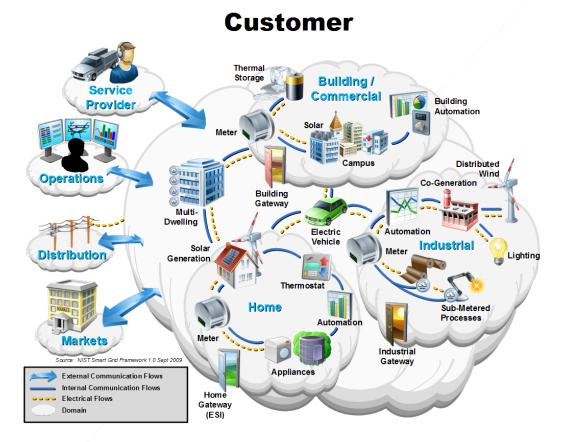
- management and application integration, as described in the GridWise Architecture Council *Interoperability Context-Setting Framework*.¹⁸¹

¹⁸¹ See <u>http://www.gridwiseac.org/pdfs/interopframework_v1_1.pdf</u>

#### 4315 Customer Domain

- 4316 The customer is ultimately the stakeholder that the entire grid was created to support. This is the
- domain where electricity is consumed (see Fig. B-2). Actors in the Customer Domain enable
- 4318 customers to manage their energy usage and generation. Some actors also provide control and
- 4319 information flow between the Customer domain and the other domains. The boundaries of the4320 Customer domain are typically considered to be the utility meter and the energy services
- 4320 Customer domain are typicarly considered to be the utility meter and the energy services 4321 interface (ESI). The ESI provides a secure interface for utility-to-customer interactions. The ESI
- 4322 in turn can act as a bridge to facility-based systems, such as a building automation system (BAS)
- 4323 or a customer's premise management system. (For further discussion of the utility meter and the
- 4324 ESI, see Section 3.6 in Framework 2.0.¹⁸²)

4325



4326

Figure B-2. Overview of the Customer Domain

- 4328 The Customer domain is usually segmented into sub-domains for home, commercial/building,
- 4329 and industrial. The energy needs of these sub-domains are typically set at less than 20 kW of
- 4330 demand for a residence, 20-200 kW for commercial buildings, and over 200kW for industrial.
- 4331 Each sub-domain has multiple actors and applications, which may also be present in the other

¹⁸² See <u>http://nist.gov/smartgrid/upload/NIST_Framework_Release_2-0_corr.pdf</u>

- 4332 sub-domains. Each sub-domain has a meter actor and an ESI, which may reside in the meter, in a
- 4333 premise-management system, or outside the premises, or at an end-device. The ESI is the
- 4334 primary service interface to the Customer domain. The ESI may communicate with other
- 4335 domains via the advanced metering infrastructure (AMI) or another means, such as the internet.
- 4336 The ESI provides the interface to devices and systems within the customer premises, either
- 4337 directly or via a home area network (HAN), other local area network (LAN) or some other
- 4338 mechanism in the future.

4339 There may be more than one communications path per customer. Entry points may support 4340 applications such as remote load control, monitoring and control of distributed generation, in-

- 4341 home display of customer usage, reading of non-energy meters, and integration with building
- 4342 management systems and the enterprise. They may provide auditing/logging for cybersecurity
- 4343 purposes. The Customer domain is electrically connected to the Distribution domain. It
- 4344 communicates with the Distribution, Operations, Market, and Service Provider domains.
- 4345

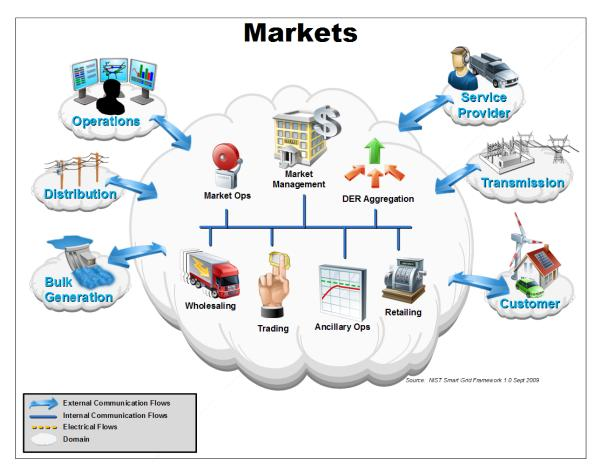
Example Application Category	Description
Building or Home Automation	A system that is capable of controlling various functions within a building, such as lighting and temperature control.
Industrial Automation	A system that controls industrial processes such as manufacturing or warehousing. These systems have very different requirements compared to home and building systems.
Micro-generation	Includes all types of distributed generation including: solar, wind, and hydroelectric generators. Generation harnesses energy for electricity at a customer location. May be monitored, dispatched, or controlled via communications.
Storage	Means to store energy that may be converted directly or through a process to electricity. Examples include thermal storage units, and batteries (both stationary and electric vehicles)

4346 **Table B-2. Typical Application Categories in the Customer Domain** 

4347

#### 4349 Markets Domain

- 4350 The markets are where grid assets are bought and sold. Markets yet to be created may be
- 4351 instrumental in defining the smart grid of the future. Roles in the markets domain exchange price
- and balance supply and demand within the power system (see Fig. B-3). The boundaries of the
- 4353 Markets domain include the edge of the Operations domain where control happens, the domains
- 4354 supplying assets (e.g., Generation, Transmission, etc.), and the Customer domain.
- 4355



4356

4357

Figure B-3. Overview of the Markets Domain

4358 Communication flows between the Markets domain and the domains supplying energy are

4359 critical because efficient matching of production with consumption is dependent on markets.

4360 Energy supply domains include the Generation domain. The North American Electric Reliability

- 4361 Corporation (NERC) Critical Infrastructure Protections (CIP) standards consider suppliers of
- 4362 more than 300 megawatts to be bulk generation; most DER is smaller and is typically served
  4363 through aggregators. DER participates in markets to some extent today, and will participate to a
- 4363 through aggregators. DER participates in markets to some extent4364 greater extent as the smart grid becomes more interactive.
  - 4365 Communications for Markets domain interactions must be reliable, traceable, and auditable.
- 4366 Also, these communications must support e-commerce standards for integrity and non-

- 4367 repudiation. As the percentage of energy supplied by small DER increases, the allowed latency
- 4368 in communications with these resources must be reduced.
- 4369 The high-priority challenges in the Markets domain are: extending price and DER signals to each
- 4370 of the Customer sub-domains; simplifying market rules; expanding the capabilities of
- 4371 aggregators; ensuring interoperability across all providers and consumers of market information;
- 4372 managing the growth (and regulation) of retailing and wholesaling of energy; and evolving
- 4373 communication mechanisms for prices and energy characteristics between and throughout the
- 4374 Markets and Customer domains.

4376	Table B-3. Typical Applications in the Markets Domain
------	-------------------------------------------------------

Example Application	Description
Market Management	Market managers include ISOs for wholesale markets or New York Mercantile Exchange (NYMEX)/ Chicago Mercantile Exchange (CME) for forward markets in many ISO/RTO regions. There are transmission, services, and demand response markets as well. Some DER Curtailment resources are treated today as dispatchable generation.
Retailing	Retailers sell power to end-customers and may in the future aggregate or broker DER between customers or into the market. Most are connected to a trading organization to allow participation in the wholesale market.
DER Aggregation	Aggregators combine smaller participants (as providers, customers, or curtailment) to enable distributed resources to play in the larger markets.
Trading	Traders are participants in markets, which include aggregators for provision, consumption, curtailment, and other qualified entities. There are a number of companies whose primary business is the buying and selling of energy.
Market Operations	Market operations make a particular market function smoothly. Functions include financial and goods-sold clearing, price quotation streams, audit, balancing, and more.
Ancillary Operations	Ancillary operations provide a market to provide frequency support, voltage support, spinning reserve, and other ancillary services as defined by FERC, NERC, and the various ISOs. These markets normally function on a regional or ISO basis.

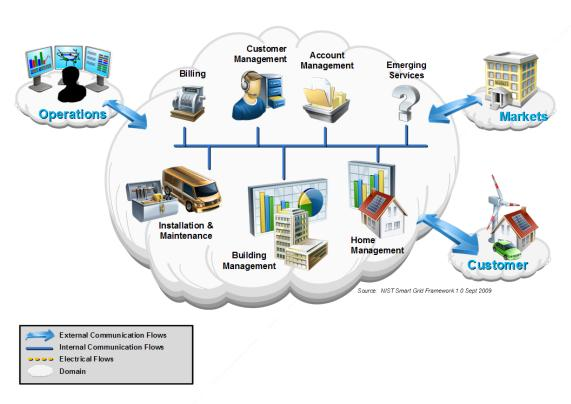
#### 4378 Service Provider Domain

4379 Actors in the Service Provider domain perform services to support the business processes of

4380 power system producers, distributors, and customers (see Fig. B-4). These business processes

range from traditional utility services, such as billing and customer account management, toenhanced customer services, such as management of energy use and home energy generation.

4382 enhanced customer services, such as management of energy use and home energy generation



# Service Provider

#### 4383

4384

### Figure B-4. Overview of the Service Provider Domain

The Service Provider domain shares interfaces with the Markets, Operations, and Customer
domains. Communications with the Operations domain are critical for system control and
situational awareness; communications with the Markets and Customer domains are critical for
enabling economic growth through the development of "smart" services. For example, the
Service Provider domain may provide the interface enabling the customer to interact with the

4390 market.

4391 Service providers create new and innovative services and products to meet the requirements and

4392 opportunities presented by the evolving smart grid. Services may be performed by the electric

4393 service provider, by existing third parties, or by new participants drawn by new business models.

4394 Emerging services represent an area of significant new economic growth.

The priority challenge in the Service Provider domain is to develop key interfaces and standards
 that will enable a dynamic market-driven ecosystem while protecting the critical power

infrastructure. These interfaces must be able to operate over a variety of networking technologies
while maintaining consistent messaging semantics. The service provider must not compromise
the cybersecurity, reliability, stability, integrity, or safety of the electrical power network when
delivering existing or emerging services.

- 4401 Some benefits to the service provider domain from the deployment of the smart grid include:
- The development of a growing market for non-utility providers to provide value-added services and products to customers, utilities, and other stakeholders at competitive costs;
- The decrease in cost of business services for other smart grid domains; and
- 4405
   A decrease in power consumption and an increase in power generation as customers become active participants in the power supply chain.
- 4407

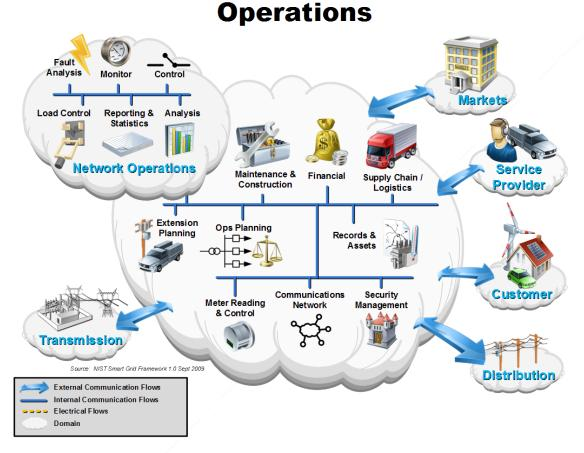
Example Application	Description
Customer Management	Managing customer relationships by providing point-of-contact and resolution for customer issues and problems.
Installation & Maintenance	Installing and maintaining premises equipment that interacts with the smart grid.
Building Management	Monitoring and controlling building energy and responding to smart grid signals while minimizing impact on building occupants.
Home Management	Monitoring and controlling home energy and responding to smart grid signals while minimizing impact on home occupants.
Billing	Managing customer billing information, including providing billing statements and payment processing.
Account Management	Managing the supplier and customer business accounts.

#### 4408 **Table B-4. Typical Applications in the Service Provider Domain**

4409

#### 4411 **Operations Domain**

- 4412 Actors in the Operations domain are responsible for the smooth operation of the power system.
- 4413 Today, the majority of these functions are the responsibility of a regulated utility (see Fig. B-5).
- 4414 The smart grid will enable more of these functions to be provided by service providers. No
- 4415 matter how the Service Provider and Markets domains evolve, there will still be functions
- 4416 needed for planning and operating the service delivery points of a regulated "wires" company.



4417

4418

### Figure B-5. Overview of the Operations Domain

- 4419 Currently, at the physical level, various energy management systems are used to analyze and4420 operate the power system reliably and efficiently.
- 4421 Representative applications within the Operations domain are described in Table B-5. These
- 4422 applications are derived from the International Electrotechnical Commission (IEC) 61968-1
- 4423 Interface Reference Model (IRM) for this domain.

4424

4425 **Table B-5. Typical Applications in the Operations Domain** 

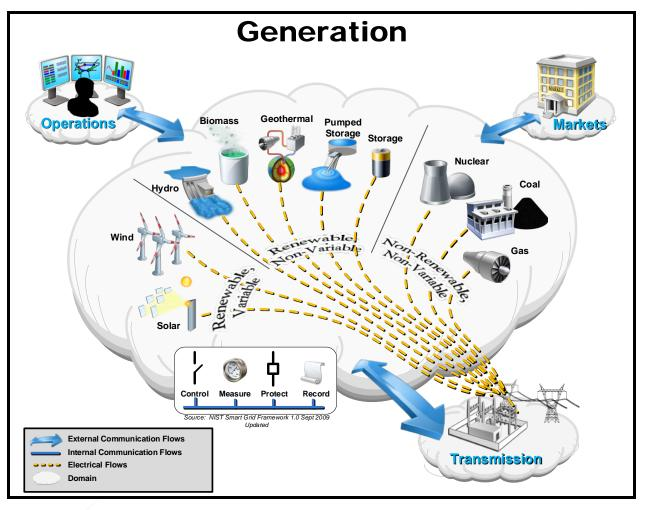
Example Application	Description	
------------------------	-------------	--

Example Application	Description
Monitoring	Network operation monitoring roles supervise network topology, connectivity, and loading conditions, including breaker and switch states, as well as control equipment status. They locate customer telephone complaints and field crews.
Control	Network control is coordinated by roles in this domain. They may only supervise wide area, substation, and local automatic or manual control.
Fault Management	Fault management roles enhance the speed at which faults can be located, identified, and sectionalized, and the speed at which service can be restored. They provide information for customers, coordinate with workforce dispatch, and compile information for statistics.
Analysis	Operation feedback analysis roles compare records taken from real- time operation related with information on network incidents, connectivity, and loading to optimize periodic maintenance.
Reporting and Statistics	Operational statistics and reporting roles archive online data and perform feedback analysis about system efficiency and reliability.
Network Calculations	Real-time network calculations roles (not shown) provide system operators with the ability to assess the reliability and security of the power system.
Training	Dispatcher training roles (not shown) provide facilities for dispatchers that simulate the actual system they will be using.
Records and Assets	Records and asset management roles track and report on the substation and network equipment inventory, provide geospatial data and geographic displays, maintain records on non-electrical assets, and perform asset-investment planning.
Operation Planning	Operational planning and optimization roles perform simulation of network operations, schedule switching actions, dispatch repair crews, inform affected customers, and schedule the importing of power. They keep the cost of imported power low through peak generation, switching, load shedding, DER or demand response.
Maintenance and Construction	Maintenance and construction roles coordinate inspection, cleaning, and adjustment of equipment; organize construction and design; dispatch and schedule maintenance and construction work; and capture records gathered by field to view necessary information to perform their tasks.

Example Application	Description
Extension Planning	Network extension planning roles develop long-term plans for power system reliability; monitor the cost, performance, and schedule of construction; and define projects to extend the network, such as new lines, feeders, or switchgear.
Customer Support	Customer support roles help customers to purchase, provision, install, and troubleshoot power system services. They also relay and record customer trouble reports.

#### 4428 Generation Domain

- 4429 Applications in the Generation domain are the first processes in the delivery of electricity to
- 4430 customers (see Fig. B-6). Electricity generation is the process of creating electricity from other
- 4431 forms of energy, which may include a wide variety of sources, using chemical combustion,
- 4432 nuclear fission, flowing water, wind, solar radiation, and geothermal heat. The boundary of the
- 4433 Generation domain is either the Transmission or Distribution domain. The Generation domain is
- 4434 electrically connected to the Transmission or Distribution domain and shares interfaces with the
- 4435 Operations, Markets, Transmission and Distribution domains.



4436 4437

4438

### Figure B-6. Overview of the Generation Domain

Communications with the Transmission and Distribution domains are critical, because without a
delivery mechanism, customers cannot be served. The Generation domain should communicate
key performance and quality of service issues such as scarcity (especially for wind and solar,
which are variable sources) and generator failure. These communications may cause the routing
of electricity from other sources. A lack of sufficient supply is addressed directly (via operations)
or indirectly (via markets).

4445 New requirements for the Generation domain may include controls for greenhouse gas

emissions, increases in renewable energy sources, and provision of storage to manage the

- 4447 variability of renewable generation. Roles in the Generation domain may include various
- 4448 physical actors, such as protection relays, remote terminal units, equipment monitors, fault
- 4449 recorders, user interfaces, and programmable logic controllers.
- 4450
- 4451
- 4452

## 4453Table B-6. Typical Applications in the Generation Domain

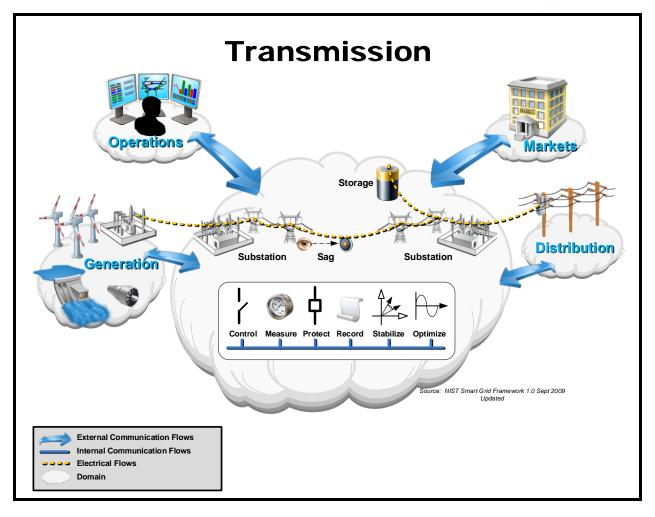
Example Application	Description
Control	Performed by roles that permit the Operations domain to manage the flow of power and the reliability of the system. Currently a physical example is the use of phase-angle regulators within a substation to control power flow between two adjacent power systems.
Measure	Performed by roles that provide visibility into the flow of power and the condition of the systems in the field. In the future, measurement might be built into increasingly more discrete field devices in the grid.
	Currently, an example is the digital and analog measurements collected through the supervisory control and data acquisition (SCADA) system from a remote terminal unit and provided to a grid control center in the Operations domain.
Protect	Performed by roles that react rapidly to faults and other events in the system that might cause power outages, brownouts, or the destruction of equipment.
	Performed to maintain high levels of reliability and power quality. May work locally or on a wide scale.
Record	Performed by roles that permit other domains to review what happened on the grid for financial, engineering, operational, and forecasting purposes.
Asset Management	Performed by roles that work together to determine when equipment should have maintenance, calculate the life expectancy of the device, and record its history of operations and maintenance so it can be reviewed in the future for operational and engineering decisions.

## 4455 Transmission Domain

4456 Transmission is the bulk transfer of electrical power from generation sources to distribution

through multiple substations (see Fig. B-7). A transmission network is typically operated by a

- transmission-owning utility, Regional Transmission Operator or Independent System Operator
   (RTO, ISO respectfully), whose primary responsibility is to maintain stability on the electric grid
- 4459 (RTO, ISO respectfully), whose primary responsibility is to maintain stability on the electric grid 4460 by balancing generation (supply) with load (demand) across the transmission network. Examples
- 4461 of physical actors in the Transmission domain include remote terminal units, substation meters,
- 4462 protection relays, power quality monitors, phasor measurement units, sag monitors, fault
- 4463 recorders, and substation user interfaces.



4464 4465

4466

# Figure B-7. Overview of the Transmission Domain

Roles in the Transmission domain typically perform the applications shown in the diagram (Fig.
B-7) and described in the table (Table B-7). The Transmission domain *may* contain DER, such as

4469 electrical storage or peaking generation units.

- 4470 Energy and supporting ancillary services (capacity that can be dispatched when needed) are
- 4471 procured through the Markets domain; scheduled and operated from the Operations domain; and
- 4472 finally delivered through the Transmission domain to the Distribution domain and ultimately to
- the Customer domain.
- 4474 A transmission electrical substation uses transformers to step up or step down voltage across the
- 4475 electric supply chain. Substations also contain switching, protection, and control equipment.
- 4476 Figure B-7 depicts both step-up and step down substations connecting generation (including
- 4477 peaking units) and storage with distribution. Substations may also connect two or more
- transmission lines.
- 4479 Transmission towers, power lines, and field telemetry (such as the line sag detector shown) make
- 4480 up the balance of the transmission network infrastructure. The transmission network is typically
- 4481 monitored and controlled through a SCADA system that uses a communication network, field
- 4482 monitoring devices, and control devices.

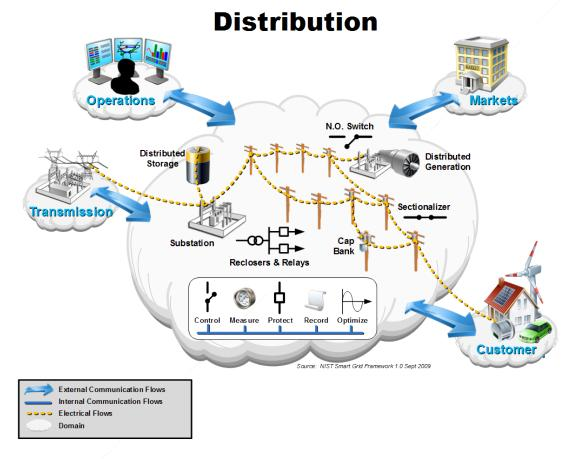
Example Application	Description	
Substation	The control and monitoring systems within a substation.	
Storage	A system that controls the charging and discharging of an energy storage unit.	
Measurement & Control	Includes all types of measurement and control systems to measure, record, and control, with the intent of protecting and optimizing grid operation.	

#### 4483 **Table B-7. Typical Applications in the Transmission Domain**

4484

#### 4486 **Distribution Domain**

- 4487 The Distribution domain is the electrical interconnection between the Transmission domain, the
- 4488 customer domain, and the metering points for consumption, distributed storage, and distributed4489 generation (see Fig. B-8). The Distribution domain may contain DER, such as electrical storage
- 4490 or peaking generation units.
- 4491 The electrical distribution system may be arranged in a variety of structures, including radial,
- 4492 looped, or meshed. The reliability of the distribution system varies depending on its structure, the
- types of actors that are implemented, and the degree to which they communicate with each other
- and with roles in other domains.



4495

4496

# Figure B-8. Overview of the Distribution Domain

4497 Historically, distribution systems have been radial configurations, with little telemetry, and 4498 almost all communications within the domain was performed by humans. The primary installed 4499 sensor base in this domain is the customer with a telephone, whose call initiates the dispatch of a 4500 field crew to restore power. Many communications interfaces within this domain have been 4501 hierarchical and unidirectional, although they now generally can be considered to work in both directions, even as the electrical connections are just beginning to support bidirectional flow. 4502 Distribution actors may have local inter-device (peer-to-peer) communication or a more 4503 4504 centralized communication methodology.

- 4505 In the smart grid, the Distribution domain will communicate in a more granular fashion with the
- 4506 Operations domain in real-time to manage the power flows associated with a more dynamic
- 4507 Markets domain and other environmental and security-based factors. The Markets domain will
- 4508 communicate with the Distribution domain in ways that will affect localized consumption and
- 4509 generation. In turn, these behavioral changes due to market forces may have electrical and
- 4510 structural impacts on the Distribution domain and the larger grid. Under some models, service 4511 providers may communicate with the Customer domain using the infrastructure of the
- 4511 providers may communicate with the Customer domain using the infrastructure of the 4512 Distribution domain, which would change the communications infrastructure selected for use
- 4512 Distribution domain, which would change the communications infrastructure selected for use 4513 within the domain.
- 4513 within the don
- 4514

Example Application	Description	
Substation	The control and monitoring systems within a substation.	
Storage	A system that controls the charging and discharging of an energy storage unit.	
Distributed Generation	A power source located on the distribution side of the grid.	
<b>DER</b> Energy resources that are typically located at a customer or by the distribution grid operator		
Measurement & Control	Includes all types of measurement and control systems to measure, record, and control, with the intent of protecting and optimizing grid operation.	

4515 **Table B-8. Typical Applications within the Distribution Domain** 

4516

# 4519 Appendix C: Smart Grid Service Orientation and Ontology

4520

# 4521 **C.1 Overview**

Like all other industries the utility / smart grid sector has a rich legacy of terms which often have
contradictory understanding descriptions. Too often, there is no reference standard for them.
Recognizing this, the SGIP's SGAC elected to expand on the previous conceptual architecture
work and in conjunction with the EU M490 and IEC 6257 decided to apply The Open Group's
service-oriented architecture and service-oriented ontology to existing and evolving smart grid
terms.

# 4528 C.2 Service Orientation

4529 Service-oriented architecture (SOA) is an often-misunderstood term, so this document simply4530 refers to it as service orientation. By definition:

4531 "Service orientation" is a way of thinking in terms of services and service-based development4532 and the outcomes of services.

- 4533 A "service"¹⁸³:
- Is a logical representation of a repeatable business activity that has a specified outcome (e.g., check customer credit, provide weather data, and consolidate drilling reports)
- Is self-contained
- *May be* composed of other services
- Is a "black box" to consumers of the service
- 4539

4540 Services are independent of any underlying technical implementation. The genesis of service
4541 orientation began with loosely-coupled design efforts in the 1970s to support distributed
4542 computing followed quickly with the client-server models. However, SOA is usually
4543 misunderstood to mean a specific sort of ICT technology such as XML, web services, or HTTP.
4544 These are all technologies that lend themselves to service orientation, but they do not guarantee
4545 service-oriented architectures. This misinformation is widely communicated through ICT
4546 vendors' sales and marketing efforts to sell their products. It is not consistent with the original

- 4547 architectural philosophy of the modularity, openness, flexibility, scalability, and lower ongoing 4548 operations cost.
- 4549 **C.3 Service-Oriented Ontology**

¹⁸³ The Open Group SOA ontology: see <u>http://www.opengroup.org/soa/source-book/soa/soa.htm#soa_definition</u>

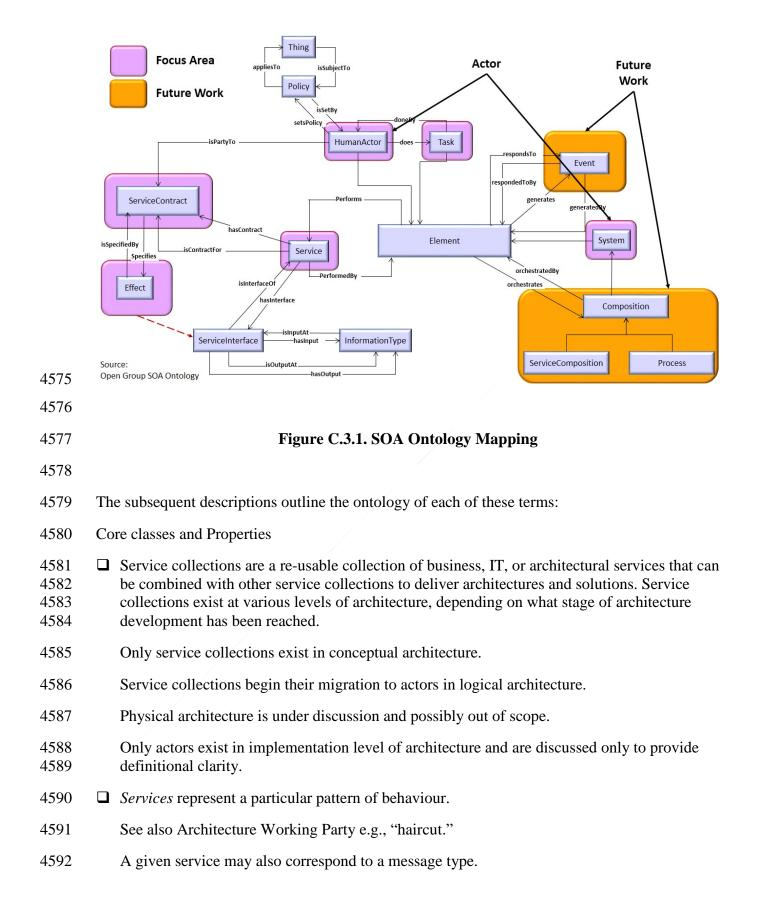
4550 "Ontology" is simply the definition of concepts within a domain and their relationships to each
4551 other. The word's background came from philosophy, where "ontology" is the study of being. It
4552 was adopted by information scientists to assist in artificial intelligence definitions and became
4553 part of object-oriented architecture in the late 1990s.

4554 As part of the conceptual architecture work, an actors list was created including every actor name 4555 and definition that a standard body was willing to contribute. During the exercise to identify 4556 where the actor participated in architecture, the two following questions were asked: Is it a 4557 conceptual-, logical-, physical-, or implementation-level thing? Is it used to describe business, 4558 information, automation or technical things? It was discovered that many of the actors were also 4559 referred to as roles or services. It was decided to apply an ontology to crisply define these things. The Open Group's service-oriented ontology was used for alignment. The ADWP discovered 4560 4561 that there is a one to one relationship between roles and service collections. The ADWP team then began creating an ontology that aligned with, but was not identical to, the SOA ontology. 4562 To date, the ADWP has worked through only enough of the ontology to identify the proper 4563 4564 description of things in the actors list. At this time, the ADWP decided that a better name for the actors are entities. Therefore, for convenience, the group agreed to continue using the original 4565

4566 list in order to allow traceability to its origin.

The Open Group's ontology is described in English and with World Wide Web Consortium
(W3C) Web Ontological Language (OWL) definitions. Figure C.3.1 shows the ontology with
circles around the terms that the team agreed made sense in light of this industry's requirements.
Corrections were made in the case of a few areas where technology was not crisp enough or

- 4571 overly prescriptive.
- 4572
- 4573
- 4574



4593	• A <i>Service</i> is not an instance.
4594	e.g., not "the haircut that I had yesterday."
4595 4596	<ul> <li>Different patterns of behaviour can be different services or the same service, at the discretion of whomever is populating the ontology.</li> </ul>
4597	e.g., "haircut" could include both "normal" and "bald barber" behaviour patterns, or
4598 4599	"normal haircut" and "barber special" could be separate instances of <i>Service</i> – perhaps of a "Haircut" subclass of Service
4600 4601 4602 4603	<ul> <li><i>Task</i> is defined as disjoint with the <i>service</i>, and is considered an atomic action within each level of architecture.</li> <li>An atomic <i>task</i> is an action which accomplishes a defined result. Tasks are done by people or organizations, specifically by instances of <i>Actor (at the Implementation level)</i>.</li> </ul>
4604 4605	At the Implementation Level <i>Tasks</i> are done by actors, furthermore tasks can use services that are performed by technology components.
4606	Task is defined as disjoint with the Actor/Role.
4607 4608 4609	<ul> <li>Actors are people organizations or systems that perform a task at the bequest of a service.</li> <li>Only actors exist at the implementation layer of architecture</li> </ul>
4610 4611 4612 4613 4614 4615	The SOA ontology document is silent regarding the ontology of a role. The ADWP team elected to create a definition leveraging several use case intent, and the definition of a building block from the SOA ontology and the Open Group's Architecture Framework documents. The team is also working with the EU SC-CG team on merging definitions and possible ontology to include important relevant parts of the ETSO-E role model. Figure C.3.2 shows the ADWP mapping of the relationship between actors and roles to a service.
4616 4617 4618	For the work at hand, the ADWP elected to use "provides" and "consumes" because at all times a service contract is required for interaction. However, below is the reasoning of the SOA ontology document:
4619 4620	Terminology used in an SOA environment often includes the notion of service providers and service consumers. There are two challenges with this terminology:
4621 4622 4623 4624	• It does not distinguish between the contractual obligation aspect of consume/provide and the interaction aspect of consume/provide. A contractual obligation does not necessarily translate to an interaction dependency, if for no other reason than because the realization of the contractual obligation may have been sourced to a third party.
4625 4626 4627	• Consuming or providing a service is a statement that only makes sense in context – either a contractual context or an interaction context. These terms are consequently not well suited for making statements about elements and services in isolation.
4628	

4629 The above are the reasons why the ontology has chosen not to adopt "consume" and "provide" as 4630 core concepts, rather instead allows "consume" or "provide" terms to be used with contractual

4631 obligations and/or interaction rules described by service contracts (see the definition of

4632 the Service Contract class). In its simplest form, outside the context of a formal service contract,

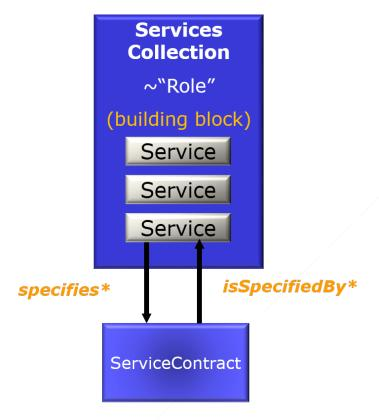
4633 the interaction aspect of consuming and providing services may even be expressed simply by

4634 saying that some element uses (consumes) a service or that some element performs (provides) a

- 4635 service; see the implementation level examples below.
- 4636
- 4637

4037			
4638	Actor Consumes Service Invokes Task		
4639	Figure C.3.2. Actor to Service Map		
4640			
4641	<ul> <li>Provider/Consumer are intersection of actor and service.*</li> </ul>		
4642 4643	<ul> <li>As in all service-oriented approaches, a provider/consumer may use multiple services to support its role.</li> </ul>		
4644	<ul> <li>Provider is domain of provides.</li> </ul>		
4645	• <i>Consumer</i> is domain of <i>consumes</i> .		
4646	<ul> <li>Provides and Consumes are not transient relations.</li> </ul>		
4647	Provides includes Provides at this instant, has Provided, and may in future Provide.		
4648	Consumes is similar.		
4649	* Note, the team discovered these rules, which helped classify the actors:		
4650 4651	<ul> <li>An actor fulfills a business service by invoking an automated service in the context of a role.</li> </ul>		
4652	<ul> <li>Only roles exist in conceptual architecture.</li> </ul>		
4653	<ul> <li>Roles begin their migration to actors in logical architecture.</li> </ul>		
4654	<ul> <li>Only actors exist in implementation architecture.</li> </ul>		
4655			

- 4656 A set of services may be a collection of services organized in a building block. Thus far, the
- 4657 ADWP team has not identified any building blocks other than there may be a relationship
- 4658 between building blocks and super-set service definitions.



#### 27 February, 2014 Deviation from open group isContractFor & hasContract SigP 2.0 - SIGA Architecture Working Party Author: Stephan Ambbary - EnerNex

- 4659
- 4660

Figure C.3.3. Role to Service Map

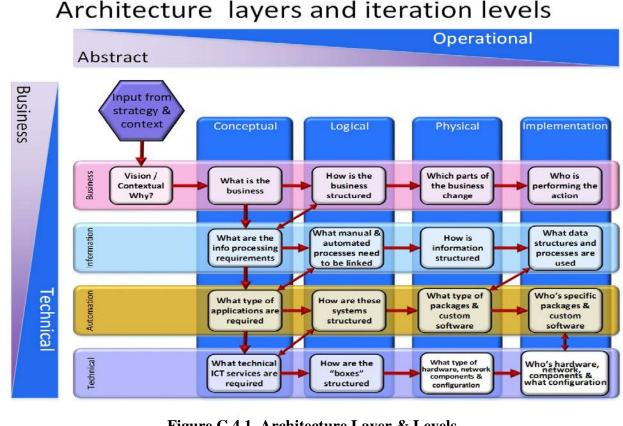
4661

# 4662 **C.4 Architecture Matrix**

The Open Group Architecture Methodology (TOGAF) Architecture Development Methodology 4663 (TOGAF ADM) development cycle¹⁸⁴ (commonly described as a crop circle) defined the entire 4664 4665 lifecycle of the architecture process from vision to maintenance. The intent of defining a reference architecture for smart grid is that only the development phases of the cycle are 4666 relevant. Each organization that deploys an architecture must travel a unique path migrating 4667 4668 legacy organizational structures, manual and automated processes, applications, networks and various automations to participate in new fashions while ensuring hey continue to provide the 4669 legacy service for which they were originally intended. 4670

¹⁸⁴ See <u>http://pubs.opengroup.org/architecture/togaf9-doc/arch/chap05.html</u>

- 4671 TOGAF and other architecture frameworks have a concept of iterations where requirements are
- clarified with increasing detail for each level of architecture. The diagram below (see Fig. C.4.1) 4672
- represents the combination of TOGAF and Zachman architecture principles¹⁸⁵ that is applied to 4673
- 4674 each level of architecture.



4676

Figure C.4.1. Architecture Layer & Levels

4677

4678 Each cell within this matrix is defined by the intersection of business-to-technical orientation 4679 levels and abstract-to- discrete layers. The following sections define these layers and levels.

#### 4680 C.4.1 Business Architecture

4681 Business architecture describes the product and/or service strategy, and the organizational, functional, process, information, and geographic aspects of the business environment. It also 4682

4683 identifies what personnel actually perform a task.

#### 4684 **C.4.2 Information Architecture**

Information architecture defines the structure, organization, flow of information, and protocols. 4685 4686 It is a superset of the ICT concept of data architecture.

¹⁸⁵ Note the use of TOGAF and Zachman does not infer endorsement or preference, as described previously.

### 4687 C.4.3 Automation Architecture

4688 Automation architecture defines what types of automation (applications, sensors, etc.) are 4689 required to support the information management requirements of the enterprise.

#### 4690 C.4.4 Technology Architecture

- 4691 Technology architecture describes the types of ICT needed to support the automation
- 4692 requirements. This includes computer and communications topologies and configurations.

### 4693 C.5 Layers of Abstraction Definitions

4694 These definitions were developed to assist the ADWP team in identifying a level of architecture4695 for an item in the conceptual architecture's actor list.

#### 4696 C.5.1 Contextual/Vision Definition

- 4697 What is the objective of the architecture? Which questions need to be answered for the 4698 stakeholder's perspective (no technology)?
- 4699 Context includes identifying:
- 4700
   Core business units, external communities, governmental bodies, and stakeholders most affected and deriving most value from the work
- Aspirational vision of the capabilities and business value delivered
- The business principles, business goals, and strategic drivers
- 4704 Example: Why this study? Which objectives, what scope, and which constraints?
- 4705
- 4706 C.5.2 Conceptual Definition

4707 Conceptual architecture models the actual business as the owner conceptually thinks the business4708 is, or maybe, wants the business to be. What are the services that are required to satisfy the future4709 needs?

- Conceptual services represent the goals of the stakeholder.
- 4711 What I want to do, which is driven by my mission?
- 4712 What I need to do, which is often driven by my mission?
- 4713
- Conceptual services have a lot of attributes.
- 4715
  4716
  Service levels and other quality attributes (historically called non-functional requirements in engineering).

4717	<ul> <li>Specifications of functionality.</li> </ul>		
4718			
4719	• Simplest questions to find them:		
4720	• What are the essential elements within the scope?		
4721	• Which services do I need to provide to the outside world to fulfill my mission?		
4722	• Which services from the outside do I need to do that?		
4723			
4724	C.5.3 Logical Definition		
4725 4726 4727	Logical architecture models of the "systems" of the business, logical representations of the business that define the logical implementation of the business. How is the architecture (ideally) structured?		
4728 4729			
4730 4731	1 0		
4732	Building blocks are technology-independent services.		
4733	For the construction, criteria are needed to cluster the services into these building blocks.		
4734	C.5.4 Physical Definition		
4735 4736			
4737	What software and processes are necessary?		
4738 4739			
4740	Describes components necessary to implement.		
4741	Is a representation of components of real building blocks an architect will use, such as:		
4742	• A person		
4743	• A process		
4744	• A piece of software and/or		
4745	• A piece of infrastructure		

4747 Provides implementation technical specifications, i.e., the details needed for white box 4748 development process (e.g., RUP), vendor solution, and manual processes (Phase E).

# 4749 C.5.5 Implementation Definition

- 4750 This is where the systems specialize.
- 4751 What software and processes are used to execute?
- 4752 For ICT, these are the vendor offerings or custom-built applications.
- 4753 For organizations, these are the personnel and workflow execution.

# 4754 **C.6 Actor List Evolution**

- 4755 The collected actors represent the largest collection of actors available. The sources of this list
- 4756 include use cases, standards organizations, and other reference architecture activities. Currently,4757 the contributing organizations include:
- NIST Framework Document
- 4759 NISTIR 7628
- 4760 SGIP SGCC
- 4761 IEC 61968
- 4762 IEC 61970
- IEEE P2030 draft 3.0
- SGIP EIS (from PAP10 & 17)
- 4765 EU EG3 (2011/Aug/08)
- 4766 EU M.490 RAWG
- 4767 EU M.490 SP and initial IEC TC8 AHG4
- 4768 EU SG-CG WP1
- ETSO-E Market model
- 4770 NAESB
- National use case repository extracts
- AhG charging
- 4773 IEC SG3

- 4774 GUC
- 4775• DKE Repository
- 4776 SMCG
- 4777 EG3

This list covers a wide range of applicability and is found to be used with varying degrees of
consistency. As a result, an increasing number of actors are created to suit the need at that time
rather than discovering whether a suitable entity is already defined or one exists that may be a
better choice than one constructed for a silo-oriented need.

After the ontology was defined to a sufficient degree to identify the terms crisply, the team began
working through this list. As mentioned in the ongoing efforts of the SGAC, this effort is still
ongoing, with teams in North America and the EU contributing to the effort. The results are not
yet ready for peer review. However, the process of identification is described below:

- 4786
   Semantics should be explicitly documented to reduce ambiguity this is the foundation of the ontology effort.
- 4788
   An actor is considered to be a person, organization, or system that has at least one role that initiates or interacts with activities. Actors may be internal or external to an organization.
- 4791
   A role is the usual or expected function or context in which an actor consumes/provides a service. An actor may play a number of roles.
- At the highest level, a conceptual role represents the goals of the stakeholder (e.g., energy provider). A conceptual role will have many characteristics.
- A logical role or service decomposes/partitions a conceptual role into supporting services or actors. At the logical level, mapping from roles to actors begins; there may not be an actor for every role or service at the logical level.
- There are no physical level roles or conceptual actors.
- A logical actor decomposes/partitions conceptual roles into structural entities.
- A physical actor is an instantiation of a logical actor. A physical actor performs a set of actions which is a physical instantiation of a logical role.
- 4802

# 4803 C.7 Relationships Between Layers of Architecture

4804 Here is a conceptual role, "Clearing and Settling Agent," that shows an automation example:

Entity	Туре	Entity's Architectural Level
Clearing and Settling Agent	Role	Conceptual Level
Market Clearing	Service	Logical Level
Energy Market Clearinghouse	Service	Logical Level
SG Clearing App	Actor	Physical Level
SG Clearing App – V1.31	Actor	Implementation Level

4805

4806 Here is a conceptual role, "Clearing and Settling Agent," that shows a personnel example:

Entity	Туре	Entity's Architectural Level
Clearing and Settling Agent	Role	Conceptual Level
Market Clearing	Service	Logical Level
<b>Energy Market Clearinghouse</b>	Service	Logical Level
Accounting Department	Actor	Physical Level
Joe from Accounting	Actor	Implementation Level

4807

# 4810 Appendix D: SGIP Committees, Domain Expert Working Groups (DEWGs), 4811 and Priority Action Plans (PAPs)

4812

4813 This appendix provides descriptions of various entities within the SGIP.

## 4814 **D.1 Committees**

- 4815 SGIP committees include:
- 4816
   Smart Grid Architecture Committee (SGAC) -- The SGAC is responsible for creating and refining a conceptual reference model and developing a conceptual architectural framework supporting the standards and profiles necessary to implement the vision of the smart grid. Further details on the activities and plans are found in Chapter 5.
- Smart Grid Cybersecurity Committee (SGCC) The primary objective of the SGCC is to assess standards for applicability and interoperability across the domains of the smart grid, rather than to develop a single set of cybersecurity requirements that are applicable to all elements of the smart grid. These standards will be assessed within an overall risk management framework that focuses on cybersecurity within the smart grid. Further details on the SGCC activities and plans can be found in Chapter 6.
- Smart Grid Testing and Certification Committee (SGTCC) -- The SGTCC creates and maintains the necessary documentation and organizational framework for compliance, interoperability, and cybersecurity testing and certification for smart grid standards recommended by SGIP. Further details on the activities and plans are found in Chapter 7.
- Implementation Methods Committee (IMC) -- The IMC identifies, develops, and supports mechanisms and tools for objective standards impact assessment, transition management, and technology transfer in order to assist in deployment of standards-based smart grid devices, systems, and infrastructure. The committee writes reports and guidelines that address these implementation issues.
- 4835

# 4836 **D.2 Domain Expert Working Groups (DEWGs)**

4837 DEWGs provide expertise in specific application areas, as well as a rich understanding of the current and future requirements for smart grid applications. Due to their broad membership and 4838 4839 collaborative process, DEWGs integrate a wide array of stakeholder expertise and interests. 4840 Through their understanding of smart grid applications, DEWGs expose and model the 4841 applications in use cases, cataloged in the IKB. The applications are analyzed against functional and nonfunctional requirements, and against the potential standards that fulfill them. Through 4842 4843 their analyses, DEWGs can allocate functionality to actors, standards, and technologies, and thus 4844 support the fulfillment of smart grid applications. By this means, the DEWGs can discover the

4845 gaps and overlaps of standards for the smart grid, as well as identify which technologies best fit4846 the requirements necessary for carrying out the applications.

- 4847 The results of these analyses are the identification of the following:
- Smart grid standards and the nature of their fit to the applications
- Additional PAPs that are needed to address the gaps and overlaps
- High-priority use cases that merit detailed analysis and development
- 4851 The DEWGs as of October 2013 include:

4852 Transmission and Distribution (T&D) – This DEWG works to enhance reliability and • improve resilience to grid instabilities and disturbances. It also works to improve power 4853 quality to meet customer needs and efficiency, and to enable ready access for distributed 4854 generators to the grid. Activities in the past several years include creating a list of phasor 4855 4856 data concentrator requirements; conducting the initial discussions to determine if efforts related to electromagnetic interference should be a PAP or a Working Group, and 4857 recommending to the Governing Board that an Electromagnetic Interoperability Issues 4858 4859 (EMII) Working Group be established; creating a white paper on weather-related standards; and providing technical comments to NIST on the Guiding Principles for 4860 4861 Identifying Standards for Implementation from Release 1.0.

4862 Home-to-Grid (H2G) – This DEWG is investigating communications between utilities and home devices to facilitate demand response programs that implement energy 4863 management. The DEWG has agreed on a set of goals and has written white papers for 4864 the four target segments: government, electric industry, consumers, and residential 4865 product manufacturers. The DEWG has produced six white papers: "Requirements"; 4866 "The Key Starting Point for a Business-Level Roadmap to Achieve Interoperable 4867 Networks, Systems, Devices in the Smart Grid"; "Privacy of Consumer Information in 4868 the Electric Power Industry"; "Free Market Choice for Appliance Physical Layer 4869 Communications"; "Appliance Socket Interface"; and "Electromagnetic Compatibility 4870 4871 Issues for Home-to-Grid Devices101."

4872 Building-to-Grid (B2G) – This DEWG represents the interests and needs of building 4873 consumers. It envisions conditions that enable commercial buildings to participate in 4874 energy markets and perform effective energy conservation and management. The DEWG is responsible for identifying interoperability issues relevant to the building customer and 4875 4876 providing direction on how to address those issues. The B2G DEWG has examined use cases for weather data exchange and proposed an approach for standard weather data 4877 exchange, and it has participated in the formation and further development of the concept 4878 of the Energy Services Interface (ESI) and definition of the customer interface. The 4879 DEWG has also explored energy management beyond electricity (e.g., combined heat 4880 and power [CHP], district energy, thermal storage, etc.). 4881

 4882
 4883
 4883
 4884
 bistributed Renewables, Generators, and Storage (DRGS) – This DEWG provides a forum to identify standards and interoperability issues and gaps related to smart grid integration of distributed renewable/clean energy generators and electric storage, and to

- initiate PAPs and task groups to address identified issues and gaps. Significant technical
  challenges exist in this area, and resolution of these issues and gaps is essential to enable
  high penetrations of distributed renewable/clean generator and storage devices while also
  enhancing rather than degrading grid stability, resiliency, power quality, and safety.
- 4889 Industry-to-Grid (I2G) – This DEWG identifies business and policy objectives and 4890 requisite interactions for industrial customers of the electric grid, and it also identifies 4891 standard services and interfaces needed for interoperability (e.g., syntax and semantics of 4892 information transfer, service interface protocols) for these customers. This DEWG is 4893 preparing a transition strategy for future energy transfers between industrial facilities and the electric grid, in various manifestations, to meet fluctuating demand at predictable 4894 quality and price. This should be accomplished while acknowledging variable supplier 4895 delivery capability and regulatory requirements, and while optimizing energy 4896 conservation. This DEWG developed a presentation on the Organization for the 4897 4898 Advancement of Structured Information Systems (OASIS) Energy Interoperation 4899 Technical Committee (EITC), which defines the interaction between the smart grid and 4900 smart facilities.
- Vehicle-to-Grid (V2G) This DEWG identifies the service interfaces and standards 4901 needed (e.g., syntax and semantics of information transfer, service interface protocols, 4902 4903 cross-cutting issues, business- and policy-level issues) to create the infrastructure to make 4904 plug-in electric vehicles (PEV) a reality. This DEWG defines business objectives and 4905 prioritizes corresponding PEV-grid interactions (discharging as well as charging) that can occur at different locations under one billing account. The goal for this DEWG is to 4906 ensure that the basic infrastructure will be implemented in time to support one million 4907 PEVs by 2015. 4908
- 4909 Business and Policy (BnP) – This DEWG assists business decision makers and • 4910 legislative/regulatory policymakers in implementing smart grid policies relevant to 4911 interoperability by providing a structured approach that may be used by state and federal policymakers and by trade organizations to implement smart grid policies, and helps to 4912 clearly define the interoperability implications and benefits of smart grid policy. This 4913 4914 DEWG serves as an educational resource and develops tools and supporting materials. BnP DEWG meetings include discussions with federal and state regulators, including 4915 members of the National Association of Regulatory Utility Commissioners (NARUC). 4916
- 4917

### 4918 **D.3 Priority Action Plans (PAPs)**

PAPs are a key activity of the SGIP. They arise from the analysis of the applicability of
standards to smart grid use cases and are targeted to resolve specific critical issues. PAPs are
created only when the SGIP determines there is a need for interoperability coordination on some
urgent issue.

- 4923 Specifically, a PAP addresses one of the following situations:
- 4924
   A gap exists, where a standard or standard extension is needed. An example of such a needed standard is the need for meter image-download requirements.
- An overlap exists, where two complementary standards address some information that is in common but different for the same scope of an application. An example of this is metering information, where the Common Information Model (CIM), 61850, the American National Standards Institute (ANSI) C12.19, Smart Energy Profile (SEP) 1.0, and SEP 2.0 all have non-equivalent methods of representing revenue meter readings.
- 4932 PAP activities include coordinating with the relevant SDOs and SSOs to get standards
- 4933 developed, revised, or harmonized. Once the standards are completed and reviewed through the
- 4934 SGIP Catalog of Standards (CoS) process, the output of the PAP is a recommendation to the
- 4935 SGIP for consideration for the CoS along with the associated CoS review documentation.
- 4936 PAPs are created when the SGIP BOD receives proposals from SGIP members, working groups,
- 4937 committees, or other interested parties who have identified issues with interoperability standards,
- 4938 such as a gap or overlap among standards. The SGIP BOD approves the PAP proposal, and
- 4939 experts in relevant SDOs and SSOs are brought together to create the PAP working group
- 4940 management team. The PAPs themselves are executed within the scopes of participating SDOs,
- 4941 SSOs, and users groups that sign up for tasks that implement the plans.
- The SGIP also offers guidance to the PAP team to move difficult discussions toward resolution. Although PAPs and SDOs work together closely, there may be times when the SDOs and PAPs disagree based on their constituent viewpoints. Specific PAP tasks may diverge from the original intent of the PAP due to the SDOs' natural, and correct, orientation towards their own specific goals and needs. The PAPs, on the other hand, arise from the broader stakeholder involvement in the smart grid problem space, and the goals identified for a PAP reflect this broader scope. In these cases, the parties are brought together for further discussion and mutual understanding.
- +)+0 these eases, the parties are brought together for further discussion and mutual understanding.
- 4949 To date, there have been 23 PAPs¹⁸⁶ established. The most recent PAP (PAP22: Electric Vehicle
- 4950 Sub-Metering) is the first PAP to be established under the governance of the industry-led SGIP.
- 4951 Of the 23 PAPs that have been established, 12 PAPs are active, and 11 PAPs have completed
- 4952 their work:

¹⁸⁶ Because one of the PAPs was designated as PAP 0, the most recently established PAP is the 23rd PAP, but its designation is PAP 22.

4953	Active Priority Action Plans:
4954	• PAP 02 Wireless Communications for the Smart Grid
4955	PAP 07 Electric Storage Interconnection Guidelines
4956	• PAP 08 CIM for Distribution Grid Management
4957	• PAP 09 Standard DR and DER Signals
4958	• PAP 12 Mapping IEEE 1815 (DNP3) to IEC 61850 Objects
4959 4960	• PAP 15 Harmonize Power Line Carrier Standards for Appliance Communications in the Home
4961	PAP 16 Wind Plant Communications
4962	PAP 17 Facility Smart Grid Information Standard
4963	PAP 19 Wholesale Demand Response (DR) Communication Protocol
4964	PAP 20 Green Button ESPI Evolution
4965	• PAP 21 Weather Information
4966	PAP 22 Electric Vehicle Sub-Metering
4967	Completed Priority Action Plans (see Table D-1):
4968	• PAP 00 Meter Upgradeability Standard
4969	• PAP 01 Role of IP in the Smart Grid
4970	PAP 03 Common Price Communication Model
4971	PAP 04 Common Schedule Communication Mechanism
4972	PAP 05 Standard Meter Data Profiles
4973	PAP 06 Common Semantic Model for Meter Data Tables
4974	PAP 10 Standard Energy Usage Information
4975	PAP 11 Common Object Models for Electric Transportation
4976 4977	• PAP 13 Harmonization of IEEE C37.118 with IEC 61850 and Precision Time Synchronization
4978	• PAP 14 Transmission and Distribution Power Systems Model Mapping
4979	• PAP 18 SEP 1.x to SEP 2 Transition and Coexistence
4980	
4981	

PAP Project	Standards Products		
Meter Upgradeability Standard	•NEMA SG-AMI 1-2009: Requirements for Smart Meter Upgradeability		
Role of IP in Smart Grid	•IETF RFC6272: Internet Protocols for the Smart Grid		
Common Specification for Price and Product Definition	•OASIS EMIX: Energy Market Information eXchange		
Common Schedule Communication Mechanism for Energy Transactions	•OASIS WS-Calendar: Web Services Calendar		
Standard Meter Data Profiles	•AEIC Metering Guidelines V2.1		
Translate ANSI C12.19 to and from a Common Semantic Model	•White Paper: Mapping of ANSI C12.19 End Device Tables to UML model		
Standard DR and DER Signals	•OpenADR 2.0 Profile A •SEP 2.0		
Standard Energy Usage Information	•NAESB REQ 18/WEQ 19: PAP10 Energy Usage Information		
Common Object Models for Electric Transportation	<ul> <li>•SAE J1772: Electrical Connector between PEV and EVSE</li> <li>•SAE J2836/1-3: Use Cases for PEV Interactions</li> <li>•SAE J2847/1-3: Communications for PEV Interactions</li> </ul>		
Harmonization of IEEE C37.118 with IEC 61850 and Precision Time Synchronization	<ul> <li>•IEEE C37.238-2011: IEEE Standard Profile for Use of IEEE 1588 Precision Time Protocol</li> <li>•IEC 61850-90-5: Use of IEC 61850 to Transmit Synchrophasor Information per IEEE C37.118</li> </ul>		
Transmission & Distribution Power Systems Model Mapping	•IEEE C37.239 COMFEDE •Relay Settings Guideline		
Harmonize Power Line Carrier Standards for Appliance Communications in the Home	•NISTIR 7862 •IEEE 1901-2010 •ITU-T G.9960		

# 4982Table D-1Completed Priority Action Plans (PAPs) as of October, 2013.

•ITU-T G.9972
•ITU-T G.9961
•ITU-T G.9955
•ITU-T G.9956
•SGIP 2011-0008_1: SEP 1.x to SEP 2.0 Transition and Coexistence White Paper
<ul> <li>OpenADR 2.0 Profile B</li> <li>Proposed Wholesale Demand Response Communication Protocol (WDRCP) extensions for the IEC Common Information Model</li> </ul>

4988 The scope, output, and status of each of the 23 PAPs—as of October 2013—are summarized

4989 below in Table D-2.

#	Priority Action Plan	Comments
0	Meter Upgradeability Standard <u>http://collaborate.nist.gov/twiki-</u> <u>sggrid/bin/view/SmartGrid/PAP00MeterUpg</u> <u>radability</u>	<ul> <li>Scope: PAP00 defined requirements including secure local and remote upgrades of smart meters.</li> <li>Output: National Electrical Manufacturers Association (NEMA) Meter Upgradeability Standard SG-Advanced Metering Infrastructure (AMI) 1-2009.</li> <li>Date: Completed 2009.</li> </ul>
1	Role of IP in the Smart Grid         http://collaborate.nist.gov/twiki-sggrid/bin/view/SmartGrid/PAP01InternetPr         ofile	<ul> <li>Scope: For interoperable networks it is important to study the suitability of Internet networking technologies for Smart Grid applications. PAP01's work area investigates the capabilities of protocols and technologies in the Internet Protocol Suite by working with key SSO committees to determine the characteristics of each protocol for Smart Grid application areas and types.</li> <li>Output: This PAP's work culminated in publication of a Request for Comment (RFC) cataloguing a core Internet Protocol Suite for IP-based Smart Grid and its acceptance by the SGIPGB in December 2010 as a Smart Grid standard.</li> <li>Date: Completed 2010.</li> </ul>

# 4990 Table D-2. There are 23 PAPs as of October 2013¹⁸⁷ (including PAP 0).

¹⁸⁷ Due to the dynamic nature of the PAP process, a snapshot in time (such as that provided here as of October 2013) will quickly be out of date. The most up-to-date information about the status of each PAP can be found on the NIST Smart Grid Collaboration Site (<u>http://collaborate.nist.gov/twiki-sggrid/bin/view/SmartGrid/PriorityActionPlans</u>) and the SGIP site (<u>http://sgip.org</u>)

#	Priority Action Plan	Comments
2	Wireless Communications for the Smart Grid <u>http://collaborate.nist.gov/twiki-</u> sggrid/bin/view/SmartGrid/PAP02Wireless	Scope: This PAP's work area investigates and evaluates existing and emerging standards-based physical media for wireless communications. The approach is to work with the appropriate SDOs to determine the communication requirements of Smart Grid applications and how well they can be supported by wireless technologies. Results are used to assess the appropriateness of wireless communications technologies for meeting Smart Grid applications.
		Output: PAP02 compiled Smart Grid communication requirements and a catalog for wireless standards and their characterizations. The PAP developed an evaluation methodology published in "Guidelines for Assessing Wireless Communications for Smart Grid Applications, Version 1.0" in July 2011. A second version of the document has been approved by the PAP and is expected to be published in late 2013 or early 2014 Date: Active.
3	Common Price Communication Model http://collaborate.nist.gov/twiki-sggrid/bin/view/SmartGrid/PAP03PriceProduct	Scope: Coordination of energy supply and demand requires a common understanding of supply and demand. A simple quotation of price, quantity, and characteristics in a consistent way across markets enables new markets and integration of distributed energy resources. Price and product definition are key to transparent market accounting. Better communication of actionable energy prices facilitates effective dynamic pricing and is necessary for net-zero-energy buildings, supply- demand integration, and other efficiency and sustainability initiatives. Common, up- to-the-moment pricing information is also an enabler of local generation and storage of energy, such as electric-charging and thermal-storage technologies for homes

#	Priority Action Plan	Comments
		and buildings. PAP03 builds on existing work in financial energy markets and existing demand response programs to integrate with schedule and interval specifications under development. This PAP overlaps with others that include price and product information (4, 6, 8, 9, 10, and 11).
		Outputs: OASIS Energy Market Information Exchange (EMIX) standard was added to the SGIP Catalog of Standards in 2011 (See <u>http://collaborate.nist.gov/twiki-</u> <u>sggrid/bin/view/SmartGrid/SGIPCosSIFO</u> <u>ASISEMIX</u> ). ZigBee Smart Energy 2.0 was completed in April 2013.
		Date: Completed 2012.
4	Common Schedule Communication Mechanism <u>http://collaborate.nist.gov/twiki-</u> sggrid/bin/view/SmartGrid/PAP04Schedules	Scope: Under this plan, NIST and collaborators will develop a standard for how schedule and event information is passed between and within services. The output will be a specification that can then be incorporated into price, demand- response, and other specifications.
		This Project Plan was developed in conjunction with PAP03 (Develop Common Specification for Price and Product Definition). Participants include, but are not limited to, International Electrotechnical Commission (IEC), North American Energy Standards Board (NAESB), other OASIS Technical Committees, and ZigBee Smart Energy Profile.
		Outputs: A common standard for transmitting calendaring information will enable the coordination necessary to improve energy efficiency and overall performance. The Calendar Consortium completed its current work in 2011 on eXtensible Markup Language (XML)

serialization of iCalendar into a Web-service: component (OASIS Web Services: (WS)-Calendar). WS-Calendar addet to the SGIP Catalog of Standards (see http://collaborate.nist.gov/twiki-segrid/bin/view/SmartGrid/SGIPCosSIFO         ASISW SCalendar )       Date: Completed 2011.         5       Standard Meter Data Profiles         http://collaborate.nist.gov/twiki-segrid/bin/view/SmartGrid/SGIPCosSIFO         segrid/bin/view/SmartGrid/PAP05MeterProf         iles         5         Standard Meter Data Profiles         segrid/bin/view/SmartGrid/PAP05MeterProf         iles         5         Standard Meter Data Profiles         segrid/bin/view/SmartGrid/PAP05MeterProf         iles         5         Standard Meter Data Profiles         secred 10:ent may require local access to meter data, and these data may be on the same order of complexity as the meter         iself.Stuch potential clients might range from thermostats to building automation systems. Other potential clients will exit inside and outside of the customers' premises. Meter interface will reach across various domains including Operations (e.g., Customer Energy Management System (EMS) and Submeter), and Distribution (e.g., Workforce Tool and Field Devices).         7       The ANSI C12.19 standard contains an extensive set of end device (e.g., meter) data tables. This large set of tables makes it time-consuming for utilities (and other service providers) to understand the standard and specify the proper tables for specific applications. The ob	#	Priority Action Plan	Comments
http://collaborate.nist.gov/twiki- sggrid/bin/view/SmartGrid/PAP05MeterProfseveral clients may require local access to meter data, and these data may be on the same order of complexity as the meter itself. Such potential clients might range from thermostats to building automation systems. Other potential clients will exist inside and outside of the customers' premises. Meter interface will reach across various domains including Operations (e.g., Metering System), Customer (e.g., Customer Energy Management System (EMS) and Submeter), and Distribution (e.g., Workforce Tool and Field Devices).The ANSI C12.19 standard contains an extensive set of end device (e.g., meter) data tables. This large set of tables makes it time-consuming for utilities (and other service providers) to understand the standard and specify the proper tables for specific applications. The objective of this Priority Action Plan is to develop a smaller set of data tables that will meet the needs of most utilities and simplify the meter procurement process.Outputs: Minimize variation and maximize interoperability of application services and behaviors within ANSI C12.18-2006, ANSI C12.29-2008.			service component (OASIS Web Services- (WS)-Calendar). WS-Calendar added to the SGIP Catalog of Standards (see <u>http://collaborate.nist.gov/twiki-</u> <u>sggrid/bin/view/SmartGrid/SGIPCosSIFO</u> <u>ASISWSCalendar</u> )
Date: Completed 2012.	5	http://collaborate.nist.gov/twiki- sggrid/bin/view/SmartGrid/PAP05MeterProf	several clients may require local access to meter data, and these data may be on the same order of complexity as the meter itself. Such potential clients might range from thermostats to building automation systems. Other potential clients will exist inside and outside of the customers' premises. Meter interface will reach across various domains including Operations (e.g., Metering System), Customer (e.g., Customer Energy Management System (EMS) and Submeter), and Distribution (e.g., Workforce Tool and Field Devices). The ANSI C12.19 standard contains an extensive set of end device (e.g., meter) data tables. This large set of tables makes it time-consuming for utilities (and other service providers) to understand the standard and specify the proper tables for specific applications. The objective of this Priority Action Plan is to develop a smaller set of data tables that will meet the needs of most utilities and simplify the meter procurement process. Outputs: Minimize variation and maximize interoperability of application services and behaviors within ANSI C12.18-2006, ANSI C12.19-2008, ANSI C12.21-2006,

#	Priority Action Plan	Comments
6	Common Semantic Model for Meter Data Tables <u>http://collaborate.nist.gov/twiki-sggrid/bin/view/SmartGrid/PAP06Meter</u>	Scope: There are currently several "meter models" in standard existence. These include ANSI C12.19, Device Language Message Specification (DLMS)/ Companion Specification for Energy Metering (COSEM)/IEC 62056, IEC 61968 CIM, and IEC 61850. As the smart grid requires interoperation between meters and many other applications and services, the existence of unique forms of data representation pertinent to a single actor is problematic, requiring complex gateways to translate this representation into alternate formats for information sharing.
		PAP06 works with industry stakeholders to translate the ANSI C12.19 End Device (meter) data model to and from a common form that will allow the semantics of this and End Device models in other standards to be more readily harmonized. The objective is to allow the lossless translation from the common form to the various syntactic representations prevalent in each domain. Details will include the representation of the Decade/Table/Element model. PAP06 develops an exact and reusable representation of the ANSI C12.19 data model in the presentation form of Unified Markup Language (UML).
		Expected Outputs: A side-by-side comparison of the ANSI C12.19 UML model and the IEC 61968-9 UML model to illustrate gaps and overlaps. White paper published, "PAP06 UML Meta Model and EDL White Paper." Date: Completed 2012.
7	Energy Storage Interconnection Guidelines <u>http://collaborate.nist.gov/twiki-</u> <u>sggrid/bin/view/SmartGrid/PAP07Storage</u>	Scope: Energy storage is expected to play an increasingly important role in the evolution of the power grid, particularly to accommodate increasing penetration of

#	Priority Action Plan	Comments
		intermittent renewable energy resources and to improve electrical power system (EPS) performance. Coordinated, consistent, electrical interconnection standards; communication standards; and implementation guidelines are required for energy storage devices (ES), power- electronics-connected distributed energy resources (DER), hybrid generation- storage systems (ES-DER), and the ES- DER aspects of plug-in electric vehicles (PEV).
		A broad set of stakeholders and SDOs are needed to address this coordination and evolution in order to update or augment the IEEE 1547 electrical interconnection standards series as appropriate to accommodate Smart Grid requirements and to extend the ES-DER object models in IEC 61850-7-420 as needed. Coordination with Underwriters Laboratories (UL), Society for Automotive Engineers (SAE), National Electrical Code-(NEC-) National Fire Protection Association (NFPA)70, and Canadian Standards Association (CSA) will be required to ensure safe and reliable implementation. This effort will need to address residential, commercial, and industrial applications at the grid distribution level and utility/Regional Transmission Operator (RTO) applications at the grid transmission level.
		Expected Outputs: IEEE 1547.8, IEC 61850-7-420.
		Date: Active.
8	CIM for Distribution Grid Management <u>http://collaborate.nist.gov/twiki-</u> <u>sggrid/bin/view/SmartGrid/PAP08DistrObj</u> <u>Multispeak</u>	Scope: Standards are urgently needed to enable the rapid integration of wind, solar, and other renewable resources, and to achieve greater reliability and immunity to grid instabilities resulting from their wide- scale deployment, which is radically

#	Priority Action Plan	Comments
		changing how the power system must operate. The use of standardized object models, such as the CIM and 61850, will support the interoperability of information exchanges that is critically needed to ensure a more reliable and efficient grid.
		PAP08 will coordinate with: PAPs 3, 4, 9, or 10 on any use cases involving Demand Response (DR), pricing signals, and other customer interactions; PAP07 on any use cases involving energy storage and Distributed Energy Resources (DER); PAP11 on any use cases involving PEVs; PAP14 on any use cases involving "CIM wires models" or transmission-related interactions; and CSWG on security efforts.
		Expected Outputs: IEC 61968, IEC 61970, and IEC 61850.
		Date: Active.
9	Standard DR and DER Signals <u>http://collaborate.nist.gov/twiki-</u> <u>sggrid/bin/view/SmartGrid/PAP09DRDER</u>	Scope: Demand Response communications cover interactions between wholesale markets and retail utilities and aggregators, as well as between these entities and the end-load customers who reduce demand in response to grid reliability or price signals. While the value of DR is generally well understood, the interaction patterns, semantics, and information conveyed vary. Defining consistent signal semantics for DR will make the information conveyed more consistent across Smart Grid domains.
		Outputs: OASIS Energy Interoperation standard version 1.0, ZigBee Smart Energy 2.0 was completed in April 2013.
		Date: Active.
10	Standard Energy Usage Information	Scope: This action plan led to data standards to exchange detailed information

#	Priority Action Plan	Comments
	http://collaborate.nist.gov/twiki- sggrid/bin/view/SmartGrid/PAP10EnergyUs agetoEMS	about energy usage in a timely manner. The first goal was agreement on the core information set to enable integration of usage information throughout facility decision processes. Customers and customer-authorized third-party service providers will use these standards to access energy usage information from the Smart Grid and meter, enabling them to make better decisions about energy use and conservation. Consumers and premises- based systems will use these standards to provide real-time feedback on present and projected performance. Using the Smart Grid infrastructure, this information will be shared with the facility: a home, building, or industrial installation. Two-way flows of usage information will improve collaboration and energy efficiency.
		Outputs: Implementation of a plan to expedite harmonized standards development and adoption: OASIS, IEC61970/61968, IEC61850, ANSI C12.19/22, PAP17/ American Society of Heating, Refrigerating and Air Conditioning Engineers (ASHRAE) SPC201, and ZigBee Smart Energy Profile (SEP) 2.0. NAESB REQ18/WEQ19: Energy Usage Information was added to the Catalog of Standards, http://collaborate.nist.gov/twiki- sggrid/bin/view/SmartGrid/SGIPCosSIFN AESBREQ18WEQ19.
		Date: Completed 2012.
11	Common Object Models for Electric Transportation <u>http://collaborate.nist.gov/twiki-</u> <u>sggrid/bin/view/SmartGrid/PAP11PEV</u>	Scope: PAP11 ensures that the grid can support the massive charging of cars and help to popularize the adoption of PEVs. Standards will optimize charging capabilities and vendor innovation, allowing for more creative engineering and automobile amenities. This PAP also supports energy storage integration with

#	Priority Action Plan	Comments
		the distribution grid as addressed by PAP07.
		Outputs: SAE J1772, SAE J2836/1, and SAE J2847/1. All have now been completed and approved (See <u>http://collaborate.nist.gov/twiki-</u> <u>sggrid/bin/view/SmartGrid/SGIPCosSIFS</u> <u>AEJ1772</u> (SAE J1772), http://collaborate.nist.gov/twiki- sggrid/bin/view/SmartGrid/SGIPCosSIFS AEJ283613 (SAE J2836/1), and http://collaborate.nist.gov/twiki- sggrid/bin/view/SmartGrid/SGIPCosSIFS AEJ284713 (SAE 2847-1). Date: Completed 2011.
12	Mapping IEEE 1815 (DNP3) to IEC 61850 Objects <u>http://collaborate.nist.gov/twiki-sggrid/bin/view/SmartGrid/PAP12DNP3618</u> 50	Scope: This action plan focuses on developing the means to enable transport of select Smart Grid data and related services over legacy Distributed Network Protocol (DNP) 3 networks. This will be accomplished, in part, by defining a method to map the exchange of certain data types and services between DNP3 and the newer IEC 61850 Standard for Communication Networks and Systems in Substations. This is to be published as IEC 61850-80-2, Standard for Exchanging Information between Networks Implementing IEC 61850 and IEEE Standard 1815 (DNP3).
		DNP3 was adopted by IEEE as Standard 1815 in 2010. IEEE is now developing Standard 1815.1 which includes upgraded security.
		Expected Outputs: IEEE 1815 was approved and placed on the Catalog of Standards in 2011 (See <u>http://collaborate.nist.gov/twiki-</u> <u>sggrid/bin/view/SmartGrid/SGIPCosSIFIE</u> <u>EE18152010</u> ). IEC 61850-80-2, IEEE

#	Priority Action Plan	Comments
		1815.1 will follow.
		Date: Active.
13	Harmonization of IEEE C37.118 with IEC 61850 and Precision Time Synchronization http://collaborate.nist.gov/twiki- sggrid/bin/view/SmartGrid/PAP1361850C27 118HarmSynch	Scope: The current primary standard for the communication of phasor measurement unit (PMU) and phasor data concentrator (PDC) data and information is the IEEE Standard C37.118, which was published in 2005. This standard also includes requirements for the measurement and determination of phasor values. IEC 61850 is seen as a key standard for all substation and field equipment operating under both real-time and non-real time applications. The use of IEC 61850 for wide-area communication is already discussed in IEC 61850-90-1 (Draft Technical Report) in the context of communication between substations. It appears possible to use a similar approach for the transmission of PMU and PDC data, but the capability needs to be formally defined in IEC 61850. This action plan seeks to assist and accelerate the integration of standards that can impact phasor measurement and applications depending on PMU- and PDC- based data and information. Outputs: IEEE C37.118.1, IEEE C37.118.2 (updated version), IEC 61850-90-5, and IEEE C37.238. IEEE C37.238 approved and placed on the Catalog of Standards in 2011 (see http://collaborate.nist.gov/twiki- sggrid/bin/view/SmartGrid/SGIPCosSIFIE <u>EEC372382011</u> ). IEC 61850-90-5 approved and placed on the Catalog of Standards in 2012 (see http://collaborate.nist.gov/twiki- sggrid/bin/view/SmartGrid/SGIPCosSIFIE <u>EEC37.118.1</u> and IEEE C27.118.2 will follow. Date: Completed 2012.

#	Priority Action Plan	Comments
14	Transmission and Distribution Power Systems Model Mapping http://collaborate.nist.gov/twiki- sggrid/bin/view/SmartGrid/PAP14TDModel §	Scope: PAP14's work defines strategies for integrating standards across different environments to support different real-time and back-office applications. Strategies call for defining key applications and evaluating the available standards for meeting the requirements of such applications. Modeling of the electric power system, multifunctional Intelligent Electronic Devices (IEDs), and definition of standard methods for reporting events and exchanging relay settings will meet the requirements for improvements of the efficiency of many protection, control, engineering, commissioning, and analysis tasks. Field equipment can supply the raw data for objects and measured parameters used across the enterprise based on the standard models and file formats defined. Outputs: updates to IEC 61850, IEC 61970, IEC 61968, IEEE C37.239, IEEE C37.237, and MultiSpeak v1-v4. The IEEE C37.239 (COMFEDE) Standard has been approved for the SGIP Catalog of Standards (see http://collaborate.nist.gov/twiki- sggrid/bin/view/SmartGrid/SGIPCosSIFIE EEC372392010). Date: Completed 2013.
15	Harmonize Power Line Carrier Standards for Appliance Communications in the Home <u>http://collaborate.nist.gov/twiki-</u> sggrid/bin/view/SmartGrid/PAP15PLCForL owBitRates	<ul> <li>Scope: The goal of this PAP is to enable the development of an interoperable profile containing common features for home appliance applications where the resulting implementation of this profile leads to interoperable products.</li> <li>Expected Outputs: Updates to relevant standards including ITU G.Hn (G.9960, G.9961, G.9972), IEEE P1901 (HomePlug TM, High Definition Power Line Communication (HD-PLCTM), and Inter- System Protocol (ISP)), and ANSI/</li> </ul>

#	Priority Action Plan	Comments
		Consumer Electronics Association (CEA) 709.2 (Lonworks TM ).
		Date: Active.
16	Wind Plant Communications <a href="http://collaborate.nist.gov/twiki-sggrid/bin/view/SmartGrid/PAP16WindPlan">http://collaborate.nist.gov/twiki-sggrid/bin/view/SmartGrid/PAP16WindPlan</a>	Scope: The goal of PAP16 is development of a wind power plant communications standard.
	tCommunications	Expected Output: IEC 61400-25, Wind Plant Communications, based on IEC 61850.
		Date: Active.
17	Facility Smart Grid Information Standard http://collaborate.nist.gov/twiki- sggrid/bin/view/SmartGrid/PAP17FacilityS martGridInformationStandard	Scope: This priority action plan will lead to development of a data model standard to enable energy-consuming devices and control systems in the customer premises to manage electrical loads and generation sources in response to communication with the Smart Grid.
		It will be possible to communicate information about those electrical loads to utilities, other electrical service providers, and market operators.
		This PAP will leverage the parallel PAP10 effort and other related activities and models, such as IEC CIM, SEP 2.0, IEC 61850.7-420, and PAPs 3, 4, and 9.
		Expected Output: Development of an ANSI-approved Facility Smart Grid Information Standard that is independent of the communication protocol used to implement it.
		Date: Active.
18	SEP 1.x to SEP 2 Transition and Coexistence	Scope: This action plan focuses on developing specific requirements to allow the coexistence of SEP 1.x and 2.0 and to support the migration of 1.x implementations to 2.0. Because it is a
	http://collaborate.nist.gov/twiki-	deployment-specific issue, the PAP will

#	Priority Action Plan	Comments
	sggrid/bin/view/SmartGrid/PAP18SEP1To2 TransitionAndCoexistence	not address whether new deployments should be 1.x or 2.0. The effort assumes 1.x in the field as the starting point and assumes that the meters themselves are capable of running SEP 1.x or 2.0 via remote firmware upgrade.
		Output: The PAP has produced a white paper summarizing the key issues with migration and making specific recommendations and a requirements document to be submitted to the ZigBee Alliance for consideration in developing the technology-specific recommendations, solutions, and any required changes to the SEP 2.0 specifications themselves. (See <u>http://collaborate.nist.gov/twiki-</u> <u>sggrid/bin/view/SmartGrid/PAP18SEP1To</u> <u>2TransitionAndCoexistence</u> ).
		Date: Completed 2011.
19	Wholesale Demand Response (DR) Communication Protocol <u>http://collaborate.nist.gov/twiki-</u> <u>sggrid/bin/view/SmartGrid/PAP19Wholesale</u> <u>DR</u>	Scope: The purpose of this work is to build an information model for wholesale demand response communications based on the International Electrotechnical Commission (IEC) Common Information Model (CIM), profiles from which may be mapped to other relevant profiles such as OpenADR 2.0b and MultiSpeak.
		Output: This PAP will establish a common wholesale market (ISO/RTO) to market participant Demand Response interface profile(s) (based on standards such as CIM) to support pricing or grid condition communications with minimal translation of semantics as information flows from market participants to consumers in cascade.
		Date: Active.

#	Priority Action Plan	Comments
20	Green Button ESPI Evolution <u>http://collaborate.nist.gov/twiki-</u> <u>sggrid/bin/view/SmartGrid/GreenButtonESP</u> <u>IEvolution</u>	Scope: Green Button Challenge is one step towards realizing the common-sense idea that consumers should have access to their own energy usage information in a downloadable, easy-to-use electronic format, offered by their utility or retail energy service provider.
		Green Button is based on the SGIP shepherded standards for Energy Usage Information (EUI) that was part of PAP10 including NAESB REQ18/WEQ19 and later NAESB REQ21 (Energy Service Provider Interface (ESPI). This Priority Action Plan follows the evolution of the Green Button and ESPI fostering the requirements for and establishment of standards evolution, testing and certification specifications, and sample or reference implementations and test harnesses. Collectively, these actions will support a robust and rapid penetration of interoperable goods and services in support of exchange of EUI. Expected output: The PAP will produce a set of deliverables to support the growing support for a critical standard of the smart grid - the ubiquitous availability of Energy Usage Information, and, a marketplace of
		sources and uses of that data. Date: Active.
21	Weather Information	Scope: This PAP will coordinate development of Use Cases with inputs from a wide range of industries including Renewable/DER, distribution utilities, ISO/RTO markets, and forecasters. It will produce a set of information requirements designed to facilitate the harmonization of information models and exchange models to be used in smart grid applications.
		Expected output: Harmonized standards for bi-directional exchange of weather

#	Priority Action Plan	Comments
		<ul> <li>information that are produced in WMO, IEC, &amp; ASHRAE and other identified SSOs. This will enable a robust ecosystem for weather exchange between government, energy industry, and building management industry.</li> <li>Date: Active.</li> </ul>
22	EV Fueling Submetering Requirements http://www.sgip.org/pap-22-ev-fueling- submetering- requirements/#sthash.NVaqy1jW.dpbs	<ul> <li>Scope: This PAP will compile the core requirements for sub metering as they apply to form factor, accuracy, performance, security, data format, and certification for embedded, portable and stationary applications. These requirements will be coordinated with the SDOs to develop appropriate standards and specifications for the development of next-generation sub meters. Any new standards developed based on these requirements will be vetted for suitability by the PAP</li> <li>Working Group through a comprehensive requirements compliance analysis. The PAP will establish and administer a coordinated collaborative teaming of the cognizant SDOs, and industry stakeholder representatives and organizations. The primary focus of this effort is to define the requirements, identify gaps and coordinate with the SDOs to develop standards for sub metering of EV electricity fuel consumption. Though submetering requirements are common to many enduses, there is an immediate need to address EV specific requirements.</li> </ul>

# 4992 **D.4 Additional SGIP Working Groups**

4993 In addition to the DEWGs, there are other working groups established to examine issues in

4994 particular areas and, if appropriate, recommend the creation of new PAPs. These working groups4995 are described below.

- 4996 Electromagnetic Interoperability Issues (EMII) This working group investigates strategies
- 4997 for enhancing the immunity of smart grid devices and systems to the detrimental effects of
- 4998 natural and man-made electromagnetic interference, both radiated and conducted. It addresses
- these electromagnetic compatibility (EMC) issues and develops recommendations for the
- 5000 application of standards and testing criteria to ensure EMC for the smart grid. In particular, the
- 5001 group focuses on issues directly related to interoperability of smart grid devices and systems,
- 5002 including impacts, avoidance, and generation of electromagnetic interference, as well as
- 5003 mitigation of and immunity to electromagnetic interference. With its focus on interoperability, 5004 this effort is not a general review of electromagnetic- and electric power-related issues, such as
- 5004 unserior is not a general review of electromagnetic- and electric power-related is 5005 power quality. These issues are addressed by different groups outside the SGIP.
- 5006 **Gas Technologies Working Group** The Gas Workgroup investigates the interaction between 5007 the gas delivery and electric power delivery grids with respect to interoperability standards,
- 5008 common technological paradigms, and associated system implementations. A major emphasis is
- 5009 the investigation of the advantages available to both industries with the development of
- 5010 interoperability standards that will foster the integration of gas systems into the electric-centric
- 5011 smart grid, e.g., distributed gas pressure metering within AMI, and multiple meter integration
- 5012 with Home Area Network (HAN) devices. The recommendations of the Gas Technologies
- 5013 Working Group can be considered by the SGIP for follow-on activity, viz., Priority Action Plan
- 5014 (PAP) creation, and Smart Grid Testing & Certification Committee (SGTCC) action. Because of
- 5015 its focus on interoperability issues pertinent to both the gas and electric power industries, the
- 5016 scope does not include a review of either gas- or electric- power-specific technology systems or
- 5017 issues.