#### DRAGEN

(Direct Rapid Analysis Generating Extracted Nucleotides)

David Ross, Elizabeth Strychalski, Erica Butts, Pete Vallone (NIST)

Alyssa Henry, Chris Konek (Applied Research Associates, Inc.)




Funding From: US Army Criminal Investigation Lab

Army Research Laboratory

NIST, OLES

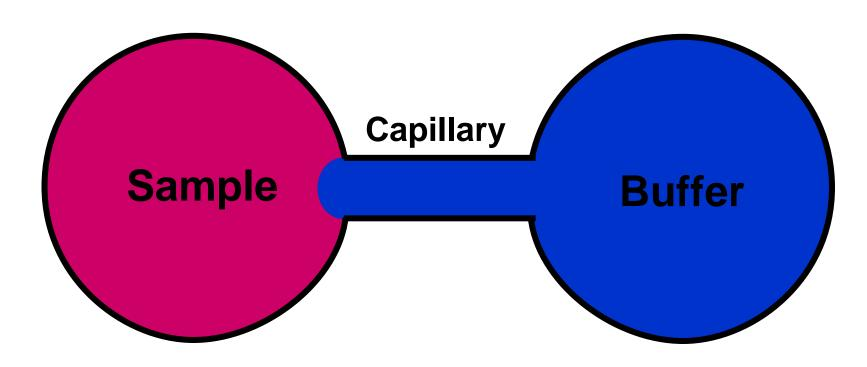
# Gradient Elution Moving Boundary Electrophoresis (GEMBE)

- Simple, Robust System
- High Quality Data
- Minimal Sample Prep Requirements
- Applied to the detection of DoDrelevant species from crude matrices




#### **How GEMBE Works**

Simple microfluidic system that provides multi-step chemical analysis functionality

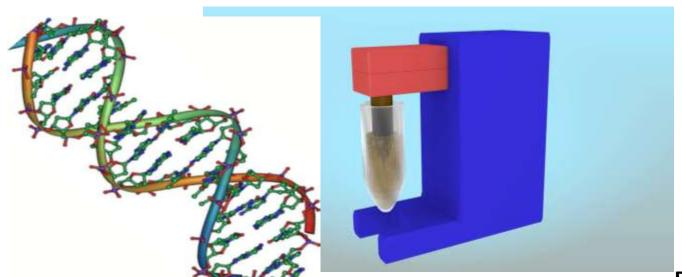


#### **How GEMBE Works**

Controlled counterflow prevents proteins, enzymes and particulates from entering and fouling the capillary



#### Kit-Based Platform





**Bioagent detection** 

**DNA Extraction?** 



**Fission product detection** 

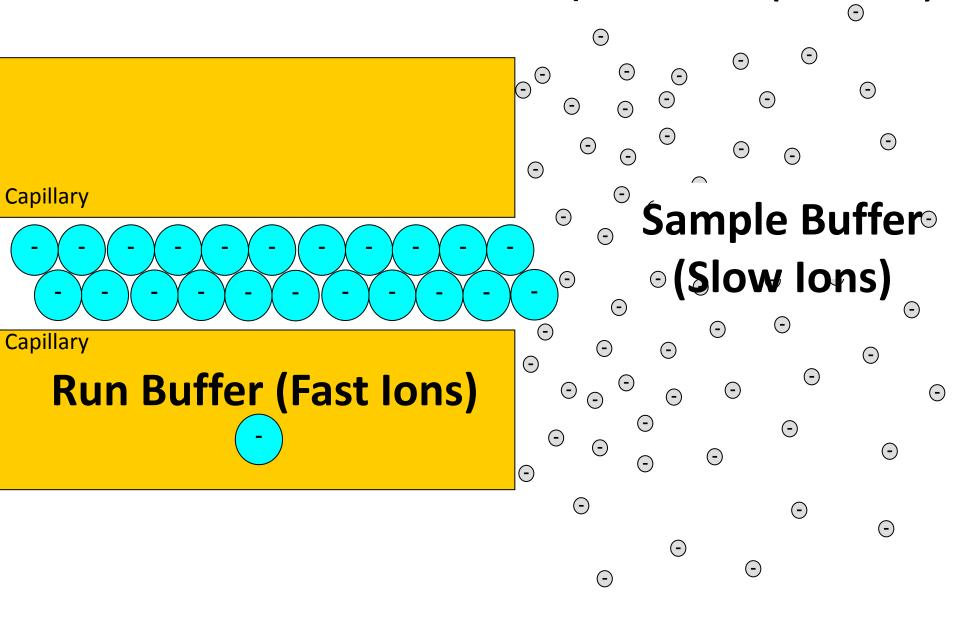


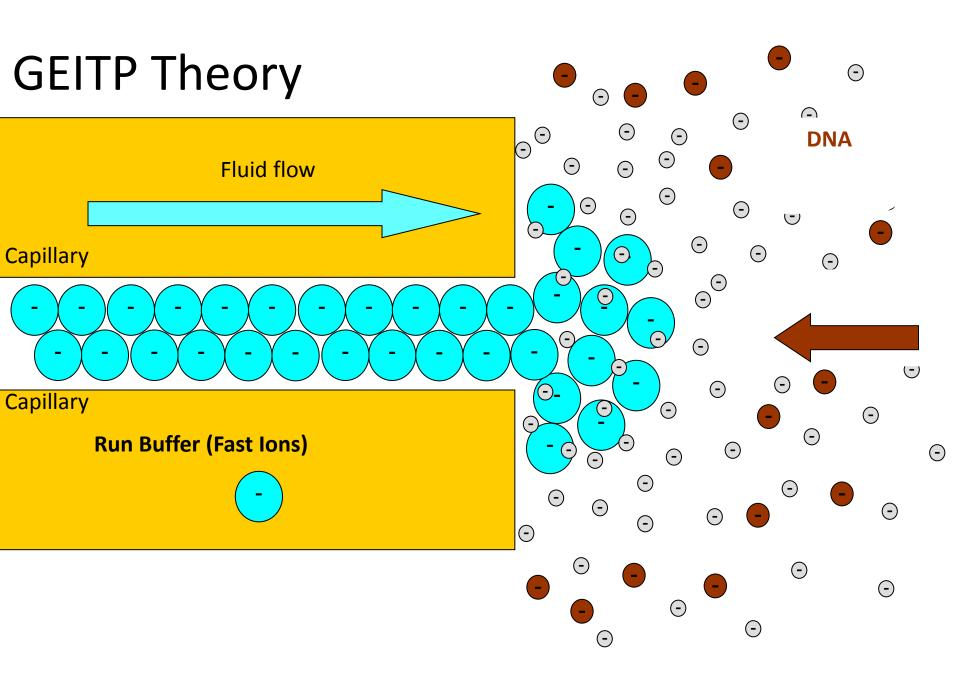
**Nerve agent detection** 



**Explosives detection** 


## Gradient Elution Isotachophoresis (GEITP)





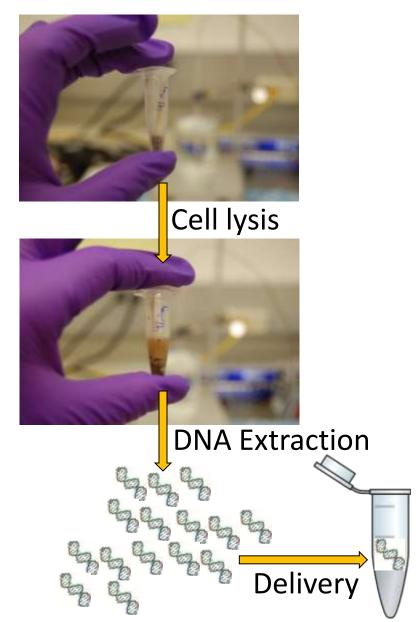
## How It Works: GEITP Extraction of Human DNA

movie

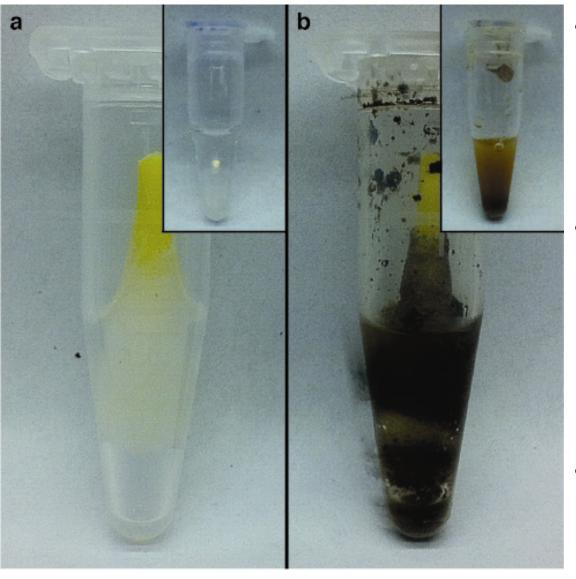


## Phase I Project Goals:

- Extract DNA from Crude Samples
  - High copy number samples, but with PCR inhibitors
  - 'Dirty Buccal Swab'
- Quantitate DNA
  - On-line fluorescence detection
- Deliver Clean DNA suitable for STR typing
  - Small final volume (10  $\mu$ L)
- Format potentially suitable for field use

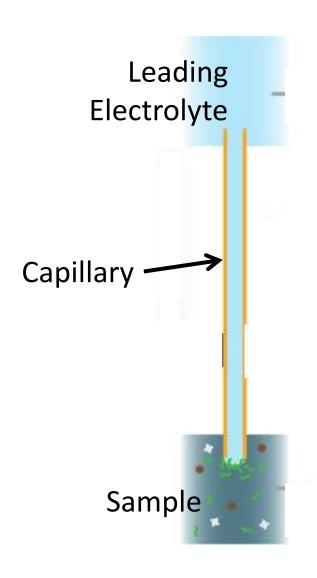


### **Dirty Buccal Swab**



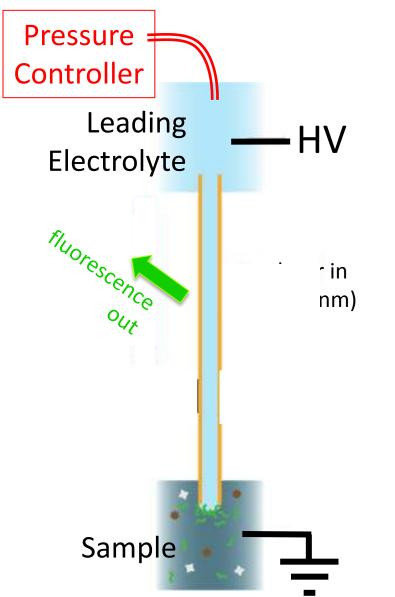
- Buccal Swab plus 50-100 mg soil
  - Soil obtained from under oak tree grove at NIST
- 500 mL lysis buffer solution
  - 485 mL trailing electrolyte (with Triton-X 100)
  - 15 mL Proteinase K
- Incubate at 56 °C for 15 min

#### **GEITP Hardware**

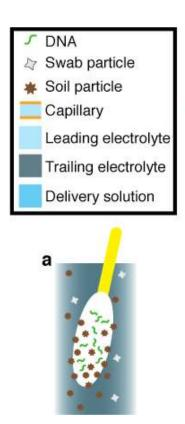


- Leading Electrolyte
   Reservoir
- Sample
- Capillary

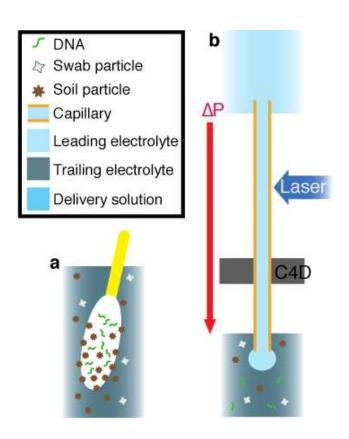
#### **GEITP Hardware**



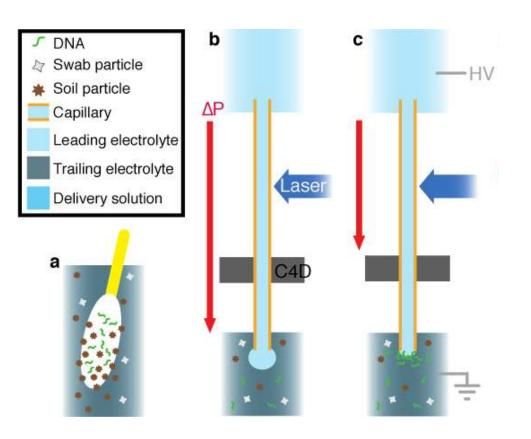
- Leading Electrolyte
   Reservoir
- Sample
- Capillary
- High Voltage
- Pressure Controller
- Detectors
  - Fluorescence (LIF)
    - SYBR Green Dye
  - Conductivity (C4D)



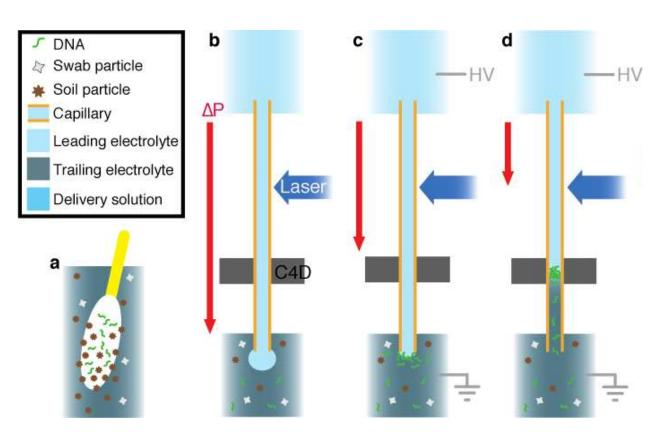
a) Mix buccal swab, dirt, and lysis buffer; incubate (15 min, 56 °C)



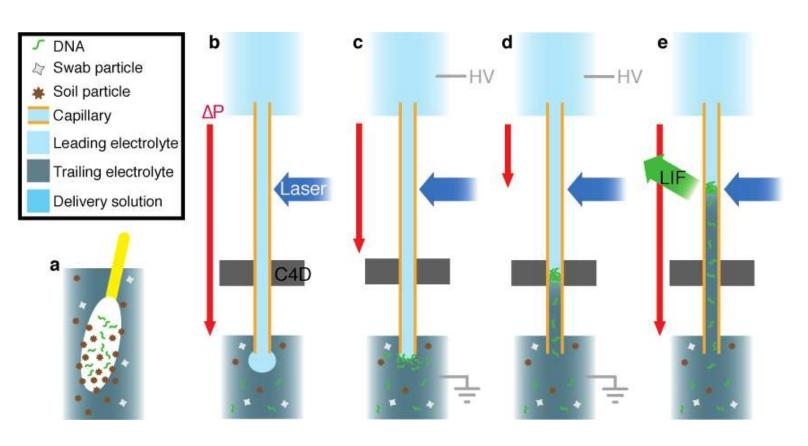
b) Dip capillary into sample; start with positive pressure



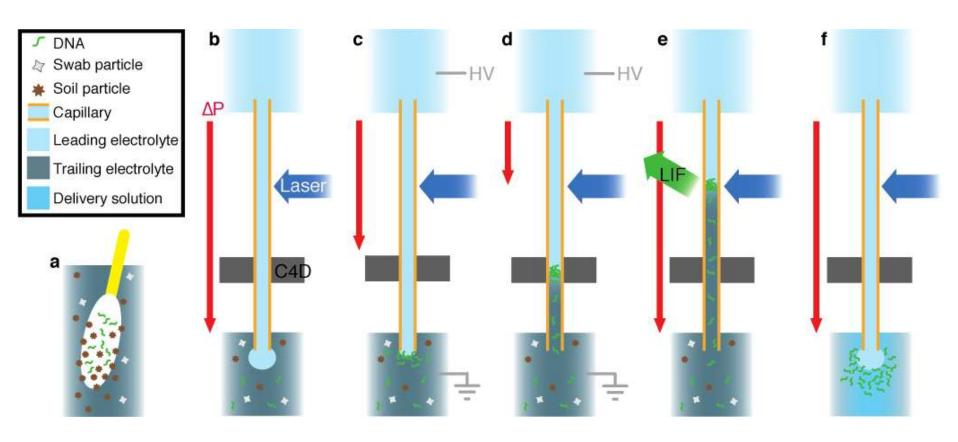
c) Turn on High Voltage (2000 V); reduce pressure; focus/extract DNA for 1 minute



d) Reduce pressure to move DNA through conductivity and LIF detectors

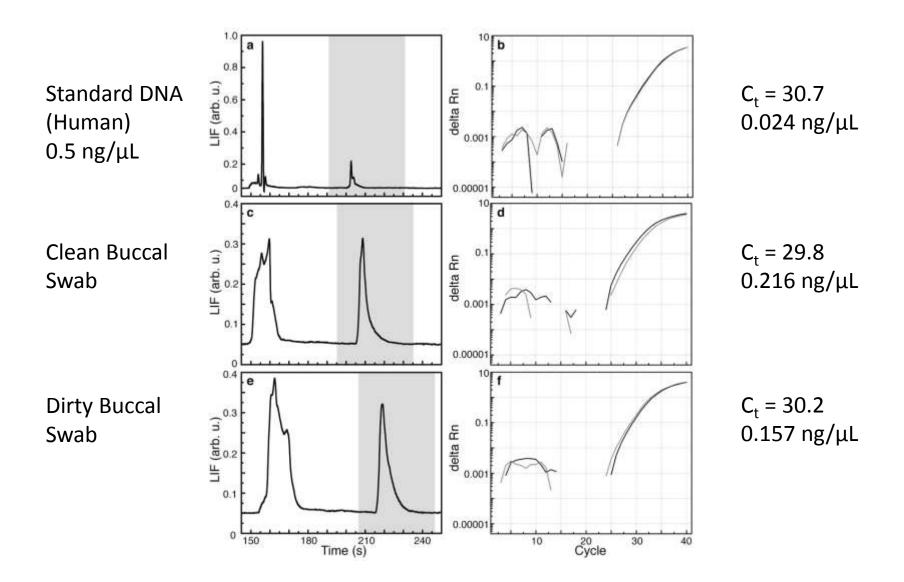


e) Turn off High Voltage; move focused DNA past LIF detector at controlled rate; quantitate DNA

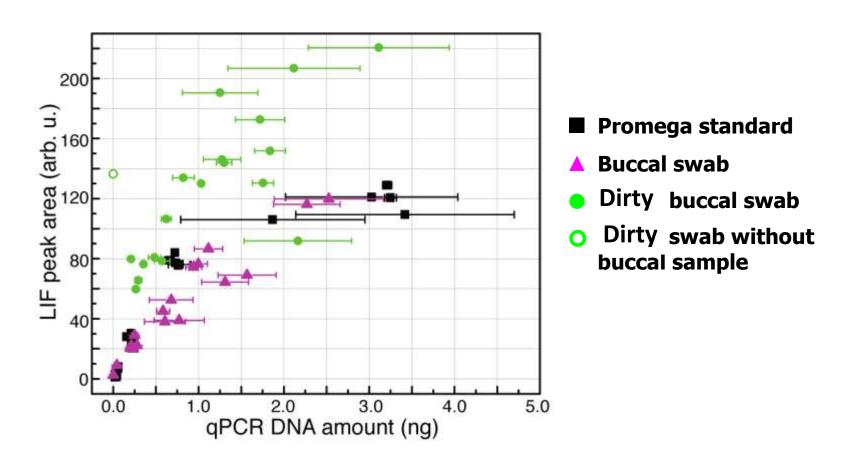


f) Deliver DNA to clean sample tube

#### **DNA Quantitation**



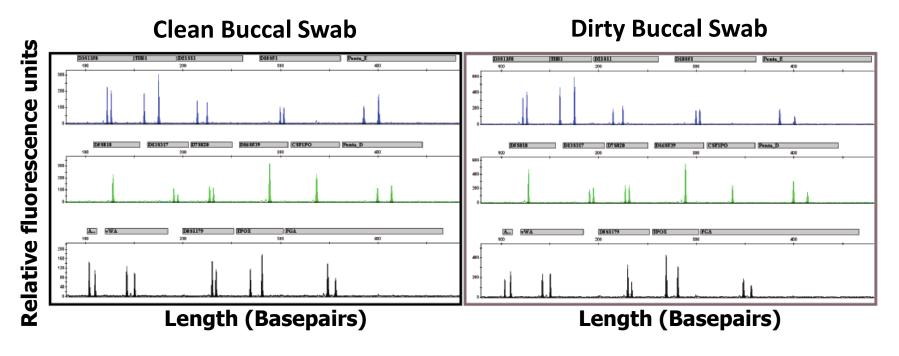
#### **DNA** Quantitation



Data from dirty buccal swabs have larger LIF signals than data from clean samples, for a given qPCR measurement, due to non-human DNA in the soil.

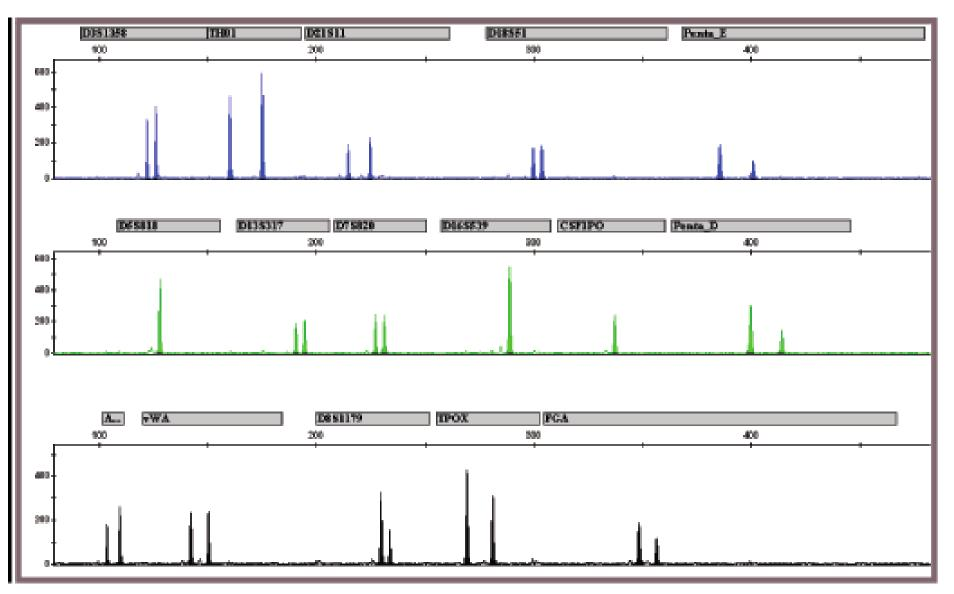
#### **Human Identification**

Delivered DNA was of sufficient amount and purity for qPCR, multiplex PCR, and STR typing for human identification from both clean and dirty buccal swabs.



Comparable STR profiles were obtained from DNA delivered from both clean and dirty buccal swabs from the same person.

## **Dirty Swab**



#### **Human Identification**

Sample	Concentration in sample	Loci Called	n	Concentration Delivered
DNA Standard	0.5 ng/μL	-mixture-	2	.037 ng/μL
Blank Swab	-	0/16	1	-
Blank Dirty Swab	-	0/16	1	-
Clean Buccal Swabs	1 x	(16 ± 0)/16	6	0.136 ng/μL
	1/3 x	(14 ± 2)/16	6	0.057 ng/μL
	1/10 x	(3 ± 4)/16	6	0.017 ng/μL
Dirty Buccal Swabs	1 x	(16 ± 0)/16	6	0.174 ng/μL
	1/3 x	(15 ± 3)/16	6	0.097 ng/μL
	1/10 x	(10 ± 4)/16	6	0.031 ng/μL

1x concentrations of both clean and dirty buccal swabs gave STR profiles with 16/16 loci called for every sample.

#### Conclusions

- DRAGEN-based DNA extraction and quantitation
  - Time required < 5 minutes</p>
  - DNA concentration and purity good enough for human ID
    - High copy number sample

#### What Next?

- Improve Extraction Efficiency
  - Currently ~1%
  - Conventional techniques >20%
- Demonstrate with other sample types
  - Bone
  - Chewing Gum
  - Trace Samples
  - Plant Material

## Acknowledgements

Funding From:
US Army Criminal Investigation Lab
Army Research Laboratory
NIST, OLES

This material is based upon work supported by the US Army Contracting Command - Army Proving Ground under Contract No. W911QX-11-C-0089-P00002. The findings in the report are not to be construed as an official Department of Army position unless so designated by other authorized documents. Citations of manufacturer's or trade names does not constitute an official endorsement or approval of the use thereof.