

Energy, Mining and Environment

Laboratory instrumentation the last 10 years

A reality check?

Pamela Whitfield

Accuracy in Powder Diffraction IV, NIST, April 2013





Overview

- Where we've come from
- The goniometer heart of the system
- Kinematic-type mounts
- PSDs
- Multi-layer optics
- Selected example application



Diffraction in the lab

- Lab diffractometers often in multi-user environments
- No single setup has been able to satisfy everyone
 - However $CuK\alpha$ Bragg-Brentano with graphite monochromator came closest and was the de-facto standard for years...




- Simple
- Built like tanks
- Minimal electronics
 - The Scintag XDS2000 has 1 safety circuit that can be defeated with a magnet!



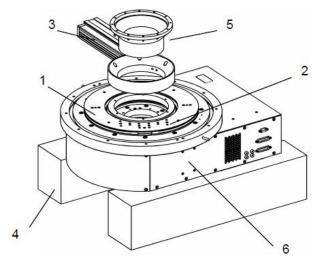
The march of analogue to digital....

- Systems have become much more complex
 - Systems designed to be flexible and modular
 - The electronics themselves sometimes less so.....
 - More sophisticated microprocessor electronics and safety systems
 - Architectures familiar to anyone who`s looked inside a PC



The Goniometer heart of the diffractometer

- Basic concept unchanged
 - Axes attached to very large bearings... usually ball races
- Drive gears do eventually wear



- Goniometers still largely mechanical but...
 - Optical encoders now widespread to improve positioning accuracy
 - Goniometer arms \rightarrow `optical benches`
 - Realignments reduced or even eliminated




Heidenhain RON905 optical encoder accuracy ±0.4"



The Goniometer

- When pushing the limits of accuracy every little matters...
- Flexing of goniometer arm limits accuracy in vertical setup
 - \rightarrow detector/source weight & counterbalancing become issues
- θ -2 θ often preferable in terms of pure positional accuracy



System alignment

- Manual system alignment can be...
 - boring
 - frustrating
 - source of much rude language!
 - impediment to switching configurations
 - increases my 'activation energy'



- Don't have someone with the 'Midas touch'?
- 2 main alternative approaches
 - Fully motorized and automated alignment
 - Kinematic-type mounts for reproducibility



Automated alignment

- Alignment automated at the touch of a button
 - Everything motorized and software controlled
 - Easy for the user

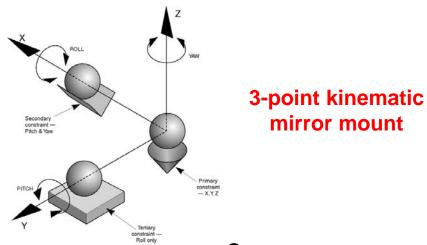
- However, system never exactly the same twice after realigning
 - No different from manual realignment in this regard

- System reproducibility shouldn't change over time
 - Mechanical wear excepted



Kinematic mounts

- Kinetic mounts used routinely for mounting optical mirrors
 - 3-leg stool (tripod) concept



NBC-CNB

- Dirty environments?
 - Forces should force dirt out from between surfaces no effect

mirror mount

 However, turbidity from environment/surfaces can prevent equilibrium being reached

- Chocking effect (www.precisionball.com/kinematic_encyclopedia.php)

- Precision engineering expensive!
- Hardened surfaces desirable (e.g. WC)
 - Reduce contact distortion + low friction
 - High shear strength to resist lateral forces (chocking)
- Mounts need to be robust
 - Delicate stuff tends to not fare well in a university environment!
- Factory-aligned
 - Portability between multiple systems?

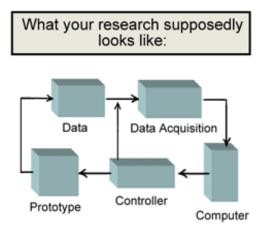


Figure 1. Experimental Diagram




Figure 2. Experimental Mess





From the old to the new.....

- Bragg-Brentano + graphite mono/scintillation detector
 - gives excellent data but low counts
- Fear not!
 - Many new toys to spend your money on!

- Seems every component has a possible upgrade
 - X-ray source
 - Microfocus, rotating anode, 'liquid metal jet'
 - Optics
 - Mirrors, monocaps, polycaps, monochromators (primary and secondary)

NBC-CNBC

- Detectors
 - PSDs, 2D detectors, energy-dispersive

X-ray sources

- Standard X-ray tube still the most common source
 - Ceramic insulation used increasingly
 - Ceramic is a better heat-conductor
 - Better tube lifetime claimed

GE X-ray tubes

- Rotating anode
 - Still quite a niche product for powder diffraction
 - Large increase in tube power (↑ 18kW)
 - Generally very heavy and bulky
 - Not normally used for θ - θ systems due to issues mentioned previously but....

Rigaku TTRAX

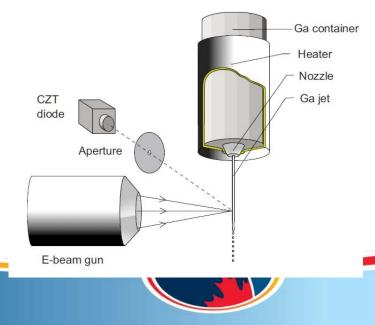




Spot-focus X-ray sources

- Microfocus
 - Widely available
 - Standard anode materials
 - High brilliance
 - Comparable to older synchrotron beamlines
- Liquid-metal jet
 - Don't have to worry about melting the anode as it's already liquid
 - Wavelength GaKα (other metals as dopants in liquid)
 - GaK α similar to CuK α but users often uncomfortable changing wavelengths..





Position Sensitive Detectors rule?

- Historically proportional detectors using a counting gas e.g. mBraun, Inel
- Calibration required to relate 'channel number' to angle
- Defocussing in linear PSDs
- Inel known for their curved PSDs
 - No defocussing but calibration functions more complex

mBraun PSD



Inel 120° PSD



PSDs rule!

- PSDs largely moved away from gas-based technologies
- PSDs now a common sight in XRD labs
 - What effect has this had on aspects of accuracy?
- GOOD
 - Count rates...
 - Excellent signal-to-noise
- BAD
 - Count rates!
 - Artefacts in data now visible

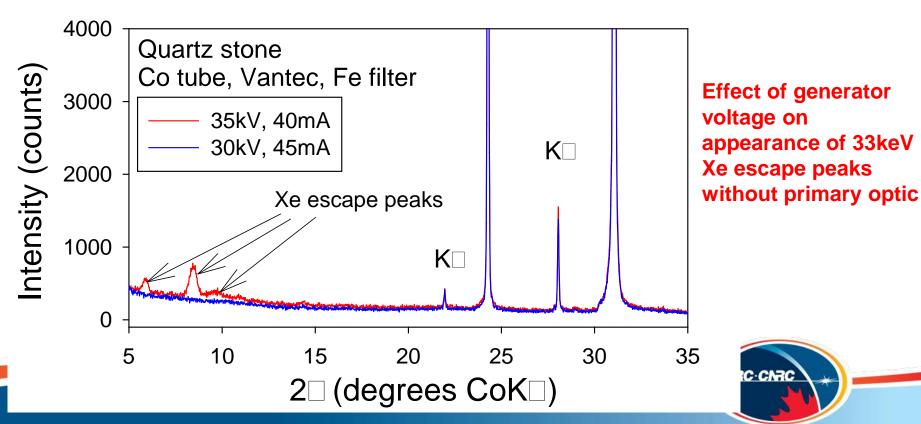






Newer PSD technologies

- More advanced gas-based counting (e.g. Vantec-1)
 - 33keV Xe escape peaks can be problematic
 - not all detectors the same.... one of ours less sensitive then the other
 - Works up to MoK α (Vantec AgK α ×)



Solid state strip detectors

Current mainstream PSD technology

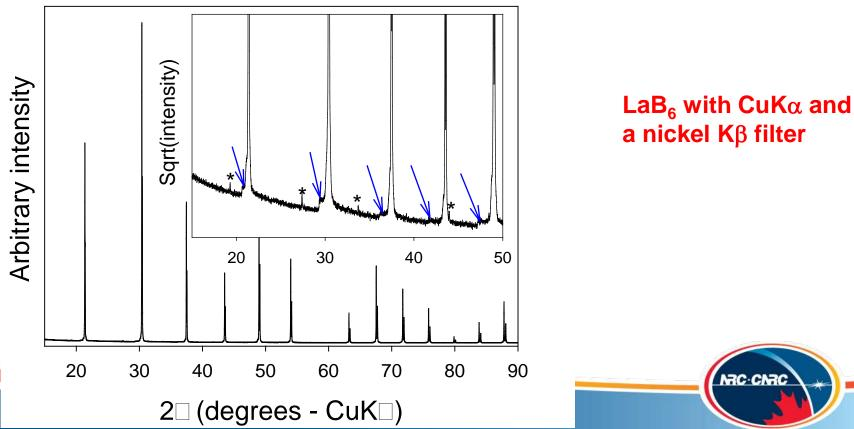


- Cost effective
- PSD energy discrimination improving
- Higher X-ray energies require thicker Si films to maintain efficiency
- Image-plate based curved PSD Stoe



PSDs rule! – not so good?

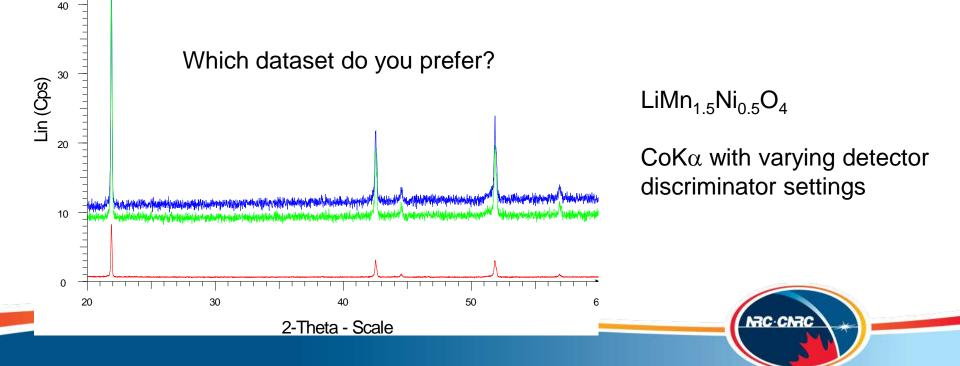
- More stuff you`d rather ignore
 - Absorption-edges of K β -filters
 - Background fitting errors \rightarrow inaccurate peak intensities
 - Tungsten L α lines & residual K β intensity becomes very obvious

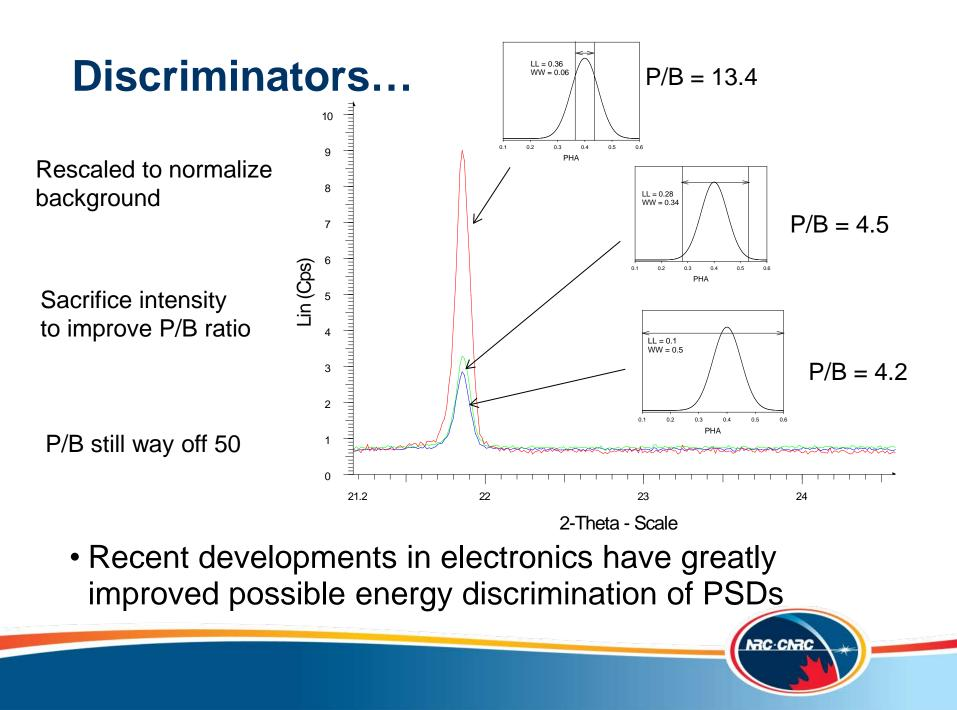


PSDs

50

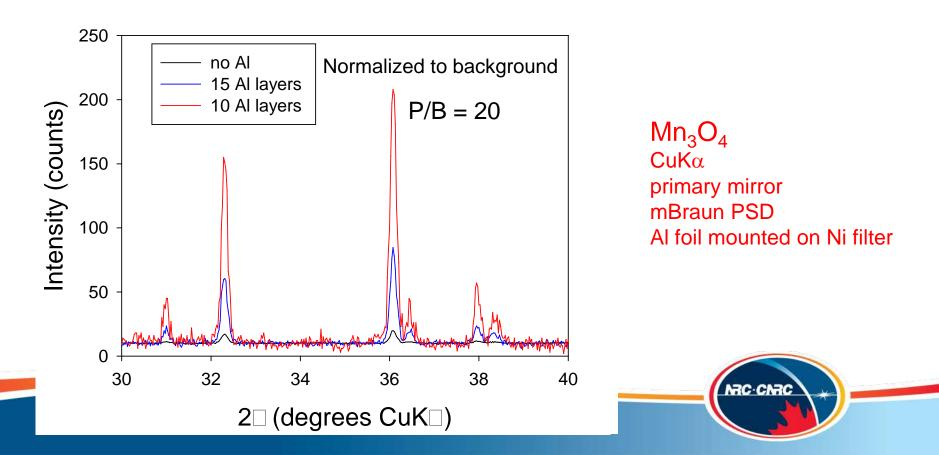
- Normally poor energy discrimination
 - In absence of monochromator fluorescence a major problem
 - Poor peak-to-background impacts accuracy (CPD Rietveld RR)
 - Tweaking detector electronic discriminators can help...





Alternative low tech approach...

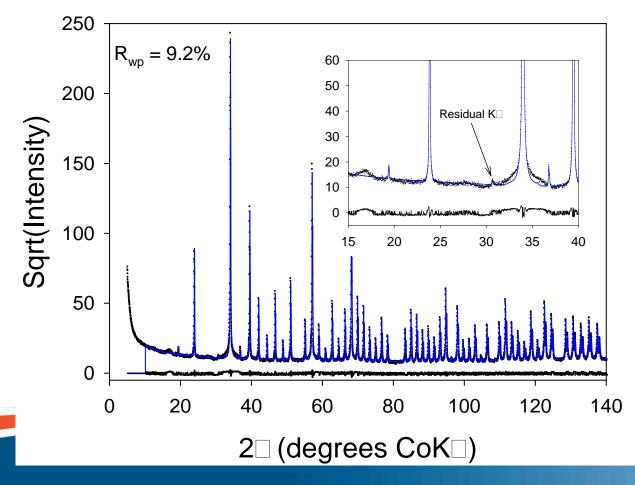
- High-purity AI foil filters can reduce fluorescent background
 - costs intensity
 - but once again less can be more!



Data from Ian Madsen

PSDs and monochromators...

- Out-of-plane monochromators fitted to some PSDs
- Gets rid of fluorescence but can cause other issues



Y₂O₃ data from an APD system

Bragg-Brentano proportional 0D detector graphite monochromator

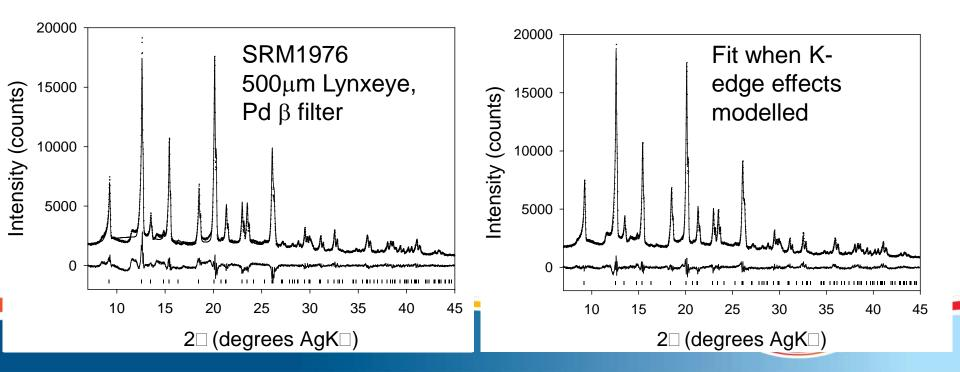
Y₂O₃ data from an MPD system

Bragg-Brentano PSD strip detector with monochromator



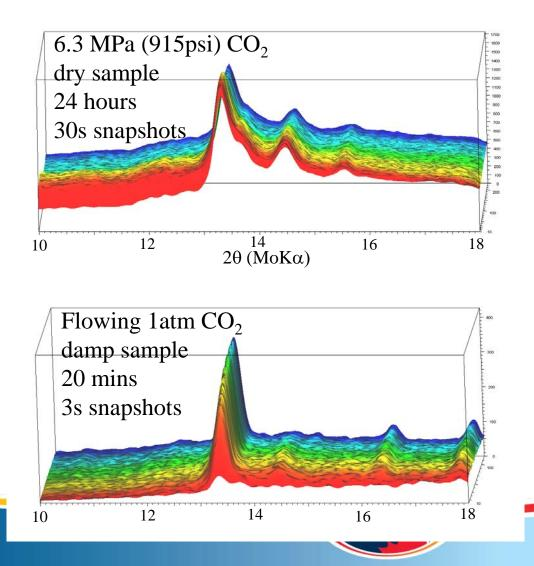
PSDs – flexibility?

- Most lab-based PSDs optimized for $\text{CuK}\alpha$
 - MoK α reduced efficiency even if it works....
 - AgKα good luck!
- Detector electronics may need better shielding
- Absorption edge from β filter difficult to miss with MoK α & AgK $\alpha !$



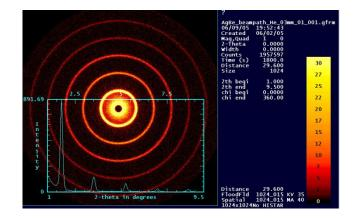
However - all is not lost.....

- E.g. PSD not optimised for MoK α ...
- Calcium silicate hydrate (CSH) carbonation
- Fixed snaphots 8°
- Damp sample vs dry
- Damp sample 3s time resolution



2D detectors

- Common at synchrotrons
- Increasingly in lab as well...



- Positional accuracy more problematic as more sources of error in calibration
 - Complex aberration functions
 - With lab wavelengths integrated data from multiple frames may have to be merged...
- We never used ours much too many Mn-rich samples
 - Fluorescence a real problem with either CuK α or CoK α
 - Al foil filter also works with 2D detectors but not ideal...
 - Currently sat in a box!



Multi-layer Mirrors....

- Technologies for multilayers developed over last 10 years
 - The layer materials in use have evolved
 - Mirror corrosion issues solved
- Originally only $CuK\alpha$ widely available
- Now available in all wavelengths in divergent/parallel/ convergent
- The right mirror for the right application can be great

Fraunhofer 40mm CuKα W-based mirror (circa 2002)



Incoatec sealed 60mm CuKα Ni-based mirror (circa 2006)





Multi-layer mirror optics

mirrors versus monochromators – pros & cons

- Pros
 - Choose from convergent, parallel or divergent
 - Very high intensities possible
 - Excellent $K\beta$ suppression
 - Good resolution can be achieved in focussing geometry
- Cons
 - Wavelength specific
 - Kα1/Kα2 doublet
 - Past history of surface corrosion
 - Temperature sensitive
- Despite cons I have an unsealed CuK α focussing mirror





NBC-CNB

Not for those of a weak disposition...! Horror pic from 2005



A nice new 'mirror-like' mirror



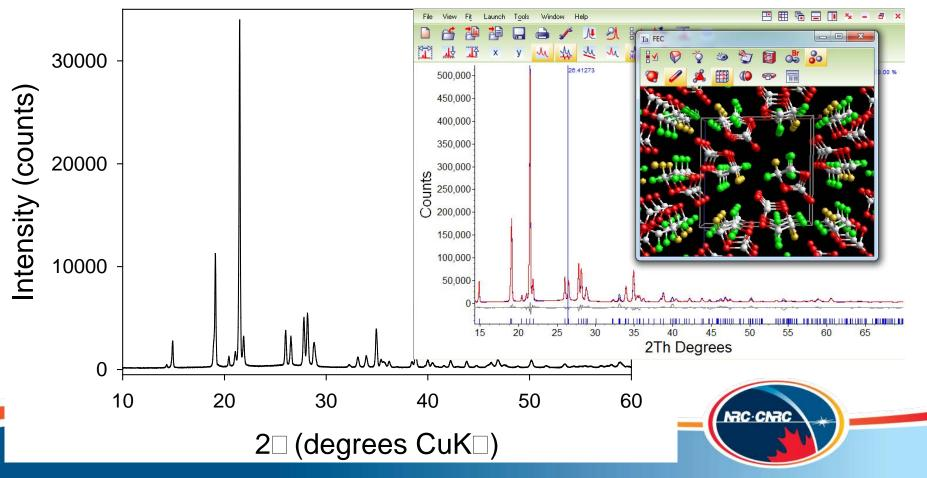
After intensities started to drop...

NRC CNR

- Eventually explained by ozone attack
- Sealed units or inert flowing gas solved problem...
 - or reduce Bremmstralung energy by reducing voltage

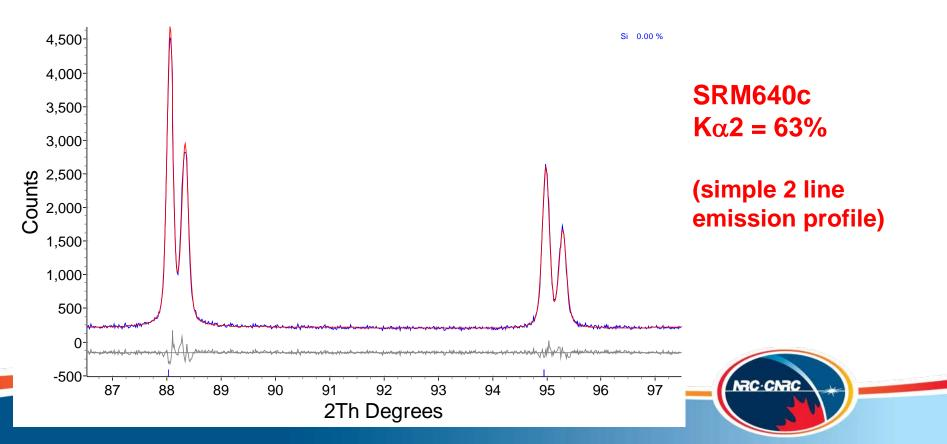
CuK α focussing mirror – Pro (intensity)

- Fluoroethylene carbonate (focussing mirror + 10° PSD)
 - Structure indexed using a 4 minute dataset
 - Solved & refined with 3.5hr pseudo-VCT dataset \rightarrow 140° 2 θ



$CuK\alpha$ focussing mirror – Con (odd profile)

- Can be tricky to get K α 2 at 50% during manual alignment
 - The change easily modelled but not ideal
- Alignment for max intensity often doesn't give best result....



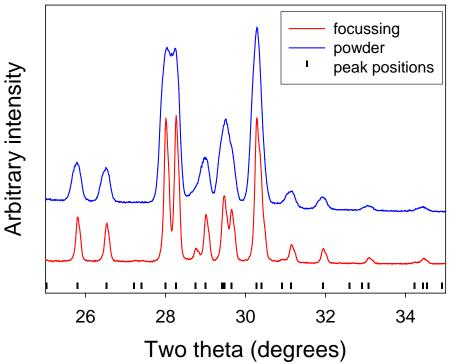
Multi-layer mirrors

- Make sure you have the right one for the job...
- Parallel-beam mirror should have been fine for capillary transmission work
- Divergent 'powder mirrors' can be problematic
 - strange peak shapes, poor resolution

Focussing for transmission



Comparison of capillary data from jadarite with a 'powder mirror' and a focussing mirror

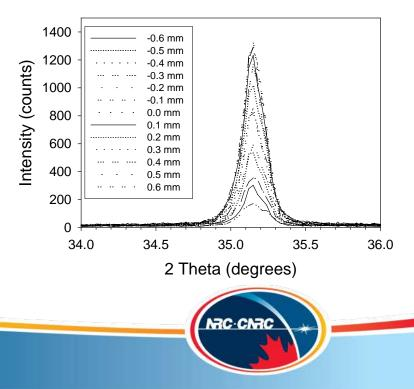


Twin mirrors

- Second mirror focuses onto scintillation detector
 - decent peak resolution
 - excellent backgrounds
 - the data is still student-proof!
- Quite rare....and not cheap....
- Particle statistics aren't great Oddity? 60mm Ni-based sealed primary with 40mm W-based unsealed secondary....

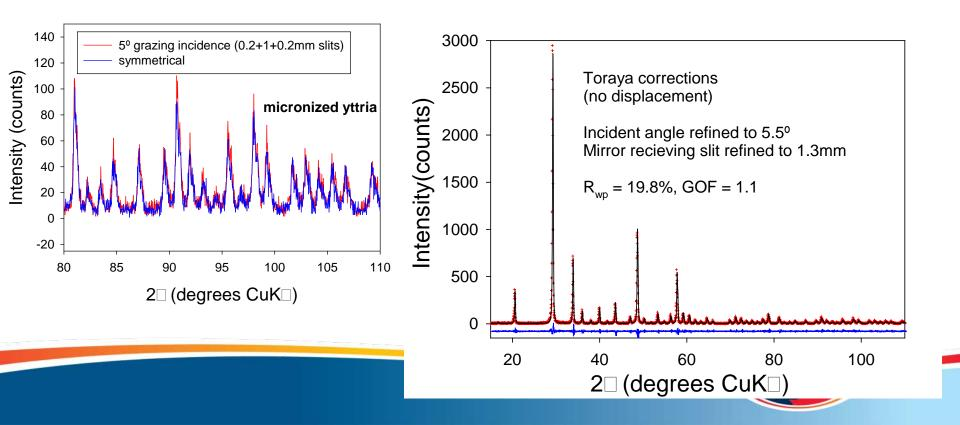


Al₂O₃ 104 reflection with displacement for contoured sample



Grazing incidence with twin mirrors...

- Secondary mirror \rightarrow no loss of peak resolution
- Complex intensity/angle relationship but can be modelled
 - Dependence gets quite 'interesting' with sample displacement...



Increasingly Popular Application Areas

- Combinatorial screening
 - 2D detectors with well plates
- Pharmaceuticals
 - Polymorphs and structure solution
- Tomography
- Residual stress
 - 2D detectors
- Pair Distribution Function (PDF)
 - High energy



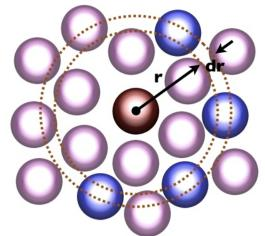
Pair Distribution Function

- Synchrotron beam-time a finite resource
 - Lab studies viable for some systems where resolution not as vital
- Was always possible but painfully slow with lab instrumentation

Apologies for the pun!

- Need very low noise to high scattering angles
 - PSDs desirable but efficiency \downarrow as energy \uparrow





PDF – instrument considerations

- Want highest-energy to maximize Q-range, but.....
 - MoK α Q_{max} ~18 Å⁻¹, 3kW LFF tubes
 - AgK α Q_{max} ~22 Å⁻¹, 1.5kW LFF tubes (50kV, 28mA)
- Capillary geometry desirable
 - Monochromator versus mirror?

- Trade-off between
 - Higher Q Ag ✓ Mo
 Tube power Ag × Mo

Ag

X

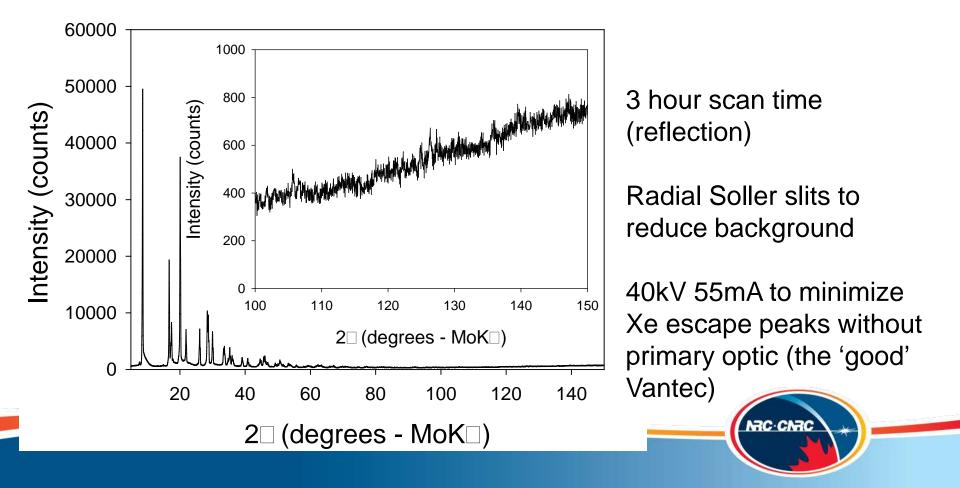
PSD efficiency

X

Мо

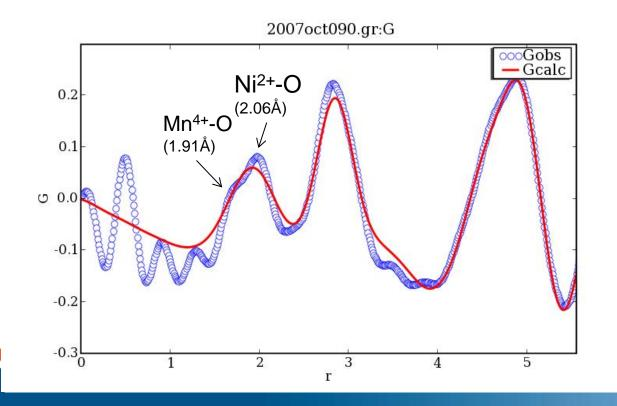
Example - LiMn_{1/3}Co_{1/3}Ni_{1/3}O₂

- MoK α with Vantec PSD (10° window)
 - Efficiency ~50% in use versus CuK α (N.B. higher tube power)



$LiMn_{1/3}Co_{1/3}Ni_{1/3}O_{2}$

- PDFFIT just as happy with lab data
- Despite low resolution distortion away from average structure (red line) visible



Fit using PDFFIT of the average R-3m structure versus G(r)

Blowup shows the misfit in the TM-O environment



Conclusion

- Faster is not always better.....
- Counts aren't everything
 - less really can be more!



- Use best setup for the experiment, not the most expensive!
- In multi-user environments the single perfect instrument still doesn't exist
- Competing demands of speed, flexibility and accuracy lead to trade-offs



Gazing into the future?

- Better energy discrimination?
 - Hopefully...
- Better angular resolution?
 - Probably not....
- Is the future in the lab 2D?
 - For some but not all
- High energy
 - As above....



- Do the instrument vendors have more rabbits to pull from the hat?
 - Most certainly...



Acknowledgements...

- Ian Madsen
- Jim Cline



Questions....?

@ MARK ANDERSON

WWW.ANDERTOONS.COM

