

Hybrid Standards and Ad-hoc Approach to Balance Near Term Needs with a Long Term Information Assurance Vision

Ben Kassel


Visiting Principal Faculty Specialist bkassel@arlis.umd.edu 301 226 8873





Our entire manufacturing future is the vision of

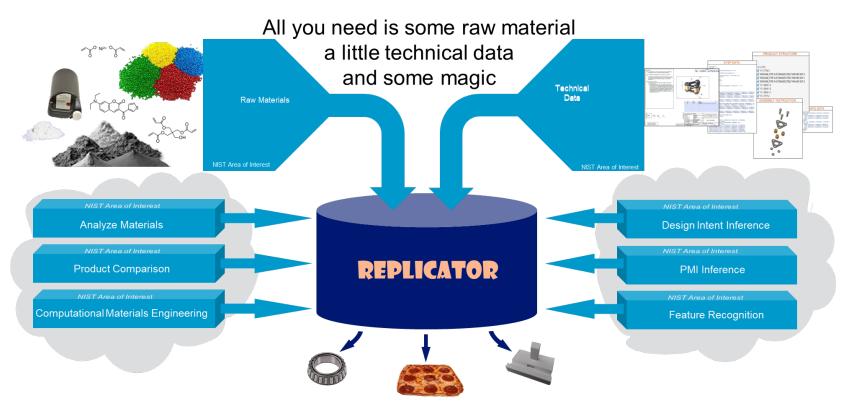
Bradbury, Asimov, Clark, and Roddenberry



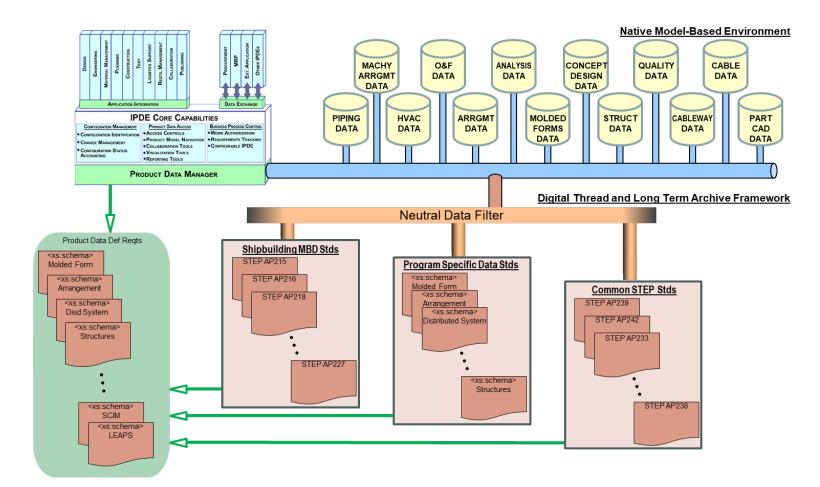


Our entire manufacturing future is the vision of

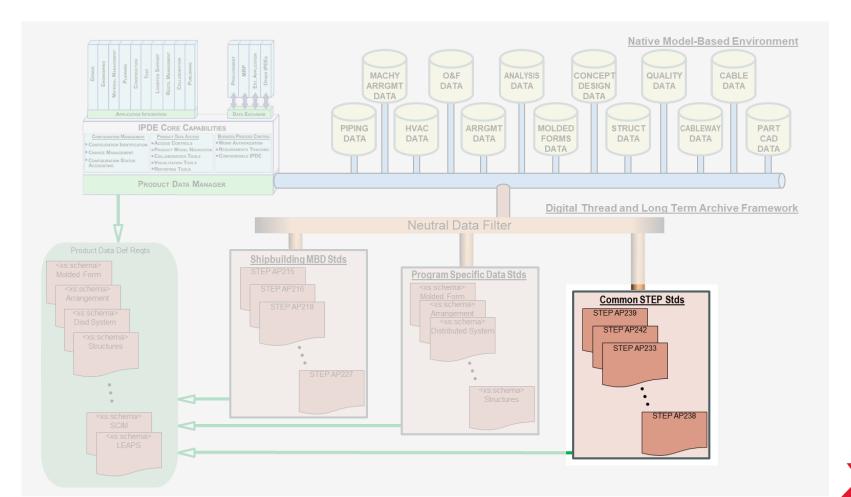
Bradbury, Asimov, Clark, and Roddenberry

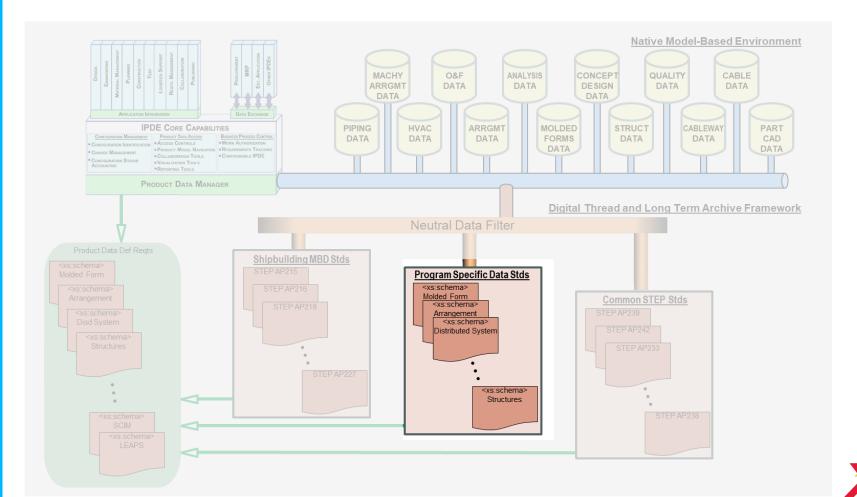



















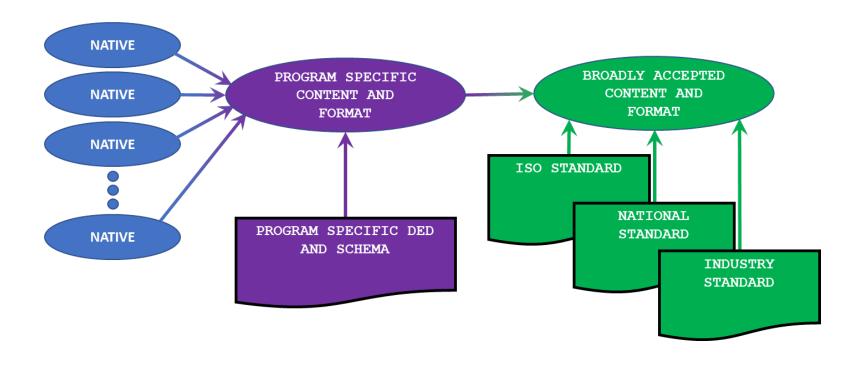
Model Based Enterprise



Model Based Enterprise

That was a mouthful

Now tell me what it means

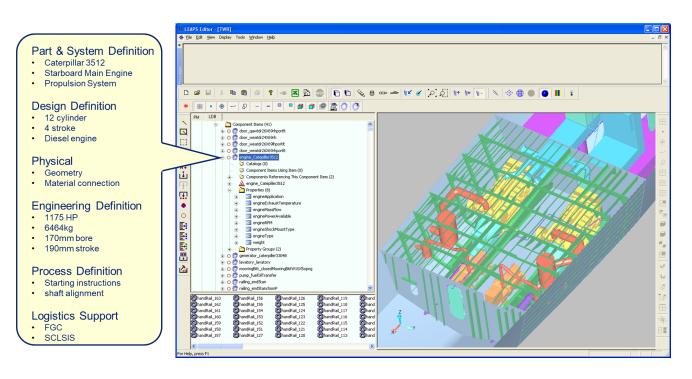




Model Based

Geometry is easy

Over 40 years of experience, 50 including IGES

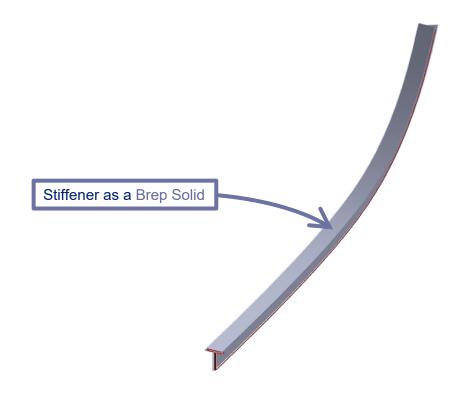


But what about other stuff?



Give me a nice solid model

AP242 is perfect






But I am going to need more than just shape

How can I do that?

Stiffener as a parametric cross section and a trace Entity name="npd:Profile functional definition"module="AP218" Entity name="npd:W_shape_cross_section" module="AP218" enumeration value="stiffener" Property name="Depth" Property name="Flange thk" Property name="K" Property name="Radius" Property name="Web thk" Property name="Width" Entity name="npd:Section properties" module="AP218" Property name="Area" Property name="Moi u" Property name="Moi uv" Property name="Moi v" Property name="Na u" Property name="Na v" Property name="Nominal mass per len" Property name="Tr" Entity name="npd:Profile curve trace line" module="AP218" Entity ref eref="geometry schema:curve" module="geometry schema"



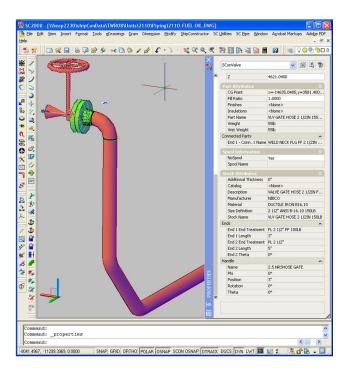
2024



Sometimes my shape may seem a bit strange

But it is the shape I need

```
/* Fuel Oil Fill System Definition */
#58 = BREAKDOWN OF($,$,$,#54,#57);
#54 = SYSTEM BREAKDOWN VERSION($,$,#7);
#7 = SYSTEM BREAKDOWN($,$,$);
/* Hose Gate Valve as member of Fuel Oil Fill System */
#59 = BREAKDOWN CONTEXT ($,$,$,#54,#5);
#5 = BREAKDOWN ELEMENT DEFINITION($,$,$,$,(),#6);
#6 = BREAKDOWN ELEMENT VERSION($,$,#2);
#2 = BREAKDOWN ELEMENT ('1', $, $);
#3 = BREAKDOWN ELEMENT REALIZATION($,$,$,#5,#12);
/* Flange as member of Fuel Oil Fill System */
#61 = BREAKDOWN CONTEXT ($,$,$,#54,#45);
#45 = BREAKDOWN ELEMENT DEFINITION($,$,$,$,(),#47);
#47 = BREAKDOWN ELEMENT VERSION($,$,#48);
#48 = BREAKDOWN ELEMENT ('1', $, $);
#46 = BREAKDOWN ELEMENT REALIZATION($,$,$,#45,#44);
/* Connection between hose gate valve and flange */
#66 = INTERFACE CONNECTION($,$,'bolted',#63,#64);
#65 = INTERFACE CONNECTOR DEFINITION($,$,'1/8" gasket,
4 - 3/8 - 16UNC'' \times 2'' \text{ bolt ',$,(),$,$);}
#64 = INTERFACE CONNECTOR OCCURRENCE($,$,$,#65,#44);
#63 = INTERFACE CONNECTOR OCCURRENCE ($, $, $, #65, #12);
ENDSEC:
END-ISO-10303-21;
```



But what about other stuff?



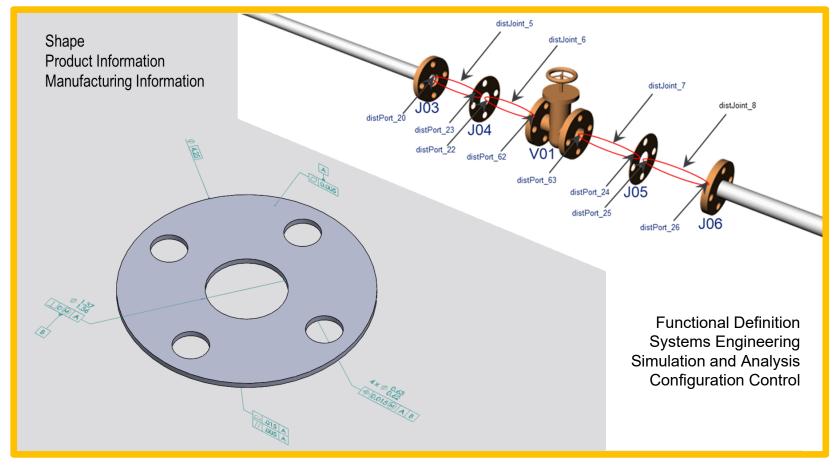


Summit

Model Based

Shape Data and PMI is important

... but product data is so much more







Robotics and Assembly



Model Based Enterprise



Nesting and Cutting



Model Based Enterprise



Pipe Bending



Welding



Model Based Enterprise



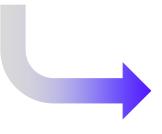
my fave, good old fashioned material removal

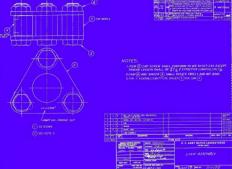
















Hybrid Standards and Ad-hoc Approach to Balance Near Term Needs with a Long Term Information Assurance Vision

Ben Kassel

Visiting Principal Faculty Specialist bkassel@arlis.umd.edu 301 226 8873



