A Value Proposition for Applying MBSE to Discrete Manufacturing Systems

Timothy Sprock

Systems Integration Division, NIST

timothy.sprock@nist.gov

Collaborators:

George Thiers, MBSE Tools, Inc. Leon McGinnis, Georgia Institute of Technology Conrad Bock, NIST Greg Pollari, Collins Aerospace Eugenio Rios, Collins Aerospace



BLUF: The goal of the Model Based Enterprise will not be fully realized without Model-Based Production Systems.

Model-based Industrial and Systems Engineering (MBISE) combines the principles, methods, and tools of model-based systems engineering with those of industrial engineering, et al.

• Domain-specific system knowledge and analysis methods and tools



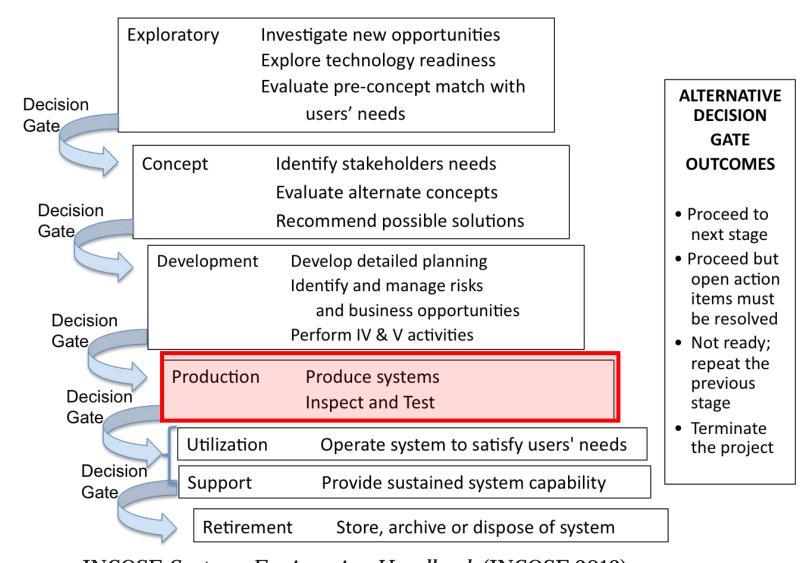
Overview

- Production and Production System Lifecycles
- Stakeholders
 - **Product** Systems Engineers
 - **Production** Systems Engineers
- Value Proposition
 - Systems Engineering Methods
 - Model-based Methods
- What does MBISE look like?
- Realizing this Value Proposition
 - Model Libraries & Documentation
 - Playbook
 - Community of Interest



Product and Production System Lifecycles

Life Cycle Stages





04/03/2019

INCOSE *Systems Engineering Handbook* (INCOSE 2012) <u>–</u> https://www.sebokwiki.org/wiki/System Life Cycle Process Models: Vee

Product and Production System Lifecycles

Product and production system lifecycles intersect at the point of production (left), but are intertwined much earlier (right)

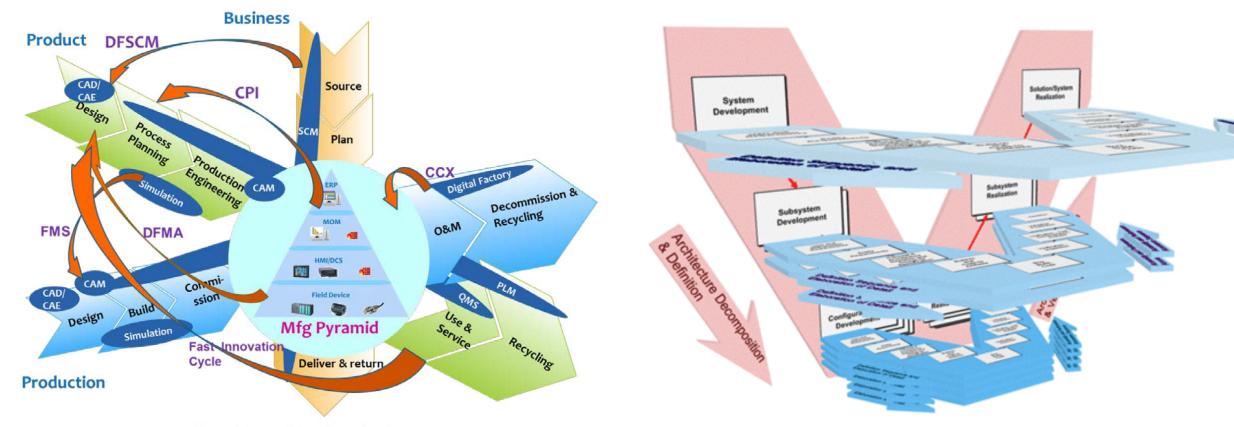


Figure 1. Smart Manufacturing Ecosystem



Left: Lu, Yan, Katherine C. Morris, and Simon Frechette. "Current standards landscape for smart manufacturing systems." *National Institute of Standards and Technology, NISTIR* 8107 (2016): 39. Right: Mooz, Hal, and Kevin Forsberg. "The Dual Vee–Illuminating the Management of Complexity." *INCOSE International Symposium*. Vol. 16. No. 1. 2006.

Overview

- Production and Production System Lifecycles
- Stakeholders
 - Product Systems Engineers
 - Production Systems Engineers
- Value Proposition
 - Systems Engineering Methods
 - Model-based Methods
- What does MBISE look like?
- Realizing this Value Proposition
 - Model Libraries & Documentation
 - Playbook
 - Community of Interest



Stakeholders: <u>Product</u> system engineers

- Design2Manufacturing or Design4Manufacturability
 - Product designs become requirements (constraints) on the production system
 - Validation of some product requirements requires feedback from production system design
 - Can I make this?
 - How much?
 - Durability, maintainability, lifespan? (Sustainment concerns)
 - How many can I make? (more of a CONOPS validation)
- MBSE methods applied to manufacturing system improves quality & timeliness of feedback cycle
- There's blind spot for production systems, how do we mitigate this risk?



Stakeholders: <u>Production</u> system engineers

Contemporary practice is a combination of copying what has worked in the past and using improvement strategies to deal with shortcomings in design

- Systems Engineering (SE) adds rigor to design process
 - Communication Use Cases, Requirements, & Assumptions
 - Requirements and Validation
 - Lean is not a substitute for SE -- some mistakes can't be fixed
- Model-Based Methods add rigor to the specification
 - Communication specification of the artifact, formalized knowledge reuse
 - Integration of structural/behavioral specifications
 - Interoperability -- data and systems
 - Analysis integration (and accessibility)



Overview

- Production and Production System Lifecycles
- Stakeholders
 - Product Systems Engineers
 - Production Systems Engineers

Value Proposition

- Systems Engineering Methods
- Model-based Methods
- What does MBISE look like?
- Realizing this Value Proposition
 - Model Libraries & Documentation
 - Playbook
 - Community of Interest



9

Value of Systems Engineering Methods

• Communication

- Articulate use cases and requirements (constraints & assumptions)
- Think about the system and its context
- Lifecycle awareness
 - Organization of what questions we should be asking and what models we should be building to answer those questions
- Requirements, Design, & Validation
 - Design comes before optimization
 - Need rigorous functional design and decomposition
- We need a better understanding (or articulation) of how we validate system designs for these kinds of systems.
 - Simulation is most likely the answer, but the current state-of-practice leaves much to be desired to address this role.



Value of Model-based Methods

- Value of "models" is to enable:
 - Greater clarity from precision of language
 - Shared understanding: structure, behavior, requirements, goals, constraints
 - Knowledge documentation and reuse
 - Traceability of assumptions
 - Decision support analyses: consistently, repeatably, creating, exercising analyses
 - Consistency, reliability: decision making best practices
 - Speed/cost: automating repetitive/reusable analyses
 - Bottom line—better, faster, cheaper decision making
- Standards: What does model-based offer above and beyond SE with standard information models?
 - Formalized harmonization
 - Computational models enable inference and automation

U.S. Department of Commerce

Overview

- Production and Production System Lifecycles
- Stakeholders
 - Product Systems Engineers
 - Production Systems Engineers
- Value Proposition
 - Systems Engineering Methods
 - Model-based Methods

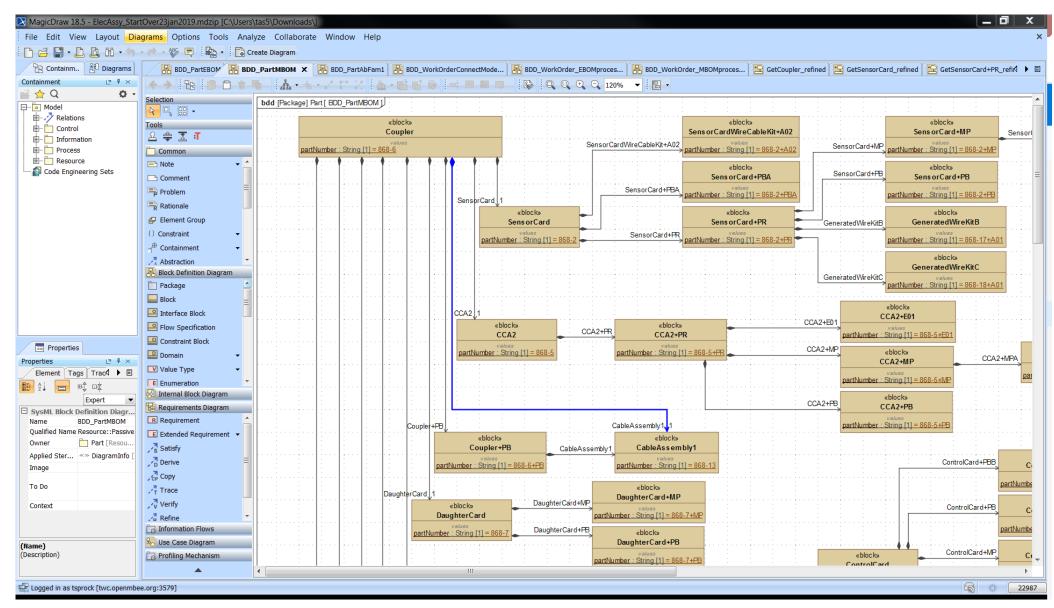
What does MBISE look like?

- Realizing this Value Proposition
 - Model Libraries & Documentation
 - Playbook
 - Community of Interest



12

What does MBISE look like? Product Definition





What does MBISE look like? **Process Definition**

	· · ·	nalyze Collaborate Window Hel									
) 🖆 🗳 • 🗋 🙆 🕅 • 🦘 -	✓ - № Ę : № - : □	Create Diagram									
문 Containm 챔 Diagrams	_PartMBOM 🔠 BDD_PartAbFa	am1 🔠 BDD_WorkOrderConnectMode	BDD_WorkOrder_I	EBOMproces 🔠 BDD_W	orkOrder_MBOMproces	😫 GetCoupler_r	efined 😫 GetSensor	'Card_refined 🛛 😫 GetSenso	rCard+PR_refiner	BDD_ProcessTaxono	my 🗙 🌗
ontainment 📑 🕈 🗙	< > 1 h 1 h 1 h	- A - A - Z T Z A			🔍 🕀 🖯 140%	▼ ! 🖪 -					
🛧 Q 🔅 -	Selection						· · · ·				
- Model 🔺											
E Relations	Tools										
	≗ ≑ <u>⊼</u> :T					«activity» ASSY					
Information Information Information						ASSY					
E-Get	Common					i T i					
GetInputs	E Note 👻	1									
- Make	Comment					1 1 1					
🕸 🖓 🔂 MakeCableAss	Problem			1				and the second second			
B- B MakeCCA1(w	Rationale	«activity»	«activity»	«activity»	«activity»	«activity»	«activity»	«activity»	«activity»	«activity»	«activity»
HakeCCA2(we	P Element Group	Assemble	UnitAssembly	PlanarMechanical	BoardCutting	AutoDip	AutoAxial	SolderManual	WaveSolder	Selective Solder	Juki
HakeChassisEl	{} Constraint +										
		Lleages include:									Lingung in
B		Usages include:	Usages include:	Usages include:	Usages include:	Usages include:	Usages include:	Usages include:	Usages include:	Usages include:	Usages in
HakeFilter(wc	Abstraction	(868-6)	(868-6)	(868-2+MP)	(868-2+MPA)	(868-5+MP)	(868-5+MP)	(868-2)	(868-5+MP)	(868-7)	(868-3) Ju
H- C MakeMicrocirci	Block Definition Diagram	Unit Assembly, Test	Unit Assembly	Planar Mechanical	Board Cutting, WI	Auto Dip	Auto Axial	Postwave, 3rd	Wave Solder	Selective Solder	
🕸 🔁 MakeProgramr	Package	Nameplate, Laser	1 1 1		(868-3+MP)		(868-4+MPB)	Postwave, 4th	(868-4+MP)		
🖻 🖓 🔂 MakeSensorCa	Block :	(868-13)			Board Cutting, WI	· · · · · ·	Auto Axial	(868-5) Postwave, 3rd	Wave Solder		
🗄 🗠 🔂 MakeSensorCz	Interface Block	??? PREP;Set-up	1 1								
III MakeSensorCz	Flow Specification	MANUAL;Ensamble ??? PRUEBA;Subensamble			(868-4+MPA) Board Cutting, WI			(868-5+PR) Postwave			
	Constraint Block	("prueba" means "test")	1 1		board outling, w			Postwave, 2nd, Gloved			
Properties	Domain +		1 1					1000 11 5			
roperties 🗁 🗜 🗙		(868-10+PR) Subassembly						(868-1) Postwave			
Element Tags TracA 🕨 🗉	Value Type 🔹	Subassembly, 2nd						(868-3) Postw ave			
	E Enumeration	<u> </u>									
Expert 👻	🔄 Internal Block Diagram	(868-12) Subasssembly	1 1					(868-4) Postw ave			
SysML Block Definition Diagr	🖶 Requirements Diagram	(868-14)									
Name BDD_ProcessTaxor	Requirement	??? PREP;Set-up									
Qualified Name Process::BDD_Proc	E Extended Requirement 👻	MANUAL;Ensamble ??? PRUEBA;Subensamble									
Owner Process	Satisfy	THE HOLDA, Suberisanble	1 1								
Applied Ster «» DiagramInfo [Derive	(868-11+PR)									
Image		Subassembly Subassembly, 2nd									
To Do	СР Сору	Subassembly, 2nd	1 1								
10.00	Trace	(868-11+SA)									
Context	📈 Verify	MANUAL;Ensamble ??? PRUEBA:Subensamble									
	A Refine	 Intrinceda, suberisarible 									• • • • • • • • • •
	🕞 Information Flows	(868-15) Ribbon Cable Assembly	· 1 1								
ame)	💫 Use Case Diagram	(969, 16) Pibbon Cable Assembly									
escription)	Rechanism	(868-16) Ribbon Cable Assembly									
eachpuoli											



What does MBISE look like? Resource/Facility Definition

MagicDraw 18.5 - ElecAssy_StartOver23jan2019.mc File Edit View Layout Diagrams Options									
□ □ </th <th>•</th> <th>orate window ricip</th> <th></th> <th></th> <th></th> <th></th> <th></th> <th></th> <th></th>	•	orate window ricip							
			Y III			Y	Y		
Containment 참 Diagrams							BDD_ActiveResourceInheri	STM_DiscreteStateResourc	BDD_Ca
Containment	+ + E 🗎 🗋	1 - K - K - /	부분 소리로		📕 🕼 🔍 🔍 🔍	Q 120% ▼ □ ▼			
≝ ☆ Q 🌼 🗘 ·	Selection								
BDD_ActiveResourceInheritance	k								
BDD_ActiveResourceInheritance	Tools					«block» cAssyEnterprise			
BDD_ActiveResourceInheritance	요 🜩 🛣 💷					cAssychterprise			
BDD_ActiveResourceInheritance	Common								
BDD_ActiveResourceInheritance	🖻 Note								
⊡ Concrete ⊡ ⊡ Building	Comment								: :
E City	📮 Problem		«block»						
Enterprise	Rationale		Plant12						
Relations	Element Group								
	{} Constraint						• • • • • • • • • • • • • • • • • • • •		•
BDD_BowingGreenToop	- [⊕] Containment								
BDD_Monroe8675309	Abstraction	-		«block»			: : : : webloc	k»	
	Block Definition Diagram			Bentonville			i i i Mun	cie : : : :	
ElecAssyEnterprise	Package	×		1 1 1 1			1 1 1 1		
Plant	Block				- <u></u> .	مان ما المراجع الما الما المان مان المان الم			
B- WorkUnit	Interface Block								
Passive	Flow Specification			«block»		······································	w block	ka l	
	Constraint Block			Bldg60Hz			Bldg4		
Properties				The second se					
Properties 🗁 🗄 🛪	Domain	· · · · · · · · · · · · · · · · · · ·							
Element Tags Traceability Allocations	Value Type	• : : :			<u> </u>	<u></u>			<u> </u>
Expert ▼	E Enumeration	ock» «block»	«block»	«block» «block»	«block» «block» «	block» «block» «block»	«block» «block	» «block»	«block» «block» «
∃ SysML Block Definition Diagram	Internal Block Diagram	ock» «block» 859 V41A	V391	«block» «block» V05W V249		V051 V410 D15B	«block» «block D906 D26E		«block» «block» « X301 X303
Name BDD_Enterprise	Requirements Diagram		******				· · · · · · · · · · · · · · · · · · ·	• • • • • • •	
Qualified Name Resource::Active::Concrete:: Owner Enterprise [Resource:	Requirement								
Applied Stereotype «> DiagramInfo [Diagram] [E Extended Requirement								
Image	Satisfy								
	Derive	E : «bloc PM4		«block» «block» KIT SBS	«t «bloc	«block» «block» xblock» LZR WVS 15B 010	«block» : «block» D906 010 : D26B 030	«block» D298 020	
To Do	CP Copy	propert	ie properties	properties	pro proper	propertie propertie roperties	properties proportion	properties	
Context	🕂 Trace	: Assemble : Test_HiPo		: Kit : WireTinning	: Process\ : PromProg :	LaserMai:WaveSolderBake	: BoardStaging : «block»		
	📈 Verify	: PlanarMed	char properties		· · · · · · · · · · · · · · · · · · ·	. cicail	Dane_zoo Danezoo Danezoo Danezoo Danezoo Danezoo Danezoo Danezoo Danezoo Danezoo Danezo Danez	0	
	A Refine	- k»	: AutoDip >				: «block» al : Inspect		
	Information Flows			_			D906_300	D298_010	
(Name)	원 Use Case Diagram	utting 🛛 ;	: Inspect block»			· · · · · · · · · · · · · · · · · · ·	: «block»	: Test_IncircuitSpectru	m .
Description)	🕞 Profiling Mechanism		: Inspect PMA				D906_400	DZ98_000	
			- accessing				properties .	properties	•
									\$ 22987

National Institute of Standards and Technology U.S. Department of Commerce

04/03/2019

A lot is going to change....

So, what this says is that practice will change dramatically. But this will take time, and practitioners will have to have some confidence about what they are changing "to". Clearly, a lot of research, development, and education lies between where we are and where we need to be. How is that going to happen? And what are the consequences if it doesn't happen?



Overview

- Production and Production System Lifecycles
- Stakeholders
 - Product Systems Engineers
 - Production Systems Engineers
- Value Proposition
 - Systems Engineering Methods
 - Model-based Methods
- What does MBISE look like?

Realizing this Value Proposition

- Model Libraries & Documentation
- Playbook
- Community of Interest



What are DELS?

Discrete event logistics systems (DELS) transform discrete flows through a network of interconnected subsystems.

These systems share a common abstraction, i.e. products flowing through processes being executed by resources configured in a facility (PPRF).

Examples include:

- Supply chains
- Manufacturing systems
- Transportation
- Material handling systems
- Storage systems

- Humanitarian logistics
- Healthcare logistics
- Sustainment Logistics
- Reverse and Remanufacturing Logistics
- And many more ...



Overview: DELS-related Products

- Model Libraries
 - https://github.com/usnistgov/DiscreteEventLogisticsSystems
 - Email timothy.sprock@nist.gov for access (need github account)
- Documentation (DRAFT)
 - Overleaf: https://v2.overleaf.com/read/hhsmnkssjwcp
- Reference Implementation of SAI (Matlab)
 - https://github.com/usnistgov/dels-analysis-integration
 - Email timothy.sprock@nist.gov for access (need github account)
- MBISE Playbook How to apply DELS model libraries
 - INCOSE Production and Logistics Systems Modeling Challenge Team
 - Overleaf (DRAFT): https://v2.overleaf.com/read/rsjqhqzmxtxq
 - http://www.omgwiki.org/MBSE/doku.php?id=mbse:prodlog



SysML Model Libraries

<u>Overview</u>: Model library and ontology to support building conceptual and logical models of production and logistics systems.

Two libraries:

- Network Abstractions
- DELS Abstractions

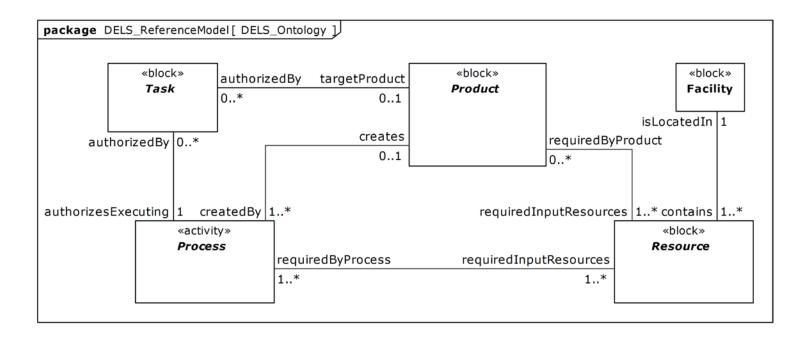
🖰 usnistgov / Discr	atoEventl	odisticsSystem					O Unwatch	▼ 3	★ Sta	ar O	[₽] For	·k 0
	sterventt	ogisticssyster	Private				Onwatch	. 3			810	K U
♦ Code ① Issues	0 រ៉ា P	Pull requests 0	Projects 0	🔳 Wiki	Insig	hts 🔅	Settings					
No description, websit	e or topics	provided										Edit
Manage topics	<i>z,</i> or topics	provided.										Eart
nundge topies												
25 commits		ဖို 1 branch	(0 releases		LL 1	contributor			কা <mark>ঁ</mark> s GP	3.0	
Branch: master - New	/ pull request				C	reate new fil	e Upload f	files	Find File	Clone	or down	load -
timothysprock Updat	e README.md							Late	est commi	t df4759	5 a minu	te ago
) .gitattributes			.git and rea	dme files							2 year	s ago
igitignore			.git and rea	dme files							2 year	s ago
CentralFillPharmacy	mdzip		Offloaded F	unctional Arc	h Package					(5 month	is ago
DELS_ReferenceMod	el.mdzip		updates to	flow and proc	ess netwo	rks				17	' minute	s ago
DiscreteEventLogisti	csSystems.m	ndzip	Offloaded F	unctional Arc	h Package					(5 month	is ago
E Functional_Architect	ure.mdzip		Offloaded F	unctional Arc	h Package					(5 month	is ago
LICENSE.md			Update LIC	ENSE.md							2 year	s ago
Manufacturing_RefA	rch.mdzip		Tim Push M	lisc Changes						1	3 month	is ago
README.md			Update REA	DME.md							a minut	e ago
SupplyChain_RefArc	ı.mdzip		updates to	flow and proc	ess netwo	rks				17	' minute	s ago
TokenFlowNetwork.	ndzip		updates to	flow and proc	ess netwo	rks				17	' minute	s ago
Warehouse_RefArch	mdzip		Offloaded F	unctional Arc	h Package					(5 month	is ago

https://github.com/usnistgov/DiscreteEventLogisticsSystems Email <u>timothy.sprock@nist.gov</u> for access (need github account)



04/03/2019

DELS Model Libraries

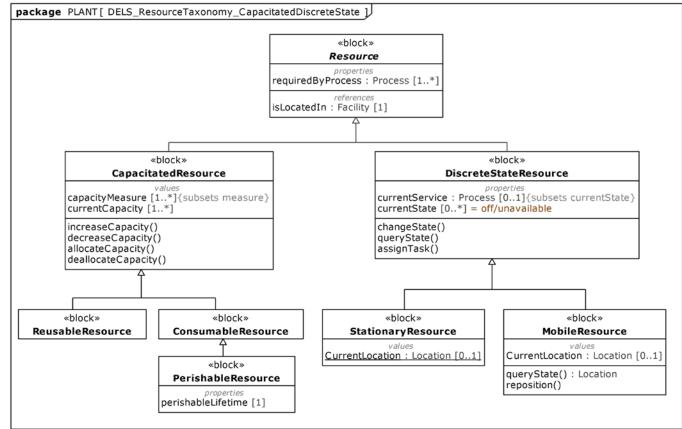


- Each element is elaborated with taxonomies and model libraries
 - Draw upon standards such as ISO MANDATE (ISO 15531), EBC (ISO 16400), MTConnect, ISA-95 (IEC 62264), etc.

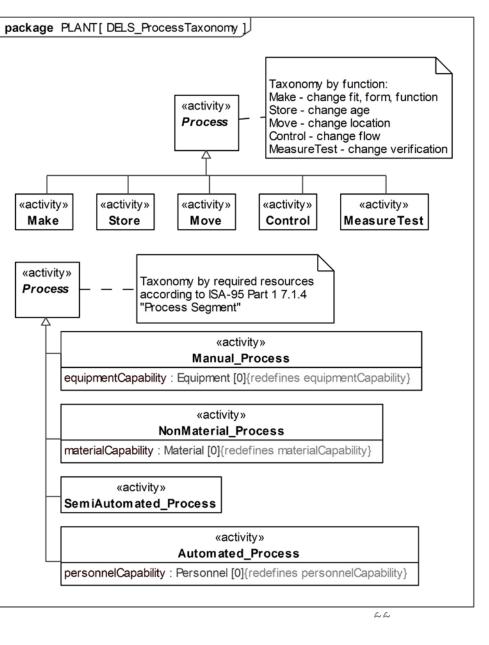


Examples – Process & Resource Taxonomy

- "Upper" abstractions help map to key analysis model libraries
- Domain-specific model libraries specialize these into more concrete elements







DELS Model Libraries Documentation

<u>Overview</u>: Description of the DELS modeling framework and model libraries. Includes SysML diagrams (views).

Documentation (Draft):

https://v2.overleaf.com/read/hhsmnkssjwcp

Theory of Discrete Event Logistics Systems (DELS) Specification

Timothy Sprocka, George Thiers $^{\rm b},$ Leon McGinnisc, Conrad Bocka

^aNational Institute of Standards and Technology, Gaithersburg, MD 20899 ^bMBSE Tools, Inc. Alpharetta, GA 30009 ^cH. Milton Stewart School of Industrial and Systems Engineering Georgia Institute of Technology, Atlanta, GA 30332

Abstract

abstract

Keywords: Discrete Event Logistics Systems (DELS); System Modeling; SysML

1. INTRODUCTION

- A discrete event logistics system (or DELS) can be described as:
- a network of resources, arranged in a facility; each resource has one or more processing
- capabilities and for each capability, it has a capacity;
- $_{\scriptscriptstyle \rm S}$ \qquad \bullet a set of products flow through this network of resources, and are transformed by pro-
- $_{\circ}$ \qquad cesses executed by the resources; a process may require the capabilities of more than
- one resource; the transformation can change location, age, or condition
- The adjective "discrete" in this case recognizes the nature of the flows and processes.
- $_{\bullet}~$ Flows are in discrete units, e.g., individual product units or components of product units, or
- $_{10}$ $\,$ batches of product units. Processes have well-defined start and end events, e.g., the start of a
- ¹¹ machining or heat-treating process, and the completion of same, even though our knowledge
- $_{12}\;$ of the well-defined event time may be subject to uncertainty.
- The concepts of DELS extend far beyond factories. A warehouse also is a DELS, albeit
- $_{\rm 14}\,$ one with much simpler resources and processes. Similarly, a supply chain is a DELS, but

Preprint submitted to NISTIR - AMS

January 24, 2019



04/03/2019

Email address: timothy.sprock@nist.gov (Timothy Sprock)

Theory of Discrete Event Logistics Systems (DELS) Specification

- 1. Introduction
- 2. Modeling Framework
- 3. Network Abstractions
 - 3.1 Basic Networks
 - 3.2 Flow Networks
 - 3.3 Process Networks
- 4. Discrete Event Logistics Systems
 - 4.1 Resource
 - 4.2 Process
 - 4.3 Product
 - 4.4 Facility
 - 4.5 Task
 - 4.6 Interfaces

- 5. DELS Operational Control
 - 5.1 Operational Control Model Library
 - 5.2 DELS Controller
- 6. Extended DELS Definition
- 7. Specializing DELS
- 8. Composing Specialized DELS



Analysis Integration

- Integrate several analysis toolboxes (Matlab) •
 - Optimization •
 - **Queuing Analysis**
 - **Discrete-event simulation (SimEvents)**
- Two test cases ۲
 - **Supply chain** to flow network optimization to discrete event simulation (multi-fidelity)
 - **DELS** to queuing network to discrete ۲ event simulation
 - (PLANNED) Discrete Manufacturing ۲ Example
- Related Projects:
 - Model-based simulation optimization ۲ interoperability

04/03/2019

Repeatable/reusable methods of building discrete event simulation models



Cushistgov / dels-analysis-integration Private O Unwatch ▼ ★ Unstar ① Issues 0 1 Pull requests 0 Projects 0 💷 Wiki IL Insights Settings No description, website, or topics provided. Manage topics

<> Code

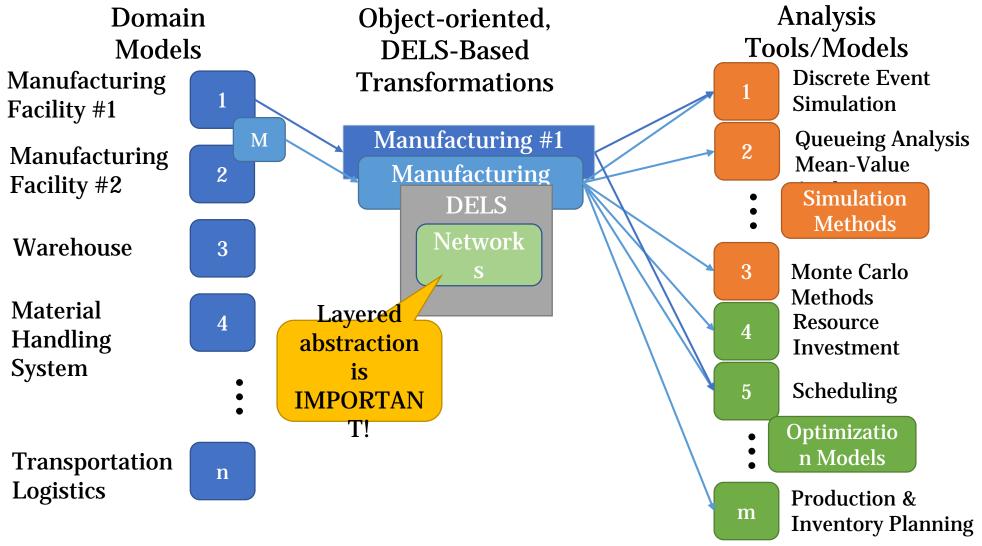
🕞 33 commits	🕞 33 commits 🖇 🖗 1 branch		22 1 col	ntributor		മ്മ GPL-2.0
Branch: master 🕶 New pull	request		Create new file	Upload files	Find File	Clone or download 🔻
timothysprock Merge pull r	request #4 from usnistgov/AddSmartCo	ntroller			Latest com	mit 0837a3b 4 days ago
AnalysisLibraries	move routing to flowNetwork!	Builder class				9 days ago
Classdefs	fixed bugs in process network	simulation generation				4 days ago
MiscCode	Add files via upload					a month ago
UseCases	Merge pull request #2 from us	nistgov/RefactorFlowNetwor	k2OPT			4 days ago
UtilityFunctions	Add files via upload					a month ago
.gitattributes	Add files via upload					a month ago
.gitignore	Add files via upload					a month ago
License	Add files via upload					a month ago
README.md	Update README.md					a month ago

https://github.com/usnistgov/dels-analysis-integration Email <u>timothy.sprock@nist.gov</u> for access Disclaimer: Far less mature w/ limited documentation

¥ Fork 0

Edit

System-Analysis Integration Methods: *Extending* M2M Methods Based on DELS Abstraction



On-going Work

- Focus on smart manufacturing
 - Integrate manufacturing library (m-SysML) from DARPA iFab project
 - Develop case study possibly leading to a model-based virtual testbed
- Continue to refine the operational control model library
- Mature the system-analysis integration reference implementation
 - Add case studies to support manufacturing and operational control
 - Identify other discrete event simulation platforms for integration
 - Work towards PIM of discrete event simulation for manufacturing operations



INCOSE MBSE Production and Logistics Systems Modeling Challenge Team

<u>**Objective:**</u> Increase the availability of reference models, awareness of these models and methods, and successful use of <u>MBSE in the production</u>, <u>logistics, and industrial engineering</u> communities.

Specific challenges in providing a foundation to production and logistics [systems] engineering are the lack of:

- Standard reference models
- Well-structured engineering design methodologies
- Integrated analysis models and tools available to support design and operational decision-making.

http://www.omgwiki.org/MBSE/doku.php?id=mbse:prodlog

Telecon every Friday at 11am Eastern



Roadmap - Identify a Case Study

- "... advancing the practice and adoption of formal system modeling and model-based systems engineering methodologies in production and logistics systems development and operations."
- "Do you have any examples to get me started?"
- Identify small case study to model
 - Include all SysML diagrams and syntax
 - Domain-specific concepts:
 - Product, Process, Resource, & Facility
 - How do you control your system?
 - What do you want to know about the system?
 - System Architecture



MBISE Playbook

Model-Based Industrial and Systems Engineering Playbook Manufacturing Edition, Electronics Assembly example

George Thiers^{1,2}, Leon McGinnis¹, Timothy Sprock³, Conrad Bock³, Greg Pollari⁴, Eugenio Rios⁴, and Adam Graunke⁵

¹Georgia Tech ISyE, Atlanta, GA 30332
 ²MBSE Tools, Inc., Alpharetta, GA 30009
 ³NIST, Gaithersburg, MD 20899
 ⁴Rockwell Collins, Cedar Rapids, IA 52402
 ⁵Boeing Research & Technology, Seattle, WA 98108

January 24, 2019 Document Version: 0.0.2 Tool Version: MagicDraw 18.5 sp3 Modeling Language Version: SysML 1.4, UML 2.5 <u>Overview:</u> 'How-to' guide on applying constructing system models using the DELS framework and model libraries

<u>Document (Preview):</u> https://v2.overleaf.com/read/rsjqhqzmxtxq

More Details:

http://www.omgwiki.org/MBSE/doku.php?id=mbse:prodlog http://www.omgwiki.org/MBSE/lib/exe/fetch.php?media=mbs e:prodlog:productionlogisticsmodeling_iw2019_v6.pdf

<u>SysML Models (Coming Soon):</u> https://github.com/usnistgov/DiscreteEventLogisticsSystems



04/03/2019

Summary

- Production and Production System Lifecycles
- Stakeholders
 - "Product" Systems Engineers
 - "Production" Systems Engineers
- Value Proposition
 - Systems Engineering Methods
 - Model-based Methods
- What does MBISE look like?
- Realizing this Value Proposition
 - Model Libraries & Documentation
 - Playbook
 - Community of Interest



Summary: DELS-related Products

- Model Libraries
 - https://github.com/usnistgov/DiscreteEventLogisticsSystems
 - Email timothy.sprock@nist.gov for access (need github account)
- Documentation (DRAFT)
 - Overleaf: https://v2.overleaf.com/read/hhsmnkssjwcp
- Reference Implementation of SAI (Matlab)
 - https://github.com/usnistgov/dels-analysis-integration
 - Email timothy.sprock@nist.gov for access (need github account)
- MBISE Playbook How to apply DELS model libraries
 - INCOSE Production and Logistics Systems Modeling Challenge Team
 - Overleaf (DRAFT): https://v2.overleaf.com/read/rsjqhqzmxtxq
 - http://www.omgwiki.org/MBSE/doku.php?id=mbse:prodlog



Thank you! timothy.sprock@nist.gov

Join our community of interest! Telecon every Friday at 11am Eastern <u>https://bluejeans.com/252469214</u> <u>http://www.omgwiki.org/MBSE/doku.php?id=mbse:prodlog</u>

