

THE EXPANDING SCOPE OF STANDARDS & BEST PRACTICE RECOMMENDATIONS FOR FORENSIC TESTING LABORATORIES USING HUMAN SEROLOGICAL AND DNA TESTING METHODS

Charlotte J Word, PhD

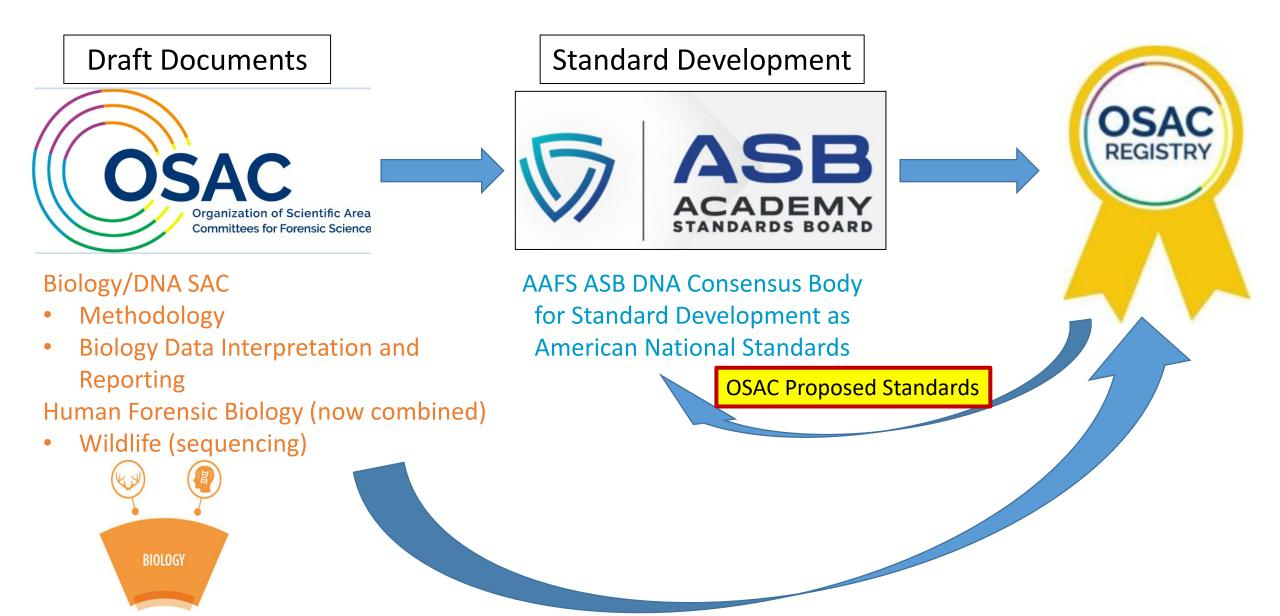
Burlington, VT July 25, 2023







STANDARD DEVELOPMENT PROCESS



STANDARDS AND BEST PRACTICE RECOMMENDATIONS

Standard = Lists Requirements with "shall"
Best Practice Recommendations (BPR) = Lists Recommendations with "should"

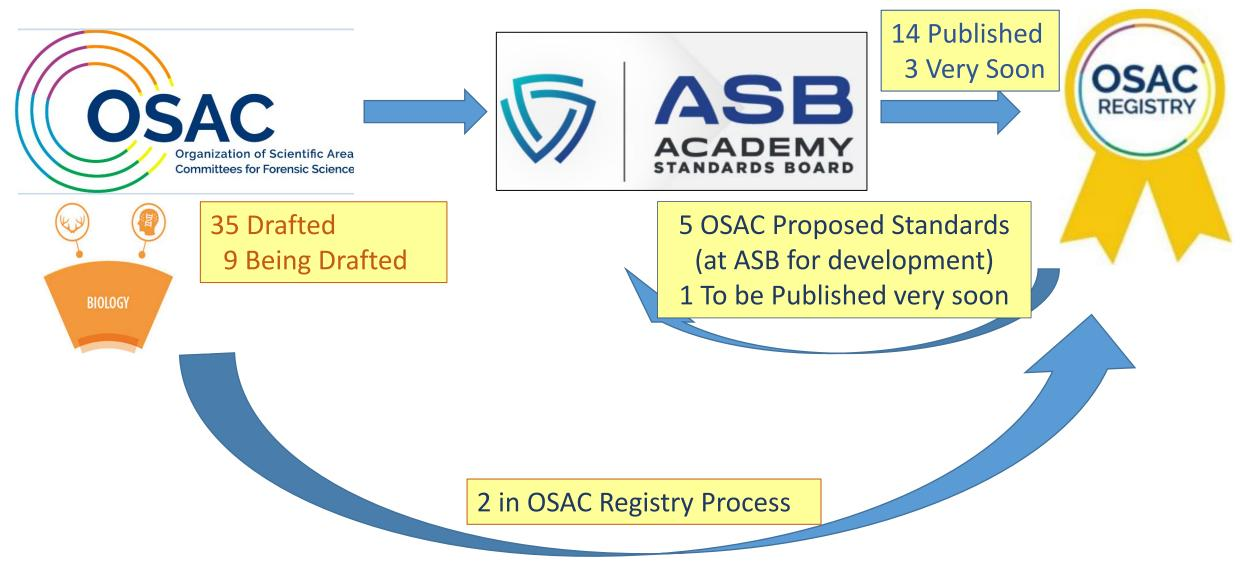
Approved by ANSI and published by the ASB: <u>https://www.aafs.org/academy-standards-board</u>

OSAC Registry <u>https://www.nist.gov/organization-scientific-area-</u> committees-forensic-science/osac-registry





STANDARD DEVELOPMENT PROCESS



STANDARDS AND BEST PRACTICE RECOMMENDATIONS USE IN LABORATORIES

Written to be used in conjunction with other documents

- FBI Quality Assurance Standards
- ISO 17025
- Accreditation Requirements (e.g., ANAB)
- SWGDAM Guidelines





SEROLOGY/BIOLOGY

Validation Studies and Protocols



- 1) ANSI/ASB Standard 077, *Standard for the <u>Development and Internal Validation of Forensic</u> <u>Serological Methods</u>, First Edition, 2020*
- 2) OSAC 2021-S-0028, Standard for Use of <u>Serological Testing</u> Methods Associated with Forensic Investigations (currently under development with ASB DNA Consensus Body)

Training

1) ANSI/ASB Standard 110, *Standard for Training in Forensic <u>Serological</u> Methods*, First Edition, 2020



DNA

Validation Studies and Protocols

- OSAC REGISTRY
- ANSI/ASB Standard 018, Standard for <u>Validation of Probabilistic Genotyping Systems</u>, First Edition, 2020*
- ANSI/ASB Standard 020, Standard for <u>Validation Studies of DNA Mixtures, and</u> <u>Development and Verification of a Laboratory's Mixture Interpretation Protocol</u>, First Edition, 2018* (5 year anniversary)
- 3) ANSI/ASB Standard 040, *Standard for <u>Forensic DNA Interpretation and Comparison</u> <u>Protocols</u>, First Edition, 2019**
- 4) ANSI/ASB Best Practice Recommendation 114, Best Practice Recommendations for <u>Internal Validation of Software</u> Used in Forensic DNA Laboratories, First Edition, 2022 (in OSAC Registry approval process)
- 5) ANSI/ASB Standard 038, *Standard for Internal Validation of Forensic DNA Analysis Methods*, First Edition, 2020



DNA

Validation Studies and Protocols

- 1) OSAC 2020-N-0007, *Best Practice Recommendations for the Management and Use of Quality Assurance <u>DNA Elimination Databases in Forensic DNA Analysis</u> (Best Practice Recommendation 171 with ASB) (in final stages for publication as an ANSI/ASB BPR)*
- OSAC 2020-S-0004, Standard for Interpreting, Comparing and Reporting DNA <u>Test</u> <u>Results Associated with Failed Controls and Contamination Events</u> (Standard 175 with ASB) (currently under development with ASB DNA Consensus Body)
- 3) OSAC 2021-S-0029, *Standard for <u>Familial DNA Searching</u>* (currently under development with ASB DNA Consensus Body)





STANDARDS AND BEST PRACTICE RECOMMENDATIONS UNDER DEVELOPMENT BY ASB

DNA

Validation Studies

- 1) Standard 039, Standard for <u>Internal Validation of Human Short Tandem Repeat Profiling on</u> <u>Capillary Electrophoresis Platforms</u>
 - 2) Best Practice Recommendation 129, Best Practice Recommendations for Internal Validation of Human Short Tandem Repeat Profiling on Capillary Electrophoresis Platforms





DNA



Training - General & STRs

- ANSI/ASB Standard 022, Standard for Forensic DNA Analysis Training Programs, First Edition, 2019
- 2) ANSI/ASB Standard 023, *Standard for Training in Forensic <u>DNA Isolation and Purification</u> <u>Methods</u>, First Edition, 2020*
- 3) ANSI/ASB Standard 116, *Standard for Training in Forensic <u>DNA Quantification Methods</u>, First Edition, 2020*
- 4) ANSI/ASB Standard 115, Standard for Training in Forensic Short Tandem Repeat <u>Typing Methods</u> using Amplification, DNA Separation, and Allele Detection, First Edition, 2020



STANDARDS AND BEST PRACTICE RECOMMENDATIONS UNDER DEVELOPMENT BY ASB

DNA

Training – General and STRs

- 1) Standard 154, *Standard for Training on <u>Testimony</u> for Forensic Biology* (soon to be published, will need to be submitted to OSAC Registry)
- 2) Standard 091, Standard for Training in <u>Analysis</u> of Forensic Short Tandem Repeat (STR) <u>Data</u>
- 3) Standard 078, Standard for Training in Forensic Autosomal Short Tandem Repeat (STR) and Y-STR <u>Data Interpretation and Comparison</u>
- 4) Standard 081, Standard for Training in the <u>Use of Statistics</u> in Interpretation of Forensic DNA Evidence
- 5) Standard 080, Standard for Training in Forensic DNA Reporting and Review
- 6) Standard 079, Standard for Training in the Use of Combined DNA Index System (CODIS)



DNA

OSAC REGISTRY

Training – Sequencing Methods

- 1) ANSI/ASB Standard 130, *Standard for Training in Forensic <u>Amplification Methods</u> for Subsequent Capillary Electrophoresis <u>Sequencing</u>, First Edition, 2021*
- 2) ANSI/ASB Standard 131, *Standard for Training in Forensic DNA <u>Sequencing Using Capillary</u> <u>Electrophoresis</u>, First Edition, 2021*
- 3) ANSI/ASB Standard 140, *Standard for Training in Forensic Human <u>Mitochondrial DNA</u> Analysis, Interpretation, Comparison, Statistical Evaluation, and Reporting, First Edition, 2021*



STANDARDS AND BEST PRACTICE RECOMMENDATIONS UNDER DEVELOPMENT BY ASB

DNA

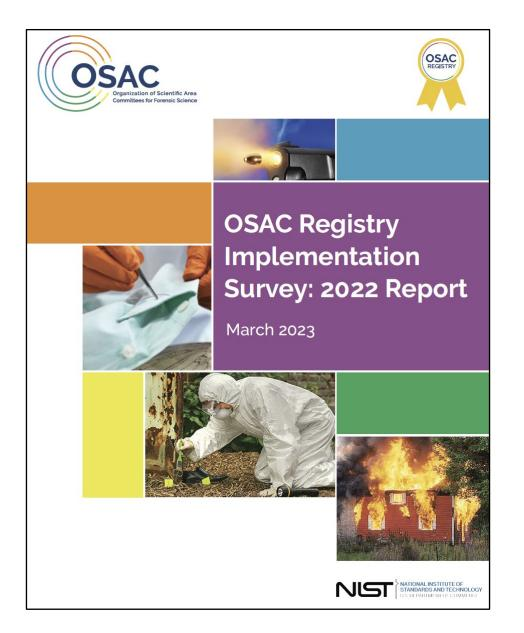
Contamination, Statistics, Quality Control

- 1) Standard 041, Formulating <u>Propositions for Likelihood Ratios</u> in Forensic DNA Interpretations
- 2) Standard 123, *Standard for Routine <u>Internal Evaluation of a Laboratory's DNA Interpretation</u> <u>and Comparison Protocol</u> (soon to be published, will need to be submitted to OSAC Registry)*
- 3) Standard 136, Forensic Laboratory Standard for Prevention, Monitoring, and Mitigation of Human DNA <u>Contamination</u>
- 4) Standard 139, <u>Reporting DNA Conclusions (very close to being published)</u>

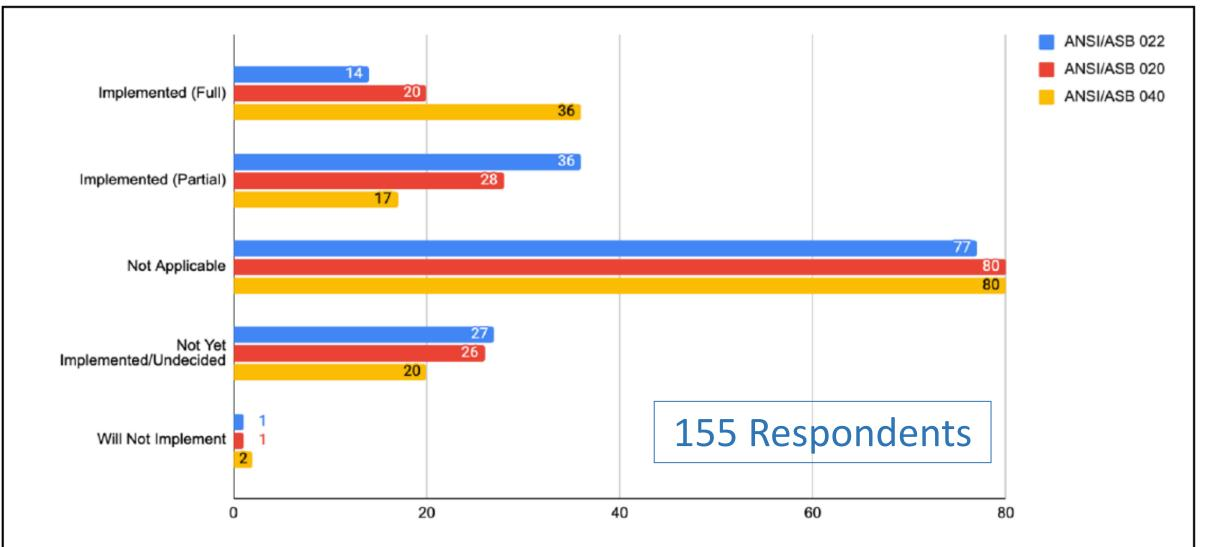




IMPLEMENTATION IN LABORATORIES

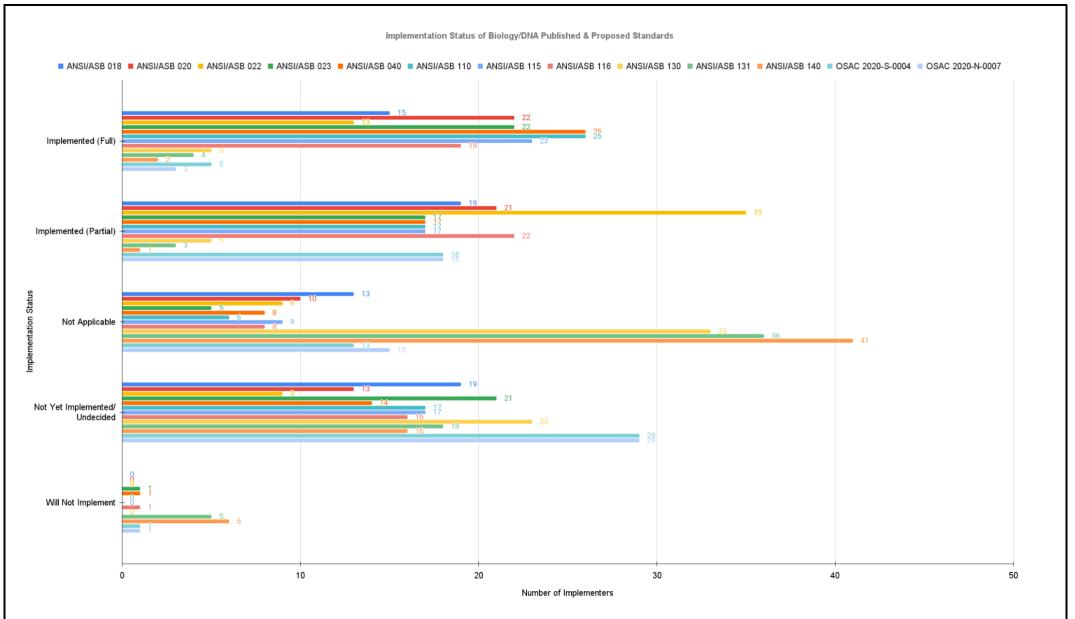


IMPLEMENTATION OF STANDARDS 22, 20 & 40 AUGUST 2021



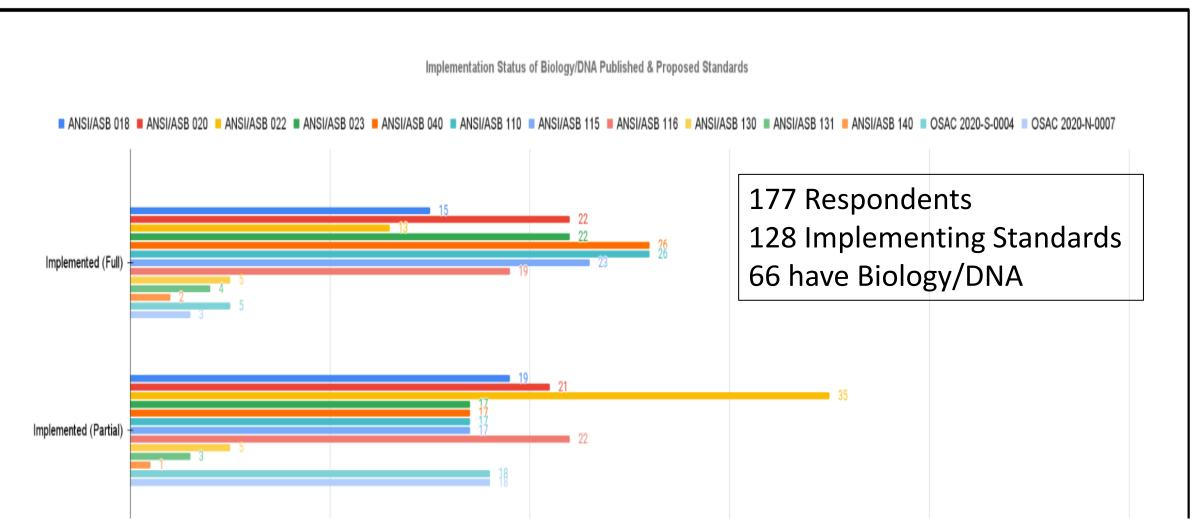
IMPLEMENTATION IN LABORATORIES 2022

Implementation Status by Standard:



IMPLEMENTATION IN LABORATORIES 2022

Implementation Status by Standard:



STANDARDS AND BEST PRACTICE RECOMMENDATIONS UNDER REVIEW FOR LISTING ON THE OSAC REGISTRY AS PROPOSED STANDARDS

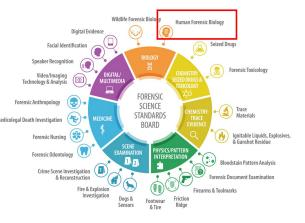
- 1) OSAC 2021-S-0003, Standards for <u>Setting Analytical and Stochastic Thresholds</u> for Applications to Forensic DNA Casework Using Electrophoresis Platforms
- 2) OSAC 2022-S-0024, Best Practice Recommendations for <u>Evaluative Forensic DNA Testimony</u>



DOCUMENTS CURRENTLY BEING DRAFTED AT OSAC

Validation

- •Standard for Internal Validation of Genetic Analysis on NGS/MPS Platforms
- •Standard for the Internal Validation of <u>DNA Extraction Methods</u>
 - •Best Practice Recommendations for the Internal Validation of DNA Extraction Methods
- Standard for the Internal Validation of Human DNA Quantification
 - •Best Practice Recommendations for the Internal Validation of Human DNA Quantification
- Standard for the Internal Validation of <u>Automated Platforms</u>
 - •Best Practice Recommendations for the Internal Validation of Automated Platforms
- •Best Practice Workflows for Efficient Sampling and Direct to DNA of Sexual Assault Kits
- •Appendix Exemplar for Reports



RESOURCES AVAILABLE









ASB ACADEMY STANDARDS BOARD

STANDARDS CHECKLISTS

Checklists provide a tool to allow a forensic science service provider to evaluate the level of standard implementation and/or audit conformance to a standard. Each checklist, provided in Excel, uses a standardized format that also allows flexibility when used.



https://www.aafs.org/research-insights-featured-standards-resources-and-training/checklists





STANDARD 040 ASSESSMENT GUIDE

Assessment Guide for ANSI/ASB Standard 040, Standard for Forensic DNA Interpretation and Comparison Protocols, First Edition, 2019

INTRODUCTION

This Assessment Guide is to be used by laboratory staff for self-assessment or by an assessment team for evaluating whether the laboratory has met the Requirements listed in Section 4 of the ANSB/ASB Standard 040, Standard for Forensic DNA Interpretation and Comparison Protocols, First Edition, 2019.

Provides Detailed Instructions and an Excel Worksheet for Documenting the Assessment Process

https://www.nist.gov/system/files/documents/2022/07/19/ASB% 2040%20Assessment%20Guide%20032222.pdf



FACTSHEETS

The AAFS Standards Factsheets provide a concise summary of each standard and facilitate broader understanding. They also highlight the purpose of a standard, why it is needed, and the benefits of adoption.

https://www.aafs.org/research-insightsfeatured/search? page=1&keywords=factsheets & limit=7&topic=66



FACTSHEET FOR ANSI/ASB STANDARD 018

Standard for Validation of Probabilistic Genotyping Systems, First Edition, 2020



WHAT IS AN AAFS STANDARD FACTSHEET?

The AAFS produces clear, concise, and easy to understand factsheets to summarize the contents of technical and professional forensic science standards. They are not intended to provide an interpretation for any portion of a published standard.

WHAT IS THE PURPOSE OF THIS STANDARD?

Testing of evidence containing DNA (e.g., blood, semen, saliva, tissue) is routinely performed to exclude or potentially link an individual to a crime scene.

Software that assists with the interpretation and comparison of the DNA test results is being used in many forensic DNA testing laboratories. Commonly referred to as probabilistic genotyping software, prior to its use in a laboratory, sufficient validation studies must be performed to establish the range of DNA profiles upon which the program may be used effectively.

This document establishes minimum standards for documented validation studies to be conducted and retained by the developer of the software and the laboratory user of the software.

WHY IS THIS STANDARD **IMPORTANT? WHAT ARE ITS BENEFITS?**

This standard provides requirements for software developers and DNA testing laboratories that use specialized software programs for the evaluation, interpretation and comparison of DNA test results, as well as for generating statistical values that may aid in the assessment of the DNA test results in the context of an identified individual.

Validation of these software systems is necessary to have confidence in the results demonstrate reliability, and identify any potential limitations.

HOW IS THIS STANDARD USED AND WHAT ARE THE KEY ELEMENTS?

Probabilistic genotyping software uses statistical theory and modeling informed by actual data generated in the laboratory, along with probability distributions and mathematical formulae to assess the possible DNA data pairs, termed genotypes, present in the DNA test results obtained from an item of evidence. The standard provides direction for conducting the necessary foundational validation studies by a probabilistic genotyping software developer and within a DNA testing laboratory. Such studies are required for demonstrating appropriate parameters and defining limitations for its use, including establishing its accuracy, sensitivity, specificity and precision. While the probabilistic genotyping software typically also provides a statistical value, generally in the form of a likelihood ratio, this standard

does not address the use of that value.

The standard is intended to be used in conjunction with ANSI/ASB Standard 020 (Standard for Validation Studies of DNA Mixtures, and Verification of a Laboratory's Mixture Interpretation Protocol) and ANSI/ASB Standard 040 (Standard for Forensic DNA Interpretation and Comparison Protocols).

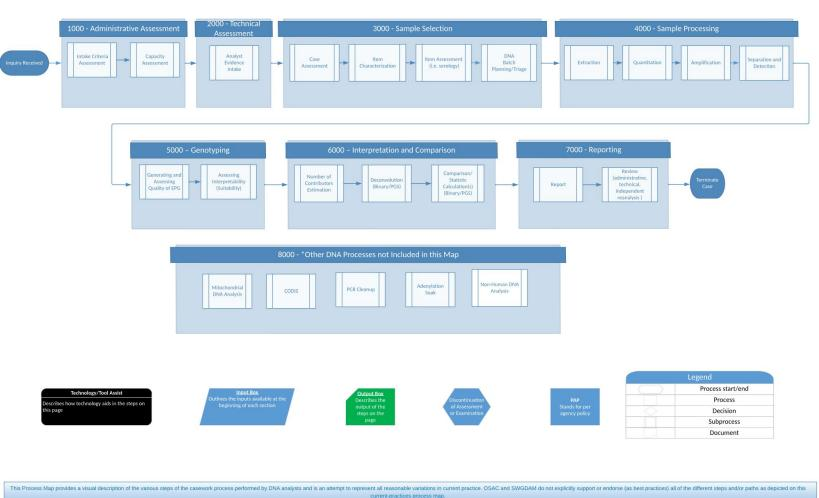


This is a minimum standard of practice, which means that additional tests beyond those required in the standard may be necessary depending on the testing assays used in the laboratory and the types of evidence tested within the laboratory.

American Academy of Forensic Sciences factsheet is made possible through the following financial assistance award 70NANB21H097 awarded to AAF U.S. Department of Commerce, National Institute of Standards and Technolog American Academy of Forensic Sciences The_AAFS

American Academy of Forensic Sciences

OSAC FORENSIC BIOLOGY PROCESS MAP OSAC Human Forensic Biology Subcommittee Human Forensic DNA Analysis (Current Practice) May 5, 2022 Page 2 of 42



https://www.nist.gov/system/files/documents/2022/05/05/OSAC%20Forensic%20Biology% 20Process%20Map 5.5.22.pdf

PROMEGA ARCHIVED WEBINAR SERIES Promega

DNA Standards and Best Practices Developed by OSAC and ASB

Part 1: The Process

Part 2: Mixture Interpretation Validation, and Protocol Development and Verification (Standards 20 & 40)

Part 3: Training Standards Overview (Standards 22 & 23) Part 4: ANSI/ASB Standard 018, Standard for Validation of Probabilistic Genotyping Systems

https://www.promega.com/resources/webinars/#q=forensic%2 ODNA%20standards&sort=%40webinarstartdate%20ascending

ADDITIONAL RESOURCES

Academy Standards Board ~

Information and Education



https://www.aafs.org/academy-standards-board/informationeducation



HOW TO GET INVOLVED



- 1) Join OSAC Human Forensic Biology Subcommittee to draft new standards (<u>https://www.nist.gov/organization-scientific-area-committees-forensic-science/apply-join-osac</u>)
- 2) Attend meetings and join ASB DNA Consensus Body to develop standards and assist with the revisions at the 5 year anniversary (<u>https://www.aafs.org/academy-</u> <u>standards-board/calendar</u>)
- 3) Review documents during Public Comment Period at ASB and OSAC and suggest revisions (<u>https://www.aafs.org/academy-standards-board</u>; <u>https://www.nist.gov/organization-scientific-area-committees-forensicscience/standards-open-comment</u>)
- 4) Implement Standards in your laboratory (<u>https://www.nist.gov/organization-</u> <u>scientific-area-committees-forensic-science/osac-registry-implementation</u>)

THANK YOU!!!

Brian Adams Rob Allen Tabitha Bandy **Bicka Barlow** Howard Baum Jason Befus Susan Berdine Todd Bille **Charles Brenner** Lisa Brewer Tebah Browne Ryan Buchanan John Buckleton Eric Buel Jason Bundy Lynn Burley John Butler Tom Callaghan Kris Cano Amber Carr Jessica Charak Jessica Cino Michael Coble Jillian Conte Jerilyn Conway Kathleen Corrado

Robin Cotton Heather Coyle James Curran Angelo Della Manna Phil Danielson Marsha Deitz Julie Demarest Mary Jones Dukes Lisa Dziegiekewski **Debbie Epstein** Seth Faith Erin Forry Julie French Jennifer Friedman Susan Friedman Kristen Fripp **Bill Gartside** Peter Gill Simone Gittelson Debra Glidewell Jessica Goldthwaite Susan Greenspoon Catherine Grgicak Kyra Groeblinghoft Ann Marie Gross

George Herrin Brian Higgins Jennifer Honkanen Susan Horan **Nicholas Hughes** Amy Jeanguenat Malena Jimenez Joanna Johnson Kristine Kadash Tim Kalafut Rebekah Kay Marla Kaplan Susannah Kehl Jarrah Kennedy Phil Kinsey Jody Koehler Melissa Kotkin Melissa Lavigne **Eugene Lien** Amy Lee Steve Lee Sarah Lewis Chris Lindberg Mark Loudon-Brown Desmond Lun Michael Marciano

Bruce McCord Stacy McDonald **Amy McGuckian** Heather McKiernan Andrew McWhorter Amber Moss **Bonnie Mountain** Shawn Montpetit Kim Murga Steven Myers Jennifer Naugle Craig Nolde Jeff Nve Craig O'Conor **Robert Sean Oliver Beth Ordeman Christopher Piwonka** Daniele Podini Mechthild Prinz Robyn Ragsdale Margaret Sanger **Kristin Schelling** Nadja Schreiber Campo Melissa Schwandt Peg Schwartz **Taylor Scott**

Garrett Sigimoto Rachel Singer Christie Smith Janel Smith Carl Sobieralski **Melisa Staples** Melissa Suddeth Joel Sutton Jane Taupin Caitlyn Taveira Pete Vallone Susan Walsh Amy Watroba **Bruce Weir** Steven Weitz Susan Welti **Christian Westring** Charlotte Word **Darren Wright** Elisa Wurmbach Brian Young Tim Zolandz Sandy Zabell Caroline Zervos Erika Ziemak Candy Zuleger

Green Sountain DNA Conference







Funding for the factsheets, checklists and partial funding for this presentation are made possible through the following financial assistance award 70NANB21H097 awarded to AAFS from U.S. Department of Commerce, National Institute of Standards and Technology.

